# MPI: A Message-Passing Interface Standard Version 2.2

Message Passing Interface Forum

September 4, 2009

This document describes the Message-Passing Interface (MPI) standard, version 2.2. The MPI standard includes point-to-point message-passing, collective communications, group and communicator concepts, process topologies, environmental management, process creation and management, one-sided communications, extended collective operations, external interfaces, I/O, some miscellaneous topics, and a profiling interface. Language bindings for C, C++ and Fortran are defined.

Technically, this version of the standard is based on "MPI: A Message-Passing Interface Standard, version 2.1, June 23, 2008. The MPI Forum added seven new routines and a number of enhancements and clarifications to the standard.

Historically, the evolution of the standards is from MPI-1.0 (June 1994) to MPI-1.1 (June 12, 1995) to MPI-1.2 (July 18, 1997), with several clarifications and additions and published as part of the MPI-2 document, to MPI-2.0 (July 18, 1997), with new functionality, to MPI-1.3 (May 30, 2008), combining for historical reasons the documents 1.1 and 1.2 and some errata documents to one combined document, and to MPI-2.1 (June 23, 2008), combining the previous documents. This version, MPI-2.2, is based on MPI-2.1 and provides additional clarifications and errata corrections as well as a few enhancements.

Title: MPI: A Message-Passing Interface Standard, Version 2.2

Author: Message Passing Interface Forum

Publisher: High-Performance Computing Center Stuttgart

(Höchstleistungsrechenzentrum Stuttgart, HLRS)

University of Stuttgart

Nobelstr. 19

D-70550 Stuttgart

Germany

Printed in Germany on acid-free paper.

See http://www.mpi-forum.org for official MPI document releases.

This box and a *publisher's comment* on page 433 are the only modifications added to the official standard.

 ©1993, 1994, 1995, 1996, 1997, 2008, 2009 University of Tennessee, Knoxville, Tennessee. Permission to copy without fee all or part of this material is granted, provided the University of Tennessee copyright notice and the title of this document appear, and notice is given that copying is by permission of the University of Tennessee.

Version 2.2: September 4, 2009. This document contains mostly corrections and clarifications to the MPI 2.1 document. A few extensions have been added; however all correct MPI 2.1 programs are correct MPI 2.2 programs. New features were adopted only when there were compelling needs for users, open source implementations, and minor impact on existing MPI implementations.

Version 2.1: June 23, 2008. This document combines the previous documents MPI-1.3 (May 30, 2008) and MPI-2.0 (July 18, 1997). Certain parts of MPI-2.0, such as some sections of Chapter 4, Miscellany, and Chapter 7, Extended Collective Operations have been merged into the Chapters of MPI-1.3. Additional errata and clarifications collected by the MPI Forum are also included in this document.

Version 1.3: May 30, 2008. This document combines the previous documents MPI-1.1 (June 12, 1995) and the MPI-1.2 Chapter in MPI-2 (July 18, 1997). Additional errata collected by the MPI Forum referring to MPI-1.1 and MPI-1.2 are also included in this document.

Version 2.0: July 18, 1997. Beginning after the release of MPI-1.1, the MPI Forum began meeting to consider corrections and extensions. MPI-2 has been focused on process creation and management, one-sided communications, extended collective communications, external interfaces and parallel I/O. A miscellary chapter discusses items that don't fit elsewhere, in particular language interoperability.

Version 1.2: July 18, 1997. The MPI-2 Forum introduced MPI-1.2 as Chapter 3 in the standard "MPI-2: Extensions to the Message-Passing Interface", July 18, 1997. This section contains clarifications and minor corrections to Version 1.1 of the MPI Standard. The only new function in MPI-1.2 is one for identifying to which version of the MPI Standard the implementation conforms. There are small differences between MPI-1 and MPI-1.1. There are very few differences between MPI-1.1 and MPI-1.2, but large differences between MPI-1.2 and MPI-2.

Version 1.1: June, 1995. Beginning in March, 1995, the Message-Passing Interface Forum reconvened to correct errors and make clarifications in the MPI document of May 5, 1994, referred to below as Version 1.0. These discussions resulted in Version 1.1, which is this document. The changes from Version 1.0 are minor. A version of this document with all changes marked is available. This paragraph is an example of a change.

Version 1.0: May, 1994. The Message-Passing Interface Forum (MPIF), with participation from over 40 organizations, has been meeting since January 1993 to discuss and define a set of library interface standards for message passing. MPIF is not sanctioned or supported by any official standards organization.

The goal of the Message-Passing Interface, simply stated, is to develop a widely used standard for writing message-passing programs. As such the interface should establish a practical, portable, efficient, and flexible standard for message-passing.

This is the final report, Version 1.0, of the Message-Passing Interface Forum. This document contains all the technical features proposed for the interface. This copy of the draft was processed by IATEX on May 5, 1994.

Please send comments on MPI to mpi-comments@mpi-forum.org. Your comment will be forwarded to MPI Forum committee members who will attempt to respond.

# Contents

$\mathbf{A}$	cknov	vledgments	viii
1	Intr	oduction to MPI	1
	1.1	Overview and Goals	1
	1.2	Background of MPI-1.0	2
	1.3	Background of MPI-1.1, MPI-1.2, and MPI-2.0	3
	1.4	Background of MPI-1.3 and MPI-2.1	3
	1.5	Background of MPI-2.2	4
	1.6	Who Should Use This Standard?	4
	1.7	What Platforms Are Targets For Implementation?	4
	1.8	What Is Included In The Standard?	5
	1.9	What Is Not Included In The Standard?	6
	1.10	Organization of this Document	6
2	MPI	Terms and Conventions	9
	2.1	Document Notation	9
	2.2	Naming Conventions	9
	2.3	Procedure Specification	10
	2.4	Semantic Terms	11
	2.5	Data Types	12
		2.5.1 Opaque Objects	12
		2.5.2 Array Arguments	14
		2.5.3 State	14
		2.5.4 Named Constants	14
		2.5.5 Choice	15
		2.5.6 Addresses	15
		2.5.7 File Offsets	16
	2.6	Language Binding	16
		2.6.1 Deprecated Names and Functions	16
		2.6.2 Fortran Binding Issues	17
		2.6.3 C Binding Issues	18
		2.6.4 C++ Binding Issues	18
		2.6.5 Functions and Macros	21
	2.7	Processes	22
	2.8	Error Handling	22
	2.9	Implementation Issues	23
		2.9.1 Independence of Basic Runtime Routines	23

3	Poir	nt-to-Pa	oint Communication					
	3.1		iction		 			
	3.2		g Send and Receive Operations					
	J		Blocking Send					
			Message Data					
			Message Envelope					
			Blocking Receive					
			Return Status					
			Passing MPI_STATUS_IGNORE for Status					
	3.3		ype Matching and Data Conversion					
	0.0		Type Matching Rules					
			Type MPI_CHARACTER					
			Data Conversion					
	3.4		inication Modes					
	$3.4 \\ 3.5$		cics of Point-to-Point Communication					
	3.6		Allocation and Usage					
	5.0		Model Implementation of Buffered Mode					
	97		•					
	3.7		cking Communication					
			Communication Request Objects					
			Communication Initiation					
			Communication Completion					
			Semantics of Nonblocking Communications .					
			Multiple Completions					
			Non-destructive Test of status					
	3.8		and Cancel					
	3.9		ent Communication Requests					
			eceive					
	3.11	Null Pr	rocesses	 •	 	•	 •	 •
4	Data	atypes						
	4.1	Derived	l Datatypes		 			
		4.1.1	Type Constructors with Explicit Addresses .		 			
		4.1.2	Datatype Constructors		 			
		4.1.3	Subarray Datatype Constructor		 			
		4.1.4	Distributed Array Datatype Constructor		 			
			Address and Size Functions					
			Lower-Bound and Upper-Bound Markers					
			Extent and Bounds of Datatypes					
			True Extent of Datatypes					
			Commit and Free					
			Duplicating a Datatype					
			Use of General Datatypes in Communication					
			Correct Use of Addresses					
			Decoding a Datatype					

	4.2	Pack and Unpack	121
	4.3	Canonical MPI_PACK and MPI_UNPACK	127
5	Coll	lective Communication	131
	5.1	Introduction and Overview	131
	5.2	Communicator Argument	134
		5.2.1 Specifics for Intracommunicator Collective Operations	134
		5.2.2 Applying Collective Operations to Intercommunicators	134
		5.2.3 Specifics for Intercommunicator Collective Operations	137
	5.3	Barrier Synchronization	137
	5.4	Broadcast	138
		5.4.1 Example using MPI_BCAST	138
	5.5	Gather	139
		5.5.1 Examples using MPI_GATHER, MPI_GATHERV	142
	5.6	Scatter	149
		5.6.1 Examples using MPI_SCATTER, MPI_SCATTERV	152
	5.7	Gather-to-all	154
		5.7.1 Exampleusing MPI_ALLGATHER	156
	5.8	All-to-All Scatter/Gather	157
	5.9	Global Reduction Operations	162
		5.9.1 Reduce	163
		5.9.2 Predefined Reduction Operations	164
		5.9.3 Signed Characters and Reductions	167
		5.9.4 MINLOC and MAXLOC	167
		5.9.5 User-Defined Reduction Operations	171
		Example of User-defined Reduce	174
		5.9.6 All-Reduce	175
		5.9.7 Process-local reduction	176
	5.10	Reduce-Scatter	177
		5.10.1 MPI_REDUCE_SCATTER_BLOCK	178
		5.10.2 MPI_REDUCE_SCATTER	179
	5.11	Scan	180
		5.11.1 Inclusive Scan	180
		5.11.2 Exclusive Scan	181
		5.11.3 Example using MPI_SCAN	182
	5.12	Correctness	183
6	Gro	oups, Contexts, Communicators, and Caching	187
•	6.1	Introduction	187
	0.1	6.1.1 Features Needed to Support Libraries	187
		6.1.2 MPI's Support for Libraries	188
	6.2	Basic Concepts	190
	0.2	6.2.1 Groups	190
		6.2.2 Contexts	190
		6.2.3 Intra-Communicators	191
		6.2.4 Predefined Intra-Communicators	191
	6.3	Group Management	192
	0.0	6.3.1 Group Accessors	192
		Olor Group Hoooppoin	

	6.3.2	Group Constructors		 		193
	6.3.3	Group Destructors		 		198
6.4	Comn	nunicator Management		 		199
	6.4.1	Communicator Accessors				199
	6.4.2	Communicator Constructors		 		200
	6.4.3	Communicator Destructors				208
6.5		ating Examples				209
	6.5.1	Current Practice #1				209
	6.5.2	Current Practice #2				210
	6.5.3	(Approximate) Current Practice #3				210
	6.5.4	Example #4				211
	6.5.5	Library Example #1				212
	6.5.6	Library Example #2				213
6.6		Communication				216
0.0	6.6.1	Inter-communicator Accessors				217
	6.6.2	Inter-communicator Operations				219
	6.6.3	Inter-Communication Examples				221
	0.0.0	Example 1: Three-Group "Pipeline"				221
		Example 2: Three-Group "Ring"				222
6.7	Cachi	ng				224
0.1	6.7.1	Functionality				225
	6.7.2	Communicators				$\frac{226}{226}$
	6.7.3	Windows				230
	6.7.4	Datatypes				$\frac{230}{233}$
	6.7.5	Error Class for Invalid Keyval				$\frac{236}{236}$
	6.7.6	Attributes Example				236
6.8		ng Objects				$\frac{230}{238}$
6.9		alizing the Loosely Synchronous Model				$\frac{230}{242}$
0.9	6.9.1	Basic Statements				242
	6.9.1	Models of Execution				242
	0.9.2	Static communicator allocation				243
						$\frac{243}{243}$
		Dynamic communicator allocation				$\frac{243}{243}$
		The General case	• •	 •	 •	243
Pro	cess T	opologies				245
7.1		luction				245
7.2		al Topologies				246
7.3		dding in MPI				$\frac{240}{246}$
7.4		iew of the Functions				246
7.5		ogy Constructors				248
1.0	7.5.1	Cartesian Constructor				248
	7.5.1	Cartesian Convenience Function: MPI_DIMS_CREATE				248
	7.5.2	General (Graph) Constructor				250
	7.5.3	Distributed (Graph) Constructor				250 $252$
	7.5.4 $7.5.5$	Topology Inquiry Functions				$\frac{252}{257}$
	7.5.6	Cartesian Shift Coordinates				$\frac{257}{265}$
	7.5.0 $7.5.7$	Partitioning of Cartesian structures				$\frac{200}{266}$
	7.5.7 $7.5.8$	Low-Level Topology Functions				$\frac{260}{267}$
	1.0.0	LOW-LEVEL TODOLOGY LAHOHOHO		 		407

	7.6	An Ap	oplication Example		. 268
8	MPI	Envir	onmental Management		271
	8.1	Impler	mentation Information		. 271
		8.1.1	Version Inquiries		. 271
		8.1.2	Environmental Inquiries		. 272
			Tag Values		. 272
			Host Rank		. 272
			IO Rank		. 273
			Clock Synchronization		. 273
	8.2	Memo	ry Allocation		
	8.3	Error	Handling		. 276
		8.3.1	Error Handlers for Communicators		
		8.3.2	Error Handlers for Windows		. 279
		8.3.3	Error Handlers for Files		
		8.3.4	Freeing Errorhandlers and Retrieving Error Strings		
	8.4		Codes and Classes		
	8.5		Classes, Error Codes, and Error Handlers		
	8.6		s and Synchronization		
	8.7	Startu			
	0.1	8.7.1	Allowing User Functions at Process Termination		
		8.7.2	Determining Whether MPI Has Finished		
	8.8		ble MPI Process Startup		
	0.0	1 Ortai	one Wift I focess Startup	•	. 290
9	The	Info C	Object		299
10	Pro	ress C	reation and Management		305
10			uction		
			ynamic Process Model		
	10.2		Starting Processes		
			The Runtime Environment		
	10.3		ss Manager Interface		
	10.5		Processes in MPI		
			Starting Processes and Establishing Communication		
			Starting Multiple Executables and Establishing Communication		
			Reserved Keys		
		10.3.5	Spawn Example		
	40.4		Manager-worker Example, Using MPI_COMM_SPAWN		
	10.4		ishing Communication		
			Names, Addresses, Ports, and All That		
			Server Routines		
			Client Routines		
			Name Publishing		
		10.4.5	Reserved Key Values		. 325
		10.4.6	Client/Server Examples		. 325
			Simplest Example — Completely Portable		. 325
			Simplest Example — Completely Portable Ocean/Atmosphere - Relies on Name Publishing		

10.5	Other Functionality	328
	10.5.1 Universe Size	328
		329
		329
		330
		331
11 One	e-Sided Communications	335
		335
		336
11.2		336
		338
11 9		339
11.3		
		340
		342
	1	342
		345
11.4	v	347
		352
	$\circ$	353
		357
		359
	11.4.5 Miscellaneous Clarifications	360
11.5	Examples	360
11.6	Error Handling	363
	11.6.1 Error Handlers	363
	11.6.2 Error Classes	363
11.7	Semantics and Correctness	363
	11.7.1 Atomicity	369
		369
		371
12 Ext	ernal Interfaces	373
		373
		373
12.2	•	377
193	-	379
	9	381
12.4		381
		382
	12.4.3 Initialization	384
13 I/O		389
13.1	Introduction	389
	13.1.1 Definitions	389
13.2	File Manipulation	391
		391
		393

	13.2.3	Deleting a File
	13.2.4	Resizing a File
	13.2.5	Preallocating Space for a File
	13.2.6	Querying the Size of a File
	13.2.7	Querying File Parameters
	13.2.8	File Info
		Reserved File Hints
13.3	File Vi	iews
13.4	Data A	Access
	13.4.1	Data Access Routines
		Positioning
		Synchronism
		Coordination
		Data Access Conventions
	13.4.2	Data Access with Explicit Offsets
		Data Access with Individual File Pointers 410
		Data Access with Shared File Pointers
		Noncollective Operations
		Collective Operations
		Seek
	13.4.5	Split Collective Data Access Routines
13.5		teroperability
		Datatypes for File Interoperability
		External Data Representation: "external32"
		User-Defined Data Representations
		Extent Callback
		Datarep Conversion Functions
	13.5.4	Matching Data Representations
13.6		tency and Semantics
		File Consistency
		Random Access vs. Sequential Files
		Progress
		Collective File Operations
		Type Matching
		Miscellaneous Clarifications
		MPI_Offset Type
		Logical vs. Physical File Layout
		File Size
		Examples
		Asynchronous I/O
13.7	I/O E	cror Handling
		eror Classes
	,	bles
		Double Buffering with Split Collective I/O
		Subarray Filetype Constructor

14.3. Logic of the Design       454         14.3. Miscellaneous Control of Profiling       454         14.4. Examples       455         14.4.1 Profiler Implementation       455         14.4.2 MPI Library Implementation       456         Systems Without Weak Symbols       456         Systems Without Weak Symbols       456         14.4.3 Complications       457         Multiple Counting       457         Linker Oddities       457         14.5 Multiple Levels of Interception       458         15 Deprecated Functions       458         15.1 Deprecated Since MPI-2.0       459         15.2 Deprecated since MPI-2.2       466         16 Language Bindings       467         16.1.1 Overview       467         16.1.2 Design       467         16.1.3 C++ Classes for MPI       468         16.1.4 Class Member Functions for MPI       468         16.1.5 Semantics       469         16.1.6 C++ Datatypes       471         16.1.7 Communicators       474         16.1.8 Exceptions       476         16.1.9 Mixed-Language Operability       477         16.2.1 Overview       480         16.2.2 Problems Dute to Data Typing       482 </th <th><b>14</b></th> <th>Pro</th> <th>filing I</th> <th>nterface</th> <th></th> <th></th> <th></th> <th>45</th> <th>3</th>	<b>14</b>	Pro	filing I	nterface				45	3
14.3.1 Miscellaneous Control of Profiling       454         14.4.2 Examples       455         14.4.1 Profiler Implementation       455         14.4.2 MPI Library Implementation       456         Systems with Weak Symbols       456         Systems Without Weak Symbols       456         14.4.3 Complications       457         Multiple Counting       457         Linker Oddities       457         Multiple Levels of Interception       458         15 Deprecated Functions       459         15.1 Deprecated since MPI-2.0       459         15.2 Deprecated since MPI-2.2       465         16 Language Bindings       467         16.1.2 C++       467         16.1.1 Overview       467         16.1.2 Design       467         16.1.3 C++ Classes for MPI       468         16.1.4 Class Member Functions for MPI       468         16.1.5 Semantics       469         16.1.6 C++ Datatypes       471         16.1.8 Exceptions       474         16.1.9 Mixed-Language Operability       477         16.2 Fortran Support       480         16.2.1 Overview       480         16.2.2 Problems With Fortran Bindings for MPI       481 <tr< td=""><td></td><td>14.1</td><td>Requir</td><td>rements</td><td></td><td></td><td></td><td>. 45</td><td>3</td></tr<>		14.1	Requir	rements				. 45	3
14.3.1 Miscellaneous Control of Profiling       454         14.4 Examples       455         14.4.1 Profiler Implementation       456         14.4.2 MPI Library Implementation       456         Systems with Weak Symbols       456         Systems Without Weak Symbols       456         14.4.3 Complications       457         Multiple Counting       457         Linker Oddities       457         14.5 Multiple Levels of Interception       458         15 Deprecated Functions       459         15.1 Deprecated since MPI-2.0       459         15.2 Deprecated since MPI-2.2       465         16 Language Bindings       467         16.1 C++       467         16.1.2 Overview       467         16.1.3 C++ Classes for MPI       468         16.1.4 Class Member Functions for MPI       468         16.1.5 Semantics       469         16.1.6 C++ Datatypes       471         16.1.8 Exceptions       476         16.1.9 Mixed-Language Operability       477         16.1.9 Mixed-Language Operability       477         16.1.9 Profiling       477         16.2.1 Overview       480         16.2.2 Problems With Fortran Bindings for MPI       481		14.2	Discus	sion				. 45	3
14.3.1 Miscellaneous Control of Profiling       454         14.4 Examples       455         14.4.1 Profiler Implementation       456         14.4.2 MPI Library Implementation       456         Systems with Weak Symbols       456         Systems Without Weak Symbols       456         14.4.3 Complications       457         Multiple Counting       457         Linker Oddities       457         14.5 Multiple Levels of Interception       458         15 Deprecated Functions       459         15.1 Deprecated since MPI-2.0       459         15.2 Deprecated since MPI-2.2       465         16 Language Bindings       467         16.1 C++       467         16.1.2 Overview       467         16.1.3 C++ Classes for MPI       468         16.1.4 Class Member Functions for MPI       468         16.1.5 Semantics       469         16.1.6 C++ Datatypes       471         16.1.8 Exceptions       476         16.1.9 Mixed-Language Operability       477         16.1.9 Mixed-Language Operability       477         16.1.9 Profiling       477         16.2.1 Overview       480         16.2.2 Problems With Fortran Bindings for MPI       481		14.3	Logic o	of the Design				. 45	4
14.4. Examples       455         14.4.1 Profiler Implementation       455         14.4.2 MPI Library Implementation       456         Systems with Weak Symbols       456         14.4.3 Complications       457         Multiple Counting       457         Linker Oddities       457         14.5 Multiple Levels of Interception       458         15 Deprecated Functions       459         15.1 Deprecated since MPI-2.0       459         15.2 Deprecated since MPI-2.2       465         16 Language Bindings       467         16.1 C++       467         16.1.1 Overview       467         16.1.2 Design       467         16.1.3 C++ Classes for MPI       468         16.1.4 Class Member Functions for MPI       468         16.1.5 Semantics       469         16.1.6 C++ Datatypes       471         16.1.7 Communicators       474         16.1.8 Exceptions       476         16.1.9 Mixed-Language Operability       477         16.1.9 Profiling       477         16.1.9 Computions       480         16.2.1 Overview       480         16.2.2 Problems Due to Strong Typing       482         Problems Due to Data Copying an									4
14.4.1 Profiler Implementation       455         14.4.2 MPI Library Implementation       456         Systems with Weak Symbols       456         Systems Without Weak Symbols       456         14.4.3 Complications       457         Multiple Counting       457         Linker Oddities       457         14.5 Multiple Levels of Interception       458         15 Deprecated Functions       459         15.1 Deprecated since MPI-2.0       459         15.2 Deprecated since MPI-2.2       465         16 Language Bindings       467         16.1.1 Overview       467         16.1.2 Design       467         16.1.3 C++ Classes for MPI       468         16.1.4 Class Member Functions for MPI       468         16.1.5 Semantics       469         16.1.6 C++ Datatypes       471         16.1.7 Communicators       474         16.1.8 Exceptions       476         16.1.9 Mixed-Language Operability       477         16.1.10 Profiling       477         16.2 Fortran Support       480         16.2.1 Overview       480         16.2.2 Problems With Fortran Bindings for MPI       481         Problems Due to Data Copying and Sequence Association       <		14.4							5
14.4.2 MPI Library Implementation       456         Systems with Weak Symbols       456         Systems Without Weak Symbols       456         14.4.3 Complications       457         Multiple Counting       457         Linker Oddities       457         14.5 Multiple Levels of Interception       458         15 Deprecated Functions       459         15.1 Deprecated since MPI-2.0       459         15.2 Deprecated since MPI-2.2       465         16 Language Bindings       467         16.1.1 Overview       467         16.1.2 Design       467         16.1.3 C++ Classes for MPI       468         16.1.4 Class Member Functions for MPI       468         16.1.5 Semantics       49         16.1.6 C++ Datatypes       471         16.1.7 Communicators       474         16.1.8 Exceptions       476         16.1.9 Mixed-Language Operability       477         16.1.10 Profiling       477         16.2.1 Overview       480         16.2.2 Problems With Fortran Bindings for MPI       481         Problems Due to Strong Typing       482         Special Constants       484         Fortran 90 Derived Types       484			-						
Systems Without Weak Symbols				•					
Systems Without Weak Symbols			11.1.2	· -					
14.4.3 Complications       457         Multiple Counting       457         Linker Oddities       457         14.5 Multiple Levels of Interception       458         15 Deprecated Functions       458         15.1 Deprecated since MPI-2.0       459         15.2 Deprecated since MPI-2.2       465         16 Language Bindings       467         16.1.1 Overview       467         16.1.2 Design       467         16.1.3 C++ Classes for MPI       468         16.1.4 Class Member Functions for MPI       468         16.1.5 Semantics       469         16.1.6 C++ Datatypes       471         16.1.8 Exceptions       474         16.1.9 Mixed-Language Operability       477         16.1.10 Profiling       477         16.2 Fortran Support       480         16.2.1 Overview       480         16.2.2 Problems With Fortran Bindings for MPI       481         Problems Due to Strong Typing       482         Special Constants       484         Fortran 90 Derived Types       484         A Problem with Register Optimization       485         16.2.4 Extended Fortran Support       486         16.2.5 Additional Support for Fortran Numeric Intrinsic Types <td></td> <td></td> <td></td> <td></td> <td></td> <td></td> <td></td> <td></td> <td></td>									
Multiple Counting			14 4 3	· ·					
Linker Oddities			14.4.0	•					
14.5 Multiple Levels of Interception       458         15 Deprecated Functions       459         15.1 Deprecated since MPI-2.0       459         15.2 Deprecated since MPI-2.2       465         16 Language Bindings       467         16.1 C++       467         16.1.2 Design       467         16.1.3 C++ Classes for MPI       468         16.1.4 Class Member Functions for MPI       468         16.1.5 Semantics       469         16.1.6 C++ Datatypes       471         16.1.8 Exceptions       476         16.1.9 Mixed-Language Operability       477         16.1.10 Profiling       477         16.2.1 Overview       480         16.2.2 Problems With Fortran Bindings for MPI       481         Problems Due to Strong Typing       482         Problems Due to Data Copying and Sequence Association       482         Special Constants       484         Fortran 90 Derived Types       484         A Problem with Register Optimization       485         16.2.3 Basic Fortran Support       488         No Type Mismatch Problems for Subroutines with Choice Arguments       480         16.2.5 Additional Support for Fortran Numeric Intrinsic Types       489         Parameterized Datatypes									
15   Deprecated Functions   459     15.1   Deprecated since MPI-2.0   459     15.2   Deprecated since MPI-2.2   465     16.1   C++		115	Multin						
15.1 Deprecated since MPI-2.0       459         15.2 Deprecated since MPI-2.2       465         16 Language Bindings       467         16.1 C++       467         16.1.2 Design       467         16.1.3 C++ Classes for MPI       468         16.1.4 Class Member Functions for MPI       468         16.1.5 Semantics       469         16.1.6 C++ Datatypes       471         16.1.7 Communicators       474         16.1.8 Exceptions       476         16.1.9 Mixed-Language Operability       477         16.1.10 Profiling       477         16.2 Fortran Support       480         16.2.1 Overview       480         16.2.2 Problems With Fortran Bindings for MPI       481         Problems Due to Strong Typing       482         Special Constants       484         Fortran 90 Derived Types       484         A Problem with Register Optimization       485         16.2.3 Basic Fortran Support       485         16.2.4 Extended Fortran Support       486         No Type Mismatch Problems for Subroutines with Choice Arguments 489         16.2.5 Additional Support for Fortran Numeric Intrinsic Types       489         16.2.5 Additional Support for Fortran Numeric Intrinsic Types       489		14.5	Munip	ne Levels of Interception	 •	•	•	. 40	0
15.1 Deprecated since MPI-2.0       459         15.2 Deprecated since MPI-2.2       465         16 Language Bindings       467         16.1 C++       467         16.1.2 Design       467         16.1.3 C++ Classes for MPI       468         16.1.4 Class Member Functions for MPI       468         16.1.5 Semantics       469         16.1.6 C++ Datatypes       471         16.1.7 Communicators       474         16.1.8 Exceptions       476         16.1.9 Mixed-Language Operability       477         16.1.10 Profiling       477         16.2 Fortran Support       480         16.2.1 Overview       480         16.2.2 Problems With Fortran Bindings for MPI       481         Problems Due to Strong Typing       482         Special Constants       484         Fortran 90 Derived Types       484         A Problem with Register Optimization       485         16.2.3 Basic Fortran Support       485         16.2.4 Extended Fortran Support       486         No Type Mismatch Problems for Subroutines with Choice Arguments 489         16.2.5 Additional Support for Fortran Numeric Intrinsic Types       489         16.2.5 Additional Support for Fortran Numeric Intrinsic Types       489	<b>15</b>	Dep	recate	d Functions				45	9
15.2 Deprecated since MPI-2.2       465         16 Language Bindings       467         16.1 C++       467         16.1.1 Overview       467         16.1.2 Design       467         16.1.3 C++ Classes for MPI       468         16.1.4 Class Member Functions for MPI       468         16.1.5 Semantics       469         16.1.6 C++ Datatypes       471         16.1.7 Communicators       474         16.1.8 Exceptions       476         16.1.9 Mixed-Language Operability       477         16.1.0 Profiling       477         16.2.1 Overview       480         16.2.2 Problems With Fortran Bindings for MPI       481         Problems Due to Strong Typing       482         Problems Due to Strong Typing       482         Problems Due to Data Copying and Sequence Association       482         Special Constants       484         Fortran 90 Derived Types       484         A Problem with Register Optimization       485         16.2.4 Extended Fortran Support       488         No Type Mismatch Problems for Subroutines with Choice Arguments       489         No Type Mismatch Problems for Subroutines with Choice Arguments       480         16.2.5 Additional Support for Fortran Numeri								. 45	9
16 Language Bindings       467         16.1 C++									5
16.1.1 C++       467         16.1.2 Design       467         16.1.3 C++ Classes for MPI       468         16.1.4 Class Member Functions for MPI       468         16.1.5 Semantics       469         16.1.6 C++ Datatypes       471         16.1.7 Communicators       474         16.1.8 Exceptions       476         16.1.9 Mixed-Language Operability       477         16.1.10 Profiling       477         16.2 Fortran Support       480         16.2.1 Overview       480         16.2.2 Problems With Fortran Bindings for MPI       481         Problems Due to Strong Typing       482         Problems Due to Data Copying and Sequence Association       482         Special Constants       484         Fortran 90 Derived Types       484         A Problem with Register Optimization       485         16.2.3 Basic Fortran Support       487         16.2.4 Extended Fortran Support       488         The mpi Module       488         No Type Mismatch Problems for Subroutines with Choice Arguments       489         Parameterized Datatypes with Specified Precision and Exponent Range490       Support for Size-specific MPI Datatypes       496         Communication With Size-specific Types       496			•						
16.1.1 Overview       467         16.1.2 Design       467         16.1.3 C++ Classes for MPI       468         16.1.4 Class Member Functions for MPI       468         16.1.5 Semantics       469         16.1.6 C++ Datatypes       471         16.1.7 Communicators       474         16.1.8 Exceptions       476         16.1.9 Mixed-Language Operability       477         16.1.10 Profiling       477         16.2 Fortran Support       480         16.2.1 Overview       480         16.2.2 Problems With Fortran Bindings for MPI       481         Problems Due to Strong Typing       482         Problems Due to Data Copying and Sequence Association       482         Special Constants       484         Fortran 90 Derived Types       484         A Problem with Register Optimization       485         16.2.3 Basic Fortran Support       487         16.2.4 Extended Fortran Support       488         The mpi Module       488         No Type Mismatch Problems for Subroutines with Choice Arguments       489         16.2.5 Additional Support for Fortran Numeric Intrinsic Types       489         Parameterized Datatypes with Specified Precision and Exponent Range 490       Support for Size-specific MPI Dataty	<b>16</b>			9					
16.1.2 Design       467         16.1.3 C++ Classes for MPI       468         16.1.4 Class Member Functions for MPI       468         16.1.5 Semantics       469         16.1.6 C++ Datatypes       471         16.1.7 Communicators       474         16.1.8 Exceptions       476         16.1.9 Mixed-Language Operability       477         16.1.10 Profiling       477         16.2 Fortran Support       480         16.2.1 Overview       480         16.2.2 Problems With Fortran Bindings for MPI       481         Problems Due to Strong Typing       482         Problems Due to Data Copying and Sequence Association       482         Special Constants       484         Fortran 90 Derived Types       484         A Problem with Register Optimization       485         16.2.3 Basic Fortran Support       487         16.2.4 Extended Fortran Support       488         No Type Mismatch Problems for Subroutines with Choice Arguments       489         16.2.5 Additional Support for Fortran Numeric Intrinsic Types       489         Parameterized Datatypes with Specified Precision and Exponent Range 490       Support for Size-specific MPI Datatypes       494         Communication With Size-specific Types       496 <td></td> <td>16.1</td> <td></td> <td></td> <td></td> <td></td> <td></td> <td></td> <td>7</td>		16.1							7
16.1.3       C++ Classes for MPI       468         16.1.4       Class Member Functions for MPI       468         16.1.5       Semantics       469         16.1.6       C++ Datatypes       471         16.1.7       Communicators       474         16.1.8       Exceptions       476         16.1.9       Mixed-Language Operability       477         16.1.10       Profiling       477         16.2       Fortran Support       480         16.2.1       Overview       480         16.2.2       Problems With Fortran Bindings for MPI       481         Problems Due to Strong Typing       482         Problems Due to Data Copying and Sequence Association       482         Special Constants       484         Fortran 90       Derived Types       484         A Problem with Register Optimization       485         16.2.3       Basic Fortran Support       487         16.2.4       Extended Fortran Support       488         No Type Mismatch Problems for Subroutines with Choice Arguments       489         No Type Mismatch Problems for Subroutines with Choice Arguments       489         Parameterized Datatypes with Specified Precision and Exponent Range 490       Support for Size-specific MP			16.1.1	Overview				. 46	7
16.1.4 Class Member Functions for MPI       468         16.1.5 Semantics       469         16.1.6 C++ Datatypes       471         16.1.7 Communicators       474         16.1.8 Exceptions       476         16.1.9 Mixed-Language Operability       477         16.1.10 Profiling       477         16.2 Fortran Support       480         16.2.1 Overview       480         16.2.2 Problems With Fortran Bindings for MPI       481         Problems Due to Strong Typing       482         Problems Due to Data Copying and Sequence Association       482         Special Constants       484         Fortran 90 Derived Types       484         A Problem with Register Optimization       485         16.2.3 Basic Fortran Support       487         16.2.4 Extended Fortran Support       488         The mpi Module       488         No Type Mismatch Problems for Subroutines with Choice Arguments       489         16.2.5 Additional Support for Fortran Numeric Intrinsic Types       489         Parameterized Datatypes with Specified Precision and Exponent Range490       Support for Size-specific MPI Datatypes       494         Communication With Size-specific Types       496			16.1.2	Design				. 46	7
16.1.5 Semantics       469         16.1.6 C++ Datatypes       471         16.1.7 Communicators       474         16.1.8 Exceptions       476         16.1.9 Mixed-Language Operability       477         16.1.10 Profiling       477         16.2 Fortran Support       480         16.2.1 Overview       480         16.2.2 Problems With Fortran Bindings for MPI       481         Problems Due to Strong Typing       482         Problems Due to Data Copying and Sequence Association       482         Special Constants       484         Fortran 90 Derived Types       484         A Problem with Register Optimization       485         16.2.3 Basic Fortran Support       487         16.2.4 Extended Fortran Support       488         No Type Mismatch Problems for Subroutines with Choice Arguments       489         No Type Mismatch Problems for Subroutines with Choice Arguments       489         Parameterized Datatypes with Specified Precision and Exponent Range490       Support for Size-specific MPI Datatypes       494         Communication With Size-specific Types       496			16.1.3	C++ Classes for MPI				. 46	8
16.1.6 C++ Datatypes 471 16.1.7 Communicators 474 16.1.8 Exceptions 476 16.1.9 Mixed-Language Operability 477 16.1.10 Profiling 477 16.2.1 Overview 480 16.2.1 Overview 480 16.2.2 Problems With Fortran Bindings for MPI 481 Problems Due to Strong Typing 482 Problems Due to Data Copying and Sequence Association 482 Special Constants 484 Fortran 90 Derived Types 484 A Problem with Register Optimization 485 16.2.3 Basic Fortran Support 487 16.2.4 Extended Fortran Support 488 The mpi Module 488 No Type Mismatch Problems for Subroutines with Choice Arguments 489 16.2.5 Additional Support for Fortran Numeric Intrinsic Types 489 Parameterized Datatypes with Specified Precision and Exponent Range490 Support for Size-specific MPI Datatypes 496 Communication With Size-specific Types 496									8
16.1.7 Communicators			16.1.5	Semantics				. 46	9
16.1.8 Exceptions       476         16.1.9 Mixed-Language Operability       477         16.1.10 Profiling       477         16.2 Fortran Support       480         16.2.1 Overview       480         16.2.2 Problems With Fortran Bindings for MPI       481         Problems Due to Strong Typing       482         Problems Due to Data Copying and Sequence Association       482         Special Constants       484         Fortran 90 Derived Types       484         A Problem with Register Optimization       485         16.2.3 Basic Fortran Support       487         16.2.4 Extended Fortran Support       488         The mpi Module       488         No Type Mismatch Problems for Subroutines with Choice Arguments       489         16.2.5 Additional Support for Fortran Numeric Intrinsic Types       489         Parameterized Datatypes with Specified Precision and Exponent Range 490       Support for Size-specific MPI Datatypes       494         Communication With Size-specific Types       496			16.1.6	C++ Datatypes				. 47	1
16.1.9 Mixed-Language Operability 477 16.1.10 Profiling 477 16.2 Fortran Support 480 16.2.1 Overview 480 16.2.2 Problems With Fortran Bindings for MPI 481 Problems Due to Strong Typing 482 Problems Due to Data Copying and Sequence Association 482 Special Constants 484 Fortran 90 Derived Types 484 A Problem with Register Optimization 485 16.2.3 Basic Fortran Support 487 16.2.4 Extended Fortran Support 488 The mpi Module 488 No Type Mismatch Problems for Subroutines with Choice Arguments 489 16.2.5 Additional Support for Fortran Numeric Intrinsic Types 489 Parameterized Datatypes with Specified Precision and Exponent Range 490 Support for Size-specific MPI Datatypes 496 Communication With Size-specific Types 496			16.1.7	Communicators				. 47	4
16.1.10 Profiling			16.1.8	Exceptions				. 47	6
16.1.10 Profiling			16.1.9	Mixed-Language Operability				. 47	7
16.2 Fortran Support			16.1.10	Profiling				. 47	7
16.2.1 Overview		16.2							0
16.2.2 Problems With Fortran Bindings for MPI				<del>-</del> <del>-</del>					0
Problems Due to Strong Typing									1
Problems Due to Data Copying and Sequence Association									
Special Constants									
Fortran 90 Derived Types									
A Problem with Register Optimization				*					
16.2.3 Basic Fortran Support									
16.2.4 Extended Fortran Support			16 2 3						
The mpi Module									
No Type Mismatch Problems for Subroutines with Choice Arguments 489 16.2.5 Additional Support for Fortran Numeric Intrinsic Types 489 Parameterized Datatypes with Specified Precision and Exponent Range 490 Support for Size-specific MPI Datatypes 494 Communication With Size-specific Types			10.2.1	* *					
16.2.5 Additional Support for Fortran Numeric Intrinsic Types									
Parameterized Datatypes with Specified Precision and Exponent Range 490 Support for Size-specific MPI Datatypes			16.2.5		_				
Support for Size-specific MPI Datatypes			10.2.0						
Communication With Size-specific Types				**				_	
• • • • • • • • • • • • • • • • • • • •									
		16.3	Langua	2					

		16.3.1	Introduction	497
		16.3.2	Assumptions	498
			Initialization	498
		16.3.4	Transfer of Handles	498
			Status	502
			MPI Opaque Objects	502
		10.0.0	Datatypes	503
			Callback Functions	504
			Error Handlers	504
			Reduce Operations	504
			Addresses	504
		16 3 7	Attributes	505
			Extra State	509
			Constants	509
			Interlanguage Communication	510
		10.5.10	Timerranguage Communication	510
$\mathbf{A}$	Lan	guage	Bindings Summary	513
			d Values and Handles	513
			Defined Constants	513
		A.1.2	Types	524
			Prototype definitions	525
		A.1.4	Deprecated prototype definitions	528
		A.1.5	Info Keys	529
		A.1.6	Info Values	529
	A.2	C Bind		531
	11.2	A.2.1	Point-to-Point Communication C Bindings	531
		A.2.2	Datatypes C Bindings	532
		A.2.3	Collective Communication C Bindings	534
		A.2.4	Groups, Contexts, Communicators, and Caching C Bindings	535
		A.2.5	Process Topologies C Bindings	538
		A.2.6	MPI Environmenta Management C Bindings	539
		A.2.7	The Info Object C Bindings	540
			Process Creation and Management C Bindings	540
			One-Sided Communications C Bindings	541
			External Interfaces C Bindings	541
			I/O C Bindings	542
			Language Bindings C Bindings	544
			Profiling Interface C Bindings	545
			Deprecated C Bindings	545
	A.3		n Bindings	547
	11.0	A.3.1	Point-to-Point Communication Fortran Bindings	547
		A.3.2	Datatypes Fortran Bindings	549
		A.3.3	Collective Communication Fortran Bindings	552
		A.3.4	Groups, Contexts, Communicators, and Caching Fortran Bindings	554
		A.3.5	Process Topologies Fortran Bindings	554
		A.3.6	MPI Environmenta Management Fortran Bindings	559
		A.3.7	The Info Object Fortran Bindings	561
			Process Creation and Management Fortran Bindings	562
		7	т тосем удеалюц ано зуганачениеть гоптан БИННИ98	.10/

	A.3.9 One-Sided Communications Fortran Bindings	563
	A.3.10 External Interfaces Fortran Bindings	564
	A.3.11 I/O Fortran Bindings	564
	A.3.12 Language Bindings Fortran Bindings	568
	A.3.13 Profiling Interface Fortran Bindings	569
	A.3.14 Deprecated Fortran Bindings	569
A.4	C++ Bindings (deprecated)	571
	A.4.1 Point-to-Point Communication C++ Bindings	571
	A.4.2 Datatypes C++ Bindings	574
	A.4.3 Collective Communication C++ Bindings	576
	A.4.4 Groups, Contexts, Communicators, and Caching C++ Bindings	577
	A.4.5 Process Topologies C++ Bindings	580
	A.4.6 MPI Environmenta Management C++ Bindings	582
	A.4.7 The Info Object C++ Bindings	583
	A.4.8 Process Creation and Management C++ Bindings	584
	A.4.9 One-Sided Communications C++ Bindings	585
	A.4.10 External Interfaces C++ Bindings	586
	A.4.11 I/O C++ Bindings	586
	A.4.12 Language Bindings C++ Bindings	590
	A.4.13 Profiling Interface C++ Bindings	590
	A.4.14 C++ Bindings on all MPI Classes	591
	A.4.15 Construction / Destruction	591
	A.4.16 Copy / Assignment	591
	A.4.17 Comparison	591
	A.4.18 Inter-language Operability	591
	nge-Log	593
	Changes from Version 2.1 to Version 2.2	593
B.2	Changes from Version 2.0 to Version 2.1	596
Bibliog	raphy	601
Examp	les Index	605
MPI C	onstant and Predefined Handle Index	608
MPI D	eclarations Index	615
ме с	allback Function Prototype Index	617
MPI F	unction Index	618

# List of Figures

5.1	Collective comminucations, an overview	132
5.2	Intercommunicator allgather	136
5.3	Intercommunicator reduce-scatter	136
5.4	Gather example	143
5.5	Gatherv example with strides	144
5.6	Gatherv example, 2-dimensional	145
5.7	Gathery example, 2-dimensional, subarrays with different sizes	146
5.8	Gatherv example, 2-dimensional, subarrays with different sizes and strides .	147
5.9	Scatter example	152
5.10	Scattery example with strides	153
5.11	Scattery example with different strides and counts	154
5.12	Race conditions with point-to-point and collective communications	185
6.1	Intercommunicator create using MPI_COMM_CREATE	204
6.2	Intercommunicator construction with MPI_COMM_SPLIT	207
6.3	Three-group pipeline	221
6.4	Three-group ring	223
7.1	Set-up of process structure for two-dimensional parallel Poisson solver	270
11.1	Active target communication	349
11.2	Active target communication, with weak synchronization	350
11.3	Passive target communication	351
11.4	Active target communication with several processes	355
11.5	Schematic description of window	364
11.6	Symmetric communication	370
11.7	Deadlock situation	370
11.8	No deadlock	370
13.1	Etypes and filetypes	390
	Partitioning a file among parallel processes	390
	Displacements	402
	Example array file layout	450
13.5	Example local array filetype for process 1	451

# List of Tables

2.1	Deprecated constructs	17
3.1 3.2 3.3	Predefined MPI datatypes corresponding to Fortran datatypes Predefined MPI datatypes corresponding to C datatypes Predefined MPI datatypes corresponding to both C and Fortran datatypes	27 28 29
4.1	combiner values returned from MPI_TYPE_GET_ENVELOPE	106
6.1	$MPI\_COMM\_*\ \mathrm{Function}\ \mathrm{Behavior}\ (\mathrm{in}\ \mathrm{Inter-Communication}\ \mathrm{Mode})\ \ldots\ \ldots$	218
8.1 8.2	Error classes (Part 1)	284 285
11.1	Error classes in one-sided communication routines	363
13.2	Data access routines	404 433 448
16.2	C++ names for the MPI C and C++ predefined datatypes	472

# Acknowledgments

This document represents the work of many people who have served on the MPI Forum. The meetings have been attended by dozens of people from many parts of the world. It is the hard and dedicated work of this group that has led to the MPI standard.

The technical development was carried out by subgroups, whose work was reviewed by the full committee. During the period of development of the Message-Passing Interface (MPI), many people helped with this effort.

Those who served as primary coordinators in MPI-1.0 and MPI-1.1 are:

- Jack Dongarra, David Walker, Conveners and Meeting Chairs
- Ewing Lusk, Bob Knighten, Minutes
- Marc Snir, William Gropp, Ewing Lusk, Point-to-Point Communication
- Al Geist, Marc Snir, Steve Otto, Collective Communication
- Steve Otto, Editor
- Rolf Hempel, Process Topologies
- Ewing Lusk, Language Binding
- William Gropp, Environmental Management
- James Cownie, Profiling
- Tony Skjellum, Lyndon Clarke, Marc Snir, Richard Littlefield, Mark Sears, Groups, Contexts, and Communicators
- Steven Huss-Lederman, Initial Implementation Subset

The following list includes some of the active participants in the MPI-1.0 and MPI-1.1 process not mentioned above.

Robert Babb	Joe Baron	Eric Barszcz
Rob Bjornson	Nathan Doss	Anne Elster
Vince Fernando	Sam Fineberg	Jon Flower
Ian Glendinning	Adam Greenberg	Robert Harrison
Tom Haupt	Don Heller	Tom Henderson
C.T. Howard Ho	Gary Howell	John Kapenga
Susan Krauss	Bob Leary	Arthur Maccabe
Alan Mainwaring	Oliver McBryan	Phil McKinley
Dan Nessett	Peter Pacheco	Howard Palmer
Sanjay Ranka	Peter Rigsbee	Arch Robison
Ambuj Singh	Alan Sussman	Robert Tomlinson
Dennis Weeks	Stephen Wheat	Steve Zenith
	Rob Bjornson Vince Fernando Ian Glendinning Tom Haupt C.T. Howard Ho Susan Krauss Alan Mainwaring Dan Nessett Sanjay Ranka Ambuj Singh	Rob Bjornson Vince Fernando Ian Glendinning Tom Haupt C.T. Howard Ho Susan Krauss Alan Mainwaring Dan Nessett Sanjay Ranka Ambuj Singh Nathan Doss Adam Greenberg Don Heller Gary Howell Bob Leary Oliver McBryan Peter Pacheco Peter Rigsbee Alan Sussman

The University of Tennessee and Oak Ridge National Laboratory made the draft available by anonymous FTP mail servers and were instrumental in distributing the document.

The work on the MPI-1 standard was supported in part by ARPA and NSF under grant ASC-9310330, the National Science Foundation Science and Technology Center Cooperative Agreement No. CCR-8809615, and by the Commission of the European Community through Esprit project P6643 (PPPE).

#### MPI-1.2 and MPI-2.0:

Those who served as primary coordinators in MPI-1.2 and MPI-2.0 are:

- Ewing Lusk, Convener and Meeting Chair
- Steve Huss-Lederman, Editor
- Ewing Lusk, Miscellany
- Bill Saphir, Process Creation and Management
- Marc Snir, One-Sided Communications
- Bill Gropp and Anthony Skjellum, Extended Collective Operations
- Steve Huss-Lederman, External Interfaces
- Bill Nitzberg, I/O
- Andrew Lumsdaine, Bill Saphir, and Jeff Squyres, Language Bindings
- Anthony Skjellum and Arkady Kanevsky, Real-Time

The following list includes some of the active participants who attended MPI-2 Forum meetings and are not mentioned above.

Greg Astfalk	Robert Babb	Ed Benson	Rajesh Bordawekar
Pete Bradley	Peter Brennan	Ron Brightwell	Maciej Brodowicz
Eric Brunner	Greg Burns	Margaret Cahir	Pang Chen
Ying Chen	Albert Cheng	Yong Cho	Joel Clark
Lyndon Clarke	Laurie Costello	Dennis Cottel	Jim Cownie
Zhenqian Cui	Suresh Damodaran-Kar	nal	Raja Daoud
Judith Devaney	David DiNucci	Doug Doefler	Jack Dongarra
Terry Dontje	Nathan Doss	Anne Elster	Mark Fallon
Karl Feind	Sam Fineberg	Craig Fischberg	Stephen Fleischman
Ian Foster	Hubertus Franke	Richard Frost	Al Geist
Robert George	David Greenberg	John Hagedorn	Kei Harada
Leslie Hart	Shane Hebert	Rolf Hempel	Tom Henderson
Alex Ho	Hans-Christian Hoppe	Joefon Jann	Terry Jones
Karl Kesselman	Koichi Konishi	Susan Kraus	Steve Kubica
Steve Landherr	Mario Lauria	Mark Law	Juan Leon
Lloyd Lewins	Ziyang Lu	Bob Madahar	Peter Madams

John May	Oliver McBryan	Brian McCandless	Tyce McLarty	1
Thom McMahon	Harish Nag	Nick Nevin	Jarek Nieplocha	2
Ron Oldfield	Peter Ossadnik	Steve Otto	Peter Pacheco	3
Yoonho Park	Perry Partow	Pratap Pattnaik	Elsie Pierce	4
Paul Pierce	Heidi Poxon	Jean-Pierre Prost	Boris Protopopov	5
James Pruyve	Rolf Rabenseifner	Joe Rieken	Peter Rigsbee	6
Tom Robey	Anna Rounbehler	Nobutoshi Sagawa	Arindam Saha	7
Eric Salo	Darren Sanders	Eric Sharakan	Andrew Sherman	8
Fred Shirley	Lance Shuler	A. Gordon Smith	Ian Stockdale	9
David Taylor	Stephen Taylor	Greg Tensa	Rajeev Thakur	10
Marydell Tholburn	Dick Treumann	Simon Tsang	Manuel Ujaldon	11
David Walker	Jerrell Watts	Klaus Wolf	Parkson Wong	12
Dave Wright				13
e-mail and in person.	stitutions supported		luable input from people viugh time and travel suppor	15 16 17
Argonne Nationa	al Laboratory			20
Bolt, Beranek, a				21
	ite of Technology			22
Center for Comp				23
Convex Compute	_			24
Cray Research	1			25
Digital Equipmen	nt Corporation			26
	mect Solutions, Inc.			27
_	lel Computing Centr	e		28
General Electric	Company			29
German Nationa	l Research Center fo	r Information Techno	ology	30
Hewlett-Packard				31
Hitachi				32
Hughes Aircraft	Company			33
Intel Corporation	1			34
International Bus	siness Machines			35
Khoral Research				36
Lawrence Liverm	ore National Labora	atory		37
Los Alamos Nati	onal Laboratory			38
MPI Software Te	echology, Inc.			39
Mississippi State	University			40
NEC Corporation				41
	utics and Space Adn			42
0.	Research Scientific (			43
	e of Standards and			44
	and Atmospheric A	dminstration		45
Oak Ridge Natio	nal Laboratory			46

Oak Ridge National Laboratory

Ohio State University  ${\bf PALLAS~GmbH}$ 

Pacific Northwest National Laboratory 2 Pratt & Whitney 3 San Diego Supercomputer Center Sanders, A Lockheed-Martin Company 5 Sandia National Laboratories 6 Schlumberger Scientific Computing Associates, Inc. Silicon Graphics Incorporated 9 Sky Computers 10 Sun Microsystems Computer Corporation 11 Syracuse University 12 The MITRE Corporation 13 Thinking Machines Corporation 14 United States Navy 15 University of Colorado 16 University of Denver 17 University of Houston 18 University of Illinois 19 University of Maryland 20 University of Notre Dame 21 University of San Fransisco 22 University of Stuttgart Computing Center

University of Wisconsin

232425

26

27

28

29

MPI-2 operated on a very tight budget (in reality, it had no budget when the first meeting was announced). Many institutions helped the MPI-2 effort by supporting the efforts and travel of the members of the MPI Forum. Direct support was given by NSF and DARPA under NSF contract CDA-9115428 for travel by U.S. academic participants and Esprit under project HPC Standards (21111) for European participants.

30 31 32

33

34 35

36 37

38

39 40

41 42

43

44 45

46

#### MPI-1.3 and MPI-2.1:

The editors and organizers of the combined documents have been:

- Richard Graham, Convener and Meeting Chair
- Jack Dongarra, Steering Committee
- Al Geist, Steering Committee
- Bill Gropp, Steering Committee
- Rainer Keller, Merge of MPI-1.3
- Andrew Lumsdaine, Steering Committee
- Ewing Lusk, Steering Committee, MPI-1.1-Errata (Oct. 12, 1998) MPI-2.1-Errata Ballots 1, 2 (May 15, 2002)

 Rolf Rabenseifner, Steering Committee, Merge of MPI-2.1 and MPI-2.1-Errata Ballots 3, 4 (2008)

6

12

13 14

15

16

18

19 20

21 22

23

2425

26 27

28

29 30 31

42 43

 $\frac{44}{45}$ 

46

47

All chapters have been revisited to achieve a consistent MPI-2.1 text. Those who served as authors for the necessary modifications are:

- Bill Gropp, Frontmatter, Introduction, and Bibliography
- Richard Graham, Point-to-Point Communication
- Adam Moody, Collective Communication
- Richard Treumann, Groups, Contexts, and Communicators
- Jesper Larsson Träff, Process Topologies, Info-Object, and One-Sided Communications
- George Bosilca, Environmental Management
- David Solt, Process Creation and Management
- Bronis R. de Supinski, External Interfaces, and Profiling
- Rajeev Thakur, I/O

Jesper Larsson Träff Keith Underwood

- Jeffrey M. Squyres, Language Bindings and MPI 2.1 Secretary
- Rolf Rabenseifner, Deprecated Functions and Annex Change-Log
- Alexander Supalov and Denis Nagorny, Annex Language Bindings

The following list includes some of the active participants who attended MPI-2 Forum meetings and in the e-mail discussions of the errata items and are not mentioned above.

Purushotham V. Bangalore	Brian Barrett
Christian Bell	Robert Blackmore
Ron Brightwell	Jeffrey Brown
Jonathan Carter	Nathan DeBardeleben
Gabor Dozsa	Edric Ellis
Edgar Gabriel	Patrick Geoffray
Dave Goodell	Erez Haba
Thomas Herault	Steve Hodson
Joshua Hursey	Yann Kalemkarian
Quincey Koziol	Sameer Kumar
Kannan Narasimhan	Mark Pagel
Steve Poole	Howard Pritchard
Hubert Ritzdorf	Rob Ross
Brian Smith	Vinod Tipparaju
	Christian Bell Ron Brightwell Jonathan Carter Gabor Dozsa Edgar Gabriel Dave Goodell Thomas Herault Joshua Hursey Quincey Koziol Kannan Narasimhan Steve Poole Hubert Ritzdorf

The MPI Forum also acknowledges and appreciates the valuable input from people via e-mail and in person.

xxi

The following institutions supported the MPI-2 effort through time and travel support 2 for the people listed above. 3 Argonne National Laboratory Bull 5 Cisco Systems, Inc. 6 Cray Inc. The HDF Group Hewlett-Packard 9 IBM T.J. Watson Research 10 Indiana University Institut National de Recherche en Informatique et Automatique (INRIA) 12 Intel Corporation 13 Lawrence Berkeley National Laboratory 14 Lawrence Livermore National Laboratory 15 Los Alamos National Laboratory 16 Mathworks 17 Mellanox Technologies Microsoft 19 Myricom 20 NEC Laboratories Europe, NEC Europe Ltd. 21 Oak Ridge National Laboratory 22 Ohio State University 23 Pacific Northwest National Laboratory 24 QLogic Corporation 25 Sandia National Laboratories 26 SiCortex 27 Silicon Graphics Incorporated 28 Sun Microsystems, Inc. 29 University of Alabama at Birmingham 30 University of Houston 31 University of Illinois at Urbana-Champaign 32 University of Stuttgart, High Performance Computing Center Stuttgart (HLRS) University of Tennessee, Knoxville 34 University of Wisconsin 35 37 Funding for the MPI Forum meetings was partially supported by award #CCF-0816909 38

36

from the National Science Foundation.

In addition, the HDF Group provided travel support for one U.S. academic.

40 41 42

43

44

45 46

47

39

#### MPI-2.2:

All chapters have been revisited to achieve a consistent MPI-2.2 text. Those who served as authors for the necessary modifications are:

- William Gropp, Frontmatter, Introduction, and Bibliography; MPI 2.2 chair.
- Richard Graham, Point-to-Point Communication and Datatypes

- Adam Moody, Collective Communication
- Torsten Hoefler, Collective Communication and Process Topologies
- Richard Treumann, Groups, Contexts, and Communicators
- Jesper Larsson Träff, Process Topologies, Info-Object and One-Sided Communications

- George Bosilca, Datatypes and Environmental Management
- David Solt, Process Creation and Management
- Bronis R. de Supinski, External Interfaces, and Profiling
- Rajeev Thakur, I/O
- Jeffrey M. Squyres, Language Bindings and MPI 2.2 Secretary
- Rolf Rabenseifner, Deprecated Functions, Annex Change-Log, and Annex Language Bindings
- Alexander Supalov, Annex Language Bindings

The following list includes some of the active participants who attended MPI-2 Forum meetings and in the e-mail discussions of the errata items and are not mentioned above.

Pavan Balaji	Purushotham V. Bangalore	Brian Barrett
Richard Barrett	Christian Bell	Robert Blackmore
Gil Bloch	Ron Brightwell	Greg Bronevetsky
Jeff Brown	Darius Buntinas	Jonathan Carter
Nathan DeBardeleben	Terry Dontje	Gabor Dozsa
Edric Ellis	Karl Feind	Edgar Gabriel
Patrick Geoffray	Johann George	David Gingold
David Goodell	Erez Haba	Robert Harrison
Thomas Herault	Marc-André Hermanns	Steve Hodson
Joshua Hursey	Yutaka Ishikawa	Bin Jia
Hideyuki Jitsumoto	Terry Jones	Yann Kalemkarian
Ranier Keller	Matthew Koop	Quincey Koziol
Manojkumar Krishnan	Sameer Kumar	Miron Livny
Andrew Lumsdaine	Miao Luo	Ewing Lusk
Timothy I. Mattox	Kannan Narasimhan	Mark Pagel
Avneesh Pant	Steve Poole	Howard Pritchard
Craig Rasmussen	Hubert Ritzdorf	Rob Ross
Martin Schulz	Pavel Shamis	Galen Shipman
Christian Siebert	Anthony Skjellum	Brian Smith
Naoki Sueyasu	Vinod Tipparaju	Keith Underwood
Rolf Vandevaart	Abhinav Vishnu	Weikuan Yu

The MPI Forum also acknowledges and appreciates the valuable input from people via e-mail and in person.

The following institutions supported the MPI-2.2 effort through time and travel support for the people listed above.

```
2
          Auburn University
3
          Bull
          Cisco Systems, Inc.
5
          Cray Inc.
6
          Forschungszentrum Jülich
          Fujitsu
8
          The HDF Group
9
          Hewlett-Packard
10
          International Business Machines
11
          Indiana University
12
          Institut National de Recherche en Informatique et Automatique (INRIA)
13
          Institute for Advanced Science & Engineering Corporation
14
          Lawrence Berkeley National Laboratory
15
          Lawrence Livermore National Laboratory
16
          Los Alamos National Laboratory
17
          Mathworks
18
          Mellanox Technologies
19
          Microsoft
20
          Myricom
21
          NEC Corporation
22
          Oak Ridge National Laboratory
23
          Ohio State University
24
          Pacific Northwest National Laboratory
25
          QLogic Corporation
26
          RunTime Computing Solutions, LLC
27
          Sandia National Laboratories
28
          SiCortex, Inc.
29
          Silicon Graphics Inc.
30
          Sun Microsystems, Inc.
31
          Tokyo Institute of Technology
32
          University of Alabama at Birmingham
33
          University of Houston
34
          University of Illinois at Urbana-Champaign
35
          University of Stuttgart, High Performance Computing Center Stuttgart (HLRS)
36
          University of Tennessee, Knoxville
37
          University of Tokyo
38
          University of Wisconsin
39
          Funding for the MPI Forum meetings was partially supported by award #CCF-0816909
40
     from the National Science Foundation.
41
          In addition, the HDF Group provided travel support for one U.S. academic.
42
43
44
45
46
47
```

48

Argonne National Laboratory

## Chapter 1

## Introduction to MPI

#### 1.1 Overview and Goals

MPI (Message-Passing Interface) is a message-passing library interface specification. All parts of this definition are significant. MPI addresses primarily the message-passing parallel programming model, in which data is moved from the address space of one process to that of another process through cooperative operations on each process. (Extensions to the "classical" message-passing model are provided in collective operations, remote-memory access operations, dynamic process creation, and parallel I/O.) MPI is a specification, not an implementation; there are multiple implementations of MPI. This specification is for a library interface; MPI is not a language, and all MPI operations are expressed as functions, subroutines, or methods, according to the appropriate language bindings, which for C, C++, Fortran-77, and Fortran-95, are part of the MPI standard. The standard has been defined through an open process by a community of parallel computing vendors, computer scientists, and application developers. The next few sections provide an overview of the history of MPI's development.

The main advantages of establishing a message-passing standard are portability and ease of use. In a distributed memory communication environment in which the higher level routines and/or abstractions are built upon lower level message-passing routines the benefits of standardization are particularly apparent. Furthermore, the definition of a message-passing standard, such as that proposed here, provides vendors with a clearly defined base set of routines that they can implement efficiently, or in some cases provide hardware support for, thereby enhancing scalability.

The goal of the Message-Passing Interface simply stated is to develop a widely used standard for writing message-passing programs. As such the interface should establish a practical, portable, efficient, and flexible standard for message passing.

A complete list of goals follows.

- Design an application programming interface (not necessarily for compilers or a system implementation library).
- Allow efficient communication: Avoid memory-to-memory copying, allow overlap of computation and communication, and offload to communication co-processor, where available.
- Allow for implementations that can be used in a heterogeneous environment.

• Allow convenient C, C++, Fortran-77, and Fortran-95 bindings for the interface.

- Assume a reliable communication interface: the user need not cope with communication failures. Such failures are dealt with by the underlying communication subsystem.
- Define an interface that can be implemented on many vendor's platforms, with no significant changes in the underlying communication and system software.
- Semantics of the interface should be language independent.
- The interface should be designed to allow for thread safety.

## 1.2 Background of MPI-1.0

MPI sought to make use of the most attractive features of a number of existing message-passing systems, rather than selecting one of them and adopting it as the standard. Thus, MPI was strongly influenced by work at the IBM T. J. Watson Research Center [1, 2], Intel's NX/2 [38], Express [12], nCUBE's Vertex [34], p4 [7, 8], and PARMACS [5, 9]. Other important contributions have come from Zipcode [40, 41], Chimp [16, 17], PVM [4, 14], Chameleon [25], and PICL [24].

The MPI standardization effort involved about 60 people from 40 organizations mainly from the United States and Europe. Most of the major vendors of concurrent computers were involved in MPI, along with researchers from universities, government laboratories, and industry. The standardization process began with the Workshop on Standards for Message-Passing in a Distributed Memory Environment, sponsored by the Center for Research on Parallel Computing, held April 29-30, 1992, in Williamsburg, Virginia [48]. At this workshop the basic features essential to a standard message-passing interface were discussed, and a working group established to continue the standardization process.

A preliminary draft proposal, known as MPI1, was put forward by Dongarra, Hempel, Hey, and Walker in November 1992, and a revised version was completed in February 1993 [15]. MPI1 embodied the main features that were identified at the Williamsburg workshop as being necessary in a message passing standard. Since MPI1 was primarily intended to promote discussion and "get the ball rolling," it focused mainly on point-to-point communications. MPI1 brought to the forefront a number of important standardization issues, but did not include any collective communication routines and was not thread-safe.

In November 1992, a meeting of the MPI working group was held in Minneapolis, at which it was decided to place the standardization process on a more formal footing, and to generally adopt the procedures and organization of the High Performance Fortran Forum. Subcommittees were formed for the major component areas of the standard, and an email discussion service established for each. In addition, the goal of producing a draft MPI standard by the Fall of 1993 was set. To achieve this goal the MPI working group met every 6 weeks for two days throughout the first 9 months of 1993, and presented the draft MPI standard at the Supercomputing 93 conference in November 1993. These meetings and the email discussion together constituted the MPI Forum, membership of which has been open to all members of the high performance computing community.

#### 1.3 Background of MPI-1.1, MPI-1.2, and MPI-2.0

Beginning in March 1995, the MPI Forum began meeting to consider corrections and extensions to the original MPI Standard document [21]. The first product of these deliberations was Version 1.1 of the MPI specification, released in June of 1995 [22] (see http://www.mpi-forum.org for official MPI document releases). At that time, effort focused in five areas.

- 1. Further corrections and clarifications for the MPI-1.1 document.
- 2. Additions to MPI-1.1 that do not significantly change its types of functionality (new datatype constructors, language interoperability, etc.).
- 3. Completely new types of functionality (dynamic processes, one-sided communication, parallel I/O, etc.) that are what everyone thinks of as "MPI-2 functionality."
- 4. Bindings for Fortran 90 and C++. MPI-2 specifies C++ bindings for both MPI-1 and MPI-2 functions, and extensions to the Fortran 77 binding of MPI-1 and MPI-2 to handle Fortran 90 issues.
- 5. Discussions of areas in which the MPI process and framework seem likely to be useful, but where more discussion and experience are needed before standardization (e.g. zero-copy semantics on shared-memory machines, real-time specifications).

Corrections and clarifications (items of type 1 in the above list) were collected in Chapter 3 of the MPI-2 document: "Version 1.2 of MPI." That chapter also contains the function for identifying the version number. Additions to MPI-1.1 (items of types 2, 3, and 4 in the above list) are in the remaining chapters of the MPI-2 document, and constitute the specification for MPI-2. Items of type 5 in the above list have been moved to a separate document, the "MPI Journal of Development" (JOD), and are not part of the MPI-2 Standard.

This structure makes it easy for users and implementors to understand what level of MPI compliance a given implementation has:

- MPI-1 compliance will mean compliance with MPI-1.3. This is a useful level of compliance. It means that the implementation conforms to the clarifications of MPI-1.1 function behavior given in Chapter 3 of the MPI-2 document. Some implementations may require changes to be MPI-1 compliant.
- MPI-2 compliance will mean compliance with all of MPI-2.1.
- The MPI Journal of Development is not part of the MPI Standard.

It is to be emphasized that forward compatibility is preserved. That is, a valid MPI-1.1 program is both a valid MPI-1.3 program and a valid MPI-2.1 program, and a valid MPI-1.3 program is a valid MPI-2.1 program.

## 1.4 Background of MPI-1.3 and MPI-2.1

After the release of MPI-2.0, the MPI Forum kept working on errata and clarifications for both standard documents (MPI-1.1 and MPI-2.0). The short document "Errata for MPI-1.1" was released October 12, 1998. On July 5, 2001, a first ballot of errata and clarifications for

MPI-2.0 was released, and a second ballot was voted on May 22, 2002. Both votes were done electronically. Both ballots were combined into one document: "Errata for MPI-2", May 15, 2002. This errata process was then interrupted, but the Forum and its e-mail reflectors kept working on new requests for clarification.

Restarting regular work of the MPI Forum was initiated in three meetings, at EuroPVM/MPI'06 in Bonn, at EuroPVM/MPI'07 in Paris, and at SC'07 in Reno. In December 2007, a steering committee started the organization of new MPI Forum meetings at regular 8-weeks intervals. At the January 14-16, 2008 meeting in Chicago, the MPI Forum decided to combine the existing and future MPI documents to one single document for each version of the MPI standard. For technical and historical reasons, this series was started with MPI-1.3. Additional Ballots 3 and 4 solved old questions from the errata list started in 1995 up to new questions from the last years. After all documents (MPI-1.1, MPI-2, Errata for MPI-1.1 (Oct. 12, 1998), and MPI-2.1 Ballots 1-4) were combined into one draft document, for each chapter, a chapter author and review team were defined. They cleaned up the document to achieve a consistent MPI-2.1 document. The final MPI-2.1 standard document was finished in June 2008, and finally released with a second vote in September 2008 in the meeting at Dublin, just before EuroPVM/MPI'08. The major work of the current MPI Forum is the preparation of MPI-3.

### 1.5 Background of MPI-2.2

MPI-2.2 is a minor update to the MPI-2.1 standard. This version addresses additional errors and ambiguities that were not corrected in the MPI-2.1 standard as well as a small number of extensions to MPI-2.1 that met the following criteria:

- Any correct MPI-2.1 program is a correct MPI-2.2 program.
- Any extension must have significant benefit for users.
- Any extension must not require significant implementation effort. To that end, all such changes are accompanied by an open source implementation.

The discussions of MPI-2.2 proceeded concurrently with the MPI-3 discussions; in some cases, extensions were proposed for MPI-2.2 but were later moved to MPI-3.

#### 1.6 Who Should Use This Standard?

This standard is intended for use by all those who want to write portable message-passing programs in Fortran, C and C++. This includes individual application programmers, developers of software designed to run on parallel machines, and creators of environments and tools. In order to be attractive to this wide audience, the standard must provide a simple, easy-to-use interface for the basic user while not semantically precluding the high-performance message-passing operations available on advanced machines.

## 1.7 What Platforms Are Targets For Implementation?

The attractiveness of the message-passing paradigm at least partially stems from its wide portability. Programs expressed this way may run on distributed-memory multiprocessors,

networks of workstations, and combinations of all of these. In addition, shared-memory implementations, including those for multi-core processors and hybrid architectures, are possible. The paradigm will not be made obsolete by architectures combining the shared-and distributed-memory views, or by increases in network speeds. It thus should be both possible and useful to implement this standard on a great variety of machines, including those "machines" consisting of collections of other machines, parallel or not, connected by a communication network.

The interface is suitable for use by fully general MIMD programs, as well as those written in the more restricted style of SPMD. MPI provides many features intended to improve performance on scalable parallel computers with specialized interprocessor communication hardware. Thus, we expect that native, high-performance implementations of MPI will be provided on such machines. At the same time, implementations of MPI on top of standard Unix interprocessor communication protocols will provide portability to workstation clusters and heterogenous networks of workstations.

#### 1.8 What Is Included In The Standard?

The standard includes:

- Point-to-point communication
- Datatypes
- Collective operations
- Process groups
- Communication contexts
- Process topologies
- Environmental Management and inquiry
- The info object
- Process creation and management
- One-sided communication
- External interfaces
- Parallel file I/O
- Language Bindings for Fortran, C and C++
- Profiling interface

#### 1.9 What Is Not Included In The Standard?

The standard does not specify:

- Operations that require more operating system support than is currently standard; for example, interrupt-driven receives, remote execution, or active messages,
- Program construction tools,
- Debugging facilities.

There are many features that have been considered and not included in this standard. This happened for a number of reasons, one of which is the time constraint that was self-imposed in finishing the standard. Features that are not included can always be offered as extensions by specific implementations. Perhaps future versions of MPI will address some of these issues.

### 1.10 Organization of this Document

The following is a list of the remaining chapters in this document, along with a brief description of each.

- Chapter 2, MPI Terms and Conventions, explains notational terms and conventions used throughout the MPI document.
- Chapter 3, Point to Point Communication, defines the basic, pairwise communication subset of MPI. *Send* and *receive* are found here, along with many associated functions designed to make basic communication powerful and efficient.
- Chapter 4, Datatypes, defines a method to describe any data layout, e.g., an array of structures in the memory, which can be used as message send or receive buffer.
- Chapter 5, Collective Communications, defines process-group collective communication
  operations. Well known examples of this are barrier and broadcast over a group of
  processes (not necessarily all the processes). With MPI-2, the semantics of collective
  communication was extended to include intercommunicators. It also adds two new
  collective operations.
- Chapter 6, Groups, Contexts, Communicators, and Caching, shows how groups of processes are formed and manipulated, how unique communication contexts are obtained, and how the two are bound together into a *communicator*.
- Chapter 7, Process Topologies, explains a set of utility functions meant to assist in the mapping of process groups (a linearly ordered set) to richer topological structures such as multi-dimensional grids.
- Chapter 8, MPI Environmental Management, explains how the programmer can manage and make inquiries of the current MPI environment. These functions are needed for the writing of correct, robust programs, and are especially important for the construction of highly-portable message-passing programs.

- Chapter 9, The Info Object, defines an opaque object, that is used as input of several MPI routines.
- Chapter 10, Process Creation and Management, defines routines that allow for creation of processes.
- Chapter 11, One-Sided Communications, defines communication routines that can be completed by a single process. These include shared-memory operations (put/get) and remote accumulate operations.
- Chapter 12, External Interfaces, defines routines designed to allow developers to layer
  on top of MPI. This includes generalized requests, routines that decode MPI opaque
  objects, and threads.
- Chapter 13, I/O, defines MPI support for parallel I/O.
- Chapter 14, Profiling Interface, explains a simple name-shifting convention that any MPI implementation must support. One motivation for this is the ability to put performance profiling calls into MPI without the need for access to the MPI source code. The name shift is merely an interface, it says nothing about how the actual profiling should be done and in fact, the name shift can be useful for other purposes.
- Chapter 15, Deprecated Functions, describes routines that are kept for reference. However usage of these functions is discouraged, as they may be deleted in future versions of the standard.
- Chapter 16, Language Bindings, describes the C++ binding, discusses Fortran issues, and describes language interoperability aspects between C, C++, and Fortran.

#### The Appendices are:

- Annex A, Language Bindings Summary, gives specific syntax in C, C++, and Fortran, for all MPI functions, constants, and types.
- Annex B, Change-Log, summarizes major changes since the previous version of the standard.
- Several Index pages are showing the locations of examples, constants and predefined handles, callback routines' prototypes, and all MPI functions.

MPI provides various interfaces to facilitate interoperability of distinct MPI implementations. Among these are the canonical data representation for MPI I/O and for MPI\_PACK\_EXTERNAL and MPI\_UNPACK\_EXTERNAL. The definition of an actual binding of these interfaces that will enable interoperability is outside the scope of this document.

A separate document consists of ideas that were discussed in the MPI Forum and deemed to have value, but are not included in the MPI Standard. They are part of the "Journal of Development" (JOD), lest good ideas be lost and in order to provide a starting point for further work. The chapters in the JOD are

• Chapter 2, Spawning Independent Processes, includes some elements of dynamic process management, in particular management of processes with which the spawning processes do not intend to communicate, that the Forum discussed at length but ultimately decided not to include in the MPI Standard.

- Chapter 3, Threads and MPI, describes some of the expected interaction between an MPI implementation and a thread library in a multi-threaded environment.
- Chapter 4, Communicator ID, describes an approach to providing identifiers for communicators.
- Chapter 5, Miscellany, discusses Miscellaneous topics in the MPI JOD, in particular single-copy routines for use in shared-memory environments and new datatype constructors.
- Chapter 6, Toward a Full Fortran 90 Interface, describes an approach to providing a more elaborate Fortran 90 interface.
- Chapter 7, Split Collective Communication, describes a specification for certain non-blocking collective operations.
- Chapter 8, Real-Time MPI, discusses MPI support for real time processing.

## Chapter 2

## **MPI** Terms and Conventions

This chapter explains notational terms and conventions used throughout the MPI document, some of the choices that have been made, and the rationale behind those choices. It is similar to the MPI-1 Terms and Conventions chapter but differs in some major and minor ways. Some of the major areas of difference are the naming conventions, some semantic definitions, file objects, Fortran 90 vs Fortran 77, C++, processes, and interaction with signals.

#### 2.1 Document Notation

Rationale. Throughout this document, the rationale for the design choices made in the interface specification is set off in this format. Some readers may wish to skip these sections, while readers interested in interface design may want to read them carefully. (End of rationale.)

Advice to users. Throughout this document, material aimed at users and that illustrates usage is set off in this format. Some readers may wish to skip these sections, while readers interested in programming in MPI may want to read them carefully. (End of advice to users.)

Advice to implementors. Throughout this document, material that is primarily commentary to implementors is set off in this format. Some readers may wish to skip these sections, while readers interested in MPI implementations may want to read them carefully. (End of advice to implementors.)

## 2.2 Naming Conventions

In many cases MPI names for C functions are of the form MPI\_Class\_action\_subset. This convention originated with MPI-1. Since MPI-2 an attempt has been made to standardize the names of MPI functions according to the following rules. The C++ bindings in particular follow these rules (see Section 2.6.4 on page 18).

1. In C, all routines associated with a particular type of MPI object should be of the form MPI\_Class\_action\_subset or, if no subset exists, of the form MPI\_Class\_action. In Fortran, all routines associated with a particular type of MPI object should be of the form MPI\_CLASS\_ACTION\_SUBSET or, if no subset exists, of the form

MPI\_CLASS\_ACTION. For C and Fortran we use the C++ terminology to define the Class. In C++, the routine is a method on Class and is named MPI::Class::Action\_subset. If the routine is associated with a certain class, but does not make sense as an object method, it is a static member function of the class.

- 2. If the routine is not associated with a class, the name should be of the form MPI\_Action\_subset in C and MPI\_ACTION\_SUBSET in Fortran, and in C++ should be scoped in the MPI namespace, MPI::Action\_subset.
- 3. The names of certain actions have been standardized. In particular, **Create** creates a new object, **Get** retrieves information about an object, **Set** sets this information, **Delete** deletes information, **Is** asks whether or not an object has a certain property.

C and Fortran names for some MPI functions (that were defined during the MPI-1 process) violate these rules in several cases. The most common exceptions are the omission of the **Class** name from the routine and the omission of the **Action** where one can be inferred.

MPI identifiers are limited to 30 characters (31 with the profiling interface). This is done to avoid exceeding the limit on some compilation systems.

### 2.3 Procedure Specification

MPI procedures are specified using a language-independent notation. The arguments of procedure calls are marked as IN, OUT or INOUT. The meanings of these are:

- IN: the call may use the input value but does not update the argument,
- OUT: the call may update the argument but does not use its input value,
- INOUT: the call may both use and update the argument.

There is one special case — if an argument is a handle to an opaque object (these terms are defined in Section 2.5.1), and the object is updated by the procedure call, then the argument is marked INOUT or OUT. It is marked this way even though the handle itself is not modified — we use the INOUT or OUT attribute to denote that what the handle references is updated. Thus, in C++, IN arguments are usually either references or pointers to const objects.

Rationale. The definition of MPI tries to avoid, to the largest possible extent, the use of INOUT arguments, because such use is error-prone, especially for scalar arguments. (End of rationale.)

MPI's use of IN, OUT and INOUT is intended to indicate to the user how an argument is to be used, but does not provide a rigorous classification that can be translated directly into all language bindings (e.g., INTENT in Fortran 90 bindings or const in C bindings). For instance, the "constant" MPI\_BOTTOM can usually be passed to OUT buffer arguments. Similarly, MPI\_STATUS\_IGNORE can be passed as the OUT status argument.

A common occurrence for MPI functions is an argument that is used as IN by some processes and OUT by other processes. Such an argument is, syntactically, an INOUT argument

and is marked as such, although, semantically, it is not used in one call both for input and for output on a single process.

Another frequent situation arises when an argument value is needed only by a subset of the processes. When an argument is not significant at a process then an arbitrary value can be passed as an argument.

Unless specified otherwise, an argument of type OUT or type INOUT cannot be aliased with any other argument passed to an MPI procedure. An example of argument aliasing in C appears below. If we define a C procedure like this,

```
void copyIntBuffer( int *pin, int *pout, int len )
{   int i;
   for (i=0; i<len; ++i) *pout++ = *pin++;
}</pre>
```

then a call to it in the following code fragment has aliased arguments.

```
int a[10];
copyIntBuffer( a, a+3, 7);
```

Although the C language allows this, such usage of MPI procedures is forbidden unless otherwise specified. Note that Fortran prohibits aliasing of arguments.

All MPI functions are first specified in the language-independent notation. Immediately below this, the ISO C version of the function is shown followed by a version of the same function in Fortran and then the C++ binding. Fortran in this document refers to Fortran 90; see Section 2.6.

#### 2.4 Semantic Terms

When discussing MPI procedures the following semantic terms are used.

nonblocking A procedure is nonblocking if the procedure may return before the operation completes, and before the user is allowed to reuse resources (such as buffers) specified in the call. A nonblocking request is **started** by the call that initiates it, e.g., MPI\_ISEND. The word complete is used with respect to operations, requests, and communications. An **operation completes** when the user is allowed to reuse resources, and any output buffers have been updated; i.e. a call to MPI\_TEST will return flag = true. A **request is completed** by a call to wait, which returns, or a test or get status call which returns flag = true. This completing call has two effects: the status is extracted from the request; in the case of test and wait, if the request was nonpersistent, it is **freed**, and becomes **inactive** if it was persistent. A **communication completes** when all participating operations complete.

**blocking** A procedure is blocking if return from the procedure indicates the user is allowed to reuse resources specified in the call.

**local** A procedure is local if completion of the procedure depends only on the local executing process.

**non-local** A procedure is non-local if completion of the operation may require the execution of some MPI procedure on another process. Such an operation may require communication occurring with another user process.

**collective** A procedure is collective if all processes in a process group need to invoke the procedure. A collective call may or may not be synchronizing. Collective calls over the same communicator must be executed in the same order by all members of the process group.

predefined A predefined datatype is a datatype with a predefined (constant) name (such as MPI\_INT, MPI\_FLOAT\_INT, or MPI\_UB) or a datatype constructed with MPI\_TYPE\_CREATE\_F90\_INTEGER, MPI\_TYPE\_CREATE\_F90\_REAL, or MPI\_TYPE\_CREATE\_F90\_COMPLEX. The former are named whereas the latter are unnamed.

**derived** A derived datatype is any datatype that is not predefined.

portable A datatype is portable, if it is a predefined datatype, or it is derived from a portable datatype using only the type constructors MPI\_TYPE\_CONTIGUOUS, MPI\_TYPE\_VECTOR, MPI\_TYPE\_INDEXED, MPI\_TYPE\_CREATE\_INDEXED\_BLOCK, MPI\_TYPE\_CREATE\_SUBARRAY, MPI\_TYPE\_DUP, and MPI\_TYPE\_CREATE\_DARRAY. Such a datatype is portable because all displacements in the datatype are in terms of extents of one predefined datatype. Therefore, if such a datatype fits a data layout in one memory, it will fit the corresponding data layout in another memory, if the same declarations were used, even if the two systems have different architectures. On the other hand, if a datatype was constructed using MPI\_TYPE\_CREATE\_HINDEXED, MPI\_TYPE\_CREATE\_HVECTOR or MPI\_TYPE\_CREATE\_STRUCT, then the datatype contains explicit byte displacements (e.g., providing padding to meet alignment restrictions). These displacements are unlikely to be chosen correctly if they fit data layout on one memory, but are used for data layouts on another process, running on a processor with a different

**equivalent** Two datatypes are equivalent if they appear to have been created with the same sequence of calls (and arguments) and thus have the same typemap. Two equivalent datatypes do not necessarily have the same cached attributes or the same names.

## 2.5 Data Types

## 2.5.1 Opaque Objects

architecture.

MPI manages **system memory** that is used for buffering messages and for storing internal representations of various MPI objects such as groups, communicators, datatypes, etc. This memory is not directly accessible to the user, and objects stored there are **opaque**: their size and shape is not visible to the user. Opaque objects are accessed via **handles**, which exist in user space. MPI procedures that operate on opaque objects are passed handle arguments to access these objects. In addition to their use by MPI calls for object access, handles can participate in assignments and comparisons.

In Fortran, all handles have type INTEGER. In C and C++, a different handle type is defined for each category of objects. In addition, handles themselves are distinct objects in C++. The C and C++ types must support the use of the assignment and equality operators.

2.5. DATA TYPES 13

Advice to implementors. In Fortran, the handle can be an index into a table of opaque objects in a system table; in C it can be such an index or a pointer to the object. C++ handles can simply "wrap up" a table index or pointer.

(End of advice to implementors.)

Opaque objects are allocated and deallocated by calls that are specific to each object type. These are listed in the sections where the objects are described. The calls accept a handle argument of matching type. In an allocate call this is an OUT argument that returns a valid reference to the object. In a call to deallocate this is an INOUT argument which returns with an "invalid handle" value. MPI provides an "invalid handle" constant for each object type. Comparisons to this constant are used to test for validity of the handle.

A call to a deallocate routine invalidates the handle and marks the object for deallocation. The object is not accessible to the user after the call. However, MPI need not deallocate the object immediately. Any operation pending (at the time of the deallocate) that involves this object will complete normally; the object will be deallocated afterwards.

An opaque object and its handle are significant only at the process where the object was created and cannot be transferred to another process.

MPI provides certain predefined opaque objects and predefined, static handles to these objects. The user must not free such objects. In C++, this is enforced by declaring the handles to these predefined objects to be static const.

Rationale. This design hides the internal representation used for MPI data structures, thus allowing similar calls in C, C++, and Fortran. It also avoids conflicts with the typing rules in these languages, and easily allows future extensions of functionality. The mechanism for opaque objects used here loosely follows the POSIX Fortran binding standard.

The explicit separation of handles in user space and objects in system space allows space-reclaiming and deallocation calls to be made at appropriate points in the user program. If the opaque objects were in user space, one would have to be very careful not to go out of scope before any pending operation requiring that object completed. The specified design allows an object to be marked for deallocation, the user program can then go out of scope, and the object itself still persists until any pending operations are complete.

The requirement that handles support assignment/comparison is made since such operations are common. This restricts the domain of possible implementations. The alternative would have been to allow handles to have been an arbitrary, opaque type. This would force the introduction of routines to do assignment and comparison, adding complexity, and was therefore ruled out. (*End of rationale*.)

Advice to users. A user may accidently create a dangling reference by assigning to a handle the value of another handle, and then deallocating the object associated with these handles. Conversely, if a handle variable is deallocated before the associated object is freed, then the object becomes inaccessible (this may occur, for example, if the handle is a local variable within a subroutine, and the subroutine is exited before the associated object is deallocated). It is the user's responsibility to avoid adding or deleting references to opaque objects, except as a result of MPI calls that allocate or deallocate such objects. (End of advice to users.)

Advice to implementors. The intended semantics of opaque objects is that opaque objects are separate from one another; each call to allocate such an object copies all the information required for the object. Implementations may avoid excessive copying by substituting referencing for copying. For example, a derived datatype may contain references to its components, rather then copies of its components; a call to MPI\_COMM\_GROUP may return a reference to the group associated with the communicator, rather than a copy of this group. In such cases, the implementation must maintain reference counts, and allocate and deallocate objects in such a way that the visible effect is as if the objects were copied. (End of advice to implementors.)

2.5.2 Array Arguments

An MPI call may need an argument that is an array of opaque objects, or an array of handles. The array-of-handles is a regular array with entries that are handles to objects of the same type in consecutive locations in the array. Whenever such an array is used, an additional len argument is required to indicate the number of valid entries (unless this number can be derived otherwise). The valid entries are at the beginning of the array; len indicates how many of them there are, and need not be the size of the entire array. The same approach is followed for other array arguments. In some cases NULL handles are considered valid entries. When a NULL argument is desired for an array of statuses, one uses MPI\_STATUSES\_IGNORE.

# 2.5.3 State

MPI procedures use at various places arguments with *state* types. The values of such a data type are all identified by names, and no operation is defined on them. For example, the MPI\_TYPE\_CREATE\_SUBARRAY routine has a state argument order with values MPI\_ORDER\_C and MPI\_ORDER\_FORTRAN.

## 2.5.4 Named Constants

MPI procedures sometimes assign a special meaning to a special value of a basic type argument; e.g., tag is an integer-valued argument of point-to-point communication operations, with a special wild-card value, MPI\_ANY\_TAG. Such arguments will have a range of regular values, which is a proper subrange of the range of values of the corresponding basic type; special values (such as MPI\_ANY\_TAG) will be outside the regular range. The range of regular values, such as tag, can be queried using environmental inquiry functions (Chapter 7 of the MPI-1 document). The range of other values, such as source, depends on values given by other MPI routines (in the case of source it is the communicator size).

MPI also provides predefined named constant handles, such as MPI\_COMM\_WORLD.

All named constants, with the exceptions noted below for Fortran, can be used in initialization expressions or assignments, but not necessarily in array declarations or as labels in C/C++ switch or Fortran select/case statements. This implies named constants to be link-time but not necessarily compile-time constants. The named constants listed below are required to be compile-time constants in both C/C++ and Fortran. These constants do not change values during execution. Opaque objects accessed by constant handles are defined and do not change value between MPI initialization (MPI\_INIT) and MPI completion (MPI\_FINALIZE). The handles themselves are constants and can be also used in initialization expressions or assignments.

2.5. DATA TYPES 15

The constants that are required to be compile-time constants (and can thus be used for array length declarations and labels in C/C++ switch and Fortran case/select statements) are:

 $\frac{44}{45}$ 

```
MPI_MAX_PROCESSOR_NAME
MPI_MAX_ERROR_STRING
MPI_MAX_DATAREP_STRING
MPI_MAX_INFO_KEY
MPI_MAX_INFO_VAL
MPI_MAX_OBJECT_NAME
MPI_MAX_PORT_NAME
MPI_STATUS_SIZE (Fortran only)
MPI_ADDRESS_KIND (Fortran only)
MPI_INTEGER_KIND (Fortran only)
and their C++ counterparts where appropriate.
The constants that cannot be used in initialization ex-
```

The constants that cannot be used in initialization expressions or assignments in Fortran are:

MPI\_BOTTOM
MPI\_STATUS\_IGNORE
MPI\_STATUSES\_IGNORE
MPI\_ERRCODES\_IGNORE
MPI\_IN\_PLACE
MPI\_ARGV\_NULL
MPI\_ARGVS\_NULL
MPI\_UNWEIGHTED

Advice to implementors. In Fortran the implementation of these special constants may require the use of language constructs that are outside the Fortran standard. Using special values for the constants (e.g., by defining them through PARAMETER statements) is not possible because an implementation cannot distinguish these values from legal data. Typically, these constants are implemented as predefined static variables (e.g., a variable in an MPI-declared COMMON block), relying on the fact that the target compiler passes data by address. Inside the subroutine, this address can be extracted by some mechanism outside the Fortran standard (e.g., by Fortran extensions or by implementing the function in C). (End of advice to implementors.)

# 2.5.5 Choice

MPI functions sometimes use arguments with a *choice* (or union) data type. Distinct calls to the same routine may pass by reference actual arguments of different types. The mechanism for providing such arguments will differ from language to language. For Fortran, the document uses <type> to represent a choice variable; for C and C++, we use void \*.

## 2.5.6 Addresses

Some MPI procedures use *address* arguments that represent an absolute address in the calling program. The datatype of such an argument is MPI\_Aint in C, MPI::Aint in C++ and INTEGER (KIND=MPI\_ADDRESS\_KIND) in Fortran. These types must have the same

width and encode address values in the same manner such that address values in one language may be passed directly to another language without conversion. There is the MPI constant MPI\_BOTTOM to indicate the start of the address range.

## 2.5.7 File Offsets

For I/O there is a need to give the size, displacement, and offset into a file. These quantities can easily be larger than 32 bits which can be the default size of a Fortran integer. To overcome this, these quantities are declared to be INTEGER (KIND=MPI\_OFFSET\_KIND) in Fortran. In C one uses MPI\_Offset whereas in C++ one uses MPI::Offset. These types must have the same width and encode address values in the same manner such that offset values in one language may be passed directly to another language without conversion.

# 2.6 Language Binding

This section defines the rules for MPI language binding in general and for Fortran, ISO C, and C++, in particular. (Note that ANSI C has been replaced by ISO C.) The C++ language bindings have been deprecated. Defined here are various object representations, as well as the naming conventions used for expressing this standard. The actual calling sequences are defined elsewhere.

MPI bindings are for Fortran 90, though they are designed to be usable in Fortran 77 environments.

Since the word PARAMETER is a keyword in the Fortran language, we use the word "argument" to denote the arguments to a subroutine. These are normally referred to as parameters in C and C++, however, we expect that C and C++ programmers will understand the word "argument" (which has no specific meaning in C/C++), thus allowing us to avoid unnecessary confusion for Fortran programmers.

Since Fortran is case insensitive, linkers may use either lower case or upper case when resolving Fortran names. Users of case sensitive languages should avoid the "mpi\_" and "pmpi\_" prefixes.

# 2.6.1 Deprecated Names and Functions

A number of chapters refer to deprecated or replaced MPI-1 constructs. These are constructs that continue to be part of the MPI standard, as documented in Chapter 15, but that users are recommended not to continue using, since better solutions were provided with MPI-2. For example, the Fortran binding for MPI-1 functions that have address arguments uses INTEGER. This is not consistent with the C binding, and causes problems on machines with 32 bit INTEGERs and 64 bit addresses. In MPI-2, these functions were given new names with new bindings for the address arguments. The use of the old functions is deprecated. For consistency, here and in a few other cases, new C functions are also provided, even though the new functions are equivalent to the old functions. The old names are deprecated. Another example is provided by the MPI-1 predefined datatypes MPI\_UB and MPI\_LB. They are deprecated, since their use is awkward and error-prone. The MPI-2 function

MPI\_TYPE\_CREATE\_RESIZED provides a more convenient mechanism to achieve the same effect.

Table 2.1 shows a list of all of the deprecated constructs. Note that the constants MPI\_LB and MPI\_UB are replaced by the function MPI\_TYPE\_CREATE\_RESIZED; this is

because their principal use was as input datatypes to MPI\_TYPE\_STRUCT to create resized datatypes. Also note that some C typedefs and Fortran subroutine names are included in this list; they are the types of callback functions.

Deprecated	MPI-2 Replacement
MPI_ADDRESS	MPI_GET_ADDRESS
MPI_TYPE_HINDEXED	MPI_TYPE_CREATE_HINDEXED
MPI_TYPE_HVECTOR	MPI_TYPE_CREATE_HVECTOR
MPI_TYPE_STRUCT	MPI_TYPE_CREATE_STRUCT
MPI_TYPE_EXTENT	MPI_TYPE_GET_EXTENT
MPI_TYPE_UB	MPI_TYPE_GET_EXTENT
MPI_TYPE_LB	MPI_TYPE_GET_EXTENT
MPI_LB	MPI_TYPE_CREATE_RESIZED
MPI_UB	MPI_TYPE_CREATE_RESIZED
MPI_ERRHANDLER_CREATE	MPI_COMM_CREATE_ERRHANDLER
MPI_ERRHANDLER_GET	MPI_COMM_GET_ERRHANDLER
MPI_ERRHANDLER_SET	MPI_COMM_SET_ERRHANDLER
$MPI\_Handler\_function$	$MPI\_Comm\_errhandler\_function$
MPI_KEYVAL_CREATE	MPI_COMM_CREATE_KEYVAL
MPI_KEYVAL_FREE	MPI_COMM_FREE_KEYVAL
MPI_DUP_FN	MPI_COMM_DUP_FN
MPI_NULL_COPY_FN	MPI_COMM_NULL_COPY_FN
MPI_NULL_DELETE_FN	MPI_COMM_NULL_DELETE_FN
MPI_Copy_function	MPI_Comm_copy_attr_function
COPY_FUNCTION	COMM_COPY_ATTR_FN
MPI_Delete_function	$MPI\_Comm\_delete\_attr\_function$
DELETE_FUNCTION	COMM_DELETE_ATTR_FN
MPI_ATTR_DELETE	MPI_COMM_DELETE_ATTR
MPI_ATTR_GET	MPI_COMM_GET_ATTR
MPI_ATTR_PUT	MPI_COMM_SET_ATTR

Table 2.1: Deprecated constructs

## 2.6.2 Fortran Binding Issues

Originally, MPI-1.1 provided bindings for Fortran 77. These bindings are retained, but they are now interpreted in the context of the Fortran 90 standard. MPI can still be used with most Fortran 77 compilers, as noted below. When the term Fortran is used it means Fortran 90.

All MPI names have an MPI\_ prefix, and all characters are capitals. Programs must not declare variables, parameters, or functions with names beginning with the prefix MPI\_. To avoid conflicting with the profiling interface, programs should also avoid functions with the prefix PMPI\_. This is mandated to avoid possible name collisions.

All MPI Fortran subroutines have a return code in the last argument. A few MPI operations which are functions do not have the return code argument. The return code value for successful completion is MPI\_SUCCESS. Other error codes are implementation dependent; see the error codes in Chapter 8 and Annex A.

Constants representing the maximum length of a string are one smaller in Fortran than in C and C++ as discussed in Section 16.3.9.

Handles are represented in Fortran as  ${\tt INTEGERs.}$  Binary-valued variables are of type  ${\tt LOGICAL.}$ 

Array arguments are indexed from one.

The MPI Fortran binding is inconsistent with the Fortran 90 standard in several respects. These inconsistencies, such as register optimization problems, have implications for user codes that are discussed in detail in Section 16.2.2. They are also inconsistent with Fortran 77.

# 2.6.3 C Binding Issues

We use the ISO C declaration format. All MPI names have an MPI\_ prefix, defined constants are in all capital letters, and defined types and functions have one capital letter after the prefix. Programs must not declare variables or functions with names beginning with the prefix MPI\_. To support the profiling interface, programs should not declare functions with names beginning with the prefix PMPI\_.

The definition of named constants, function prototypes, and type definitions must be supplied in an include file mpi.h.

Almost all C functions return an error code. The successful return code will be MPI\_SUCCESS, but failure return codes are implementation dependent.

Type declarations are provided for handles to each category of opaque objects.

Array arguments are indexed from zero.

Logical flags are integers with value 0 meaning "false" and a non-zero value meaning "true."

Choice arguments are pointers of type void \*.

Address arguments are of MPI defined type MPI\_Aint. File displacements are of type MPI\_Offset. MPI\_Aint is defined to be an integer of the size needed to hold any valid address on the target architecture. MPI\_Offset is defined to be an integer of the size needed to hold any valid file size on the target architecture.

## 2.6.4 C++ Binding Issues

The C++ language bindings have been deprecated. There are places in the standard that give rules for C and not for C++. In these cases, the C rule should be applied to the C++ case, as appropriate. In particular, the values of constants given in the text are the ones for C and Fortran. A cross index of these with the C++ names is given in Annex A.

We use the ISO C++ declaration format. All MPI names are declared within the scope of a namespace called MPI and therefore are referenced with an MPI:: prefix. Defined constants are in all capital letters, and class names, defined types, and functions have only their first letter capitalized. Programs must not declare variables or functions in the MPI namespace. This is mandated to avoid possible name collisions.

The definition of named constants, function prototypes, and type definitions must be supplied in an include file mpi.h.

Advice to implementors. The file mpi.h may contain both the C and C++ definitions. Usually one can simply use the defined value (generally \_\_cplusplus, but not required) to see if one is using C++ to protect the C++ definitions. It is possible

that a C compiler will require that the source protected this way be legal C code. In this case, all the C++ definitions can be placed in a different include file and the "#include" directive can be used to include the necessary C++ definitions in the mpi.h file. (End of advice to implementors.)

C++ functions that create objects or return information usually place the object or information in the return value. Since the language neutral prototypes of MPI functions include the C++ return value as an OUT parameter, semantic descriptions of MPI functions refer to the C++ return value by that parameter name. The remaining C++ functions return void.

In some circumstances, MPI permits users to indicate that they do not want a return value. For example, the user may indicate that the status is not filled in. Unlike C and Fortran where this is achieved through a special input value, in C++ this is done by having two bindings where one has the optional argument and one does not.

C++ functions do not return error codes. If the default error handler has been set to MPI::ERRORS\_THROW\_EXCEPTIONS, the C++ exception mechanism is used to signal an error by throwing an MPI::Exception object.

It should be noted that the default error handler (i.e., MPI::ERRORS\_ARE\_FATAL) on a given type has not changed. User error handlers are also permitted. MPI::ERRORS\_RETURN simply returns control to the calling function; there is no provision for the user to retrieve the error code.

User callback functions that return integer error codes should not throw exceptions; the returned error will be handled by the MPI implementation by invoking the appropriate error handler.

Advice to users. C++ programmers that want to handle MPI errors on their own should use the MPI::ERRORS\_THROW\_EXCEPTIONS error handler, rather than MPI::ERRORS\_RETURN, that is used for that purpose in C. Care should be taken using exceptions in mixed language situations. (*End of advice to users*.)

Opaque object handles must be objects in themselves, and have the assignment and equality operators overridden to perform semantically like their C and Fortran counterparts.

Array arguments are indexed from zero.

Logical flags are of type bool.

Choice arguments are pointers of type void \*.

Address arguments are of MPI-defined integer type MPI::Aint, defined to be an integer of the size needed to hold any valid address on the target architecture. Analogously, MPI::Offset is an integer to hold file offsets.

Most MPI functions are methods of MPI C++ classes. MPI class names are generated from the language neutral MPI types by dropping the MPI\_ prefix and scoping the type within the MPI namespace. For example, MPI\_DATATYPE becomes MPI::Datatype.

The names of MPI functions generally follow the naming rules given. In some circumstances, the MPI function is related to a function defined already for MPI-1 with a name that does not follow the naming conventions. In this circumstance, the language neutral name is in analogy to the MPI name even though this gives an MPI-2 name that violates the naming conventions. The C and Fortran names are the same as the language neutral name in this case. However, the C++ names do reflect the naming rules and can differ from the C and Fortran names. Thus, the analogous name in C++ to the MPI name may be different

 than the language neutral name. This results in the C++ name differing from the language neutral name. An example of this is the language neutral name of MPI\_FINALIZED and a C++ name of MPI::ls\_finalized.

In C++, function typedefs are made publicly within appropriate classes. However, these declarations then become somewhat cumbersome, as with the following:

```
{typedef MPI::Grequest::Query_function(); (binding deprecated, see Section 15.2)} would look like the following:
```

```
namespace MPI {
  class Request {
     // ...
  };

  class Grequest : public MPI::Request {
     // ...
     typedef Query_function(void* extra_state, MPI::Status& status);
  };
};
```

Rather than including this scaffolding when declaring C++ typedefs, we use an abbreviated form. In particular, we explicitly indicate the class and namespace scope for the typedef of the function. Thus, the example above is shown in the text as follows:

The C++ bindings presented in Annex A.4 and throughout this document were generated by applying a simple set of name generation rules to the MPI function specifications. While these guidelines may be sufficient in most cases, they may not be suitable for all situations. In cases of ambiguity or where a specific semantic statement is desired, these guidelines may be superseded as the situation dictates.

- 1. All functions, types, and constants are declared within the scope of a  ${\tt namespace}$  called MPI.
- 2. Arrays of MPI handles are always left in the argument list (whether they are IN or OUT arguments).
- 3. If the argument list of an MPI function contains a scalar IN handle, and it makes sense to define the function as a method of the object corresponding to that handle, the function is made a member function of the corresponding MPI class. The member functions are named according to the corresponding MPI function name, but without the "MPI\_" prefix and without the object name prefix (if applicable). In addition:
  - (a) The scalar IN handle is dropped from the argument list, and this corresponds to the dropped argument.
  - (b) The function is declared const.
- 4. MPI functions are made into class functions (static) when they belong on a class but do not have a unique scalar IN or INOUT parameter of that class.

5. If the argument list contains a single OUT argument that is not of type MPI\_STATUS (or an array), that argument is dropped from the list and the function returns that value.

**Example 2.1** The C++ binding for MPI\_COMM\_SIZE is int MPI::Comm::Get\_size(void) const.

- 6. If there are multiple OUT arguments in the argument list, one is chosen as the return value and is removed from the list.
- 7. If the argument list does not contain any OUT arguments, the function returns void.

**Example 2.2** The C++ binding for MPI\_REQUEST\_FREE is void MPI::Request::Free(void)

8. MPI functions to which the above rules do not apply are not members of any class, but are defined in the MPI namespace.

**Example 2.3** The C++ binding for MPI\_BUFFER\_ATTACH is void MPI::Attach\_buffer(void\* buffer, int size).

- 9. All class names, defined types, and function names have only their first letter capitalized. Defined constants are in all capital letters.
- 10. Any IN pointer, reference, or array argument must be declared const.
- 11. Handles are passed by reference.
- 12. Array arguments are denoted with square brackets ([]), not pointers, as this is more semantically precise.

#### 2.6.5 Functions and Macros

An implementation is allowed to implement MPI\_WTIME, MPI\_WTICK, PMPI\_WTIME, PMPI\_WTICK, and the handle-conversion functions (MPI\_Group\_f2c, etc.) in Section 16.3.4, and no others, as macros in C.

Advice to implementors. Implementors should document which routines are implemented as macros. (End of advice to implementors.)

Advice to users. If these routines are implemented as macros, they will not work with the MPI profiling interface. (End of advice to users.)

# 2.7 Processes

An MPI program consists of autonomous processes, executing their own code, in an MIMD style. The codes executed by each process need not be identical. The processes communicate via calls to MPI communication primitives. Typically, each process executes in its own address space, although shared-memory implementations of MPI are possible.

This document specifies the behavior of a parallel program assuming that only MPI calls are used. The interaction of an MPI program with other possible means of communication, I/O, and process management is not specified. Unless otherwise stated in the specification of the standard, MPI places no requirements on the result of its interaction with external mechanisms that provide similar or equivalent functionality. This includes, but is not limited to, interactions with external mechanisms for process control, shared and remote memory access, file system access and control, interprocess communication, process signaling, and terminal I/O. High quality implementations should strive to make the results of such interactions intuitive to users, and attempt to document restrictions where deemed necessary.

Advice to implementors. Implementations that support such additional mechanisms for functionality supported within MPI are expected to document how these interact with MPI. (End of advice to implementors.)

The interaction of MPI and threads is defined in Section 12.4.

# 2.8 Error Handling

MPI provides the user with reliable message transmission. A message sent is always received correctly, and the user does not need to check for transmission errors, time-outs, or other error conditions. In other words, MPI does not provide mechanisms for dealing with failures in the communication system. If the MPI implementation is built on an unreliable underlying mechanism, then it is the job of the implementor of the MPI subsystem to insulate the user from this unreliability, or to reflect unrecoverable errors as failures. Whenever possible, such failures will be reflected as errors in the relevant communication call. Similarly, MPI itself provides no mechanisms for handling processor failures.

Of course, MPI programs may still be erroneous. A **program error** can occur when an MPI call is made with an incorrect argument (non-existing destination in a send operation, buffer too small in a receive operation, etc.). This type of error would occur in any implementation. In addition, a **resource error** may occur when a program exceeds the amount of available system resources (number of pending messages, system buffers, etc.). The occurrence of this type of error depends on the amount of available resources in the system and the resource allocation mechanism used; this may differ from system to system. A high-quality implementation will provide generous limits on the important resources so as to alleviate the portability problem this represents.

In C and Fortran, almost all MPI calls return a code that indicates successful completion of the operation. Whenever possible, MPI calls return an error code if an error occurred during the call. By default, an error detected during the execution of the MPI library causes the parallel computation to abort, except for file operations. However, MPI provides mechanisms for users to change this default and to handle recoverable errors. The user may specify that no error is fatal, and handle error codes returned by MPI calls by himself

or herself. Also, the user may provide his or her own error-handling routines, which will be invoked whenever an MPI call returns abnormally. The MPI error handling facilities are described in Section 8.3. The return values of C++ functions are not error codes. If the default error handler has been set to MPI::ERRORS\_THROW\_EXCEPTIONS, the C++ exception mechanism is used to signal an error by throwing an MPI::Exception object. See also Section 16.1.8 on page 476.

Several factors limit the ability of MPI calls to return with meaningful error codes when an error occurs. MPI may not be able to detect some errors; other errors may be too expensive to detect in normal execution mode; finally some errors may be "catastrophic" and may prevent MPI from returning control to the caller in a consistent state.

Another subtle issue arises because of the nature of asynchronous communications: MPI calls may initiate operations that continue asynchronously after the call returned. Thus, the operation may return with a code indicating successful completion, yet later cause an error exception to be raised. If there is a subsequent call that relates to the same operation (e.g., a call that verifies that an asynchronous operation has completed) then the error argument associated with this call will be used to indicate the nature of the error. In a few cases, the error may occur after all calls that relate to the operation have completed, so that no error value can be used to indicate the nature of the error (e.g., an error on the receiver in a send with the ready mode). Such an error must be treated as fatal, since information cannot be returned for the user to recover from it.

This document does not specify the state of a computation after an erroneous MPI call has occurred. The desired behavior is that a relevant error code be returned, and the effect of the error be localized to the greatest possible extent. E.g., it is highly desirable that an erroneous receive call will not cause any part of the receiver's memory to be overwritten, beyond the area specified for receiving the message.

Implementations may go beyond this document in supporting in a meaningful manner MPI calls that are defined here to be erroneous. For example, MPI specifies strict type matching rules between matching send and receive operations: it is erroneous to send a floating point variable and receive an integer. Implementations may go beyond these type matching rules, and provide automatic type conversion in such situations. It will be helpful to generate warnings for such non-conforming behavior.

MPI defines a way for users to create new error codes as defined in Section 8.5.

# 2.9 Implementation Issues

There are a number of areas where an MPI implementation may interact with the operating environment and system. While MPI does not mandate that any services (such as signal handling) be provided, it does strongly suggest the behavior to be provided if those services are available. This is an important point in achieving portability across platforms that provide the same set of services.

## 2.9.1 Independence of Basic Runtime Routines

MPI programs require that library routines that are part of the basic language environment (such as write in Fortran and printf and malloc in ISO C) and are executed after MPI\_INIT and before MPI\_FINALIZE operate independently and that their *completion* is independent of the action of other processes in an MPI program.

Note that this in no way prevents the creation of library routines that provide parallel services whose operation is collective. However, the following program is expected to complete in an ISO C environment regardless of the size of MPI\_COMM\_WORLD (assuming that printf is available at the executing nodes).

```
int rank;
MPI_Init((void *)0, (void *)0);
MPI_Comm_rank(MPI_COMM_WORLD, &rank);
if (rank == 0) printf("Starting program\n");
MPI_Finalize();
```

The corresponding Fortran and C++ programs are also expected to complete.

An example of what is *not* required is any particular ordering of the action of these routines when called by several tasks. For example, MPI makes neither requirements nor recommendations for the output from the following program (again assuming that I/O is available at the executing nodes).

```
MPI_Comm_rank(MPI_COMM_WORLD, &rank);
printf("Output from task rank %d\n", rank);
```

In addition, calls that fail because of resource exhaustion or other error are not considered a violation of the requirements here (however, they are required to complete, just not to complete successfully).

# 2.9.2 Interaction with Signals

MPI does not specify the interaction of processes with signals and does not require that MPI be signal safe. The implementation may reserve some signals for its own use. It is required that the implementation document which signals it uses, and it is strongly recommended that it not use SIGALRM, SIGFPE, or SIGIO. Implementations may also prohibit the use of MPI calls from within signal handlers.

In multithreaded environments, users can avoid conflicts between signals and the MPI library by catching signals only on threads that do not execute MPI calls. High quality single-threaded implementations will be signal safe: an MPI call suspended by a signal will resume and complete normally after the signal is handled.

# 2.10 Examples

The examples in this document are for illustration purposes only. They are not intended to specify the standard. Furthermore, the examples have not been carefully checked or verified.

# Chapter 3

# Point-to-Point Communication

## 3.1 Introduction

Sending and receiving of messages by processes is the basic MPI communication mechanism. The basic point-to-point communication operations are **send** and **receive**. Their use is illustrated in the example below.

11 12 13

15 16

18

19 20

21

22

23

26

27

28

29 30

34

35

36

37 38

39

42

43 44

45 46

47

```
#include "mpi.h"
int main( int argc, char **argv )
{
  char message[20];
  int myrank;
 MPI_Status status;
 MPI_Init( &argc, &argv );
 MPI_Comm_rank( MPI_COMM_WORLD, &myrank );
  if (myrank == 0)
                      /* code for process zero */
      strcpy(message, "Hello, there");
      MPI_Send(message, strlen(message)+1, MPI_CHAR, 1, 99, MPI_COMM_WORLD);
  }
  else if (myrank == 1) /* code for process one */
  {
      MPI_Recv(message, 20, MPI_CHAR, 0, 99, MPI_COMM_WORLD, &status);
      printf("received :%s:\n", message);
 MPI_Finalize();
}
```

In this example, process zero (myrank = 0) sends a message to process one using the send operation MPI\_SEND. The operation specifies a send buffer in the sender memory from which the message data is taken. In the example above, the send buffer consists of the storage containing the variable message in the memory of process zero. The location, size and type of the send buffer are specified by the first three parameters of the send operation. The message sent will contain the 13 characters of this variable. In addition, the send operation associates an **envelope** with the message. This envelope specifies the message destination and contains distinguishing information that can be used by the **receive** 

2

3

4

5

6

7

8

9

10

11

12

13

14

15

16

17 18

19 20

21

22 23 24 operation to select a particular message. The last three parameters of the send operation, along with the rank of the sender, specify the envelope for the message sent. Process one (myrank = 1) receives this message with the receive operation MPI\_RECV. The message to be received is selected according to the value of its envelope, and the message data is stored into the receive buffer. In the example above, the receive buffer consists of the storage containing the string message in the memory of process one. The first three parameters of the receive operation specify the location, size and type of the receive buffer. The next three parameters are used for selecting the incoming message. The last parameter is used to return information on the message just received.

The next sections describe the blocking send and receive operations. We discuss send, receive, blocking communication semantics, type matching requirements, type conversion in heterogeneous environments, and more general communication modes. Nonblocking communication is addressed next, followed by channel-like constructs and send-receive operations, Nonblocking communication is addressed next, followed by channel-like constructs and send-receive operations, ending with a description of the "dummy" process, MPI\_PROC\_NULL.

# 3.2 Blocking Send and Receive Operations

# 3.2.1 Blocking Send

The syntax of the blocking send operation is given below.

MPI\_SEND(buf, count, datatype, dest, tag, comm)

```
25
26
       IN
                  buf
                                               initial address of send buffer (choice)
27
       IN
                                               number of elements in send buffer (non-negative inte-
                 count
28
                                               ger)
29
                                               datatype of each send buffer element (handle)
       IN
                 datatype
30
31
       IN
                  dest
                                               rank of destination (integer)
32
       IN
                  tag
                                               message tag (integer)
33
       IN
                  comm
                                               communicator (handle)
34
35
      int MPI_Send(void* buf, int count, MPI_Datatype datatype, int dest,
36
                     int tag, MPI_Comm comm)
37
38
      MPI_SEND(BUF, COUNT, DATATYPE, DEST, TAG, COMM, IERROR)
39
          <type> BUF(*)
40
          INTEGER COUNT, DATATYPE, DEST, TAG, COMM, IERROR
41
      {void MPI::Comm::Send(const void* buf, int count, const
42
                     MPI::Datatype& datatype, int dest, int tag) const (binding
43
                     deprecated, see Section 15.2) }
44
```

The blocking semantics of this call are described in Section 3.4.

46 47

45

## 3.2.2 Message Data

The send buffer specified by the MPI\_SEND operation consists of count successive entries of the type indicated by datatype, starting with the entry at address buf. Note that we specify the message length in terms of number of *elements*, not number of *bytes*. The former is machine independent and closer to the application level.

The data part of the message consists of a sequence of count values, each of the type indicated by datatype. count may be zero, in which case the data part of the message is empty. The basic datatypes that can be specified for message data values correspond to the basic datatypes of the host language. Possible values of this argument for Fortran and the corresponding Fortran types are listed in Table 3.1.

MPI datatype	Fortran datatype
MPI_INTEGER	INTEGER
MPI_REAL	REAL
MPI_DOUBLE_PRECISION	DOUBLE PRECISION
MPI_COMPLEX	COMPLEX
MPI_LOGICAL	LOGICAL
MPI_CHARACTER	CHARACTER(1)
MPI_BYTE	
MPI_PACKED	

Table 3.1: Predefined MPI datatypes corresponding to Fortran datatypes

Possible values for this argument for  ${\bf C}$  and the corresponding  ${\bf C}$  types are listed in Table 3.2.

The datatypes MPI\_BYTE and MPI\_PACKED do not correspond to a Fortran or C datatype. A value of type MPI\_BYTE consists of a byte (8 binary digits). A byte is uninterpreted and is different from a character. Different machines may have different representations for characters, or may use more than one byte to represent characters. On the other hand, a byte has the same binary value on all machines. The use of the type MPI\_PACKED is explained in Section 4.2.

MPI requires support of these datatypes, which match the basic datatypes of Fortran and ISO C. Additional MPI datatypes should be provided if the host language has additional data types: MPI\_DOUBLE\_COMPLEX for double precision complex in Fortran declared to be of type DOUBLE COMPLEX; MPI\_REAL2, MPI\_REAL4 and MPI\_REAL8 for Fortran reals, declared to be of type REAL\*2, REAL\*4 and REAL\*8, respectively; MPI\_INTEGER1 MPI\_INTEGER2 and MPI\_INTEGER4 for Fortran integers, declared to be of type INTEGER\*1, INTEGER\*2 and INTEGER\*4, respectively; etc.

Rationale. One goal of the design is to allow for MPI to be implemented as a library, with no need for additional preprocessing or compilation. Thus, one cannot assume that a communication call has information on the datatype of variables in the communication buffer; this information must be supplied by an explicit argument. The need for such datatype information will become clear in Section 3.3.2. (End of rationale.)

1	MPI datatype	C datatype
2	MPI_CHAR	char
3		(treated as printable character)
4	MPI_SHORT	signed short int
5	MPI_INT	signed int
6	MPI_LONG	signed long int
7	MPI_LONG_LONG_INT	signed long long int
8	MPI_LONG_LONG (as a synonym)	signed long long int
9	MPI_SIGNED_CHAR	signed char
10		(treated as integral value)
11	MPI_UNSIGNED_CHAR	unsigned char
12		(treated as integral value)
13	MPI_UNSIGNED_SHORT	unsigned short int
14	MPI_UNSIGNED	unsigned int
15	MPI_UNSIGNED_LONG	unsigned long int
16	MPI_UNSIGNED_LONG_LONG	unsigned long long int
17	MPI_FLOAT	float
18	MPI_DOUBLE	double
19	MPI_LONG_DOUBLE	long double
20	MPI_WCHAR	wchar_t
21		(defined in <stddef.h>)</stddef.h>
22		(treated as printable character)
23	MPI_C_BOOL	_Bool
24	MPI_INT8_T	int8_t
25	MPI_INT16_T	int16_t
26	MPI_INT32_T	int32_t
27	MPI_INT64_T	int64_t
28	MPI_UINT8_T	uint8_t
29	MPI_UINT16_T	uint16_t
30	MPI_UINT32_T	uint32_t
31	MPI_UINT64_T	uint64_t
32	MPI_C_COMPLEX	float _Complex
33	MPI_C_FLOAT_COMPLEX (as a synonym)	float _Complex
34	MPI_C_DOUBLE_COMPLEX	double _Complex
35	MPI_C_LONG_DOUBLE_COMPLEX	long double _Complex
36	MPI_BYTE	
37	MPI_PACKED	

Table 3.2: Predefined MPI datatypes corresponding to C datatypes

Rationale. The datatypes MPI\_C\_BOOL, MPI\_INT8\_T, MPI\_INT16\_T, MPI\_INT32\_T, MPI\_UINT8\_T, MPI\_UINT16\_T, MPI\_UINT32\_T, MPI\_C\_COMPLEX, MPI\_C\_FLOAT\_COMPLEX, MPI\_C\_DOUBLE\_COMPLEX, and MPI\_C\_LONG\_DOUBLE\_COMPLEX have no corresponding C++ bindings. This was intentionally done to avoid potential collisions with the C preprocessor and namespaced C++ names. C++ applications can use the C bindings with no loss of functionality. (End of rationale.)

MPI datatype	C datatype	Fortran datatype
MPI_AINT	MPI_Aint	INTEGER (KIND=MPI_ADDRESS_KIND)
MPI_OFFSET	MPI_Offset	<pre>INTEGER (KIND=MPI_OFFSET_KIND)</pre>

Table 3.3: Predefined MPI datatypes corresponding to both C and Fortran datatypes

The datatypes MPI\_AINT and MPI\_OFFSET correspond to the MPI-defined C types MPI\_Aint and MPI\_Offset and their Fortran equivalents INTEGER (KIND= MPI\_ADDRESS\_KIND) and INTEGER (KIND=MPI\_OFFSET\_KIND). This is described in Table 3.3. See Section 16.3.10 for information on interlanguage communication with these types.

# 3.2.3 Message Envelope

In addition to the data part, messages carry information that can be used to distinguish messages and selectively receive them. This information consists of a fixed number of fields, which we collectively call the **message envelope**. These fields are

source destination tag communicator

The message source is implicitly determined by the identity of the message sender. The other fields are specified by arguments in the send operation.

The message destination is specified by the dest argument.

The integer-valued message tag is specified by the tag argument. This integer can be used by the program to distinguish different types of messages. The range of valid tag values is 0,...,UB, where the value of UB is implementation dependent. It can be found by querying the value of the attribute MPI\_TAG\_UB, as described in Chapter 8. MPI requires that UB be no less than 32767.

The **comm** argument specifies the **communicator** that is used for the send operation. Communicators are explained in Chapter 6; below is a brief summary of their usage.

A communicator specifies the communication context for a communication operation. Each communication context provides a separate "communication universe:" messages are always received within the context they were sent, and messages sent in different contexts do not interfere.

The communicator also specifies the set of processes that share this communication context. This **process group** is ordered and processes are identified by their rank within this group. Thus, the range of valid values for dest is  $0, \ldots, n-1$ , where n is the number of processes in the group. (If the communicator is an inter-communicator, then destinations are identified by their rank in the remote group. See Chapter 6.)

A predefined communicator MPI\_COMM\_WORLD is provided by MPI. It allows communication with all processes that are accessible after MPI initialization and processes are identified by their rank in the group of MPI\_COMM\_WORLD.

Advice to users. Users that are comfortable with the notion of a flat name space for processes, and a single communication context, as offered by most existing communication libraries, need only use the predefined variable MPI\_COMM\_WORLD as the

comm argument. This will allow communication with all the processes available at initialization time.

Users may define new communicators, as explained in Chapter 6. Communicators provide an important encapsulation mechanism for libraries and modules. They allow modules to have their own disjoint communication universe and their own process numbering scheme. (*End of advice to users.*)

Advice to implementors. The message envelope would normally be encoded by a fixed-length message header. However, the actual encoding is implementation dependent. Some of the information (e.g., source or destination) may be implicit, and need not be explicitly carried by messages. Also, processes may be identified by relative ranks, or absolute ids, etc. (End of advice to implementors.)

# 3.2.4 Blocking Receive

The syntax of the blocking receive operation is given below.

# 

```
MPI_RECV (buf, count, datatype, source, tag, comm, status)
```

OUT	buf	initial address of receive buffer (choice)
IN	count	number of elements in receive buffer (non-negative integer) $$
IN	datatype	datatype of each receive buffer element (handle)
IN	source	${\rm rank\ of\ source\ or\ MPI\_ANY\_SOURCE\ (integer)}$
IN	tag	message tag or $MPI\_ANY\_TAG$ (integer)
IN	comm	communicator (handle)
OUT	status	status object (Status)

The blocking semantics of this call are described in Section 3.4.

The receive buffer consists of the storage containing count consecutive elements of the type specified by datatype, starting at address buf. The length of the received message must be less than or equal to the length of the receive buffer. An overflow error occurs if all incoming data does not fit, without truncation, into the receive buffer.

If a message that is shorter than the receive buffer arrives, then only those locations corresponding to the (shorter) message are modified.

Advice to users. The MPI\_PROBE function described in Section 3.8 can be used to receive messages of unknown length. (End of advice to users.)

Advice to implementors. Even though no specific behavior is mandated by MPI for erroneous programs, the recommended handling of overflow situations is to return in status information about the source and tag of the incoming message. The receive operation will return an error code. A quality implementation will also ensure that no memory that is outside the receive buffer will ever be overwritten.

In the case of a message shorter than the receive buffer, MPI is quite strict in that it allows no modification of the other locations. A more lenient statement would allow for some optimizations but this is not allowed. The implementation must be ready to end a copy into the receiver memory exactly at the end of the receive buffer, even if it is an odd address. (*End of advice to implementors*.)

The selection of a message by a receive operation is governed by the value of the message envelope. A message can be received by a receive operation if its envelope matches the source, tag and comm values specified by the receive operation. The receiver may specify a wildcard MPI\_ANY\_SOURCE value for source, and/or a wildcard MPI\_ANY\_TAG value for tag, indicating that any source and/or tag are acceptable. It cannot specify a wildcard value for comm. Thus, a message can be received by a receive operation only if it is addressed to the receiving process, has a matching communicator, has matching source unless source=MPI\_ANY\_SOURCE in the pattern, and has a matching tag unless tag=MPI\_ANY\_TAG in the pattern.

The message tag is specified by the tag argument of the receive operation. The argument source, if different from MPI\_ANY\_SOURCE, is specified as a rank within the process group associated with that same communicator (remote process group, for intercommunicators). Thus, the range of valid values for the source argument is  $\{0,...,n-1\}\cup\{MPI_ANY_SOURCE\}$ , where n is the number of processes in this group.

Note the asymmetry between send and receive operations: A receive operation may accept messages from an arbitrary sender, on the other hand, a send operation must specify a unique receiver. This matches a "push" communication mechanism, where data transfer is effected by the sender (rather than a "pull" mechanism, where data transfer is effected by the receiver).

Source = destination is allowed, that is, a process can send a message to itself. (However, it is unsafe to do so with the blocking send and receive operations described above, since this may lead to deadlock. See Section 3.5.)

Advice to implementors. Message context and other communicator information can be implemented as an additional tag field. It differs from the regular message tag in that wild card matching is not allowed on this field, and that value setting for this field is controlled by communicator manipulation functions. (End of advice to implementors.)

#### 3.2.5 Return Status

The source or tag of a received message may not be known if wildcard values were used in the receive operation. Also, if multiple requests are completed by a single MPI function

(see Section 3.7.5), a distinct error code may need to be returned for each request. The information is returned by the status argument of MPI\_RECV. The type of status is MPI-defined. Status variables need to be explicitly allocated by the user, that is, they are not system objects.

In C, status is a structure that contains three fields named MPI\_SOURCE, MPI\_TAG, and MPI\_ERROR; the structure may contain additional fields. Thus, status.MPI\_SOURCE, status.MPI\_TAG and status.MPI\_ERROR contain the source, tag, and error code, respectively, of the received message.

In Fortran, status is an array of INTEGERs of size MPI\_STATUS\_SIZE. The constants MPI\_SOURCE, MPI\_TAG and MPI\_ERROR are the indices of the entries that store the source, tag and error fields. Thus, status(MPI\_SOURCE), status(MPI\_TAG) and status(MPI\_ERROR) contain, respectively, the source, tag and error code of the received message.

```
In C++, the status object is handled through the following methods:
{int MPI::Status::Get_source() const (binding deprecated, see Section 15.2) }

{void MPI::Status::Set_source(int source) (binding deprecated, see Section 15.2) }

{int MPI::Status::Get_tag() const (binding deprecated, see Section 15.2) }

{void MPI::Status::Set_tag(int tag) (binding deprecated, see Section 15.2) }

{int MPI::Status::Get_error() const (binding deprecated, see Section 15.2) }

{void MPI::Status::Set_error(int error) (binding deprecated, see Section 15.2) }
```

In general, message-passing calls do not modify the value of the error code field of status variables. This field may be updated only by the functions in Section 3.7.5 which return multiple statuses. The field is updated if and only if such function returns with an error code of MPI\_ERR\_IN\_STATUS.

Rationale. The error field in status is not needed for calls that return only one status, such as MPI\_WAIT, since that would only duplicate the information returned by the function itself. The current design avoids the additional overhead of setting it, in such cases. The field is needed for calls that return multiple statuses, since each request may have had a different failure. (End of rationale.)

The status argument also returns information on the length of the message received. However, this information is not directly available as a field of the status variable and a call to MPI\_GET\_COUNT is required to "decode" this information.

```
MPI_GET_COUNT(status, datatype, count)
```

```
    IN status return status of receive operation (Status)
    IN datatype datatype of each receive buffer entry (handle)
    OUT count number of received entries (integer)
```

```
int MPI_Get_count(MPI_Status *status, MPI_Datatype datatype, int *count)
MPI_GET_COUNT(STATUS, DATATYPE, COUNT, IERROR)
```

INTEGER STATUS (MPI\_STATUS\_SIZE), DATATYPE, COUNT, IERROR

Returns the number of entries received. (Again, we count *entries*, each of type *datatype*, not *bytes*.) The datatype argument should match the argument provided by the receive call that set the status variable. (We shall later see, in Section 4.1.11, that MPI\_GET\_COUNT may return, in certain situations, the value MPI\_UNDEFINED.)

Rationale. Some message-passing libraries use INOUT count, tag and source arguments, thus using them both to specify the selection criteria for incoming messages and return the actual envelope values of the received message. The use of a separate status argument prevents errors that are often attached with INOUT argument (e.g., using the MPI\_ANY\_TAG constant as the tag in a receive). Some libraries use calls that refer implicitly to the "last message received." This is not thread safe.

The datatype argument is passed to MPI\_GET\_COUNT so as to improve performance. A message might be received without counting the number of elements it contains, and the count value is often not needed. Also, this allows the same function to be used after a call to MPI\_PROBE or MPI\_IPROBE. With a status from MPI\_PROBE or MPI\_IPROBE, the same datatypes are allowed as in a call to MPI\_RECV to receive this message. (*End of rationale*.)

The value returned as the count argument of MPI\_GET\_COUNT for a datatype of length zero where zero bytes have been transferred is zero. If the number of bytes transfered is greater than zero, MPI\_UNDEFINED is returned.

Rationale. Zero-length datatypes may be created in a number of cases. An important case is MPI\_TYPE\_CREATE\_DARRAY, where the definition of the particular darray results in an empty block on some MPI process. Programs written in an SPMD style will not check for this special case and may want to use MPI\_GET\_COUNT to check the status. (End of rationale.)

Advice to users. The buffer size required for the receive can be affected by data conversions and by the stride of the receive datatype. In most cases, the safest approach is to use the same datatype with MPI\_GET\_COUNT and the receive. (End of advice to users.)

All send and receive operations use the buf, count, datatype, source, dest, tag, comm and status arguments in the same way as the blocking MPI\_SEND and MPI\_RECV operations described in this section.

# 3.2.6 Passing MPI\_STATUS\_IGNORE for Status

Every call to MPI\_RECV includes a status argument, wherein the system can return details about the message received. There are also a number of other MPI calls where status is returned. An object of type MPI\_STATUS is not an MPI opaque object; its structure is declared in mpi.h and mpif.h, and it exists in the user's program. In many cases, application programs are constructed so that it is unnecessary for them to examine the

 $^{23}$ 

status fields. In these cases, it is a waste for the user to allocate a status object, and it is particularly wasteful for the MPI implementation to fill in fields in this object.

To cope with this problem, there are two predefined constants, MPI\_STATUS\_IGNORE and MPI\_STATUSES\_IGNORE, which when passed to a receive, wait, or test function, inform the implementation that the status fields are not to be filled in. Note that

MPI\_STATUS\_IGNORE is not a special type of MPI\_STATUS object; rather, it is a special value for the argument. In C one would expect it to be NULL, not the address of a special MPI\_STATUS.

MPI\_STATUS\_IGNORE, and the array version MPI\_STATUSES\_IGNORE, can be used everywhere a status argument is passed to a receive, wait, or test function. MPI\_STATUS\_IGNORE cannot be used when status is an IN argument. Note that in Fortran MPI\_STATUS\_IGNORE and MPI\_STATUSES\_IGNORE are objects like MPI\_BOTTOM (not usable for initialization or assignment). See Section 2.5.4.

In general, this optimization can apply to all functions for which status or an array of statuses is an OUT argument. Note that this converts status into an INOUT argument. The functions that can be passed MPI\_STATUS\_IGNORE are all the various forms of MPI\_RECV, MPI\_TEST, and MPI\_WAIT, as well as MPI\_REQUEST\_GET\_STATUS. When an array is passed, as in the MPI\_{TEST|WAIT}{ALL|SOME} functions, a separate constant,

MPI\_STATUSES\_IGNORE, is passed for the array argument. It is possible for an MPI function to return MPI\_ERR\_IN\_STATUS even when MPI\_STATUS\_IGNORE or MPI\_STATUSES\_IGNORE has been passed to that function.

MPI\_STATUS\_IGNORE and MPI\_STATUSES\_IGNORE are not required to have the same values in C and Fortran.

It is not allowed to have some of the statuses in an array of statuses for MPI\_{TEST|WAIT}{ALL|SOME} functions set to MPI\_STATUS\_IGNORE; one either specifies ignoring *all* of the statuses in such a call with MPI\_STATUSES\_IGNORE, or *none* of them by passing normal statuses in all positions in the array of statuses.

There are no C++ bindings for MPI\_STATUS\_IGNORE or MPI\_STATUSES\_IGNORE. To allow an OUT or INOUT MPI::Status argument to be ignored, all MPI C++ bindings that have OUT or INOUT MPI::Status parameters are overloaded with a second version that omits the OUT or INOUT MPI::Status parameter.

## **Example 3.1** The C++ bindings for MPI\_PROBE are:

```
void MPI::Comm::Probe(int source, int tag, MPI::Status& status) const
void MPI::Comm::Probe(int source, int tag) const
```

# 3.3 Data Type Matching and Data Conversion

## 3.3.1 Type Matching Rules

One can think of message transfer as consisting of the following three phases.

- 1. Data is pulled out of the send buffer and a message is assembled.
- 2. A message is transferred from sender to receiver.
- 3. Data is pulled from the incoming message and disassembled into the receive buffer.

Type matching has to be observed at each of these three phases: The type of each variable in the sender buffer has to match the type specified for that entry by the send

operation; the type specified by the send operation has to match the type specified by the receive operation; and the type of each variable in the receive buffer has to match the type specified for that entry by the receive operation. A program that fails to observe these three rules is erroneous.

To define type matching more precisely, we need to deal with two issues: matching of types of the host language with types specified in communication operations; and matching of types at sender and receiver.

The types of a send and receive match (phase two) if both operations use identical names. That is, MPI\_INTEGER matches MPI\_INTEGER, MPI\_REAL matches MPI\_REAL, and so on. There is one exception to this rule, discussed in Section 4.2, the type MPI\_PACKED can match any other type.

The type of a variable in a host program matches the type specified in the communication operation if the datatype name used by that operation corresponds to the basic type of the host program variable. For example, an entry with type name MPI\_INTEGER matches a Fortran variable of type INTEGER. A table giving this correspondence for Fortran and C appears in Section 3.2.2. There are two exceptions to this last rule: an entry with type name MPI\_BYTE or MPI\_PACKED can be used to match any byte of storage (on a byte-addressable machine), irrespective of the datatype of the variable that contains this byte. The type MPI\_PACKED is used to send data that has been explicitly packed, or receive data that will be explicitly unpacked, see Section 4.2. The type MPI\_BYTE allows one to transfer the binary value of a byte in memory unchanged.

To summarize, the type matching rules fall into the three categories below.

- Communication of typed values (e.g., with datatype different from MPI\_BYTE), where the datatypes of the corresponding entries in the sender program, in the send call, in the receive call and in the receiver program must all match.
- Communication of untyped values (e.g., of datatype MPI\_BYTE), where both sender and receiver use the datatype MPI\_BYTE. In this case, there are no requirements on the types of the corresponding entries in the sender and the receiver programs, nor is it required that they be the same.
- Communication involving packed data, where MPI\_PACKED is used.

The following examples illustrate the first two cases.

Example 3.2 Sender and receiver specify matching types.

```
CALL MPI_COMM_RANK(comm, rank, ierr)
IF (rank.EQ.0) THEN
        CALL MPI_SEND(a(1), 10, MPI_REAL, 1, tag, comm, ierr)
ELSE IF (rank.EQ.1) THEN
        CALL MPI_RECV(b(1), 15, MPI_REAL, 0, tag, comm, status, ierr)
END IF
```

This code is correct if both a and b are real arrays of size  $\geq 10$ . (In Fortran, it might be correct to use this code even if a or b have size < 10: e.g., when a(1) can be equivalenced to an array with ten reals.)

**Example 3.3** Sender and receiver do not specify matching types.

```
CALL MPI_COMM_RANK(comm, rank, ierr)

IF (rank.EQ.0) THEN

CALL MPI_SEND(a(1), 10, MPI_REAL, 1, tag, comm, ierr)

ELSE IF (rank.EQ.1) THEN

CALL MPI_RECV(b(1), 40, MPI_BYTE, 0, tag, comm, status, ierr)

END IF
```

This code is erroneous, since sender and receiver do not provide matching datatype arguments.

**Example 3.4** Sender and receiver specify communication of untyped values.

```
CALL MPI_COMM_RANK(comm, rank, ierr)
IF (rank.EQ.0) THEN
CALL MPI_SEND(a(1), 40, MPI_BYTE, 1, tag, comm, ierr)
ELSE IF (rank.EQ.1) THEN
CALL MPI_RECV(b(1), 60, MPI_BYTE, 0, tag, comm, status, ierr)
END IF
```

This code is correct, irrespective of the type and size of a and b (unless this results in an out of bound memory access).

Advice to users. If a buffer of type MPI\_BYTE is passed as an argument to MPI\_SEND, then MPI will send the data stored at contiguous locations, starting from the address indicated by the buf argument. This may have unexpected results when the data layout is not as a casual user would expect it to be. For example, some Fortran compilers implement variables of type CHARACTER as a structure that contains the character length and a pointer to the actual string. In such an environment, sending and receiving a Fortran CHARACTER variable using the MPI\_BYTE type will not have the anticipated result of transferring the character string. For this reason, the user is advised to use typed communications whenever possible. (End of advice to users.)

#### Type MPI\_CHARACTER

The type MPI\_CHARACTER matches one character of a Fortran variable of type CHARACTER, rather then the entire character string stored in the variable. Fortran variables of type CHARACTER or substrings are transferred as if they were arrays of characters. This is illustrated in the example below.

**Example 3.5** Transfer of Fortran CHARACTERs.

```
40
     CHARACTER*10 a
41
     CHARACTER*10 b
42
43
     CALL MPI_COMM_RANK(comm, rank, ierr)
44
     IF (rank.EQ.0) THEN
45
         CALL MPI_SEND(a, 5, MPI_CHARACTER, 1, tag, comm, ierr)
46
     ELSE IF (rank.EQ.1) THEN
47
         CALL MPI_RECV(b(6:10), 5, MPI_CHARACTER, 0, tag, comm, status, ierr)
48
     END IF
```

The last five characters of string b at process 1 are replaced by the first five characters of string a at process 0.

Rationale. The alternative choice would be for MPI\_CHARACTER to match a character of arbitrary length. This runs into problems.

A Fortran character variable is a constant length string, with no special termination symbol. There is no fixed convention on how to represent characters, and how to store their length. Some compilers pass a character argument to a routine as a pair of arguments, one holding the address of the string and the other holding the length of string. Consider the case of an MPI communication call that is passed a communication buffer with type defined by a derived datatype (Section 4.1). If this communicator buffer contains variables of type CHARACTER then the information on their length will not be passed to the MPI routine.

This problem forces us to provide explicit information on character length with the MPI call. One could add a length parameter to the type MPI\_CHARACTER, but this does not add much convenience and the same functionality can be achieved by defining a suitable derived datatype. (*End of rationale*.)

Advice to implementors. Some compilers pass Fortran CHARACTER arguments as a structure with a length and a pointer to the actual string. In such an environment, the MPI call needs to dereference the pointer in order to reach the string. (End of advice to implementors.)

#### 3.3.2 Data Conversion

One of the goals of MPI is to support parallel computations across heterogeneous environments. Communication in a heterogeneous environment may require data conversions. We use the following terminology.

type conversion changes the datatype of a value, e.g., by rounding a REAL to an INTEGER.

representation conversion changes the binary representation of a value, e.g., from Hex floating point to IEEE floating point.

The type matching rules imply that MPI communication never entails type conversion. On the other hand, MPI requires that a representation conversion be performed when a typed value is transferred across environments that use different representations for the datatype of this value. MPI does not specify rules for representation conversion. Such conversion is expected to preserve integer, logical or character values, and to convert a floating point value to the nearest value that can be represented on the target system.

Overflow and underflow exceptions may occur during floating point conversions. Conversion of integers or characters may also lead to exceptions when a value that can be represented in one system cannot be represented in the other system. An exception occurring during representation conversion results in a failure of the communication. An error occurs either in the send operation, or the receive operation, or both.

If a value sent in a message is untyped (i.e., of type MPI\_BYTE), then the binary representation of the byte stored at the receiver is identical to the binary representation of the byte loaded at the sender. This holds true, whether sender and receiver run in the same or in distinct environments. No representation conversion is required. (Note that

representation conversion may occur when values of type MPI\_CHARACTER or MPI\_CHAR are transferred, for example, from an EBCDIC encoding to an ASCII encoding.)

No conversion need occur when an MPI program executes in a homogeneous system, where all processes run in the same environment.

Consider the three examples, 3.2-3.4. The first program is correct, assuming that a and b are REAL arrays of size  $\geq 10$ . If the sender and receiver execute in different environments, then the ten real values that are fetched from the send buffer will be converted to the representation for reals on the receiver site before they are stored in the receive buffer. While the number of real elements fetched from the send buffer equal the number of real elements stored in the receive buffer, the number of bytes stored need not equal the number of bytes loaded. For example, the sender may use a four byte representation and the receiver an eight byte representation for reals.

The second program is erroneous, and its behavior is undefined.

The third program is correct. The exact same sequence of forty bytes that were loaded from the send buffer will be stored in the receive buffer, even if sender and receiver run in a different environment. The message sent has exactly the same length (in bytes) and the same binary representation as the message received. If a and b are of different types, or if they are of the same type but different data representations are used, then the bits stored in the receive buffer may encode values that are different from the values they encoded in the send buffer.

Data representation conversion also applies to the envelope of a message: source, destination and tag are all integers that may need to be converted.

Advice to implementors. The current definition does not require messages to carry data type information. Both sender and receiver provide complete data type information. In a heterogeneous environment, one can either use a machine independent encoding such as XDR, or have the receiver convert from the sender representation to its own, or even have the sender do the conversion.

Additional type information might be added to messages in order to allow the system to detect mismatches between datatype at sender and receiver. This might be particularly useful in a slower but safer debug mode. (*End of advice to implementors*.)

MPI requires support for inter-language communication, i.e., if messages are sent by a C or C++ process and received by a Fortran process, or vice-versa. The behavior is defined in Section 16.3 on page 497.

# 3.4 Communication Modes

The send call described in Section 3.2.1 is **blocking**: it does not return until the message data and envelope have been safely stored away so that the sender is free to modify the send buffer. The message might be copied directly into the matching receive buffer, or it might be copied into a temporary system buffer.

Message buffering decouples the send and receive operations. A blocking send can complete as soon as the message was buffered, even if no matching receive has been executed by the receiver. On the other hand, message buffering can be expensive, as it entails additional memory-to-memory copying, and it requires the allocation of memory for buffering. MPI offers the choice of several communication modes that allow one to control the choice of the communication protocol.

The send call described in Section 3.2.1 uses the **standard** communication mode. In this mode, it is up to MPI to decide whether outgoing messages will be buffered. MPI may buffer outgoing messages. In such a case, the send call may complete before a matching receive is invoked. On the other hand, buffer space may be unavailable, or MPI may choose not to buffer outgoing messages, for performance reasons. In this case, the send call will not complete until a matching receive has been posted, and the data has been moved to the receiver.

Thus, a send in standard mode can be started whether or not a matching receive has been posted. It may complete before a matching receive is posted. The standard mode send is **non-local**: successful completion of the send operation may depend on the occurrence of a matching receive.

Rationale. The reluctance of MPI to mandate whether standard sends are buffering or not stems from the desire to achieve portable programs. Since any system will run out of buffer resources as message sizes are increased, and some implementations may want to provide little buffering, MPI takes the position that correct (and therefore, portable) programs do not rely on system buffering in standard mode. Buffering may improve the performance of a correct program, but it doesn't affect the result of the program. If the user wishes to guarantee a certain amount of buffering, the user-provided buffer system of Section 3.6 should be used, along with the buffered-mode send. (End of rationale.)

There are three additional communication modes.

A buffered mode send operation can be started whether or not a matching receive has been posted. It may complete before a matching receive is posted. However, unlike the standard send, this operation is **local**, and its completion does not depend on the occurrence of a matching receive. Thus, if a send is executed and no matching receive is posted, then MPI must buffer the outgoing message, so as to allow the send call to complete. An error will occur if there is insufficient buffer space. The amount of available buffer space is controlled by the user — see Section 3.6. Buffer allocation by the user may be required for the buffered mode to be effective.

A send that uses the **synchronous** mode can be started whether or not a matching receive was posted. However, the send will complete successfully only if a matching receive is posted, and the receive operation has started to receive the message sent by the synchronous send. Thus, the completion of a synchronous send not only indicates that the send buffer can be reused, but it also indicates that the receiver has reached a certain point in its execution, namely that it has started executing the matching receive. If both sends and receives are blocking operations then the use of the synchronous mode provides synchronous communication semantics: a communication does not complete at either end before both processes rendezvous at the communication. A send executed in this mode is **non-local**.

A send that uses the **ready** communication mode may be started *only* if the matching receive is already posted. Otherwise, the operation is erroneous and its outcome is undefined. On some systems, this allows the removal of a hand-shake operation that is otherwise required and results in improved performance. The completion of the send operation does not depend on the status of a matching receive, and merely indicates that the send buffer can be reused. A send operation that uses the ready mode has the same semantics as a standard send operation, or a synchronous send operation; it is merely that the sender provides additional information to the system (namely that a matching receive is already

posted), that can save some overhead. In a correct program, therefore, a ready send could be replaced by a standard send with no effect on the behavior of the program other than performance.

Three additional send functions are provided for the three additional communication modes. The communication mode is indicated by a one letter prefix: B for buffered, S for synchronous, and R for ready.

6 8

9

1

2

3

4

5

```
MPI_BSEND (buf, count, datatype, dest, tag, comm)
```

```
10
        IN
                   buf
                                                   initial address of send buffer (choice)
11
        IN
                                                   number of elements in send buffer (non-negative inte-
                   count
12
                                                   ger)
13
        IN
                   datatype
                                                   datatype of each send buffer element (handle)
14
15
        IN
                   dest
                                                   rank of destination (integer)
16
        IN
                                                   message tag (integer)
                   tag
17
        IN
                                                   communicator (handle)
                   comm
18
19
      int MPI_Bsend(void* buf, int count, MPI_Datatype datatype, int dest,
20
21
```

int tag, MPI\_Comm comm)

MPI\_BSEND(BUF, COUNT, DATATYPE, DEST, TAG, COMM, IERROR) <type> BUF(\*) INTEGER COUNT, DATATYPE, DEST, TAG, COMM, IERROR

{void MPI::Comm::Bsend(const void\* buf, int count, const MPI::Datatype& datatype, int dest, int tag) const (binding deprecated, see Section 15.2) }

Send in buffered mode.

30 31 32

33

22

23

24

25 26

27

28 29

#### MPI\_SSEND (buf, count, datatype, dest, tag, comm)

```
IN
                    buf
                                                     initial address of send buffer (choice)
34
        IN
                                                     number of elements in send buffer (non-negative inte-
                    count
35
36
                                                     ger)
37
        IN
                    datatype
                                                     datatype of each send buffer element (handle)
38
                    dest
                                                     rank of destination (integer)
        IN
39
        IN
                                                     message tag (integer)
40
                    tag
41
        IN
                    comm
                                                     communicator (handle)
42
```

43 44

45

int MPI\_Ssend(void\* buf, int count, MPI\_Datatype datatype, int dest, int tag, MPI\_Comm comm)

46 MPI\_SSEND(BUF, COUNT, DATATYPE, DEST, TAG, COMM, IERROR) 47 <type> BUF(\*) INTEGER COUNT, DATATYPE, DEST, TAG, COMM, IERROR

Send in synchronous mode.

# MPI\_RSEND (buf, count, datatype, dest, tag, comm)

IN	buf	initial address of send buffer (choice)
IN	count	number of elements in send buffer (non-negative integer) $$
IN	datatype	data type of each send buffer element (handle)
IN	dest	rank of destination (integer)
IN	tag	message tag (integer)
IN	comm	communicator (handle)

Send in ready mode.

There is only one receive operation, but it matches any of the send modes. The receive operation described in the last section is **blocking**: it returns only after the receive buffer contains the newly received message. A receive can complete before the matching send has completed (of course, it can complete only after the matching send has started).

In a multi-threaded implementation of MPI, the system may de-schedule a thread that is blocked on a send or receive operation, and schedule another thread for execution in the same address space. In such a case it is the user's responsibility not to modify a communication buffer until the communication completes. Otherwise, the outcome of the computation is undefined.

Advice to implementors. Since a synchronous send cannot complete before a matching receive is posted, one will not normally buffer messages sent by such an operation.

It is recommended to choose buffering over blocking the sender, whenever possible, for standard sends. The programmer can signal his or her preference for blocking the sender until a matching receive occurs by using the synchronous send mode.

A possible communication protocol for the various communication modes is outlined below.

ready send: The message is sent as soon as possible.

 $\frac{44}{45}$ 

synchronous send: The sender sends a request-to-send message. The receiver stores this request. When a matching receive is posted, the receiver sends back a permission-to-send message, and the sender now sends the message.

standard send: First protocol may be used for short messages, and second protocol for long messages.

buffered send: The sender copies the message into a buffer and then sends it with a nonblocking send (using the same protocol as for standard send).

Additional control messages might be needed for flow control and error recovery. Of course, there are many other possible protocols.

Ready send can be implemented as a standard send. In this case there will be no performance advantage (or disadvantage) for the use of ready send.

A standard send can be implemented as a synchronous send. In such a case, no data buffering is needed. However, users may expect some buffering.

In a multi-threaded environment, the execution of a blocking communication should block only the executing thread, allowing the thread scheduler to de-schedule this thread and schedule another thread for execution. (*End of advice to implementors.*)

# 3.5 Semantics of Point-to-Point Communication

A valid MPI implementation guarantees certain general properties of point-to-point communication, which are described in this section.

Order Messages are non-overtaking: If a sender sends two messages in succession to the same destination, and both match the same receive, then this operation cannot receive the second message if the first one is still pending. If a receiver posts two receives in succession, and both match the same message, then the second receive operation cannot be satisfied by this message, if the first one is still pending. This requirement facilitates matching of sends to receives. It guarantees that message-passing code is deterministic, if processes are single-threaded and the wildcard MPI\_ANY\_SOURCE is not used in receives. (Some of the calls described later, such as MPI\_CANCEL or MPI\_WAITANY, are additional sources of nondeterminism.)

If a process has a single thread of execution, then any two communications executed by this process are ordered. On the other hand, if the process is multi-threaded, then the semantics of thread execution may not define a relative order between two send operations executed by two distinct threads. The operations are logically concurrent, even if one physically precedes the other. In such a case, the two messages sent can be received in any order. Similarly, if two receive operations that are logically concurrent receive two successively sent messages, then the two messages can match the two receives in either order.

**Example 3.6** An example of non-overtaking messages.

```
CALL MPI_COMM_RANK(comm, rank, ierr)

IF (rank.EQ.0) THEN

CALL MPI_BSEND(buf1, count, MPI_REAL, 1, tag, comm, ierr)

CALL MPI_BSEND(buf2, count, MPI_REAL, 1, tag, comm, ierr)
```

```
ELSE IF (rank.EQ.1) THEN

CALL MPI_RECV(buf1, count, MPI_REAL, 0, MPI_ANY_TAG, comm, status, ierr)

CALL MPI_RECV(buf2, count, MPI_REAL, 0, tag, comm, status, ierr)

END IF
```

The message sent by the first send must be received by the first receive, and the message sent by the second send must be received by the second receive.

Progress If a pair of matching send and receives have been initiated on two processes, then at least one of these two operations will complete, independently of other actions in the system: the send operation will complete, unless the receive is satisfied by another message, and completes; the receive operation will complete, unless the message sent is consumed by another matching receive that was posted at the same destination process.

**Example 3.7** An example of two, intertwined matching pairs.

```
CALL MPI_COMM_RANK(comm, rank, ierr)

IF (rank.EQ.0) THEN

CALL MPI_BSEND(buf1, count, MPI_REAL, 1, tag1, comm, ierr)

CALL MPI_SSEND(buf2, count, MPI_REAL, 1, tag2, comm, ierr)

ELSE IF (rank.EQ.1) THEN

CALL MPI_RECV(buf1, count, MPI_REAL, 0, tag2, comm, status, ierr)

CALL MPI_RECV(buf2, count, MPI_REAL, 0, tag1, comm, status, ierr)

END IF
```

Both processes invoke their first communication call. Since the first send of process zero uses the buffered mode, it must complete, irrespective of the state of process one. Since no matching receive is posted, the message will be copied into buffer space. (If insufficient buffer space is available, then the program will fail.) The second send is then invoked. At that point, a matching pair of send and receive operation is enabled, and both operations must complete. Process one next invokes its second receive call, which will be satisfied by the buffered message. Note that process one received the messages in the reverse order they were sent.

Fairness MPI makes no guarantee of fairness in the handling of communication. Suppose that a send is posted. Then it is possible that the destination process repeatedly posts a receive that matches this send, yet the message is never received, because it is each time overtaken by another message, sent from another source. Similarly, suppose that a receive was posted by a multi-threaded process. Then it is possible that messages that match this receive are repeatedly received, yet the receive is never satisfied, because it is overtaken by other receives posted at this node (by other executing threads). It is the programmer's responsibility to prevent starvation in such situations.

Resource limitations Any pending communication operation consumes system resources that are limited. Errors may occur when lack of resources prevent the execution of an MPI call. A quality implementation will use a (small) fixed amount of resources for each pending send in the ready or synchronous mode and for each pending receive. However, buffer space may be consumed to store messages sent in standard mode, and must be consumed to store messages sent in buffered mode, when no matching receive is available. The amount of space

available for buffering will be much smaller than program data memory on many systems. Then, it will be easy to write programs that overrun available buffer space.

MPI allows the user to provide buffer memory for messages sent in the buffered mode. Furthermore, MPI specifies a detailed operational model for the use of this buffer. An MPI implementation is required to do no worse than implied by this model. This allows users to avoid buffer overflows when they use buffered sends. Buffer allocation and use is described in Section 3.6.

A buffered send operation that cannot complete because of a lack of buffer space is erroneous. When such a situation is detected, an error is signalled that may cause the program to terminate abnormally. On the other hand, a standard send operation that cannot complete because of lack of buffer space will merely block, waiting for buffer space to become available or for a matching receive to be posted. This behavior is preferable in many situations. Consider a situation where a producer repeatedly produces new values and sends them to a consumer. Assume that the producer produces new values faster than the consumer can consume them. If buffered sends are used, then a buffer overflow will result. Additional synchronization has to be added to the program so as to prevent this from occurring. If standard sends are used, then the producer will be automatically throttled, as its send operations will block when buffer space is unavailable.

In some situations, a lack of buffer space leads to deadlock situations. This is illustrated by the examples below.

## **Example 3.8** An exchange of messages.

```
CALL MPI_COMM_RANK(comm, rank, ierr)

IF (rank.EQ.0) THEN

CALL MPI_SEND(sendbuf, count, MPI_REAL, 1, tag, comm, ierr)

CALL MPI_RECV(recvbuf, count, MPI_REAL, 1, tag, comm, status, ierr)

ELSE IF (rank.EQ.1) THEN

CALL MPI_RECV(recvbuf, count, MPI_REAL, 0, tag, comm, status, ierr)

CALL MPI_SEND(sendbuf, count, MPI_REAL, 0, tag, comm, ierr)

END IF
```

This program will succeed even if no buffer space for data is available. The standard send operation can be replaced, in this example, with a synchronous send.

#### **Example 3.9** An errant attempt to exchange messages.

```
CALL MPI_COMM_RANK(comm, rank, ierr)
36
     IF (rank.EQ.0) THEN
37
         CALL MPI_RECV(recvbuf, count, MPI_REAL, 1, tag, comm, status, ierr)
38
         CALL MPI_SEND(sendbuf, count, MPI_REAL, 1, tag, comm, ierr)
39
     ELSE IF (rank.EQ.1) THEN
40
         CALL MPI_RECV(recvbuf, count, MPI_REAL, 0, tag, comm, status, ierr)
41
         CALL MPI_SEND(sendbuf, count, MPI_REAL, 0, tag, comm, ierr)
42
     END IF
43
```

The receive operation of the first process must complete before its send, and can complete only if the matching send of the second processor is executed. The receive operation of the second process must complete before its send and can complete only if the matching send of the first process is executed. This program will always deadlock. The same holds for any other send mode.

**Example 3.10** An exchange that relies on buffering.

```
CALL MPI_COMM_RANK(comm, rank, ierr)

IF (rank.EQ.0) THEN

CALL MPI_SEND(sendbuf, count, MPI_REAL, 1, tag, comm, ierr)

CALL MPI_RECV(recvbuf, count, MPI_REAL, 1, tag, comm, status, ierr)

ELSE IF (rank.EQ.1) THEN

CALL MPI_SEND(sendbuf, count, MPI_REAL, 0, tag, comm, ierr)

CALL MPI_RECV(recvbuf, count, MPI_REAL, 0, tag, comm, status, ierr)

END IF
```

The message sent by each process has to be copied out before the send operation returns and the receive operation starts. For the program to complete, it is necessary that at least one of the two messages sent be buffered. Thus, this program can succeed only if the communication system can buffer at least count words of data.

Advice to users. When standard send operations are used, then a deadlock situation may occur where both processes are blocked because buffer space is not available. The same will certainly happen, if the synchronous mode is used. If the buffered mode is used, and not enough buffer space is available, then the program will not complete either. However, rather than a deadlock situation, we shall have a buffer overflow error.

A program is "safe" if no message buffering is required for the program to complete. One can replace all sends in such program with synchronous sends, and the program will still run correctly. This conservative programming style provides the best portability, since program completion does not depend on the amount of buffer space available or on the communication protocol used.

Many programmers prefer to have more leeway and opt to use the "unsafe" programming style shown in Example 3.10. In such cases, the use of standard sends is likely to provide the best compromise between performance and robustness: quality implementations will provide sufficient buffering so that "common practice" programs will not deadlock. The buffered send mode can be used for programs that require more buffering, or in situations where the programmer wants more control. This mode might also be used for debugging purposes, as buffer overflow conditions are easier to diagnose than deadlock conditions.

Nonblocking message-passing operations, as described in Section 3.7, can be used to avoid the need for buffering outgoing messages. This prevents deadlocks due to lack of buffer space, and improves performance, by allowing overlap of computation and communication, and avoiding the overheads of allocating buffers and copying messages into buffers. (*End of advice to users*.)

# 3.6 Buffer Allocation and Usage

A user may specify a buffer to be used for buffering messages sent in buffered mode. Buffering is done by the sender.

40

41

42

43

44

45 46

47

```
1
     MPI_BUFFER_ATTACH(buffer, size)
2
       IN
                  buffer
                                               initial buffer address (choice)
3
       IN
                 size
                                               buffer size, in bytes (non-negative integer)
4
5
6
     int MPI_Buffer_attach(void* buffer, int size)
7
     MPI_BUFFER_ATTACH(BUFFER, SIZE, IERROR)
8
          <type> BUFFER(*)
9
          INTEGER SIZE, IERROR
10
11
      {void MPI::Attach_buffer(void* buffer, int size) (binding deprecated, see
12
                     Section 15.2) }
13
          Provides to MPI a buffer in the user's memory to be used for buffering outgoing mes-
14
      sages. The buffer is used only by messages sent in buffered mode. Only one buffer can be
15
      attached to a process at a time.
16
17
18
     MPI_BUFFER_DETACH(buffer_addr, size)
19
                  buffer_addr
       OUT
                                               initial buffer address (choice)
20
21
       OUT
                 size
                                               buffer size, in bytes (non-negative integer)
22
23
      int MPI_Buffer_detach(void* buffer_addr, int* size)
24
     MPI_BUFFER_DETACH(BUFFER_ADDR, SIZE, IERROR)
25
          <type> BUFFER_ADDR(*)
26
          INTEGER SIZE, IERROR
27
28
      {int MPI::Detach_buffer(void*& buffer) (binding deprecated, see Section 15.2) }
29
          Detach the buffer currently associated with MPI. The call returns the address and the
30
      size of the detached buffer. This operation will block until all messages currently in the
31
      buffer have been transmitted. Upon return of this function, the user may reuse or deallocate
32
      the space taken by the buffer.
33
34
      Example 3.11 Calls to attach and detach buffers.
35
36
      #define BUFFSIZE 10000
37
      int size;
38
     char *buff;
```

Advice to users. Even though the C functions MPI\_Buffer\_attach and MPI\_Buffer\_detach both have a first argument of type void\*, these arguments are used differently: A pointer to the buffer is passed to MPI\_Buffer\_attach; the address

MPI\_Buffer\_attach( malloc(BUFFSIZE), BUFFSIZE);

/\* Buffer of 10000 bytes available again \*/

MPI\_Buffer\_detach( &buff, &size);

/\* Buffer size reduced to zero \*/

MPI\_Buffer\_attach( buff, size);

/\* a buffer of 10000 bytes can now be used by MPI\_Bsend \*/

of the pointer is passed to MPI\_Buffer\_detach, so that this call can return the pointer value. (*End of advice to users.*)

Rationale. Both arguments are defined to be of type void\* (rather than void\* and void\*\*, respectively), so as to avoid complex type casts. E.g., in the last example, &buff, which is of type char\*\*, can be passed as argument to MPI\_Buffer\_detach without type casting. If the formal parameter had type void\*\* then we would need a type cast before and after the call. (End of rationale.)

The statements made in this section describe the behavior of MPI for buffered-mode sends. When no buffer is currently associated, MPI behaves as if a zero-sized buffer is associated with the process.

MPI must provide as much buffering for outgoing messages as if outgoing message data were buffered by the sending process, in the specified buffer space, using a circular, contiguous-space allocation policy. We outline below a model implementation that defines this policy. MPI may provide more buffering, and may use a better buffer allocation algorithm than described below. On the other hand, MPI may signal an error whenever the simple buffering allocator described below would run out of space. In particular, if no buffer is explicitly associated with the process, then any buffered send may cause an error.

MPI does not provide mechanisms for querying or controlling buffering done by standard mode sends. It is expected that vendors will provide such information for their implementations.

Rationale. There is a wide spectrum of possible implementations of buffered communication: buffering can be done at sender, at receiver, or both; buffers can be dedicated to one sender-receiver pair, or be shared by all communications; buffering can be done in real or in virtual memory; it can use dedicated memory, or memory shared by other processes; buffer space may be allocated statically or be changed dynamically; etc. It does not seem feasible to provide a portable mechanism for querying or controlling buffering that would be compatible with all these choices, yet provide meaningful information. (End of rationale.)

## 3.6.1 Model Implementation of Buffered Mode

The model implementation uses the packing and unpacking functions described in Section 4.2 and the nonblocking communication functions described in Section 3.7.

We assume that a circular queue of pending message entries (PME) is maintained. Each entry contains a communication request handle that identifies a pending nonblocking send, a pointer to the next entry and the packed message data. The entries are stored in successive locations in the buffer. Free space is available between the queue tail and the queue head.

A buffered send call results in the execution of the following code.

- Traverse sequentially the PME queue from head towards the tail, deleting all entries for communications that have completed, up to the first entry with an uncompleted request; update queue head to point to that entry.
- ullet Compute the number, n, of bytes needed to store an entry for the new message. An upper bound on n can be computed as follows: A call to the function

MPI\_PACK\_SIZE(count, datatype, comm, size), with the count, datatype and comm arguments used in the MPI\_BSEND call, returns an upper bound on the amount of space needed to buffer the message data (see Section 4.2). The MPI constant MPI\_BSEND\_OVERHEAD provides an upper bound on the additional space consumed by the entry (e.g., for pointers or envelope information).

- Find the next contiguous empty space of n bytes in buffer (space following queue tail, or space at start of buffer if queue tail is too close to end of buffer). If space is not found then raise buffer overflow error.
- Append to end of PME queue in contiguous space the new entry that contains request handle, next pointer and packed message data; MPI\_PACK is used to pack data.
- Post nonblocking send (standard mode) for packed data.
- Return

# 3.7 Nonblocking Communication

One can improve performance on many systems by overlapping communication and computation. This is especially true on systems where communication can be executed autonomously by an intelligent communication controller. Light-weight threads are one mechanism for achieving such overlap. An alternative mechanism that often leads to better performance is to use **nonblocking communication**. A nonblocking **send start** call initiates the send operation, but does not complete it. The send start call can return before the message was copied out of the send buffer. A separate send complete call is needed to complete the communication, i.e., to verify that the data has been copied out of the send buffer. With suitable hardware, the transfer of data out of the sender memory may proceed concurrently with computations done at the sender after the send was initiated and before it completed. Similarly, a nonblocking receive start call initiates the receive operation, but does not complete it. The call can return before a message is stored into the receive buffer. A separate receive complete call is needed to complete the receive operation and verify that the data has been received into the receive buffer. With suitable hardware, the transfer of data into the receiver memory may proceed concurrently with computations done after the receive was initiated and before it completed. The use of nonblocking receives may also avoid system buffering and memory-to-memory copying, as information is provided early on the location of the receive buffer.

Nonblocking send start calls can use the same four modes as blocking sends: standard, buffered, synchronous and ready. These carry the same meaning. Sends of all modes, ready excepted, can be started whether a matching receive has been posted or not; a nonblocking ready send can be started only if a matching receive is posted. In all cases, the send start call is local: it returns immediately, irrespective of the status of other processes. If the call causes some system resource to be exhausted, then it will fail and return an error code. Quality implementations of MPI should ensure that this happens only in "pathological" cases. That is, an MPI implementation should be able to support a large number of pending nonblocking operations.

The send-complete call returns when data has been copied out of the send buffer. It may carry additional meaning, depending on the send mode.

If the send mode is synchronous, then the send can complete only if a matching receive has started. That is, a receive has been posted, and has been matched with the send. In this case, the send-complete call is non-local. Note that a synchronous, nonblocking send may complete, if matched by a nonblocking receive, before the receive complete call occurs. (It can complete as soon as the sender "knows" the transfer will complete, but before the receiver "knows" the transfer will complete.)

If the send mode is buffered then the message must be buffered if there is no pending receive. In this case, the send-complete call is local, and must succeed irrespective of the status of a matching receive.

If the send mode is standard then the send-complete call may return before a matching receive is posted, if the message is buffered. On the other hand, the send-complete may not complete until a matching receive is posted, and the message was copied into the receive buffer.

Nonblocking sends can be matched with blocking receives, and vice-versa.

Advice to users. The completion of a send operation may be delayed, for standard mode, and must be delayed, for synchronous mode, until a matching receive is posted. The use of nonblocking sends in these two cases allows the sender to proceed ahead of the receiver, so that the computation is more tolerant of fluctuations in the speeds of the two processes.

Nonblocking sends in the buffered and ready modes have a more limited impact, e.g., the blocking version of buffered send is capable of completing regardless of when a matching receive call is made. However, separating the start from the completion of these sends still gives some opportunity for optimization within the MPI library. For example, starting a buffered send gives an implementation more flexibility in determining if and how the message is buffered. There are also advantages for both nonblocking buffered and ready modes when data copying can be done concurrently with computation.

The message-passing model implies that communication is initiated by the sender. The communication will generally have lower overhead if a receive is already posted when the sender initiates the communication (data can be moved directly to the receive buffer, and there is no need to queue a pending send request). However, a receive operation can complete only after the matching send has occurred. The use of nonblocking receives allows one to achieve lower communication overheads without blocking the receiver while it waits for the send. (*End of advice to users*.)

#### 3.7.1 Communication Request Objects

Nonblocking communications use opaque request objects to identify communication operations and match the operation that initiates the communication with the operation that terminates it. These are system objects that are accessed via a handle. A request object identifies various properties of a communication operation, such as the send mode, the communication buffer that is associated with it, its context, the tag and destination arguments to be used for a send, or the tag and source arguments to be used for a receive. In addition, this object stores information about the status of the pending communication operation.

#### 1 3.7.2 Communication Initiation 2 We use the same naming conventions as for blocking communication: a prefix of B, S, or 3 R is used for buffered, synchronous or ready mode. In addition a prefix of I (for immediate) indicates that the call is nonblocking. 5 6 7 MPI\_ISEND(buf, count, datatype, dest, tag, comm, request) 8 IN buf initial address of send buffer (choice) 9 10 IN number of elements in send buffer (non-negative intecount 11 ger) 12 IN datatype datatype of each send buffer element (handle) 13 IN dest rank of destination (integer) 14 IN message tag (integer) 15 tag 16 IN comm communicator (handle) 17 OUT request communication request (handle) 18 19 int MPI\_Isend(void\* buf, int count, MPI\_Datatype datatype, int dest, 20 int tag, MPI\_Comm comm, MPI\_Request \*request) 21 22 MPI\_ISEND(BUF, COUNT, DATATYPE, DEST, TAG, COMM, REQUEST, IERROR) 23 <type> BUF(\*) 24 INTEGER COUNT, DATATYPE, DEST, TAG, COMM, REQUEST, IERROR 25 {MPI::Request MPI::Comm::Isend(const void\* buf, int count, const 26 MPI::Datatype& datatype, int dest, int tag) const (binding 27 deprecated, see Section 15.2) } 28 29 Start a standard mode, nonblocking send. 30 31 32 MPI\_IBSEND(buf, count, datatype, dest, tag, comm, request) 33 IN buf initial address of send buffer (choice) 34 IN count number of elements in send buffer (non-negative inte-35 ger) 36 37 IN datatype datatype of each send buffer element (handle) 38 IN dest rank of destination (integer) 39 IN tag message tag (integer) 40 41 IN communicator (handle) comm 42 OUT communication request (handle) request 43 44 int MPI\_Ibsend(void\* buf, int count, MPI\_Datatype datatype, int dest, 45 int tag, MPI\_Comm comm, MPI\_Request \*request) 46 47 MPI\_IBSEND(BUF, COUNT, DATATYPE, DEST, TAG, COMM, REQUEST, IERROR) 48 <type> BUF(\*)

12

13

15

16

18 19

26

31

33

41

44 45 46

47

```
INTEGER COUNT, DATATYPE, DEST, TAG, COMM, REQUEST, IERROR
{MPI::Request MPI::Comm::Ibsend(const void* buf, int count, const
               MPI::Datatype& datatype, int dest, int tag) const (binding
               deprecated, see Section 15.2) }
    Start a buffered mode, nonblocking send.
MPI_ISSEND(buf, count, datatype, dest, tag, comm, request)
 IN
            buf
                                        initial address of send buffer (choice)
 IN
           count
                                        number of elements in send buffer (non-negative inte-
                                        ger)
 IN
           datatype
                                        datatype of each send buffer element (handle)
                                                                                           14
 IN
           dest
                                        rank of destination (integer)
 IN
           tag
                                        message tag (integer)
 IN
                                        communicator (handle)
           comm
 OUT
                                        communication request (handle)
           request
                                                                                           20
                                                                                           21
int MPI_Issend(void* buf, int count, MPI_Datatype datatype, int dest,
                                                                                           22
               int tag, MPI_Comm comm, MPI_Request *request)
                                                                                           23
MPI_ISSEND(BUF, COUNT, DATATYPE, DEST, TAG, COMM, REQUEST, IERROR)
                                                                                           24
    <type> BUF(*)
    INTEGER COUNT, DATATYPE, DEST, TAG, COMM, REQUEST, IERROR
                                                                                           27
{MPI::Request MPI::Comm::Issend(const void* buf, int count, const
                                                                                           28
               MPI::Datatype& datatype, int dest, int tag) const (binding
                                                                                           29
               deprecated, see Section 15.2) }
                                                                                           30
    Start a synchronous mode, nonblocking send.
MPI_IRSEND(buf, count, datatype, dest, tag, comm, request)
                                                                                           34
 IN
            buf
                                        initial address of send buffer (choice)
                                                                                           35
                                                                                           36
 IN
                                        number of elements in send buffer (non-negative inte-
           count
                                                                                           37
                                                                                           38
 IN
           datatype
                                        datatype of each send buffer element (handle)
                                                                                           39
 IN
           dest
                                        rank of destination (integer)
 IN
                                        message tag (integer)
           tag
                                                                                           42
 IN
           comm
                                        communicator (handle)
                                                                                           43
 OUT
                                        communication request (handle)
            request
int MPI_Irsend(void* buf, int count, MPI_Datatype datatype, int dest,
               int tag, MPI_Comm comm, MPI_Request *request)
```

```
1
     MPI_IRSEND(BUF, COUNT, DATATYPE, DEST, TAG, COMM, REQUEST, IERROR)
2
          <type> BUF(*)
3
          INTEGER COUNT, DATATYPE, DEST, TAG, COMM, REQUEST, IERROR
4
     {MPI::Request MPI::Comm::Irsend(const void* buf, int count, const
5
                    MPI::Datatype& datatype, int dest, int tag) const (binding
6
                    deprecated, see Section 15.2) }
7
8
         Start a ready mode nonblocking send.
9
10
     MPI_IRECV (buf, count, datatype, source, tag, comm, request)
11
12
       OUT
                 buf
                                             initial address of receive buffer (choice)
13
       IN
                                             number of elements in receive buffer (non-negative in-
                 count
14
                                             teger)
15
                                             datatype of each receive buffer element (handle)
       IN
                 datatype
16
17
       IN
                                             rank of source or MPI_ANY_SOURCE (integer)
                 source
18
       IN
                 tag
                                             message tag or MPI_ANY_TAG (integer)
19
       IN
                 comm
                                             communicator (handle)
20
21
       OUT
                 request
                                             communication request (handle)
22
23
     int MPI_Irecv(void* buf, int count, MPI_Datatype datatype, int source,
24
                    int tag, MPI_Comm comm, MPI_Request *request)
25
     MPI_IRECV(BUF, COUNT, DATATYPE, SOURCE, TAG, COMM, REQUEST, IERROR)
26
          <type> BUF(*)
27
          INTEGER COUNT, DATATYPE, SOURCE, TAG, COMM, REQUEST, IERROR
28
29
     {MPI::Request MPI::Comm::Irecv(void* buf, int count, const
30
                    MPI::Datatype& datatype, int source, int tag) const (binding
31
                     deprecated, see Section 15.2) }
```

Start a nonblocking receive.

These calls allocate a communication request object and associate it with the request handle (the argument request). The request can be used later to query the status of the communication or wait for its completion.

A nonblocking send call indicates that the system may start copying data out of the send buffer. The sender should not modify any part of the send buffer after a nonblocking send operation is called, until the send completes.

A nonblocking receive call indicates that the system may start writing data into the receive buffer. The receiver should not access any part of the receive buffer after a nonblocking receive operation is called, until the receive completes.

Advice to users. To prevent problems with the argument copying and register optimization done by Fortran compilers, please note the hints in subsections "Problems Due to Data Copying and Sequence Association," and "A Problem with Register Optimization" in Section 16.2.2 on pages 482 and 485. (End of advice to users.)

47 48

32

33 34

35

36

37

38

39

40

41 42

43

44

45

46

#### 3.7.3 Communication Completion

The functions MPI\_WAIT and MPI\_TEST are used to complete a nonblocking communication. The completion of a send operation indicates that the sender is now free to update the locations in the send buffer (the send operation itself leaves the content of the send buffer unchanged). It does not indicate that the message has been received, rather, it may have been buffered by the communication subsystem. However, if a synchronous mode send was used, the completion of the send operation indicates that a matching receive was initiated, and that the message will eventually be received by this matching receive.

The completion of a receive operation indicates that the receive buffer contains the received message, the receiver is now free to access it, and that the status object is set. It does not indicate that the matching send operation has completed (but indicates, of course, that the send was initiated).

We shall use the following terminology: A **null** handle is a handle with value MPI\_REQUEST\_NULL. A persistent request and the handle to it are **inactive** if the request is not associated with any ongoing communication (see Section 3.9). A handle is **active** if it is neither null nor inactive. An **empty** status is a status which is set to return tag = MPI\_ANY\_TAG, source = MPI\_ANY\_SOURCE, error = MPI\_SUCCESS, and is also internally configured so that calls to MPI\_GET\_COUNT and MPI\_GET\_ELEMENTS return count = 0 and MPI\_TEST\_CANCELLED returns false. We set a status variable to empty when the value returned by it is not significant. Status is set in this way so as to prevent errors due to accesses of stale information.

The fields in a status object returned by a call to MPI\_WAIT, MPI\_TEST, or any of the other derived functions (MPI\_{TEST|WAIT}{ALL|SOME|ANY}), where the request corresponds to a send call, are undefined, with two exceptions: The error status field will contain valid information if the wait or test call returned with MPI\_ERR\_IN\_STATUS; and the returned status can be queried by the call MPI\_TEST\_CANCELLED.

Error codes belonging to the error class MPI\_ERR\_IN\_STATUS should be returned only by the MPI completion functions that take arrays of MPI\_STATUS. For the functions MPI\_TEST, MPI\_TESTANY, MPI\_WAIT, and MPI\_WAITANY, which return a single MPI\_STATUS value, the normal MPI error return process should be used (not the MPI\_ERROR field in the MPI\_STATUS argument).

2

3

4

5

6

7

8

9

10

11

12

13

14

15

16

17 18

19

20

25

26 27

28

29 30

31 32

33

34

35

36

37 38

39

40

41

42

43

44

45

46

47

48

INOUT

the communication object associated with this request was created by a nonblocking send or receive call, then the object is deallocated by the call to MPI\_WAIT and the request handle is set to MPI\_REQUEST\_NULL. MPI\_WAIT is a non-local operation.

The call returns, in status, information on the completed operation. The content of the status object for a receive operation can be accessed as described in Section 3.2.5. The status object for a send operation may be queried by a call to MPI\_TEST\_CANCELLED (see Section 3.8).

One is allowed to call MPI\_WAIT with a null or inactive request argument. In this case the operation returns immediately with empty status.

Advice to users. Successful return of MPI\_WAIT after a MPI\_IBSEND implies that the user send buffer can be reused — i.e., data has been sent out or copied into a buffer attached with MPI\_BUFFER\_ATTACH. Note that, at this point, we can no longer cancel the send (see Section 3.8). If a matching receive is never posted, then the buffer cannot be freed. This runs somewhat counter to the stated goal of MPI\_CANCEL (always being able to free program space that was committed to the communication subsystem). (End of advice to users.)

Advice to implementors. In a multi-threaded environment, a call to MPI\_WAIT should block only the calling thread, allowing the thread scheduler to schedule another thread for execution. (End of advice to implementors.)

communication request (handle)

```
MPI_TEST(request, flag, status)
            request
```

Section 15.2)

```
OUT
                                      true if operation completed (logical)
           flag
  OUT
           status
                                      status object (Status)
int MPI_Test(MPI_Request *request, int *flag, MPI_Status *status)
MPI_TEST(REQUEST, FLAG, STATUS, IERROR)
    LOGICAL FLAG
    INTEGER REQUEST, STATUS(MPI_STATUS_SIZE), IERROR
{bool MPI::Request::Test(MPI::Status& status) (binding deprecated, see
```

{bool MPI::Request::Test() (binding deprecated, see Section 15.2) }

A call to MPI\_TEST returns flag = true if the operation identified by request is complete. In such a case, the status object is set to contain information on the completed operation; if the communication object was created by a nonblocking send or receive, then it is deallocated and the request handle is set to MPI\_REQUEST\_NULL. The call returns flag = false, otherwise. In this case, the value of the status object is undefined. MPI\_TEST is a local operation.

The return status object for a receive operation carries information that can be accessed as described in Section 3.2.5. The status object for a send operation carries information that can be accessed by a call to MPI\_TEST\_CANCELLED (see Section 3.8).

One is allowed to call MPI\_TEST with a null or inactive request argument. In such a case the operation returns with flag = true and empty status.

The functions MPI\_WAIT and MPI\_TEST can be used to complete both sends and receives.

Advice to users. The use of the nonblocking MPI\_TEST call allows the user to schedule alternative activities within a single thread of execution. An event-driven thread scheduler can be emulated with periodic calls to MPI\_TEST. (End of advice to users.)

**Example 3.12** Simple usage of nonblocking operations and MPI\_WAIT.

```
CALL MPI_COMM_RANK(comm, rank, ierr)
IF (rank.EQ.0) THEN
    CALL MPI_ISEND(a(1), 10, MPI_REAL, 1, tag, comm, request, ierr)
    **** do some computation to mask latency ****
    CALL MPI_WAIT(request, status, ierr)
ELSE IF (rank.EQ.1) THEN
    CALL MPI_IRECV(a(1), 15, MPI_REAL, 0, tag, comm, request, ierr)
    **** do some computation to mask latency ****
    CALL MPI_WAIT(request, status, ierr)
END IF
```

A request object can be deallocated without waiting for the associated communication to complete, by using the following operation.

Mark the request object for deallocation and set request to MPI\_REQUEST\_NULL. An ongoing communication that is associated with the request will be allowed to complete. The request will be deallocated only after its completion.

Rationale. The MPI\_REQUEST\_FREE mechanism is provided for reasons of performance and convenience on the sending side. (End of rationale.)

Advice to users. Once a request is freed by a call to MPI\_REQUEST\_FREE, it is not possible to check for the successful completion of the associated communication with calls to MPI\_WAIT or MPI\_TEST. Also, if an error occurs subsequently during the communication, an error code cannot be returned to the user — such an error must be treated as fatal. An active receive request should never be freed as the receiver will have no way to verify that the receive has completed and the receive buffer can be reused. (End of advice to users.)

```
2
3
     CALL MPI_COMM_RANK(MPI_COMM_WORLD, rank, ierr)
4
     IF (rank.EQ.0) THEN
         D0 i=1, n
5
           CALL MPI_ISEND(outval, 1, MPI_REAL, 1, 0, MPI_COMM_WORLD, req, ierr)
6
           CALL MPI_REQUEST_FREE(req, ierr)
7
           CALL MPI_IRECV(inval, 1, MPI_REAL, 1, 0, MPI_COMM_WORLD, req, ierr)
           CALL MPI_WAIT(req, status, ierr)
9
         END DO
10
11
     ELSE IF (rank.EQ.1) THEN
         CALL MPI_IRECV(inval, 1, MPI_REAL, 0, 0, MPI_COMM_WORLD, req, ierr)
12
         CALL MPI_WAIT(req, status, ierr)
13
14
         DO I=1, n-1
            CALL MPI_ISEND(outval, 1, MPI_REAL, 0, 0, MPI_COMM_WORLD, req, ierr)
15
            CALL MPI_REQUEST_FREE(req, ierr)
16
            CALL MPI_IRECV(inval, 1, MPI_REAL, 0, 0, MPI_COMM_WORLD, req, ierr)
17
            CALL MPI_WAIT(req, status, ierr)
18
19
         END DO
         CALL MPI_ISEND(outval, 1, MPI_REAL, 0, 0, MPI_COMM_WORLD, req, ierr)
20
         CALL MPI_WAIT(req, status, ierr)
21
     END IF
22
```

## 3.7.4 Semantics of Nonblocking Communications

Example 3.13 An example using MPI\_REQUEST\_FREE.

The semantics of nonblocking communication is defined by suitably extending the definitions in Section 3.5.

Order Nonblocking communication operations are ordered according to the execution order of the calls that initiate the communication. The non-overtaking requirement of Section 3.5 is extended to nonblocking communication, with this definition of order being used.

**Example 3.14** Message ordering for nonblocking operations.

```
CALL MPI_COMM_RANK(comm, rank, ierr)

IF (RANK.EQ.0) THEN

CALL MPI_ISEND(a, 1, MPI_REAL, 1, 0, comm, r1, ierr)

CALL MPI_ISEND(b, 1, MPI_REAL, 1, 0, comm, r2, ierr)

ELSE IF (rank.EQ.1) THEN

CALL MPI_IRECV(a, 1, MPI_REAL, 0, MPI_ANY_TAG, comm, r1, ierr)

CALL MPI_IRECV(b, 1, MPI_REAL, 0, 0, comm, r2, ierr)

END IF

CALL MPI_WAIT(r1, status, ierr)

CALL MPI_WAIT(r2, status, ierr)
```

The first send of process zero will match the first receive of process one, even if both messages are sent before process one executes either receive.

Progress A call to MPI\_WAIT that completes a receive will eventually terminate and return if a matching send has been started, unless the send is satisfied by another receive. In particular, if the matching send is nonblocking, then the receive should complete even if no call is executed by the sender to complete the send. Similarly, a call to MPI\_WAIT that completes a send will eventually return if a matching receive has been started, unless the receive is satisfied by another send, and even if no call is executed to complete the receive.

Example 3.15 An illustration of progress semantics.

```
CALL MPI_COMM_RANK(comm, rank, ierr)

IF (RANK.EQ.O) THEN

CALL MPI_SSEND(a, 1, MPI_REAL, 1, 0, comm, ierr)

CALL MPI_SEND(b, 1, MPI_REAL, 1, 1, comm, ierr)

ELSE IF (rank.EQ.1) THEN

CALL MPI_IRECV(a, 1, MPI_REAL, 0, 0, comm, r, ierr)

CALL MPI_RECV(b, 1, MPI_REAL, 0, 1, comm, status, ierr)

CALL MPI_WAIT(r, status, ierr)

END IF
```

This code should not deadlock in a correct MPI implementation. The first synchronous send of process zero must complete after process one posts the matching (nonblocking) receive even if process one has not yet reached the completing wait call. Thus, process zero will continue and execute the second send, allowing process one to complete execution.

If an MPI\_TEST that completes a receive is repeatedly called with the same arguments, and a matching send has been started, then the call will eventually return flag = true, unless the send is satisfied by another receive. If an MPI\_TEST that completes a send is repeatedly called with the same arguments, and a matching receive has been started, then the call will eventually return flag = true, unless the receive is satisfied by another send.

#### 3.7.5 Multiple Completions

It is convenient to be able to wait for the completion of any, some, or all the operations in a list, rather than having to wait for a specific message. A call to MPI\_WAITANY or MPI\_TESTANY can be used to wait for the completion of one out of several operations. A call to MPI\_WAITALL or MPI\_TESTALL can be used to wait for all pending operations in a list. A call to MPI\_WAITSOME or MPI\_TESTSOME can be used to complete all enabled operations in a list.

#### MPI\_WAITANY (count, array\_of\_requests, index, status)

```
    IN count list length (non-negative integer)
    INOUT array_of_requests array of requests (array of handles)
    OUT index index of handle for operation that completed (integer)
    OUT status status object (Status)
```

13

14

15

16

17

18

19

20

21

22

23

242526

27

```
1
    MPI_WAITANY(COUNT, ARRAY_OF_REQUESTS, INDEX, STATUS, IERROR)
2
         INTEGER COUNT, ARRAY_OF_REQUESTS(*), INDEX, STATUS(MPI_STATUS_SIZE),
3
         IERROR
4
     {static int MPI::Request::Waitany(int count,
5
                   MPI::Request array_of_requests[], MPI::Status& status) (binding
6
                   deprecated, see Section 15.2) }
7
8
     {static int MPI::Request::Waitany(int count,
9
                   MPI::Request array_of_requests[]) (binding deprecated, see
10
                   Section 15.2) }
11
```

Blocks until one of the operations associated with the active requests in the array has completed. If more then one operation is enabled and can terminate, one is arbitrarily chosen. Returns in index the index of that request in the array and returns in status the status of the completing communication. (The array is indexed from zero in C, and from one in Fortran.) If the request was allocated by a nonblocking communication operation, then it is deallocated and the request handle is set to MPI\_REQUEST\_NULL.

The array\_of\_requests list may contain null or inactive handles. If the list contains no active handles (list has length zero or all entries are null or inactive), then the call returns immediately with index = MPI\_UNDEFINED, and a empty status.

The execution of MPI\_WAITANY(count, array\_of\_requests, index, status) has the same effect as the execution of MPI\_WAIT(&array\_of\_requests[i], status), where i is the value returned by index (unless the value of index is MPI\_UNDEFINED). MPI\_WAITANY with an array containing one active entry is equivalent to MPI\_WAIT.

### MPI\_TESTANY(count, array\_of\_requests, index, flag, status)

```
IN
                                             list length (non-negative integer)
                 count
28
       INOUT
                 array_of_requests
29
                                             array of requests (array of handles)
30
       OUT
                 index
                                             index of operation that completed, or
31
                                             MPI_UNDEFINED if none completed (integer)
32
       OUT
                                             true if one of the operations is complete (logical)
                 flag
33
34
       OUT
                 status
                                             status object (Status)
35
36
     int MPI_Testany(int count, MPI_Request *array_of_requests, int *index,
37
                     int *flag, MPI_Status *status)
38
     MPI_TESTANY(COUNT, ARRAY_OF_REQUESTS, INDEX, FLAG, STATUS, IERROR)
39
          LOGICAL FLAG
40
          INTEGER COUNT, ARRAY_OF_REQUESTS(*), INDEX, STATUS(MPI_STATUS_SIZE),
41
          IERROR
42
43
     {static bool MPI::Request::Testany(int count,
44
                    MPI::Request array_of_requests[], int& index,
45
                    MPI::Status& status) (binding deprecated, see Section 15.2) }
46
     {static bool MPI::Request::Testany(int count,
47
                    MPI::Request array_of_requests[], int& index) (binding
48
```

9

10

11

12

13

14

15

16

17

18 19 20

21

22

23 24

25 26

27

28

29

30

31

33

34

35

36 37

38

39

42

43

44

45

46

47 48

```
deprecated, see Section 15.2) }
```

Tests for completion of either one or none of the operations associated with active handles. In the former case, it returns flag = true, returns in index the index of this request in the array, and returns in status the status of that operation; if the request was allocated by a nonblocking communication call then the request is deallocated and the handle is set to MPI\_REQUEST\_NULL. (The array is indexed from zero in C, and from one in Fortran.) In the latter case (no operation completed), it returns flag = false, returns a value of MPI\_UNDEFINED in index and status is undefined.

The array may contain null or inactive handles. If the array contains no active handles then the call returns immediately with flag = true,  $index = MPI_UNDEFINED$ , and an empty status.

If the array of requests contains active handles then the execution of MPI\_TESTANY(count, array\_of\_requests, index, status) has the same effect as the execution of MPI\_TEST( &array\_of\_requests[i], flag, status), for i=0, 1,..., count-1, in some arbitrary order, until one call returns flag = true, or all fail. In the former case, index is set to the last value of i, and in the latter case, it is set to MPI\_UNDEFINED. MPI\_TESTANY with an array containing one active entry is equivalent to MPI\_TEST.

```
MPI_WAITALL( count, array_of_requests, array_of_statuses)
  IN
           count
                                      lists length (non-negative integer)
  INOUT
           array_of_requests
                                      array of requests (array of handles)
  OUT
           array_of_statuses
                                      array of status objects (array of Status)
int MPI_Waitall(int count, MPI_Request *array_of_requests,
              MPI_Status *array_of_statuses)
MPI_WAITALL(COUNT, ARRAY_OF_REQUESTS, ARRAY_OF_STATUSES, IERROR)
    INTEGER COUNT, ARRAY_OF_REQUESTS(*)
    INTEGER ARRAY_OF_STATUSES(MPI_STATUS_SIZE,*), IERROR
{static void MPI::Request::Waitall(int count,
              MPI::Request array_of_requests[],
              MPI::Status array_of_statuses[]) (binding deprecated, see
              Section 15.2) }
{static void MPI::Request::Waitall(int count,
              MPI::Request array_of_requests[]) (binding deprecated, see
               Section 15.2)
```

Blocks until all communication operations associated with active handles in the list complete, and return the status of all these operations (this includes the case where no handle in the list is active). Both arrays have the same number of valid entries. The i-th entry in array\_of\_statuses is set to the return status of the i-th operation. Requests that were created by nonblocking communication operations are deallocated and the corresponding handles in the array are set to MPI\_REQUEST\_NULL. The list may contain null or inactive handles. The call sets to empty the status of each such entry.

2

3

4

5

6

7

8

9

10

11

12

The error-free execution of MPI\_WAITALL(count, array\_of\_requests, array\_of\_statuses) has the same effect as the execution of

MPI\_WAIT(&array\_of\_request[i], &array\_of\_statuses[i]), for i=0,..., count-1, in some arbitrary order. MPI\_WAITALL with an array of length one is equivalent to MPI\_WAIT.

When one or more of the communications completed by a call to MPI\_WAITALL fail, it is desireable to return specific information on each communication. The function MPI\_WAITALL will return in such case the error code MPI\_ERR\_IN\_STATUS and will set the error field of each status to a specific error code. This code will be MPI\_SUCCESS, if the specific communication completed; it will be another specific error code, if it failed; or it can be MPI\_ERR\_PENDING if it has neither failed nor completed. The function MPI\_WAITALL will return MPI\_SUCCESS if no request had an error, or will return another error code if it failed for other reasons (such as invalid arguments). In such cases, it will not update the error fields of the statuses.

13 14 15

16

Rationale. This design streamlines error handling in the application. The application code need only test the (single) function result to determine if an error has occurred. It needs to check each individual status only when an error occurred. (*End of rationale*.)

17 18 19

20

43

 $\frac{44}{45}$ 

46

47

48

```
MPI_TESTALL(count, array_of_requests, flag, array_of_statuses)
21
       IN
                 count
                                             lists length (non-negative integer)
22
23
       INOUT
                 array_of_requests
                                             array of requests (array of handles)
24
       OUT
                 flag
                                             (logical)
25
       OUT
                 array_of_statuses
                                             array of status objects (array of Status)
26
27
     int MPI_Testall(int count, MPI_Request *array_of_requests, int *flag,
28
                    MPI_Status *array_of_statuses)
29
30
     MPI_TESTALL(COUNT, ARRAY_OF_REQUESTS, FLAG, ARRAY_OF_STATUSES, IERROR)
31
          LOGICAL FLAG
32
          INTEGER COUNT, ARRAY_OF_REQUESTS(*),
33
          ARRAY_OF_STATUSES(MPI_STATUS_SIZE,*), IERROR
34
35
     {static bool MPI::Request::Testall(int count,
36
                    MPI::Request array_of_requests[],
37
                    MPI::Status array_of_statuses[]) (binding deprecated, see
38
                     Section 15.2) }
39
     {static bool MPI::Request::Testall(int count,
40
                    MPI::Request array_of_requests[]) (binding deprecated, see
41
                     Section 15.2) }
42
```

Returns flag = true if all communications associated with active handles in the array have completed (this includes the case where no handle in the list is active). In this case, each status entry that corresponds to an active handle request is set to the status of the corresponding communication; if the request was allocated by a nonblocking communication call then it is deallocated, and the handle is set to MPI\_REQUEST\_NULL. Each status entry that corresponds to a null or inactive handle is set to empty.

5

9

11

12

13

14

15

16

17 18

19

20

21 22

23

24

26

27

28

29

30 31

32

33

34

35

36

37

38

39

42

43

44

45

46

47

Otherwise, flag = false is returned, no request is modified and the values of the status entries are undefined. This is a local operation.

Errors that occurred during the execution of  $\mathsf{MPI\_TESTALL}$  are handled as errors in  $\mathsf{MPI\_WAITALL}$ .

MPI\_WAITSOME(incount, array\_of\_requests, outcount, array\_of\_indices, array\_of\_statuses)

```
IN
           incount
                                          length of array_of_requests (non-negative integer)
INOUT
           array_of_requests
                                          array of requests (array of handles)
OUT
          outcount
                                          number of completed requests (integer)
OUT
          array_of_indices
                                          array of indices of operations that completed (array of
                                          integers)
OUT
          array_of_statuses
                                          array of status objects for operations that completed
                                          (array of Status)
```

```
MPI_WAITSOME(INCOUNT, ARRAY_OF_REQUESTS, OUTCOUNT, ARRAY_OF_INDICES, ARRAY_OF_STATUSES, IERROR)
```

INTEGER INCOUNT, ARRAY\_OF\_REQUESTS(\*), OUTCOUNT, ARRAY\_OF\_INDICES(\*), ARRAY\_OF\_STATUSES(MPI\_STATUS\_SIZE,\*), IERROR

Waits until at least one of the operations associated with active handles in the list have completed. Returns in outcount the number of requests from the list array\_of\_requests that have completed. Returns in the first outcount locations of the array array\_of\_indices the indices of these operations (index within the array array\_of\_requests; the array is indexed from zero in C and from one in Fortran). Returns in the first outcount locations of the array array\_of\_status the status for these completed operations. If a request that completed was allocated by a nonblocking communication call, then it is deallocated, and the associated handle is set to MPI\_REQUEST\_NULL.

If the list contains no active handles, then the call returns immediately with outcount = MPI\_UNDEFINED.

When one or more of the communications completed by MPI\_WAITSOME fails, then it is desirable to return specific information on each communication. The arguments outcount, array\_of\_indices and array\_of\_statuses will be adjusted to indicate completion of all communications that have succeeded or failed. The call will return the error code

```
MPI_ERR_IN_STATUS and the error field of each status returned will be set to indicate
success or to indicate the specific error that occurred. The call will return MPI_SUCCESS
if no request resulted in an error, and will return another error code if it failed for other
reasons (such as invalid arguments). In such cases, it will not update the error fields of the
statuses.
```

2

3

4

5

6 7

8 9

32

33

34

35

36

37

38

39

40

41

42

43

44

45

46 47 = MPI\_UNDEFINED.

MPI\_TESTSOME(incount, array\_of\_requests, outcount, array\_of\_indices, array\_of\_statuses)

```
10
       IN
                 incount
                                              length of array_of_requests (non-negative integer)
11
                 array_of_requests
       INOUT
                                             array of requests (array of handles)
12
       OUT
                 outcount
                                             number of completed requests (integer)
13
       OUT
                 array_of_indices
                                             array of indices of operations that completed (array of
14
15
                                             integers)
16
                 array_of_statuses
       OUT
                                             array of status objects for operations that completed
17
                                              (array of Status)
18
19
     int MPI_Testsome(int incount, MPI_Request *array_of_requests,
20
                     int *outcount, int *array_of_indices,
21
                     MPI_Status *array_of_statuses)
22
     MPI_TESTSOME(INCOUNT, ARRAY_OF_REQUESTS, OUTCOUNT, ARRAY_OF_INDICES,
23
                     ARRAY_OF_STATUSES, IERROR)
24
          INTEGER INCOUNT, ARRAY_OF_REQUESTS(*), OUTCOUNT, ARRAY_OF_INDICES(*),
25
26
          ARRAY_OF_STATUSES(MPI_STATUS_SIZE,*), IERROR
27
     {static int MPI::Request::Testsome(int incount,
28
                     MPI::Request array_of_requests[], int array_of_indices[],
29
                     MPI::Status array_of_statuses[]) (binding deprecated, see
30
                     Section 15.2) }
31
```

(binding deprecated, see Section 15.2) } Behaves like MPI\_WAITSOME, except that it returns immediately. If no operation has completed it returns outcount = 0. If there is no active handle in the list it returns outcount

MPI::Request array\_of\_requests[], int array\_of\_indices[])

{static int MPI::Request::Testsome(int incount,

MPI\_TESTSOME is a local operation, which returns immediately, whereas MPI\_WAITSOME will block until a communication completes, if it was passed a list that contains at least one active handle. Both calls fulfill a fairness requirement: If a request for a receive repeatedly appears in a list of requests passed to MPI\_WAITSOME or MPI\_TESTSOME, and a matching send has been posted, then the receive will eventually succeed, unless the send is satisfied by another receive; and similarly for send requests.

Errors that occur during the execution of MPI\_TESTSOME are handled as for MPI\_WAITSOME.

Advice to users. The use of MPI\_TESTSOME is likely to be more efficient than the use of MPI\_TESTANY. The former returns information on all completed communications,

12

with the latter, a new call is required for each communication that completes.

A server with multiple clients can use MPI\_WAITSOME so as not to starve any client. Clients send messages to the server with service requests. The server calls MPI\_WAITSOME with one receive request for each client, and then handles all receives that completed. If a call to MPI\_WAITANY is used instead, then one client could starve while requests from another client always sneak in first. (*End of advice to users*.)

Advice to implementors. MPI\_TESTSOME should complete as many pending communications as possible. (End of advice to implementors.)

**Example 3.16** Client-server code (starvation can occur).

END DO

```
13
CALL MPI_COMM_SIZE(comm, size, ierr)
                                                                                    14
CALL MPI_COMM_RANK(comm, rank, ierr)
                                                                                     15
IF(rank .GT. 0) THEN
                              ! client code
                                                                                     16
    DO WHILE(.TRUE.)
       CALL MPI_ISEND(a, n, MPI_REAL, 0, tag, comm, request, ierr)
                                                                                    18
       CALL MPI_WAIT(request, status, ierr)
                                                                                     19
    END DO
                                                                                    20
ELSE
              ! rank=0 -- server code
                                                                                    21
       DO i=1, size-1
                                                                                    22
          CALL MPI_IRECV(a(1,i), n, MPI_REAL, i, tag,
                                                                                    23
                    comm, request_list(i), ierr)
                                                                                     24
       END DO
                                                                                    25
       DO WHILE(.TRUE.)
                                                                                     26
          CALL MPI_WAITANY(size-1, request_list, index, status, ierr)
                                                                                    27
          CALL DO_SERVICE(a(1,index)) ! handle one message
                                                                                    28
          CALL MPI_IRECV(a(1, index), n, MPI_REAL, index, tag,
                                                                                    29
                     comm, request_list(index), ierr)
                                                                                    30
       END DO
                                                                                     31
END IF
                                                                                     33
                                                                                    34
Example 3.17 Same code, using MPI_WAITSOME.
                                                                                    35
                                                                                    36
                                                                                    37
CALL MPI_COMM_SIZE(comm, size, ierr)
                                                                                    38
CALL MPI_COMM_RANK(comm, rank, ierr)
                                                                                    39
IF(rank .GT. 0) THEN
                              ! client code
    DO WHILE(.TRUE.)
                                                                                    41
       CALL MPI_ISEND(a, n, MPI_REAL, 0, tag, comm, request, ierr)
                                                                                    42
       CALL MPI_WAIT(request, status, ierr)
    END DO
                                                                                     43
                                                                                     44
ELSE
              ! rank=0 -- server code
                                                                                     45
    DO i=1, size-1
       CALL MPI_IRECV(a(1,i), n, MPI_REAL, i, tag,
                                                                                     46
                                                                                     47
                       comm, request_list(i), ierr)
```

12

13

14

15

16

17 18 19

20

21 22

23

24 25

26

27 28

29

30

31

32

33 34

35

36

37

38

39

40

41 42 43

44 45

46

47

48

```
DO WHILE(.TRUE.)
2
            CALL MPI_WAITSOME(size, request_list, numdone,
3
                              indices, statuses, ierr)
            DO i=1, numdone
5
               CALL DO_SERVICE(a(1, indices(i)))
6
               CALL MPI_IRECV(a(1, indices(i)), n, MPI_REAL, 0, tag,
7
                             comm, request_list(indices(i)), ierr)
            END DO
9
         END DO
10
     END IF
11
```

#### Non-destructive Test of status 3.7.6

This call is useful for accessing the information associated with a request, without freeing the request (in case the user is expected to access it later). It allows one to layer libraries more conveniently, since multiple layers of software may access the same completed request and extract from it the status information.

```
MPI_REQUEST_GET_STATUS( request, flag, status )
```

```
IN
                                          request (handle)
           request
OUT
                                          boolean flag, same as from MPI_TEST (logical)
          flag
OUT
          status
                                          MPI_STATUS object if flag is true (Status)
```

```
int MPI_Request_get_status(MPI_Request request, int *flag,
             MPI_Status *status)
```

```
MPI_REQUEST_GET_STATUS( REQUEST, FLAG, STATUS, IERROR)
    INTEGER REQUEST, STATUS(MPI_STATUS_SIZE), IERROR
    LOGICAL FLAG
```

```
{bool MPI::Request::Get_status(MPI::Status& status) const (binding deprecated,
              see Section 15.2) }
```

```
{bool MPI::Request::Get_status() const (binding deprecated, see Section 15.2)}
```

Sets flag=true if the operation is complete, and, if so, returns in status the request status. However, unlike test or wait, it does not deallocate or inactivate the request; a subsequent call to test, wait or free should be executed with that request. It sets flag=false if the operation is not complete.

One is allowed to call MPI\_REQUEST\_GET\_STATUS with a null or inactive request argument. In such a case the operation returns with flag=true and empty status.

#### Probe and Cancel 3.8

The MPI\_PROBE and MPI\_IPROBE operations allow incoming messages to be checked for, without actually receiving them. The user can then decide how to receive them, based on the information returned by the probe (basically, the information returned by status). In

11

12

13

14

15 16

18 19

20

21

22

23

24 25

26

27

28

29

31

33

34

35

36

37

38

39

41

42

43

44

45

46

47 48

particular, the user may allocate memory for the receive buffer, according to the length of the probed message.

The MPI\_CANCEL operation allows pending communications to be canceled. This is required for cleanup. Posting a send or a receive ties up user resources (send or receive buffers), and a cancel may be needed to free these resources gracefully.

### MPI\_IPROBE(source, tag, comm, flag, status)

```
IN
                                        rank of source or MPI_ANY_SOURCE (integer)
           source
 IN
                                        message tag or MPI_ANY_TAG (integer)
           tag
 IN
           comm
                                        communicator (handle)
 OUT
           flag
                                        (logical)
 OUT
           status
                                        status object (Status)
int MPI_Iprobe(int source, int tag, MPI_Comm comm, int *flag,
```

MPI\_Status \*status)

```
MPI_IPROBE(SOURCE, TAG, COMM, FLAG, STATUS, IERROR)
    LOGICAL FLAG
    INTEGER SOURCE, TAG, COMM, STATUS(MPI_STATUS_SIZE), IERROR
```

```
{bool MPI::Comm::Iprobe(int source, int tag, MPI::Status& status) const
              (binding deprecated, see Section 15.2) }
```

```
{bool MPI::Comm::Iprobe(int source, int tag) const (binding deprecated, see
              Section 15.2) }
```

MPI\_IPROBE(source, tag, comm, flag, status) returns flag = true if there is a message that can be received and that matches the pattern specified by the arguments source, tag, and comm. The call matches the same message that would have been received by a call to MPI\_RECV(..., source, tag, comm, status) executed at the same point in the program, and returns in status the same value that would have been returned by MPI\_RECV(). Otherwise, the call returns flag = false, and leaves status undefined.

If MPI\_IPROBE returns flag = true, then the content of the status object can be subsequently accessed as described in Section 3.2.5 to find the source, tag and length of the probed message.

A subsequent receive executed with the same communicator, and the source and tag returned in status by MPI\_IPROBE will receive the message that was matched by the probe, if no other intervening receive occurs after the probe, and the send is not successfully cancelled before the receive. If the receiving process is multi-threaded, it is the user's responsibility to ensure that the last condition holds.

The source argument of MPI\_PROBE can be MPI\_ANY\_SOURCE, and the tag argument can be MPI\_ANY\_TAG, so that one can probe for messages from an arbitrary source and/or with an arbitrary tag. However, a specific communication context must be provided with the comm argument.

It is not necessary to receive a message immediately after it has been probed for, and the same message may be probed for several times before it is received.

19

20

21

22

23

24

25

26 27

28 29

30

31

33

34

35

36

37

38

39

40

41

42

43

44

45 46

47 48

```
1
     MPI_PROBE(source, tag, comm, status)
2
       IN
                                            rank of source or MPI_ANY_SOURCE (integer)
                 source
3
       IN
                                            message tag or MPI_ANY_TAG (integer)
                tag
4
5
       IN
                 comm
                                            communicator (handle)
6
       OUT
                status
                                            status object (Status)
7
8
     int MPI_Probe(int source, int tag, MPI_Comm comm, MPI_Status *status)
9
10
     MPI_PROBE(SOURCE, TAG, COMM, STATUS, IERROR)
11
         INTEGER SOURCE, TAG, COMM, STATUS(MPI_STATUS_SIZE), IERROR
12
     {void MPI::Comm::Probe(int source, int tag, MPI::Status& status) const
13
                    (binding deprecated, see Section 15.2) }
14
15
     {void MPI::Comm::Probe(int source, int tag) const (binding deprecated, see
16
                    Section 15.2) }
17
```

MPI\_PROBE behaves like MPI\_IPROBE except that it is a blocking call that returns only after a matching message has been found.

The MPI implementation of MPI\_PROBE and MPI\_IPROBE needs to guarantee progress: if a call to MPI\_PROBE has been issued by a process, and a send that matches the probe has been initiated by some process, then the call to MPI\_PROBE will return, unless the message is received by another concurrent receive operation (that is executed by another thread at the probing process). Similarly, if a process busy waits with MPI\_IPROBE and a matching message has been issued, then the call to MPI\_IPROBE will eventually return flag = true unless the message is received by another concurrent receive operation.

**Example 3.18** Use blocking probe to wait for an incoming message.

```
CALL MPI_COMM_RANK(comm, rank, ierr)
       IF (rank.EQ.0) THEN
           CALL MPI_SEND(i, 1, MPI_INTEGER, 2, 0, comm, ierr)
       ELSE IF (rank.EQ.1) THEN
           CALL MPI_SEND(x, 1, MPI_REAL, 2, 0, comm, ierr)
       ELSE IF (rank.EQ.2) THEN
           DO i=1, 2
              CALL MPI_PROBE(MPI_ANY_SOURCE, 0,
                             comm, status, ierr)
              IF (status(MPI_SOURCE) .EQ. 0) THEN
100
                  CALL MPI_RECV(i, 1, MPI_INTEGER, 0, 0, comm, status, ierr)
              ELSE
200
                  CALL MPI_RECV(x, 1, MPI_REAL, 1, 0, comm, status, ierr)
              END IF
           END DO
       END IF
```

Each message is received with the right type.

**Example 3.19** A similar program to the previous example, but now it has a problem.

11

12

13 14

15

16

17

18

19

20

21

22

23 24

26

27

28

29

30

31

34

35

36

37 38 39

```
CALL MPI_COMM_RANK(comm, rank, ierr)
       IF (rank.EQ.0) THEN
            CALL MPI_SEND(i, 1, MPI_INTEGER, 2, 0, comm, ierr)
       ELSE IF (rank.EQ.1) THEN
            CALL MPI_SEND(x, 1, MPI_REAL, 2, 0, comm, ierr)
       ELSE IF (rank.EQ.2) THEN
           DO i=1, 2
              CALL MPI_PROBE(MPI_ANY_SOURCE, 0,
                              comm, status, ierr)
              IF (status(MPI_SOURCE) .EQ. 0) THEN
                   CALL MPI_RECV(i, 1, MPI_INTEGER, MPI_ANY_SOURCE,
100
                                 0, comm, status, ierr)
              ELSE
200
                   CALL MPI_RECV(x, 1, MPI_REAL, MPI_ANY_SOURCE,
                                 0, comm, status, ierr)
              END IF
           END DO
       END IF
```

We slightly modified Example 3.18, using MPI\_ANY\_SOURCE as the source argument in the two receive calls in statements labeled 100 and 200. The program is now incorrect: the receive operation may receive a message that is distinct from the message probed by the preceding call to MPI\_PROBE.

Advice to implementors. A call to MPI\_PROBE(source, tag, comm, status) will match the message that would have been received by a call to MPI\_RECV(..., source, tag, comm, status) executed at the same point. Suppose that this message has source s, tag t and communicator c. If the tag argument in the probe call has value MPI\_ANY\_TAG then the message probed will be the earliest pending message from source s with communicator c and any tag; in any case, the message probed will be the earliest pending message from source s with tag t and communicator c (this is the message that would have been received, so as to preserve message order). This message continues as the earliest pending message from source s with tag t and communicator c, until it is received. A receive operation subsequent to the probe that uses the same communicator as the probe and uses the tag and source values returned by the probe, must receive this message, unless it has already been received by another receive operation. (End of advice to implementors.)

```
MPI_CANCEL(request)

IN request communication request (handle)

int MPI_Cancel(MPI_Request *request)

MPI_CANCEL(REQUEST, IERROR)

INTEGER REQUEST, IERROR

{void MPI::Request::Cancel() const (binding deprecated, see Section 15.2) }
```

A call to MPI\_CANCEL marks for cancellation a pending, nonblocking communication operation (send or receive). The cancel call is local. It returns immediately, possibly before the communication is actually canceled. It is still necessary to complete a communication that has been marked for cancellation, using a call to MPI\_REQUEST\_FREE, MPI\_WAIT or MPI\_TEST (or any of the derived operations).

If a communication is marked for cancellation, then a MPI\_WAIT call for that communication is guaranteed to return, irrespective of the activities of other processes (i.e., MPI\_WAIT behaves as a local function); similarly if MPI\_TEST is repeatedly called in a busy wait loop for a canceled communication, then MPI\_TEST will eventually be successful.

MPI\_CANCEL can be used to cancel a communication that uses a persistent request (see Section 3.9), in the same way it is used for nonpersistent requests. A successful cancellation cancels the active communication, but not the request itself. After the call to MPI\_CANCEL and the subsequent call to MPI\_WAIT or MPI\_TEST, the request becomes inactive and can be activated for a new communication.

The successful cancellation of a buffered send frees the buffer space occupied by the pending message.

Either the cancellation succeeds, or the communication succeeds, but not both. If a send is marked for cancellation, then it must be the case that either the send completes normally, in which case the message sent was received at the destination process, or that the send is successfully canceled, in which case no part of the message was received at the destination. Then, any matching receive has to be satisfied by another send. If a receive is marked for cancellation, then it must be the case that either the receive completes normally, or that the receive is successfully canceled, in which case no part of the receive buffer is altered. Then, any matching send has to be satisfied by another receive.

If the operation has been canceled, then information to that effect will be returned in the status argument of the operation that completes the communication.

Rationale. Although the IN request handle parameter should not need to be passed by reference, the C binding has listed the argument type as MPI\_Request\* since MPI-1.0. This function signature therefore cannot be changed without breaking existing MPI applications. (End of rationale.)

```
MPI_TEST_CANCELLED(status, flag)
```

```
IN status status object (Status)
OUT flag (logical)

int MPI_Test_cancelled(MPI_Status *status, int *flag)

MPI_TEST_CANCELLED(STATUS, FLAG, IERROR)
    LOGICAL FLAG
    INTEGER STATUS(MPI_STATUS_SIZE), IERROR

{bool MPI::Status::Is_cancelled() const (binding deprecated, see Section 15.2) }
```

Returns flag = true if the communication associated with the status object was canceled successfully. In such a case, all other fields of status (such as count or tag) are undefined.

Returns flag = false, otherwise. If a receive operation might be canceled then one should call MPI\_TEST\_CANCELLED first, to check whether the operation was canceled, before checking on the other fields of the return status.

Advice to users. Cancel can be an expensive operation that should be used only exceptionally. (End of advice to users.)

Advice to implementors. If a send operation uses an "eager" protocol (data is transferred to the receiver before a matching receive is posted), then the cancellation of this send may require communication with the intended receiver in order to free allocated buffers. On some systems this may require an interrupt to the intended receiver. Note that, while communication may be needed to implement MPI\_CANCEL, this is still a local operation, since its completion does not depend on the code executed by other processes. If processing is required on another process,

this should be transparent to the application (hence the need for an interrupt and an

# 3.9 Persistent Communication Requests

interrupt handler). (End of advice to implementors.)

Often a communication with the same argument list is repeatedly executed within the inner loop of a parallel computation. In such a situation, it may be possible to optimize the communication by binding the list of communication arguments to a **persistent** communication request once and, then, repeatedly using the request to initiate and complete messages. The persistent request thus created can be thought of as a communication port or a "half-channel." It does not provide the full functionality of a conventional channel, since there is no binding of the send port to the receive port. This construct allows reduction of the overhead for communication between the process and communication controller, but not of the overhead for communication between one communication controller and another. It is not necessary that messages sent with a persistent request be received by a receive operation using a persistent request, or vice versa.

A persistent communication request is created using one of the five following calls. These calls involve no communication.

#### MPI\_SEND\_INIT(buf, count, datatype, dest, tag, comm, request)

IN	buf	initial address of send buffer (choice)
IN	count	number of elements sent (non-negative integer)
IN	datatype	type of each element (handle)
IN	dest	rank of destination (integer)
IN	tag	message tag (integer)
IN	comm	communicator (handle)
OUT	request	communication request (handle)

```
1
     MPI_SEND_INIT(BUF, COUNT, DATATYPE, DEST, TAG, COMM, REQUEST, IERROR)
2
          <type> BUF(*)
3
          INTEGER REQUEST, COUNT, DATATYPE, DEST, TAG, COMM, REQUEST, IERROR
     {MPI::Prequest MPI::Comm::Send_init(const void* buf, int count, const
5
                     MPI::Datatype& datatype, int dest, int tag) const (binding
6
                     deprecated, see Section 15.2) }
8
          Creates a persistent communication request for a standard mode send operation, and
9
     binds to it all the arguments of a send operation.
10
11
     MPI_BSEND_INIT(buf, count, datatype, dest, tag, comm, request)
12
13
       IN
                 buf
                                              initial address of send buffer (choice)
14
       IN
                 count
                                              number of elements sent (non-negative integer)
15
       IN
                 datatype
                                              type of each element (handle)
16
17
       IN
                 dest
                                              rank of destination (integer)
18
       IN
                                              message tag (integer)
                 tag
19
       IN
                 comm
                                              communicator (handle)
20
21
       OUT
                                              communication request (handle)
                 request
22
23
     int MPI_Bsend_init(void* buf, int count, MPI_Datatype datatype, int dest,
24
                     int tag, MPI_Comm comm, MPI_Request *request)
25
     MPI_BSEND_INIT(BUF, COUNT, DATATYPE, DEST, TAG, COMM, REQUEST, IERROR)
26
          <type> BUF(*)
27
          INTEGER REQUEST, COUNT, DATATYPE, DEST, TAG, COMM, REQUEST, IERROR
28
29
     {MPI::Prequest MPI::Comm::Bsend_init(const void* buf, int count, const
30
                     MPI::Datatype& datatype, int dest, int tag) const (binding
31
                     deprecated, see Section 15.2) }
32
          Creates a persistent communication request for a buffered mode send.
33
34
35
     MPI_SSEND_INIT(buf, count, datatype, dest, tag, comm, request)
36
       IN
                 buf
37
                                              initial address of send buffer (choice)
38
       IN
                                              number of elements sent (non-negative integer)
                 count
39
       IN
                 datatype
                                              type of each element (handle)
40
       IN
                 dest
                                              rank of destination (integer)
41
42
       IN
                 tag
                                              message tag (integer)
43
       IN
                 comm
                                              communicator (handle)
44
       OUT
                 request
                                              communication request (handle)
45
46
47
     int MPI_Ssend_init(void* buf, int count, MPI_Datatype datatype, int dest,
                     int tag, MPI_Comm comm, MPI_Request *request)
```

MPI\_SSEND\_INIT(BUF, COUNT, DATATYPE, DEST, TAG, COMM, REQUEST, IERROR)
<type> BUF(\*)
INTEGER COUNT, DATATYPE, DEST, TAG, COMM, REQUEST, IERROR

{MPI::Prequest MPI::Comm::Ssend\_init(const void\* buf, int count, const MPI::Datatype& datatype, int dest, int tag) const (binding deprecated, see Section 15.2) }

Creates a persistent communication object for a synchronous mode send operation.

# MPI\_RSEND\_INIT(buf, count, datatype, dest, tag, comm, request)

IN	buf	initial address of send buffer (choice)
IN	count	number of elements sent (non-negative integer)
IN	datatype	type of each element (handle)
IN	dest	rank of destination (integer)
IN	tag	message tag (integer)
IN	comm	communicator (handle)
OUT	request	communication request (handle)

INTEGER COUNT, DATATYPE, DEST, TAG, COMM, REQUEST, IERROR

Creates a persistent communication object for a ready mode send operation.

#### MPI\_RECV\_INIT(buf, count, datatype, source, tag, comm, request)

OUT	buf	initial address of receive buffer (choice)
IN	count	number of elements received (non-negative integer)
IN	datatype	type of each element (handle)
IN	source	${\rm rank\ of\ source\ or\ MPI\_ANY\_SOURCE\ (integer)}$
IN	tag	message tag or $MPI\_ANY\_TAG$ (integer)
IN	comm	communicator (handle)
OUT	request	communication request (handle)

```
MPI_RECV_INIT(BUF, COUNT, DATATYPE, SOURCE, TAG, COMM, REQUEST, IERROR)

type> BUF(*)

INTEGER COUNT, DATATYPE, SOURCE, TAG, COMM, REQUEST, IERROR

MPI::Prequest MPI::Comm::Recv_init(void* buf, int count, const

MPI::Datatype& datatype, int source, int tag) const (binding deprecated, see Section 15.2) }
```

Creates a persistent communication request for a receive operation. The argument buf is marked as OUT because the user gives permission to write on the receive buffer by passing the argument to MPI\_RECV\_INIT.

A persistent communication request is inactive after it was created — no active communication is attached to the request.

A communication (send or receive) that uses a persistent request is initiated by the function MPI\_START.

The argument, request, is a handle returned by one of the previous five calls. The associated request should be inactive. The request becomes active once the call is made.

If the request is for a send with ready mode, then a matching receive should be posted before the call is made. The communication buffer should not be modified after the call, and until the operation completes.

The call is local, with similar semantics to the nonblocking communication operations described in Section 3.7. That is, a call to MPI\_START with a request created by MPI\_SEND\_INIT starts a communication in the same manner as a call to MPI\_ISEND; a call to MPI\_START with a request created by MPI\_BSEND\_INIT starts a communication in the same manner as a call to MPI\_IBSEND; and so on.

```
37
     MPI_STARTALL(count, array_of_requests)
38
39
       IN
                                             list length (non-negative integer)
                 count
40
       INOUT
                 array_of_requests
                                             array of requests (array of handle)
41
42
     int MPI_Startall(int count, MPI_Request *array_of_requests)
43
44
     MPI_STARTALL(COUNT, ARRAY_OF_REQUESTS, IERROR)
45
          INTEGER COUNT, ARRAY_OF_REQUESTS(*), IERROR
46
     {static void MPI::Prequest::Startall(int count,
47
                    MPI::Prequest array_of_requests[]) (binding deprecated, see
48
```

*Section 15.2)* }

Start all communications associated with requests in array\_of\_requests. A call to MPI\_STARTALL(count, array\_of\_requests) has the same effect as calls to MPI\_START (&array\_of\_requests[i]), executed for i=0,..., count-1, in some arbitrary order.

A communication started with a call to MPI\_START or MPI\_STARTALL is completed by a call to MPI\_WAIT, MPI\_TEST, or one of the derived functions described in Section 3.7.5. The request becomes inactive after successful completion of such call. The request is not deallocated and it can be activated anew by an MPI\_START or MPI\_STARTALL call.

A persistent request is deallocated by a call to MPI\_REQUEST\_FREE (Section 3.7.3). The call to MPI\_REQUEST\_FREE can occur at any point in the program after the persistent request was created. However, the request will be deallocated only after it becomes inactive. Active receive requests should not be freed. Otherwise, it will not be possible to check that the receive has completed. It is preferable, in general, to free requests when they are inactive. If this rule is followed, then the functions described in this section will be invoked in a sequence of the form,

#### Create (Start Complete)\* Free

where \* indicates zero or more repetitions. If the same communication object is used in several concurrent threads, it is the user's responsibility to coordinate calls so that the correct sequence is obeyed.

A send operation initiated with MPI\_START can be matched with any receive operation and, likewise, a receive operation initiated with MPI\_START can receive messages generated by any send operation.

Advice to users. To prevent problems with the argument copying and register optimization done by Fortran compilers, please note the hints in subsections "Problems Due to Data Copying and Sequence Association," and "A Problem with Register Optimization" in Section 16.2.2 on pages 482 and 485. (End of advice to users.)

# 3.10 Send-Receive

The **send-receive** operations combine in one call the sending of a message to one destination and the receiving of another message, from another process. The two (source and destination) are possibly the same. A send-receive operation is very useful for executing a shift operation across a chain of processes. If blocking sends and receives are used for such a shift, then one needs to order the sends and receives correctly (for example, even processes send, then receive, odd processes receive first, then send) so as to prevent cyclic dependencies that may lead to deadlock. When a send-receive operation is used, the communication subsystem takes care of these issues. The send-receive operation can be used in conjunction with the functions described in Chapter 7 in order to perform shifts on various logical topologies. Also, a send-receive operation is useful for implementing remote procedure calls.

A message sent by a send-receive operation can be received by a regular receive operation or probed by a probe operation; a send-receive operation can receive a message sent by a regular send operation.

44

45

46

47

48

```
1
     MPI_SENDRECV(sendbuf, sendcount, sendtype, dest, sendtag, recvbuf, recvcount, recvtype,
2
     source, recvtag, comm, status)
3
       IN
                 sendbuf
                                             initial address of send buffer (choice)
       IN
                 sendcount
                                             number of elements in send buffer (non-negative inte-
5
6
7
       IN
                 sendtype
                                             type of elements in send buffer (handle)
       IN
                 dest
                                             rank of destination (integer)
9
                 sendtag
                                             send tag (integer)
       IN
10
11
       OUT
                 recvbuf
                                             initial address of receive buffer (choice)
12
       IN
                 recvcount
                                             number of elements in receive buffer (non-negative in-
13
                                             teger)
14
       IN
                                             type of elements in receive buffer (handle)
                 recvtype
15
16
                                             rank of source or MPI_ANY_SOURCE (integer)
       IN
                 source
17
       IN
                                             receive tag or MPI_ANY_TAG (integer)
                 recvtag
18
       IN
                                             communicator (handle)
                 comm
19
20
       OUT
                 status
                                             status object (Status)
21
22
     int MPI_Sendrecv(void *sendbuf, int sendcount, MPI_Datatype sendtype,
23
                     int dest, int sendtag, void *recvbuf, int recvcount,
24
                    MPI_Datatype recvtype, int source, int recvtag, MPI_Comm comm,
25
                    MPI_Status *status)
26
     MPI_SENDRECV(SENDBUF, SENDCOUNT, SENDTYPE, DEST, SENDTAG, RECVBUF,
27
                    RECVCOUNT, RECVTYPE, SOURCE, RECVTAG, COMM, STATUS, IERROR)
28
          <type> SENDBUF(*), RECVBUF(*)
29
          INTEGER SENDCOUNT, SENDTYPE, DEST, SENDTAG, RECVCOUNT, RECVTYPE,
30
          SOURCE, RECVTAG, COMM, STATUS(MPI_STATUS_SIZE), IERROR
31
32
     {void MPI::Comm::Sendrecv(const void *sendbuf, int sendcount, const
33
                    MPI::Datatype& sendtype, int dest, int sendtag, void *recvbuf,
34
                     int recvcount, const MPI::Datatype& recvtype, int source,
35
                     int recvtag, MPI::Status& status) const (binding deprecated, see
36
                     Section 15.2) }
37
     {void MPI::Comm::Sendrecv(const void *sendbuf, int sendcount, const
38
                    MPI::Datatype& sendtype, int dest, int sendtag, void *recvbuf,
39
                     int recvcount, const MPI::Datatype& recvtype, int source,
                     int recvtag) const (binding deprecated, see Section 15.2) }
41
42
```

Execute a blocking send and receive operation. Both send and receive use the same communicator, but possibly different tags. The send buffer and receive buffers must be disjoint, and may have different lengths and datatypes.

The semantics of a send-receive operation is what would be obtained if the caller forked two concurrent threads, one to execute the send, and one to execute the receive, followed by a join of these two threads.

tus)

- /		
INOUT	buf	initial address of send and receive buffer (choice)
IN	count	number of elements in send and receive buffer (non-negative integer)
IN	datatype	type of elements in send and receive buffer (handle)
IN	dest	rank of destination (integer)
IN	sendtag	send message tag (integer)
IN	source	${\rm rank\ of\ source\ or\ MPI\_ANY\_SOURCE\ (integer)}$
IN	recvtag	receive message tag or $MPI\_ANY\_TAG$ (integer)
IN	comm	communicator (handle)
OUT	status	status object (Status)

MPI\_SENDRECV\_REPLACE(buf, count, datatype, dest, sendtag, source, recvtag, comm, sta-

MPI\_SENDRECV\_REPLACE(BUF, COUNT, DATATYPE, DEST, SENDTAG, SOURCE, RECVTAG, COMM, STATUS, IERROR)

<type> BUF(\*)

INTEGER COUNT, DATATYPE, DEST, SENDTAG, SOURCE, RECVTAG, COMM, STATUS(MPI\_STATUS\_SIZE), IERROR

Execute a blocking send and receive. The same buffer is used both for the send and for the receive, so that the message sent is replaced by the message received.

Advice to implementors. Additional intermediate buffering is needed for the "replace" variant. (End of advice to implementors.)

# 3.11 Null Processes

In many instances, it is convenient to specify a "dummy" source or destination for communication. This simplifies the code that is needed for dealing with boundaries, for example, in the case of a non-circular shift done with calls to send-receive.

The special value MPI\_PROC\_NULL can be used instead of a rank wherever a source or a destination argument is required in a call. A communication with process MPI\_PROC\_NULL has no effect. A send to MPI\_PROC\_NULL succeeds and returns as soon as possible. A receive

from MPI\_PROC\_NULL succeeds and returns as soon as possible with no modifications to the receive buffer. When a receive with  $source = MPI_PROC_NULL$  is executed then the status object returns  $source = MPI_PROC_NULL$ ,  $tag = MPI_ANY_TAG$  and count = 0.

# Chapter 4

# **Datatypes**

Basic datatypes were introduced in Section 3.2.2 Message Data on page 27 and in Section 3.3 Data Type Matching and Data Conversion on page 34. In this chapter, this model is extended to describe any data layout. We consider general datatypes that allow one to transfer efficiently heterogeneous and noncontiguous data. We conclude with the description of calls for explicit packing and unpacking of messages.

# 4.1 Derived Datatypes

Up to here, all point to point communication have involved only buffers containing a sequence of identical basic datatypes. This is too constraining on two accounts. One often wants to pass messages that contain values with different datatypes (e.g., an integer count, followed by a sequence of real numbers); and one often wants to send noncontiguous data (e.g., a sub-block of a matrix). One solution is to pack noncontiguous data into a contiguous buffer at the sender site and unpack it at the receiver site. This has the disadvantage of requiring additional memory-to-memory copy operations at both sites, even when the communication subsystem has scatter-gather capabilities. Instead, MPI provides mechanisms to specify more general, mixed, and noncontiguous communication buffers. It is up to the implementation to decide whether data should be first packed in a contiguous buffer before being transmitted, or whether it can be collected directly from where it resides.

The general mechanisms provided here allow one to transfer directly, without copying, objects of various shape and size. It is not assumed that the MPI library is cognizant of the objects declared in the host language. Thus, if one wants to transfer a structure, or an array section, it will be necessary to provide in MPI a definition of a communication buffer that mimics the definition of the structure or array section in question. These facilities can be used by library designers to define communication functions that can transfer objects defined in the host language — by decoding their definitions as available in a symbol table or a dope vector. Such higher-level communication functions are not part of MPI.

More general communication buffers are specified by replacing the basic datatypes that have been used so far with derived datatypes that are constructed from basic datatypes using the constructors described in this section. These methods of constructing derived datatypes can be applied recursively.

A general datatype is an opaque object that specifies two things:

• A sequence of basic datatypes

• A sequence of integer (byte) displacements

The displacements are not required to be positive, distinct, or in increasing order. Therefore, the order of items need not coincide with their order in store, and an item may appear more than once. We call such a pair of sequences (or sequence of pairs) a **type** map. The sequence of basic datatypes (displacements ignored) is the **type signature** of the datatype.

Let

$$Typemap = \{(type_0, disp_0), ..., (type_{n-1}, disp_{n-1})\},\$$

be such a type map, where  $type_i$  are basic types, and  $disp_i$  are displacements. Let

$$Typesig = \{type_0, ..., type_{n-1}\}$$

be the associated type signature. This type map, together with a base address buf, specifies a communication buffer: the communication buffer that consists of n entries, where the i-th entry is at address  $buf + disp_i$  and has type  $type_i$ . A message assembled from such a communication buffer will consist of n values, of the types defined by Typesig.

Most datatype constructors have replication count or block length arguments. Allowed values are non-negative integers. If the value is zero, no elements are generated in the type map and there is no effect on datatype bounds or extent.

We can use a handle to a general datatype as an argument in a send or receive operation, instead of a basic datatype argument. The operation MPI\_SEND(buf, 1, datatype,...) will use the send buffer defined by the base address buf and the general datatype associated with datatype; it will generate a message with the type signature determined by the datatype argument. MPI\_RECV(buf, 1, datatype,...) will use the receive buffer defined by the base address buf and the general datatype associated with datatype.

General datatypes can be used in all send and receive operations. We discuss, in Section 4.1.11, the case where the second argument count has value > 1.

The basic datatypes presented in Section 3.2.2 are particular cases of a general datatype, and are predefined. Thus, MPI\_INT is a predefined handle to a datatype with type map  $\{(\mathsf{int},0)\}$ , with one entry of type int and displacement zero. The other basic datatypes are similar.

The **extent** of a datatype is defined to be the span from the first byte to the last byte occupied by entries in this datatype, rounded up to satisfy alignment requirements. That is, if

$$Typemap = \{(type_0, disp_0), ..., (type_{n-1}, disp_{n-1})\},\$$

then

$$lb(Typemap) = \min_{j} disp_{j},$$

$$ub(Typemap) = \max_{j} (disp_{j} + sizeof(type_{j})) + \epsilon, \text{ and}$$

$$extent(Typemap) = ub(Typemap) - lb(Typemap). \tag{4.1}$$

If  $type_i$  requires alignment to a byte address that is a multiple of  $k_i$ , then  $\epsilon$  is the least non-negative increment needed to round extent(Typemap) to the next multiple of  $\max_i k_i$ . The complete definition of **extent** is given on page 96.

**Example 4.1** Assume that  $Type = \{(double, 0), (char, 8)\}$  (a double at displacement zero, followed by a char at displacement eight). Assume, furthermore, that doubles have to be strictly aligned at addresses that are multiples of eight. Then, the extent of this datatype is 16 (9 rounded to the next multiple of 8). A datatype that consists of a character immediately followed by a double will also have an extent of 16.

Rationale. The definition of extent is motivated by the assumption that the amount of padding added at the end of each structure in an array of structures is the least needed to fulfill alignment constraints. More explicit control of the extent is provided in Section 4.1.6. Such explicit control is needed in cases where the assumption does not hold, for example, where union types are used. (*End of rationale*.)

#### 4.1.1 Type Constructors with Explicit Addresses

In Fortran, the functions MPI\_TYPE\_CREATE\_HVECTOR, MPI\_TYPE\_CREATE\_HINDEXED, MPI\_TYPE\_CREATE\_STRUCT, and MPI\_GET\_ADDRESS accept arguments of type INTEGER(KIND=MPI\_ADDRESS\_KIND), wherever arguments of type MPI\_Aint and MPI::Aint are used in C and C++. On Fortran 77 systems that do not support the Fortran 90 KIND notation, and where addresses are 64 bits whereas default INTEGERs are 32 bits, these arguments will be of type INTEGER\*8.

#### 4.1.2 Datatype Constructors

Contiguous The simplest datatype constructor is MPI\_TYPE\_CONTIGUOUS which allows replication of a datatype into contiguous locations.

#### MPI\_TYPE\_CONTIGUOUS(count, oldtype, newtype)

```
IN count replication count (non-negative integer)
IN oldtype old datatype (handle)
OUT newtype new datatype (handle)
```

MPI\_TYPE\_CONTIGUOUS(COUNT, OLDTYPE, NEWTYPE, IERROR)
INTEGER COUNT, OLDTYPE, NEWTYPE, IERROR

 $\begin{tabular}{ll} $\{$MPI::Datatype::Create\_contiguous(int count) const $(binding deprecated, see Section 15.2)$ } \end{tabular}$ 

newtype is the datatype obtained by concatenating count copies of oldtype. Concatenation is defined using *extent* as the size of the concatenated copies.

**Example 4.2** Let oldtype have type map  $\{(double, 0), (char, 8)\}$ , with extent 16, and let count = 3. The type map of the datatype returned by newtype is

```
\{(double, 0), (char, 8), (double, 16), (char, 24), (double, 32), (char, 40)\};
```

i.e., alternating double and char elements, with displacements 0, 8, 16, 24, 32, 40.

80 In general, assume that the type map of oldtype is  $\{(type_0, disp_0), ..., (type_{n-1}, disp_{n-1})\},\$ 3 with extent ex. Then newtype has a type map with count  $\cdot$  n entries defined by:  $\{(type_0, disp_0), ..., (type_{n-1}, disp_{n-1}), (type_0, disp_0 + ex), ..., (type_{n-1}, disp_{n-1} + ex), ..., (type_{n-1}, disp_{n-1} + ex), ..., (type_n, disp_n), ..., (type_n,$ ...,  $(type_0, disp_0 + ex \cdot (count - 1)), ..., (type_{n-1}, disp_{n-1} + ex \cdot (count - 1))$ . 10 11 12 Vector The function MPI\_TYPE\_VECTOR is a more general constructor that allows repli-13 cation of a datatype into locations that consist of equally spaced blocks. Each block is 14obtained by concatenating the same number of copies of the old datatype. The spacing 15between blocks is a multiple of the extent of the old datatype. 16 17 18 MPI\_TYPE\_VECTOR( count, blocklength, stride, oldtype, newtype) 19 IN count number of blocks (non-negative integer) 20 IN blocklength number of elements in each block (non-negative inte-21 22 23 IN stride number of elements between start of each block (inte-24 IN oldtype old datatype (handle) 26

1

2

4

5 6

7

8 9

OUT

27 28

29

30 31

32

33 34

35 36 37

38

39

40 41

42

43 44

45

46 47 48

newtype

int MPI\_Type\_vector(int count, int blocklength, int stride, MPI\_Datatype oldtype, MPI\_Datatype \*newtype)

MPI\_TYPE\_VECTOR(COUNT, BLOCKLENGTH, STRIDE, OLDTYPE, NEWTYPE, IERROR) INTEGER COUNT, BLOCKLENGTH, STRIDE, OLDTYPE, NEWTYPE, IERROR

{MPI::Datatype MPI::Datatype::Create\_vector(int count, int blocklength, int stride) const (binding deprecated, see Section 15.2) }

**Example 4.3** Assume, again, that oldtype has type map {(double, 0), (char, 8)}, with extent 16. A call to MPI\_TYPE\_VECTOR(2, 3, 4, oldtype, newtype) will create the datatype with type map,

new datatype (handle)

```
{(double, 0), (char, 8), (double, 16), (char, 24), (double, 32), (char, 40),
(double, 64), (char, 72), (double, 80), (char, 88), (double, 96), (char, 104)}.
```

That is, two blocks with three copies each of the old type, with a stride of 4 elements  $(4 \cdot 16)$ bytes) between the blocks.

**Example 4.4** A call to MPI\_TYPE\_VECTOR(3, 1, -2, oldtype, newtype) will create the datatype,

```
\{(double, 0), (char, 8), (double, -32), (char, -24), (double, -64), (char, -56)\}.
```

In general, assume that oldtype has type map,

$$\{(type_0, disp_0), ..., (type_{n-1}, disp_{n-1})\},\$$

with extent ex. Let bl be the blocklength. The newly created datatype has a type map with count  $\cdot$  bl  $\cdot$  n entries:

```
 \{(type_0, disp_0), ..., (type_{n-1}, disp_{n-1}), \\ (type_0, disp_0 + ex), ..., (type_{n-1}, disp_{n-1} + ex), ..., \\ (type_0, disp_0 + (\mathsf{bl} - 1) \cdot ex), ..., (type_{n-1}, disp_{n-1} + (\mathsf{bl} - 1) \cdot ex), \\ (type_0, disp_0 + \mathsf{stride} \cdot ex), ..., (type_{n-1}, disp_{n-1} + \mathsf{stride} \cdot ex), ..., \\ (type_0, disp_0 + (\mathsf{stride} + \mathsf{bl} - 1) \cdot ex), ..., (type_{n-1}, disp_{n-1} + (\mathsf{stride} + \mathsf{bl} - 1) \cdot ex), ..., \\ (type_0, disp_0 + \mathsf{stride} \cdot (\mathsf{count} - 1) \cdot ex), ..., \\ (type_{n-1}, disp_{n-1} + \mathsf{stride} \cdot (\mathsf{count} - 1) \cdot ex), ..., \\ (type_0, disp_0 + (\mathsf{stride} \cdot (\mathsf{count} - 1) + \mathsf{bl} - 1) \cdot ex), ..., \\ (type_{n-1}, disp_{n-1} + (\mathsf{stride} \cdot (\mathsf{count} - 1) + \mathsf{bl} - 1) \cdot ex)\}.
```

A call to MPI\_TYPE\_CONTIGUOUS(count, oldtype, newtype) is equivalent to a call to MPI\_TYPE\_VECTOR(count, 1, 1, oldtype, newtype), or to a call to MPI\_TYPE\_VECTOR(1, count, n, oldtype, newtype), n arbitrary.

Hvector The function MPI\_TYPE\_CREATE\_HVECTOR is identical to MPI\_TYPE\_VECTOR, except that stride is given in bytes, rather than in elements. The use for both types of vector constructors is illustrated in Section 4.1.14. (H stands for "heterogeneous").

#### MPI\_TYPE\_CREATE\_HVECTOR( count, blocklength, stride, oldtype, newtype)

IN	count	number of blocks (non-negative integer)
IN	blocklength	number of elements in each block (non-negative integer) $$
IN	stride	number of bytes between start of each block (integer)
IN	oldtype	old datatype (handle)
OUT	newtype	new datatype (handle)

```
1
      int MPI_Type_create_hvector(int count, int blocklength, MPI_Aint stride,
2
                       MPI_Datatype oldtype, MPI_Datatype *newtype)
3
      MPI_TYPE_CREATE_HVECTOR(COUNT, BLOCKLENGTH, STRIDE, OLDTYPE, NEWTYPE,
4
                        IERROR)
5
           INTEGER COUNT, BLOCKLENGTH, OLDTYPE, NEWTYPE, IERROR
6
           INTEGER(KIND=MPI_ADDRESS_KIND) STRIDE
7
8
      {MPI::Datatype MPI::Datatype::Create_hvector(int count, int blocklength,
9
                       MPI::Aint stride) const (binding deprecated, see Section 15.2) }
10
           This function replaces MPI_TYPE_HVECTOR, whose use is deprecated. See also Chap-
11
      ter 15.
12
13
14
           Assume that oldtype has type map,
15
            \{(type_0, disp_0), ..., (type_{n-1}, disp_{n-1})\}.
16
17
      with extent ex. Let bl be the blocklength. The newly created datatype has a type map with
18
      count \cdot bl \cdot n entries:
19
20
            \{(type_0, disp_0), ..., (type_{n-1}, disp_{n-1}),
21
            (type_0, disp_0 + ex), ..., (type_{n-1}, disp_{n-1} + ex), ...,
22
23
            (type_0, disp_0 + (bl - 1) \cdot ex), ..., (type_{n-1}, disp_{n-1} + (bl - 1) \cdot ex),
24
            (type_0, disp_0 + stride), ..., (type_{n-1}, disp_{n-1} + stride), ...,
26
27
            (type_0, disp_0 + stride + (bl - 1) \cdot ex), ...,
28
29
            (type_{n-1}, disp_{n-1} + stride + (bl - 1) \cdot ex), \dots,
30
31
            (type_0, disp_0 + stride \cdot (count - 1)), ..., (type_{n-1}, disp_{n-1} + stride \cdot (count - 1)), ...,
32
33
            (type_0, disp_0 + stride \cdot (count - 1) + (bl - 1) \cdot ex), ...,
```

Indexed The function MPI\_TYPE\_INDEXED allows replication of an old datatype into a sequence of blocks (each block is a concatenation of the old datatype), where each block can contain a different number of copies and have a different displacement. All block displacements are multiples of the old type extent.

 $(type_{n-1}, disp_{n-1} + stride \cdot (count - 1) + (bl - 1) \cdot ex)$ .

	$YPE\_INDEXED(count, array\_of)$	_blocklengths, array_of_displacements, oldtype, new-	1
type)			2
IN	count	number of blocks – also number of entries in	3 4
		array_of_displacements $\operatorname{and}$ array_of_blocklengths (non-	5
		negative integer)	6
IN	array_of_blocklengths	number of elements per block (array of non-negative	7
		integers)	8
IN	array_of_displacements	displacement for each block, in multiples of oldtype	9
	·	extent (array of integer)	10
IN	oldtype	old datatype (handle)	11
OUT	• .	· - (	12
001	newtype	new datatype (handle)	13
in+ MT	OT Trung independ (int count	int warmer of blooklangths	14 15
IIIC M		<pre>int *array_of_blocklengths, acements, MPI_Datatype oldtype,</pre>	16
	MPI_Datatype *newty	**	17
		•	18
MPI_TY		_BLOCKLENGTHS, ARRAY_OF_DISPLACEMENTS,	19
TI	OLDTYPE, NEWTYPE, I		20
		KLENGTHS(*), ARRAY_OF_DISPLACEMENTS(*),	21
UI	LDTYPE, NEWTYPE, IERROR		22
$\{\mathtt{MPI}:$	Datatype MPI::Datatype::Cr		23
	const int array_of_	•	24
	•	displacements[]) const (binding deprecated, see	25
	$Section \ 15.2) \ \}$		26 27
			28
		map $\{(double, 0), (char, 8)\}$ , with extent 16. Let $B =$	29
` ,	` ,	_TYPE_INDEXED(2, B, D, oldtype, newtype) returns	30
a data	type with type map,		31
{	(double, 64), (char, 72), (double, 8)	0), (char, 88), (double, 96), (char, 104),	32
			33
(	$double, 0), (char, 8)\}.$		34
mı			35
		earting at displacement 64, and one copy starting at	36
dispiac	ement 0.		37
			38 39
т	1 (1 ( 1)		40
In	general, assume that oldtype ha	s type map,	41
{	$(type_0, disp_0),, (type_{n-1}, disp_n)$	$_{i-1})\},$	42
• , 1	T. D. 1	and a Chicallegal	43
	extent ex. Let B be the	array_of_blocklength argument and D be the	44
array_c	or_displacements argument. The	newly created datatype has $n \cdot \sum_{i=0}^{count-1} B[i]$ entries:	45
{	$(type_0, disp_0 + D[0] \cdot ex),, (typ_0)$	$pe_{n-1}, disp_{n-1} + D[0] \cdot ex),,$	46
		\ \ \ \ \ \ \ \ \ \ \ \ \ \ \ \ \ \ \	47
(	$type_0, disp_0 + (D[0] + B[0] - 1) \cdot$	$ex),, (type_{n-1}, disp_{n-1} + (D[0] + B[0] - 1) \cdot ex),,$	48

48

ter 15.

```
1
            (type_0, disp_0 + \mathsf{D}[\mathsf{count-1}] \cdot ex), ..., (type_{n-1}, disp_{n-1} + \mathsf{D}[\mathsf{count-1}] \cdot ex), ...,
2
            (type_0, disp_0 + (\mathsf{D}[\mathsf{count-1}] + \mathsf{B}[\mathsf{count-1}] - 1) \cdot ex), ...,
3
            (type_{n-1}, disp_{n-1} + (\mathsf{D}[\mathsf{count-1}] + \mathsf{B}[\mathsf{count-1}] - 1) \cdot ex).
5
6
8
           A call to MPI_TYPE_VECTOR(count, blocklength, stride, oldtype, newtype) is equivalent
9
      to a call to MPI_TYPE_INDEXED(count, B, D, oldtype, newtype) where
10
            D[j] = j \cdot \text{stride}, \ j = 0, ..., \text{count} - 1,
11
12
      and
13
14
            B[i] = blocklength, j = 0, ..., count - 1.
15
16
      Hindexed The function MPI_TYPE_CREATE_HINDEXED is identical to
17
      MPI_TYPE_INDEXED, except that block displacements in array_of_displacements are spec-
18
      ified in bytes, rather than in multiples of the oldtype extent.
19
20
21
      MPI_TYPE_CREATE_HINDEXED( count, array_of_blocklengths, array_of_displacements, old-
      type, newtype)
22
23
        IN
                                                  number of blocks — also number of entries in
                   count
24
                                                   array_of_displacements and array_of_blocklengths (non-
25
                                                   negative integer)
26
        IN
                   array_of_blocklengths
                                                   number of elements in each block (array of non-negative
27
                                                  integers)
28
        IN
                   array_of_displacements
                                                  byte displacement of each block (array of integer)
29
30
        IN
                   oldtype
                                                   old datatype (handle)
31
        OUT
                   newtype
                                                   new datatype (handle)
32
33
      int MPI_Type_create_hindexed(int count, int array_of_blocklengths[],
34
                       MPI_Aint array_of_displacements[], MPI_Datatype oldtype,
35
                       MPI_Datatype *newtype)
36
37
      MPI_TYPE_CREATE_HINDEXED(COUNT, ARRAY_OF_BLOCKLENGTHS,
38
                       ARRAY_OF_DISPLACEMENTS, OLDTYPE, NEWTYPE, IERROR)
39
           INTEGER COUNT, ARRAY_OF_BLOCKLENGTHS(*), OLDTYPE, NEWTYPE, IERROR
40
           INTEGER(KIND=MPI_ADDRESS_KIND) ARRAY_OF_DISPLACEMENTS(*)
41
      {MPI::Datatype MPI::Datatype::Create_hindexed(int count,
42
                       const int array_of_blocklengths[],
43
                       const MPI::Aint array_of_displacements[]) const (binding)
44
                       deprecated, see Section 15.2) }
45
46
           This function replaces MPI_TYPE_HINDEXED, whose use is deprecated. See also Chap-
```

Assume that oldtype has type map,

$$\{(type_0, disp_0), ..., (type_{n-1}, disp_{n-1})\},\$$

with extent ex. Let B be the array\_of\_blocklength argument and D be the array\_of\_displacements argument. The newly created datatype has a type map with  $n \cdot \sum_{i=0}^{\mathsf{count}-1} \mathsf{B}[\mathsf{i}]$  entries:

```
\begin{split} &\{(type_0, disp_0 + \mathsf{D}[\mathsf{0}]), ..., (type_{n-1}, disp_{n-1} + \mathsf{D}[\mathsf{0}]), ..., \\ &(type_0, disp_0 + \mathsf{D}[\mathsf{0}] + (\mathsf{B}[\mathsf{0}] - 1) \cdot ex), ..., \\ &(type_{n-1}, disp_{n-1} + \mathsf{D}[\mathsf{0}] + (\mathsf{B}[\mathsf{0}] - 1) \cdot ex), ..., \\ &(type_0, disp_0 + \mathsf{D}[\mathsf{count-1}]), ..., (type_{n-1}, disp_{n-1} + \mathsf{D}[\mathsf{count-1}]), ..., \\ &(type_0, disp_0 + \mathsf{D}[\mathsf{count-1}] + (\mathsf{B}[\mathsf{count-1}] - 1) \cdot ex), ..., \\ &(type_{n-1}, disp_{n-1} + \mathsf{D}[\mathsf{count-1}] + (\mathsf{B}[\mathsf{count-1}] - 1) \cdot ex)\}. \end{split}
```

Indexed\_block This function is the same as MPI\_TYPE\_INDEXED except that the block-length is the same for all blocks. There are many codes using indirect addressing arising from unstructured grids where the blocksize is always 1 (gather/scatter). The following convenience function allows for constant blocksize and arbitrary displacements.

MPI\_TYPE\_CREATE\_INDEXED\_BLOCK(count, blocklength, array\_of\_displacements, oldtype, newtype)

```
      IN
      count
      length of array of displacements (non-negative integer)

      IN
      blocklength
      size of block (non-negative integer)

      IN
      array_of_displacements
      array of displacements (array of integer)

      IN
      oldtype
      old datatype (handle)

      OUT
      newtype
      new datatype (handle)
```

MPI\_TYPE\_CREATE\_INDEXED\_BLOCK(COUNT, BLOCKLENGTH, ARRAY\_OF\_DISPLACEMENTS, OLDTYPE, NEWTYPE, IERROR)

INTEGER COUNT, BLOCKLENGTH, ARRAY\_OF\_DISPLACEMENTS(\*), OLDTYPE, NEWTYPE, IERROR

```
1
      Struct MPI_TYPE_STRUCT is the most general type constructor. It further generalizes
2
      MPI_TYPE_CREATE_HINDEXED in that it allows each block to consist of replications of
3
      different datatypes.
4
5
     MPI_TYPE_CREATE_STRUCT(count, array_of_blocklengths, array_of_displacements,
6
      array_of_types, newtype)
7
8
       IN
                                              number of blocks (non-negative integer) — also num-
                 count
9
                                              ber of entries in arrays array_of_types,
10
                                              array_of_displacements and array_of_blocklengths
11
                 array_of_blocklength
       IN
                                              number of elements in each block (array of non-negative
12
                                              integer)
13
       IN
                 array_of_displacements
                                              byte displacement of each block (array of integer)
14
15
       IN
                 array_of_types
                                              type of elements in each block (array of handles to
16
                                              datatype objects)
17
        OUT
                                              new datatype (handle)
                 newtype
18
19
      int MPI_Type_create_struct(int count, int array_of_blocklengths[],
20
                     MPI_Aint array_of_displacements[],
21
                     MPI_Datatype array_of_types[], MPI_Datatype *newtype)
22
23
     MPI_TYPE_CREATE_STRUCT(COUNT, ARRAY_OF_BLOCKLENGTHS,
24
                     ARRAY_OF_DISPLACEMENTS, ARRAY_OF_TYPES, NEWTYPE, IERROR)
25
          INTEGER COUNT, ARRAY_OF_BLOCKLENGTHS(*), ARRAY_OF_TYPES(*), NEWTYPE,
26
          IERROR
27
          INTEGER(KIND=MPI_ADDRESS_KIND) ARRAY_OF_DISPLACEMENTS(*)
28
      {static MPI::Datatype MPI::Datatype::Create_struct(int count,
29
                     const int array_of_blocklengths[], const MPI::Aint
30
                     array_of_displacements[],
31
                     const MPI::Datatype array_of_types[]) (binding deprecated, see
32
                     Section 15.2) }
33
34
          This function replaces MPI_TYPE_STRUCT, whose use is deprecated. See also Chap-
35
      ter 15.
36
37
      Example 4.6 Let type1 have type map,
38
           \{(double, 0), (char, 8)\},\
39
40
     with extent 16. Let B = (2, 1, 3), D = (0, 16, 26), and T = (MPI_FLOAT, type1, MPI_CHAR).
41
      Then a call to MPI_TYPE_STRUCT(3, B, D, T, newtype) returns a datatype with type map,
42
43
           \{(float, 0), (float, 4), (double, 16), (char, 24), (char, 26), (char, 27), (char, 28)\}.
44
      That is, two copies of MPI_FLOAT starting at 0, followed by one copy of type1 starting at
45
      16, followed by three copies of MPI_CHAR, starting at 26. (We assume that a float occupies
46
     four bytes.)
47
```

In general, let T be the array\_of\_types argument, where T[i] is a handle to,

$$typemap_i = \{(type_0^i, disp_0^i), ..., (type_{n_i-1}^i, disp_{n_i-1}^i)\},$$

with extent  $ex_i$ . Let B be the array\_of\_blocklength argument and D be the array\_of\_displacements argument. Let c be the count argument. Then the newly created datatype has a type map with  $\sum_{i=0}^{c-1} B[i] \cdot n_i$  entries:

$$\begin{split} &\{(type_0^0, disp_0^0 + \mathsf{D}[0]), ..., (type_{n_0}^0, disp_{n_0}^0 + \mathsf{D}[0]), ..., \\ &(type_0^0, disp_0^0 + \mathsf{D}[0] + (\mathsf{B}[0] - 1) \cdot ex_0), ..., (type_{n_0}^0, disp_{n_0}^0 + \mathsf{D}[0] + (\mathsf{B}[0] - 1) \cdot ex_0), ..., \\ &(type_0^{\mathsf{c}-1}, disp_0^{\mathsf{c}-1} + \mathsf{D}[\mathsf{c}-1]), ..., (type_{n_{\mathsf{c}-1}-1}^{\mathsf{c}-1}, disp_{n_{\mathsf{c}-1}-1}^{\mathsf{c}-1} + \mathsf{D}[\mathsf{c}-1]), ..., \\ &(type_0^{\mathsf{c}-1}, disp_0^{\mathsf{c}-1} + \mathsf{D}[\mathsf{c}-1] + (\mathsf{B}[\mathsf{c}-1] - 1) \cdot ex_{\mathsf{c}-1}), ..., \\ &(type_{n_{\mathsf{c}-1}-1}^{\mathsf{c}-1}, disp_{n_{\mathsf{c}-1}-1}^{\mathsf{c}-1} + \mathsf{D}[\mathsf{c}-1] + (\mathsf{B}[\mathsf{c}-1] - 1) \cdot ex_{\mathsf{c}-1})\}. \end{split}$$

A call to MPI\_TYPE\_CREATE\_HINDEXED(count, B, D, oldtype, newtype) is equivalent to a call to MPI\_TYPE\_CREATE\_STRUCT(count, B, D, T, newtype), where each entry of T is equal to oldtype.

# 4.1.3 Subarray Datatype Constructor

MPI\_TYPE\_CREATE\_SUBARRAY(ndims, array\_of\_sizes, array\_of\_subsizes, array\_of\_starts, order, oldtype, newtype)

IN	ndims	number of array dimensions (positive integer)
IN	array_of_sizes	number of elements of type oldtype in each dimension of the full array (array of positive integers)
IN	array_of_subsizes	number of elements of type oldtype in each dimension of the subarray (array of positive integers)
IN	array_of_starts	starting coordinates of the subarray in each dimension (array of non-negative integers)
IN	order	array storage order flag (state)
IN	oldtype	array element datatype (handle)
OUT	newtype	new datatype (handle)

```
MPI_TYPE_CREATE_SUBARRAY(NDIMS, ARRAY_OF_SIZES, ARRAY_OF_SUBSIZES,

ARRAY_OF_STARTS, ORDER, OLDTYPE, NEWTYPE, IERROR)

INTEGER NDIMS, ARRAY_OF_SIZES(*), ARRAY_OF_SUBSIZES(*),

ARRAY_OF_STARTS(*), ORDER, OLDTYPE, NEWTYPE, IERROR
```

The subarray type constructor creates an MPI datatype describing an *n*-dimensional subarray of an *n*-dimensional array. The subarray may be situated anywhere within the full array, and may be of any nonzero size up to the size of the larger array as long as it is confined within this array. This type constructor facilitates creating filetypes to access arrays distributed in blocks among processes to a single file that contains the global array, see MPI I/O, especially Section 13.1.1 on page 389.

This type constructor can handle arrays with an arbitrary number of dimensions and works for both C and Fortran ordered matrices (i.e., row-major or column-major). Note that a C program may use Fortran order and a Fortran program may use C order.

The ndims parameter specifies the number of dimensions in the full data array and gives the number of elements in array\_of\_sizes, array\_of\_subsizes, and array\_of\_starts.

The number of elements of type oldtype in each dimension of the *n*-dimensional array and the requested subarray are specified by array\_of\_sizes and array\_of\_subsizes, respectively. For any dimension i, it is erroneous to specify array\_of\_subsizes[i] < 1 or array\_of\_subsizes[i] > array\_of\_sizes[i].

The array\_of\_starts contains the starting coordinates of each dimension of the subarray. Arrays are assumed to be indexed starting from zero. For any dimension i, it is erroneous to specify array\_of\_starts[i] < 0 or array\_of\_starts[i] > (array\_of\_sizes[i] - array\_of\_subsizes[i]).

Advice to users. In a Fortran program with arrays indexed starting from 1, if the starting coordinate of a particular dimension of the subarray is n, then the entry in array\_of\_starts for that dimension is n-1. (End of advice to users.)

The order argument specifies the storage order for the subarray as well as the full array. It must be set to one of the following:

MPI\_ORDER\_C The ordering used by C arrays, (i.e., row-major order)

MPI\_ORDER\_FORTRAN The ordering used by Fortran arrays, (i.e., column-major order)

A ndims-dimensional subarray (newtype) with no extra padding can be defined by the function Subarray() as follows:

```
newtype = Subarray(ndims, {size_0, size_1, ..., size_{ndims-1}}, {subsize_0, subsize_1, ..., subsize_{ndims-1}}, {start_0, start_1, ..., start_{ndims-1}}, oldtype)
```

Let the typemap of oldtype have the form:

```
\{(type_0, disp_0), (type_1, disp_1), \dots, (type_{n-1}, disp_{n-1})\}
```

where  $type_i$  is a predefined MPI datatype, and let ex be the extent of oldtype. Then we define the Subarray() function recursively using the following three equations. Equation 4.2 defines the base step. Equation 4.3 defines the recursion step when order = MPI\_ORDER\_FORTRAN, and Equation 4.4 defines the recursion step when order = MPI\_ORDER\_C.

12

13 14

15 16

17

18

19

20

21 22

23 24

25

26

27 28

29

30

31

33

34

35 36

37 38

39

40 41

42

43 44

45 46

47

48

```
Subarray(1, \{size_0\}, \{subsize_0\}, \{start_0\}, \}
                                                                                                       (4.2)
          \{(type_0, disp_0), (type_1, disp_1), \dots, (type_{n-1}, disp_{n-1})\}
  = \{(MPI_LB, 0),
       (type_0, disp_0 + start_0 \times ex), \dots, (type_{n-1}, disp_{n-1} + start_0 \times ex),
       (type_0, disp_0 + (start_0 + 1) \times ex), \dots, (type_{n-1},
                 disp_{n-1} + (start_0 + 1) \times ex), \dots
       (type_0, disp_0 + (start_0 + subsize_0 - 1) \times ex), \ldots,
                 (type_{n-1}, disp_{n-1} + (start_0 + subsize_0 - 1) \times ex),
       (MPI\_UB, size_0 \times ex)
Subarray(ndims, {size_0, size_1, ..., size_{ndims-1}},
                                                                                                       (4.3)
          \{subsize_0, subsize_1, \dots, subsize_{ndims-1}\},\
          \{start_0, start_1, \dots, start_{ndims-1}\}, \mathsf{oldtype}\}
  = Subarray(ndims - 1, {size_1, size_2, \ldots, size_{ndims-1}},
          \{subsize_1, subsize_2, \dots, subsize_{ndims-1}\},\
          \{start_1, start_2, \dots, start_{ndims-1}\},\
                 Subarray(1, \{size_0\}, \{subsize_0\}, \{start_0\}, oldtype))
Subarray(ndims, {size_0, size_1, ..., size_{ndims-1}},
                                                                                                       (4.4)
          \{subsize_0, subsize_1, \dots, subsize_{ndims-1}\},\
          \{start_0, start_1, \dots, start_{ndims-1}\}, \mathsf{oldtype}\}
  = Subarray(ndims - 1, {size_0, size_1, ..., size_{ndims-2}},
          \{subsize_0, subsize_1, \dots, subsize_{ndims-2}\},\
          \{start_0, start_1, \dots, start_{ndims-2}\},\
                 Subarray(1, \{size_{ndims-1}\}, \{subsize_{ndims-1}\}, \{start_{ndims-1}\}, oldtype))
```

For an example use of  $MPI\_TYPE\_CREATE\_SUBARRAY$  in the context of I/O see Section 13.9.2.

## 4.1.4 Distributed Array Datatype Constructor

The distributed array type constructor supports HPF-like [30] data distributions. However, unlike in HPF, the storage order may be specified for C arrays as well as for Fortran arrays.

Advice to users. One can create an HPF-like file view using this type constructor as follows. Complementary filetypes are created by having every process of a group call this constructor with identical arguments (with the exception of rank which should be set appropriately). These filetypes (along with identical disp and etype) are then used to define the view (via MPI\_FILE\_SET\_VIEW), see MPI I/O, especially Section 13.1.1 on page 389 and Section 13.3 on page 401. Using this view, a collective data access operation (with identical offsets) will yield an HPF-like distribution pattern. (End of advice to users.)

37

38

39

40

41

42

44

45

46

47

```
1
      MPI_TYPE_CREATE_DARRAY(size, rank, ndims, array_of_gsizes, array_of_distribs,
2
      array_of_dargs, array_of_psizes, order, oldtype, newtype)
3
       IN
                 size
                                               size of process group (positive integer)
4
       IN
                  rank
                                              rank in process group (non-negative integer)
5
6
       IN
                  ndims
                                               number of array dimensions as well as process grid
7
                                               dimensions (positive integer)
       IN
                  array_of_gsizes
                                               number of elements of type oldtype in each dimension
9
                                               of global array (array of positive integers)
10
       IN
                  array_of_distribs
                                               distribution of array in each dimension (array of state)
11
       IN
                 array_of_dargs
                                               distribution argument in each dimension (array of pos-
12
                                              itive integers)
13
14
                  array_of_psizes
       IN
                                               size of process grid in each dimension (array of positive
15
                                              integers)
16
       IN
                 order
                                               array storage order flag (state)
17
                 oldtype
                                              old datatype (handle)
       IN
18
        OUT
                  newtype
                                              new datatype (handle)
19
20
21
      int MPI_Type_create_darray(int size, int rank, int ndims,
22
                     int array_of_gsizes[], int array_of_distribs[], int
23
                     array_of_dargs[], int array_of_psizes[], int order,
24
                     MPI_Datatype oldtype, MPI_Datatype *newtype)
25
     MPI_TYPE_CREATE_DARRAY(SIZE, RANK, NDIMS, ARRAY_OF_GSIZES,
26
                     ARRAY_OF_DISTRIBS, ARRAY_OF_DARGS, ARRAY_OF_PSIZES, ORDER,
27
                     OLDTYPE, NEWTYPE, IERROR)
28
          INTEGER SIZE, RANK, NDIMS, ARRAY_OF_GSIZES(*), ARRAY_OF_DISTRIBS(*),
29
          ARRAY_OF_DARGS(*), ARRAY_OF_PSIZES(*), ORDER, OLDTYPE, NEWTYPE, IERROR
30
31
      {MPI::Datatype MPI::Datatype::Create_darray(int size, int rank, int ndims,
32
                     const int array_of_gsizes[], const int array_of_distribs[],
33
                     const int array_of_dargs[], const int array_of_psizes[],
34
                     int order) const (binding deprecated, see Section 15.2) }
35
```

MPI\_TYPE\_CREATE\_DARRAY can be used to generate the datatypes corresponding to the distribution of an ndims-dimensional array of oldtype elements onto an ndims-dimensional grid of logical processes. Unused dimensions of array\_of\_psizes should be set to 1. (See Example 4.7, page 93.) For a call to MPI\_TYPE\_CREATE\_DARRAY to be correct, the equation  $\prod_{i=0}^{ndims-1} array\_of\_psizes[i] = size$  must be satisfied. The ordering of processes in the process grid is assumed to be row-major, as in the case of virtual Cartesian process topologies .

Advice to users. For both Fortran and C arrays, the ordering of processes in the process grid is assumed to be row-major. This is consistent with the ordering used in virtual Cartesian process topologies in MPI. To create such virtual process topologies, or to find the coordinates of a process in the process grid, etc., users may use the corresponding process topology functions, see Chapter 7 on page 245. (End of advice to users.)

Each dimension of the array can be distributed in one of three ways:

- MPI\_DISTRIBUTE\_BLOCK Block distribution
- MPI\_DISTRIBUTE\_CYCLIC Cyclic distribution
- MPI\_DISTRIBUTE\_NONE Dimension not distributed.

The constant MPI\_DISTRIBUTE\_DFLT\_DARG specifies a default distribution argument. The distribution argument for a dimension that is not distributed is ignored. For any dimension i in which the distribution is MPI\_DISTRIBUTE\_BLOCK, it is erroneous to specify array\_of\_dargs[i] \* array\_of\_psizes[i] < array\_of\_gsizes[i].

For example, the HPF layout ARRAY(CYCLIC(15)) corresponds to MPI\_DISTRIBUTE\_CYCLIC with a distribution argument of 15, and the HPF layout ARRAY(BLOCK) corresponds to MPI\_DISTRIBUTE\_BLOCK with a distribution argument of MPI\_DISTRIBUTE\_DFLT\_DARG.

The order argument is used as in MPI\_TYPE\_CREATE\_SUBARRAY to specify the storage order. Therefore, arrays described by this type constructor may be stored in Fortran (column-major) or C (row-major) order. Valid values for order are MPI\_ORDER\_FORTRAN and MPI\_ORDER\_C.

This routine creates a new MPI datatype with a typemap defined in terms of a function called "cyclic()" (see below).

Without loss of generality, it suffices to define the typemap for the MPI\_DISTRIBUTE\_CYCLIC case where MPI\_DISTRIBUTE\_DFLT\_DARG is not used.

MPI\_DISTRIBUTE\_BLOCK and MPI\_DISTRIBUTE\_NONE can be reduced to the MPI\_DISTRIBUTE\_CYCLIC case for dimension i as follows.

 $\label{lock} MPI\_DISTRIBUTE\_BLOCK\ with\ array\_of\_dargs[i]\ equal\ to\ MPI\_DISTRIBUTE\_DFLT\_DARG\ is\ equivalent\ to\ MPI\_DISTRIBUTE\_CYCLIC\ with\ array\_of\_dargs[i]\ set\ to$ 

```
(array_of_gsizes[i] + array_of_psizes[i] - 1)/array_of_psizes[i].
```

If array\_of\_dargs[i] is not MPI\_DISTRIBUTE\_DFLT\_DARG, then MPI\_DISTRIBUTE\_BLOCK and MPI\_DISTRIBUTE\_CYCLIC are equivalent.

MPI\_DISTRIBUTE\_NONE is equivalent to MPI\_DISTRIBUTE\_CYCLIC with array\_of\_dargs[i] set to array\_of\_gsizes[i].

Finally, MPI\_DISTRIBUTE\_CYCLIC with array\_of\_dargs[i] equal to MPI\_DISTRIBUTE\_DFLT\_DARG is equivalent to MPI\_DISTRIBUTE\_CYCLIC with array\_of\_dargs[i] set to 1.

For MPI\_ORDER\_FORTRAN, an ndims-dimensional distributed array (newtype) is defined by the following code fragment:

```
1
           For MPI_ORDER_C, the code is:
2
            oldtype[0] = oldtype;
            for (i = 0; i < ndims; i++) {
                oldtype[i + 1] = cyclic(array_of_dargs[ndims - i - 1],
                                                 array_of_gsizes[ndims - i - 1],
6
                                                 r[ndims - i - 1],
                                                 array_of_psizes[ndims - i - 1],
                                                 oldtype[i]);
9
            }
10
            newtype = oldtype[ndims];
11
12
13
       where r[i] is the position of the process (with rank rank) in the process grid at dimension i.
14
       The values of r[i] are given by the following code fragment:
15
16
                 t_rank = rank;
17
                 t_size = 1;
18
                 for (i = 0; i < ndims; i++)
19
                            t_size *= array_of_psizes[i];
20
                 for (i = 0; i < ndims; i++) {
21
                       t_size = t_size / array_of_psizes[i];
22
                       r[i] = t_rank / t_size;
23
                       t_rank = t_rank % t_size;
24
                 }
25
26
           Let the typemap of oldtype have the form:
27
             \{(type_0, disp_0), (type_1, disp_1), \dots, (type_{n-1}, disp_{n-1})\}
28
29
       where type_i is a predefined MPI datatype, and let ex be the extent of oldtype.
30
            Given the above, the function cyclic() is defined as follows:
31
32
             \operatorname{cyclic}(darg, gsize, r, psize, \mathsf{oldtype})
33
               = \{(MPI_LB, 0),
34
                    (type_0, disp_0 + r \times darq \times ex), \ldots,
35
                            (type_{n-1}, disp_{n-1} + r \times darg \times ex),
36
37
                    (type_0, disp_0 + (r \times darq + 1) \times ex), \ldots,
38
                            (type_{n-1}, disp_{n-1} + (r \times darg + 1) \times ex),
39
                    (type_0, disp_0 + ((r+1) \times darg - 1) \times ex), \ldots,
41
                            (type_{n-1}, disp_{n-1} + ((r+1) \times darq - 1) \times ex),
42
43
44
                    (type_0, disp_0 + r \times darq \times ex + psize \times darq \times ex), \ldots,
45
                            (type_{n-1}, disp_{n-1} + r \times darg \times ex + psize \times darg \times ex),
46
                    (type_0, disp_0 + (r \times darg + 1) \times ex + psize \times darg \times ex), \ldots,
47
                            (type_{n-1}, disp_{n-1} + (r \times darg + 1) \times ex + psize \times darg \times ex),
```

```
(type_0, disp_0 + ((r+1) \times darg - 1) \times ex + psize \times darg \times ex), \ldots, \\ (type_{n-1}, disp_{n-1} + ((r+1) \times darg - 1) \times ex + psize \times darg \times ex), \\ \vdots \\ (type_0, disp_0 + r \times darg \times ex + psize \times darg \times ex \times (count - 1)), \ldots, \\ (type_{n-1}, disp_{n-1} + r \times darg \times ex + psize \times darg \times ex \times (count - 1)), \\ (type_0, disp_0 + (r \times darg + 1) \times ex + psize \times darg \times ex \times (count - 1)), \ldots, \\ (type_{n-1}, disp_{n-1} + (r \times darg + 1) \times ex \\ + psize \times darg \times ex \times (count - 1)), \ldots, \\ (type_0, disp_0 + (r \times darg + darg_{last} - 1) \times ex \\ + psize \times darg \times ex \times (count - 1)), \ldots, \\ (type_{n-1}, disp_{n-1} + (r \times darg + darg_{last} - 1) \times ex \\ + psize \times darg \times ex \times (count - 1)), \ldots, \\ (type_{n-1}, disp_{n-1} + (r \times darg + darg_{last} - 1) \times ex \\ + psize \times darg \times ex \times (count - 1)), \\ (\mathsf{MPI\_UB}, gsize * ex)\}
```

where *count* is defined by this code fragment:

```
nblocks = (gsize + (darg - 1)) / darg;
count = nblocks / psize;
left_over = nblocks - count * psize;
if (r < left_over)
    count = count + 1;
```

Here, nblocks is the number of blocks that must be distributed among the processors. Finally,  $darg_{last}$  is defined by this code fragment:

```
if ((num_in_last_cyclic = gsize % (psize * darg)) == 0)
    darg_last = darg;
else
    darg_last = num_in_last_cyclic - darg * r;
    if (darg_last > darg)
        darg_last = darg;
    if (darg_last <= 0)
        darg_last = darg;</pre>
```

**Example 4.7** Consider generating the filetypes corresponding to the HPF distribution:

```
<oldtype> FILEARRAY(100, 200, 300)
!HPF$ PROCESSORS PROCESSES(2, 3)
!HPF$ DISTRIBUTE FILEARRAY(CYCLIC(10), *, BLOCK) ONTO PROCESSES
```

This can be achieved by the following Fortran code, assuming there will be six processes attached to the run:

```
ndims = 3
array_of_gsizes(1) = 100
```

```
1
         array_of_distribs(1) = MPI_DISTRIBUTE_CYCLIC
2
         array_of_dargs(1) = 10
3
         array_of_gsizes(2) = 200
         array_of_distribs(2) = MPI_DISTRIBUTE_NONE
5
         array_of_dargs(2) = 0
6
         array_of_gsizes(3) = 300
7
         array_of_distribs(3) = MPI_DISTRIBUTE_BLOCK
8
         array_of_dargs(3) = MPI_DISTRIBUTE_DFLT_DARG
9
         array_of_psizes(1) = 2
10
         array_of_psizes(2) = 1
11
         array_of_psizes(3) = 3
12
         call MPI_COMM_SIZE(MPI_COMM_WORLD, size, ierr)
13
         call MPI_COMM_RANK(MPI_COMM_WORLD, rank, ierr)
14
         call MPI_TYPE_CREATE_DARRAY(size, rank, ndims, array_of_gsizes, &
15
              array_of_distribs, array_of_dargs, array_of_psizes,
16
              MPI_ORDER_FORTRAN, oldtype, newtype, ierr)
17
```

## 4.1.5 Address and Size Functions

The displacements in a general datatype are relative to some initial buffer address. **Absolute addresses** can be substituted for these displacements: we treat them as displacements relative to "address zero," the start of the address space. This initial address zero is indicated by the constant MPI\_BOTTOM. Thus, a datatype can specify the absolute address of the entries in the communication buffer, in which case the buf argument is passed the value MPI\_BOTTOM.

The address of a location in memory can be found by invoking the function  $\mathsf{MPI\_GET\_ADDRESS}$ .

```
MPI_GET_ADDRESS(location, address)
```

This function replaces MPI\_ADDRESS, whose use is deprecated. See also Chapter 15. Returns the (byte) address of location.

Advice to users. Current Fortran MPI codes will run unmodified, and will port to any system. However, they may fail if addresses larger than  $2^{32} - 1$  are used in the program. New codes should be written so that they use the new functions.

This provides compatibility with C/C++ and avoids errors on 64 bit architectures. However, such newly written codes may need to be (slightly) rewritten to port to old Fortran 77 environments that do not support KIND declarations. (*End of advice to users.*)

**Example 4.8** Using MPI\_GET\_ADDRESS for an array.

```
REAL A(100,100)
   INTEGER(KIND=MPI_ADDRESS_KIND) I1, I2, DIFF
   CALL MPI_GET_ADDRESS(A(1,1), I1, IERROR)
   CALL MPI_GET_ADDRESS(A(10,10), I2, IERROR)
   DIFF = I2 - I1
! The value of DIFF is 909*sizeofreal; the values of I1 and I2 are
! implementation dependent.
```

Advice to users. C users may be tempted to avoid the usage of MPI\_GET\_ADDRESS and rely on the availability of the address operator &. Note, however, that & cast-expression is a pointer, not an address. ISO C does not require that the value of a pointer (or the pointer cast to int) be the absolute address of the object pointed at — although this is commonly the case. Furthermore, referencing may not have a unique definition on machines with a segmented address space. The use of MPI\_GET\_ADDRESS to "reference" C variables guarantees portability to such machines as well. (End of advice to users.)

Advice to users. To prevent problems with the argument copying and register optimization done by Fortran compilers, please note the hints in subsections "Problems Due to Data Copying and Sequence Association," and "A Problem with Register Optimization" in Section 16.2.2 on pages 482 and 485. (End of advice to users.)

The following auxiliary function provides useful information on derived datatypes.

MPI\_TYPE\_SIZE returns the total size, in bytes, of the entries in the type signature associated with datatype; i.e., the total size of the data in a message that would be created with this datatype. Entries that occur multiple times in the datatype are counted with their multiplicity.

# 4.1.6 Lower-Bound and Upper-Bound Markers

It is often convenient to define explicitly the lower bound and upper bound of a type map, and override the definition given on page 96. This allows one to define a datatype that has "holes" at its beginning or its end, or a datatype with entries that extend above the upper bound or below the lower bound. Examples of such usage are provided in Section 4.1.14. Also, the user may want to overide the alignment rules that are used to compute upper bounds and extents. E.g., a C compiler may allow the user to overide default alignment rules for some of the structures within a program. The user has to specify explicitly the bounds of the datatypes that match these structures.

To achieve this, we add two additional "pseudo-datatypes," MPI\_LB and MPI\_UB, that can be used, respectively, to mark the lower bound or the upper bound of a datatype. These pseudo-datatypes occupy no space  $(extent(MPI_LB) = extent(MPI_UB) = 0)$ . They do not affect the size or count of a datatype, and do not affect the content of a message created with this datatype. However, they do affect the definition of the extent of a datatype and, therefore, affect the outcome of a replication of this datatype by a datatype constructor.

**Example 4.9** Let D = (-3, 0, 6); T =  $(MPI\_LB, MPI\_INT, MPI\_UB)$ , and B = (1, 1, 1). Then a call to  $MPI\_TYPE\_STRUCT(3, B, D, T, type1)$  creates a new datatype that has an extent of 9 (from -3 to 5, 5 included), and contains an integer at displacement 0. This is the datatype defined by the sequence  $\{(lb, -3), (int, 0), (ub, 6)\}$ . If this type is replicated twice by a call to  $MPI\_TYPE\_CONTIGUOUS(2, type1, type2)$  then the newly created type can be described by the sequence  $\{(lb, -3), (int, 0), (int, 9), (ub, 15)\}$ . (An entry of type ub can be deleted if there is another entry of type ub with a higher displacement; an entry of type lb can be deleted if there is another entry of type lb with a lower displacement.)

In general, if

$$Typemap = \{(type_0, disp_0), ..., (type_{n-1}, disp_{n-1})\},\$$

then the **lower bound** of *Typemap* is defined to be

$$lb(Typemap) = \begin{cases} \min_{j} disp_{j} & \text{if no entry has basic type lb} \\ \min_{j} \{disp_{j} \text{ such that } type_{j} = \mathsf{lb} \} & \text{otherwise} \end{cases}$$

Similarly, the **upper bound** of *Typemap* is defined to be

$$ub(Typemap) = \begin{cases} \max_{j} disp_{j} + sizeof(type_{j}) + \epsilon & \text{if no entry has basic type ub} \\ \max_{j} \{disp_{j} \text{ such that } type_{j} = \text{ub} \} & \text{otherwise} \end{cases}$$

Then

$$extent(Typemap) = ub(Typemap) - lb(Typemap)$$

If  $type_i$  requires alignment to a byte address that is a multiple of  $k_i$ , then  $\epsilon$  is the least non-negative increment needed to round extent(Typemap) to the next multiple of  $\max_i k_i$ .

The formal definitions given for the various datatype constructors apply now, with the amended definition of **extent**.

## 4.1.7 Extent and Bounds of Datatypes

The following function replaces the three functions MPI\_TYPE\_UB, MPI\_TYPE\_LB and MPI\_TYPE\_EXTENT. It also returns address sized integers, in the Fortran binding. The use of MPI\_TYPE\_UB, MPI\_TYPE\_LB and MPI\_TYPE\_EXTENT is deprecated.

# MPI\_TYPE\_GET\_EXTENT(datatype, lb, extent)

```
IN datatype datatype to get information on (handle)

OUT lb lower bound of datatype (integer)

OUT extent extent of datatype (integer)
```

```
MPI_TYPE_GET_EXTENT(DATATYPE, LB, EXTENT, IERROR)
    INTEGER DATATYPE, IERROR
    INTEGER(KIND = MPI_ADDRESS_KIND) LB, EXTENT
```

Returns the lower bound and the extent of datatype (as defined in Section 4.1.6 on page 96).

MPI allows one to change the extent of a datatype, using lower bound and upper bound markers (MPI\_LB and MPI\_UB). This is useful, as it allows to control the stride of successive datatypes that are replicated by datatype constructors, or are replicated by the count argument in a send or receive call. However, the current mechanism for achieving it is painful; also it is restrictive. MPI\_LB and MPI\_UB are "sticky": once present in a datatype, they cannot be overridden (e.g., the upper bound can be moved up, by adding a new MPI\_UB marker, but cannot be moved down below an existing MPI\_UB marker). A new type constructor is provided to facilitate these changes. The use of MPI\_LB and MPI\_UB is deprecated.

## MPI\_TYPE\_CREATE\_RESIZED(oldtype, lb, extent, newtype)

IN	oldtype	input datatype (handle)	
IN	lb	new lower bound of datatype (integer)	
IN	extent	new extent of datatype (integer)	
OUT	newtype	output datatype (handle)	

```
MPI_TYPE_CREATE_RESIZED(OLDTYPE, LB, EXTENT, NEWTYPE, IERROR)
INTEGER OLDTYPE, NEWTYPE, IERROR
INTEGER(KIND=MPI_ADDRESS_KIND) LB, EXTENT
```

Returns in newtype a handle to a new datatype that is identical to oldtype, except that the lower bound of this new datatype is set to be lb, and its upper bound is set to be lb + extent. Any previous lb and ub markers are erased, and a new pair of lower bound and upper bound markers are put in the positions indicated by the lb and extent arguments. This affects the behavior of the datatype when used in communication operations, with count > 1, and when used in the construction of new derived datatypes.

Advice to users. It is strongly recommended that users use these two new functions, rather than the old MPI-1 functions to set and access lower bound, upper bound and extent of datatypes. (End of advice to users.)

# 4.1.8 True Extent of Datatypes

Suppose we implement gather (see also Section 5.5 on page 139) as a spanning tree implemented on top of point-to-point routines. Since the receive buffer is only valid on the root process, one will need to allocate some temporary space for receiving data on intermediate nodes. However, the datatype extent cannot be used as an estimate of the amount of space that needs to be allocated, if the user has modified the extent using the MPI\_UB and MPI\_LB values. A function is provided which returns the true extent of the datatype.

```
MPI_TYPE_GET_TRUE_EXTENT(datatype, true_lb, true_extent)
```

```
IN
                                      datatype to get information on (handle)
           datatype
 OUT
          true_lb
                                      true lower bound of datatype (integer)
 OUT
          true_extent
                                      true size of datatype (integer)
int MPI_Type_get_true_extent(MPI_Datatype datatype, MPI_Aint *true_lb,
              MPI_Aint *true_extent)
MPI_TYPE_GET_TRUE_EXTENT(DATATYPE, TRUE_LB, TRUE_EXTENT, IERROR)
    INTEGER DATATYPE, IERROR
    INTEGER(KIND = MPI_ADDRESS_KIND) TRUE_LB, TRUE_EXTENT
{void MPI::Datatype::Get_true_extent(MPI::Aint& true_lb,
              MPI::Aint& true_extent) const (binding deprecated, see Section 15.2)
              }
```

true\_lb returns the offset of the lowest unit of store which is addressed by the datatype, i.e., the lower bound of the corresponding typemap, ignoring MPI\_LB markers. true\_extent returns the true size of the datatype, i.e., the extent of the corresponding typemap, ignoring MPI\_LB and MPI\_UB markers, and performing no rounding for alignment. If the typemap associated with datatype is

```
Typemap = \{(type_0, disp_0), \dots, (type_{n-1}, disp_{n-1})\}
```

Then

```
true\_lb(Typemap) = min_j \{ disp_j : type_j \neq \mathbf{lb}, \mathbf{ub} \},

true\_ub(Typemap) = max_j \{ disp_j + sizeof(type_j) : type_j \neq \mathbf{lb}, \mathbf{ub} \},
```

and

```
true\_extent(Typemap) = true\_ub(Typemap) - true\_lb(typemap).
```

(Readers should compare this with the definitions in Section 4.1.6 on page 96 and Section 4.1.7 on page 97, which describe the function MPI\_TYPE\_GET\_EXTENT.)

The true\_extent is the minimum number of bytes of memory necessary to hold a datatype, uncompressed.

#### 4.1.9 Commit and Free

A datatype object has to be **committed** before it can be used in a communication. As an argument in datatype constructors, uncommitted and also committed datatypes can be used. There is no need to commit basic datatypes. They are "pre-committed."

The commit operation commits the datatype, that is, the formal description of a communication buffer, not the content of that buffer. Thus, after a datatype has been committed, it can be repeatedly reused to communicate the changing content of a buffer or, indeed, the content of different buffers, with different starting addresses.

Advice to implementors. The system may "compile" at commit time an internal representation for the datatype that facilitates communication, e.g. change from a compacted representation to a flat representation of the datatype, and select the most convenient transfer mechanism. (End of advice to implementors.)

MPI\_TYPE\_COMMIT will accept a committed datatype; in this case, it is equivalent to a no-op.

**Example 4.10** The following code fragment gives examples of using MPI\_TYPE\_COMMIT.

21

22

23

24 25

26

27

28

29

30

31 32

33 34

37

38

41

```
1
     type2 = type1
2
                     ! type2 can be used for communication
3
                    ! (it is a handle to same object as type1)
4
     CALL MPI_TYPE_VECTOR(3, 5, 4, MPI_REAL, type1, ierr)
5
                    ! new uncommitted type object created
6
     CALL MPI_TYPE_COMMIT(type1, ierr)
7
                     ! now type1 can be used anew for communication
8
9
10
     MPI_TYPE_FREE(datatype)
11
       INOUT
12
                datatype
                                           datatype that is freed (handle)
13
14
     int MPI_Type_free(MPI_Datatype *datatype)
15
     MPI_TYPE_FREE(DATATYPE, IERROR)
16
         INTEGER DATATYPE, IERROR
17
18
     {void MPI::Datatype::Free() (binding deprecated, see Section 15.2) }
19
```

Marks the datatype object associated with datatype for deallocation and sets datatype to MPI\_DATATYPE\_NULL. Any communication that is currently using this datatype will complete normally. Freeing a datatype does not affect any other datatype that was built from the freed datatype. The system behaves as if input datatype arguments to derived datatype constructors are passed by value.

Advice to implementors. The implementation may keep a reference count of active communications that use the datatype, in order to decide when to free it. Also, one may implement constructors of derived datatypes so that they keep pointers to their datatype arguments, rather then copying them. In this case, one needs to keep track of active datatype definition references in order to know when a datatype object can be freed. (End of advice to implementors.)

### 4.1.10 Duplicating a Datatype

```
35
36
     MPI_TYPE_DUP(type, newtype)
       IN
                 type
                                             datatype (handle)
       OUT
                                             copy of type (handle)
                 newtype
39
40
     int MPI_Type_dup(MPI_Datatype type, MPI_Datatype *newtype)
42
     MPI_TYPE_DUP(TYPE, NEWTYPE, IERROR)
43
          INTEGER TYPE, NEWTYPE, IERROR
44
     {MPI::Datatype MPI::Datatype::Dup() const (binding deprecated, see Section 15.2) }
45
46
          MPI_TYPE_DUP is a type constructor which duplicates the existing
47
     type with associated key values. For each key value, the respective copy callback function
48
```

determines the attribute value associated with this key in the new communicator; one particular action that a copy callback may take is to delete the attribute from the new datatype. Returns in newtype a new datatype with exactly the same properties as type and any copied cached information, see Section 6.7.4 on page 233. The new datatype has identical upper bound and lower bound and yields the same net result when fully decoded with the functions in Section 4.1.13. The newtype has the same committed state as the old type.

# 4.1.11 Use of General Datatypes in Communication

Handles to derived datatypes can be passed to a communication call wherever a datatype argument is required. A call of the form MPI\_SEND(buf, count, datatype, ...), where count > 1, is interpreted as if the call was passed a new datatype which is the concatenation of count copies of datatype. Thus, MPI\_SEND(buf, count, datatype, dest, tag, comm) is equivalent to,

```
MPI_TYPE_CONTIGUOUS(count, datatype, newtype)
MPI_TYPE_COMMIT(newtype)
MPI_SEND(buf, 1, newtype, dest, tag, comm).
```

Similar statements apply to all other communication functions that have a count and datatype argument.

Suppose that a send operation MPI\_SEND(buf, count, datatype, dest, tag, comm) is executed, where datatype has type map,

```
\{(type_0, disp_0), ..., (type_{n-1}, disp_{n-1})\},\
```

and extent extent. (Empty entries of "pseudo-type" MPI\_UB and MPI\_LB are not listed in the type map, but they affect the value of extent.) The send operation sends  $n \cdot \text{count}$  entries, where entry  $i \cdot n + j$  is at location  $addr_{i,j} = \text{buf} + extent \cdot i + disp_j$  and has type  $type_j$ , for i = 0, ..., count - 1 and j = 0, ..., n - 1. These entries need not be contiguous, nor distinct; their order can be arbitrary.

The variable stored at address  $addr_{i,j}$  in the calling program should be of a type that matches  $type_j$ , where type matching is defined as in Section 3.3.1. The message sent contains  $n \cdot \text{count}$  entries, where entry  $i \cdot n + j$  has type  $type_j$ .

Similarly, suppose that a receive operation MPI\_RECV(buf, count, datatype, source, tag, comm, status) is executed, where datatype has type map,

```
\{(type_0, disp_0), ..., (type_{n-1}, disp_{n-1})\},\
```

with extent extent. (Again, empty entries of "pseudo-type" MPI\_UB and MPI\_LB are not listed in the type map, but they affect the value of extent.) This receive operation receives  $n \cdot \text{count}$  entries, where entry  $i \cdot n + j$  is at location buf  $+ extent \cdot i + disp_j$  and has type  $type_j$ . If the incoming message consists of k elements, then we must have  $k \leq n \cdot \text{count}$ ; the  $i \cdot n + j$ -th element of the message should have a type that matches  $type_j$ .

Type matching is defined according to the type signature of the corresponding datatypes, that is, the sequence of basic type components. Type matching does not depend on some aspects of the datatype definition, such as the displacements (layout in memory) or the intermediate types used.

**Example 4.11** This example shows that type matching is defined in terms of the basic types that a derived type consists of.

. . . CALL MPI\_TYPE\_CONTIGUOUS( 2, MPI\_REAL, type2, ...) CALL MPI\_TYPE\_CONTIGUOUS( 4, MPI\_REAL, type4, ...) CALL MPI\_TYPE\_CONTIGUOUS( 2, type2, type22, ...) CALL MPI\_SEND( a, 4, MPI\_REAL, ...) CALL MPI\_SEND( a, 2, type2, ...) CALL MPI\_SEND( a, 1, type22, ...) CALL MPI\_SEND( a, 1, type4, ...) CALL MPI\_RECV( a, 4, MPI\_REAL, ...) CALL MPI\_RECV( a, 2, type2, ...) CALL MPI\_RECV( a, 1, type22, ...) CALL MPI\_RECV( a, 1, type4, ...) 

Each of the sends matches any of the receives.

A datatype may specify overlapping entries. The use of such a datatype in a receive operation is erroneous. (This is erroneous even if the actual message received is short enough not to write any entry more than once.)

Suppose that MPI\_RECV(buf, count, datatype, dest, tag, comm, status) is executed, where datatype has type map,

```
\{(type_0, disp_0), ..., (type_{n-1}, disp_{n-1})\}.
```

The received message need not fill all the receive buffer, nor does it need to fill a number of locations which is a multiple of n. Any number, k, of basic elements can be received, where  $0 \le k \le \mathsf{count} \cdot n$ . The number of basic elements received can be retrieved from status using the query function MPI\_GET\_ELEMENTS.

### MPI\_GET\_ELEMENTS( status, datatype, count)

```
    IN status return status of receive operation (Status)
    IN datatype datatype used by receive operation (handle)
    OUT count number of received basic elements (integer)
```

int MPI\_Get\_elements(MPI\_Status \*status, MPI\_Datatype datatype, int \*count)

MPI\_GET\_ELEMENTS(STATUS, DATATYPE, COUNT, IERROR)

INTEGER STATUS(MPI\_STATUS\_SIZE), DATATYPE, COUNT, IERROR

{int MPI::Status::Get\_elements(const MPI::Datatype& datatype) const (binding deprecated, see Section 15.2) }

The previously defined function, MPI\_GET\_COUNT (Section 3.2.5), has a different behavior. It returns the number of "top-level entries" received, i.e. the number of "copies" of type datatype. In the previous example, MPI\_GET\_COUNT may return any integer

value k, where  $0 \le k \le \text{count}$ . If MPI\_GET\_COUNT returns k, then the number of basic elements received (and the value returned by MPI\_GET\_ELEMENTS) is  $n \cdot k$ . If the number of basic elements received is not a multiple of n, that is, if the receive operation has not received an integral number of datatype "copies," then MPI\_GET\_COUNT returns the value MPI\_UNDEFINED. The datatype argument should match the argument provided by the receive call that set the status variable.

Example 4.12 Usage of MPI\_GET\_COUNT and MPI\_GET\_ELEMENTS.

```
CALL MPI_TYPE_CONTIGUOUS(2, MPI_REAL, Type2, ierr)
CALL MPI_TYPE_COMMIT(Type2, ierr)
CALL MPI_COMM_RANK(comm, rank, ierr)
IF (rank.EQ.0) THEN
      CALL MPI_SEND(a, 2, MPI_REAL, 1, 0, comm, ierr)
      CALL MPI_SEND(a, 3, MPI_REAL, 1, 0, comm, ierr)
ELSE IF (rank.EQ.1) THEN
      CALL MPI_RECV(a, 2, Type2, 0, 0, comm, stat, ierr)
      CALL MPI_GET_COUNT(stat, Type2, i, ierr)
                                                   ! returns i=1
      CALL MPI_GET_ELEMENTS(stat, Type2, i, ierr) ! returns i=2
      CALL MPI_RECV(a, 2, Type2, 0, 0, comm, stat, ierr)
      CALL MPI_GET_COUNT(stat, Type2, i, ierr)
                                                   ! returns i=MPI_UNDEFINED
      CALL MPI_GET_ELEMENTS(stat, Type2, i, ierr) ! returns i=3
END IF
```

The function MPI\_GET\_ELEMENTS can also be used after a probe to find the number of elements in the probed message. Note that the two functions MPI\_GET\_COUNT and MPI\_GET\_ELEMENTS return the same values when they are used with basic datatypes.

Rationale. The extension given to the definition of MPI\_GET\_COUNT seems natural: one would expect this function to return the value of the count argument, when the receive buffer is filled. Sometimes datatype represents a basic unit of data one wants to transfer, for example, a record in an array of records (structures). One should be able to find out how many components were received without bothering to divide by the number of elements in each component. However, on other occasions, datatype is used to define a complex layout of data in the receiver memory, and does not represent a basic unit of data for transfers. In such cases, one needs to use the function MPI\_GET\_ELEMENTS. (End of rationale.)

Advice to implementors. The definition implies that a receive cannot change the value of storage outside the entries defined to compose the communication buffer. In particular, the definition implies that padding space in a structure should not be modified when such a structure is copied from one process to another. This would prevent the obvious optimization of copying the structure, together with the padding, as one contiguous block. The implementation is free to do this optimization when it does not impact the outcome of the computation. The user can "force" this optimization by explicitly including padding as part of the message. (End of advice to implementors.)

4.1.12 Correct Use of Addresses

Successively declared variables in C or Fortran are not necessarily stored at contiguous locations. Thus, care must be exercised that displacements do not cross from one variable to another. Also, in machines with a segmented address space, addresses are not unique and address arithmetic has some peculiar properties. Thus, the use of **addresses**, that is, displacements relative to the start address MPLBOTTOM, has to be restricted.

Variables belong to the same **sequential storage** if they belong to the same array, to the same COMMON block in Fortran, or to the same structure in C. Valid addresses are defined recursively as follows:

- 1. The function MPI\_GET\_ADDRESS returns a valid address, when passed as argument a variable of the calling program.
- 2. The buf argument of a communication function evaluates to a valid address, when passed as argument a variable of the calling program.
- 3. If v is a valid address, and i is an integer, then v+i is a valid address, provided v and v+i are in the same sequential storage.
- 4. If v is a valid address then  $MPI_BOTTOM + v$  is a valid address.

A correct program uses only valid addresses to identify the locations of entries in communication buffers. Furthermore, if u and v are two valid addresses, then the (integer) difference u - v can be computed only if both u and v are in the same sequential storage. No other arithmetic operations can be meaningfully executed on addresses.

The rules above impose no constraints on the use of derived datatypes, as long as they are used to define a communication buffer that is wholly contained within the same sequential storage. However, the construction of a communication buffer that contains variables that are not within the same sequential storage must obey certain restrictions. Basically, a communication buffer with variables that are not within the same sequential storage can be used only by specifying in the communication call buf = MPI\_BOTTOM, count = 1, and using a datatype argument where all displacements are valid (absolute) addresses.

Advice to users. It is not expected that MPI implementations will be able to detect erroneous, "out of bound" displacements — unless those overflow the user address space — since the MPI call may not know the extent of the arrays and records in the host program. (End of advice to users.)

Advice to implementors. There is no need to distinguish (absolute) addresses and (relative) displacements on a machine with contiguous address space: MPI\_BOTTOM is zero, and both addresses and displacements are integers. On machines where the distinction is required, addresses are recognized as expressions that involve MPI\_BOTTOM. (End of advice to implementors.)

## 4.1.13 Decoding a Datatype

MPI datatype objects allow users to specify an arbitrary layout of data in memory. There are several cases where accessing the layout information in opaque datatype objects would

be useful. The opaque datatype object has found a number of uses outside MPI. Furthermore, a number of tools wish to display internal information about a datatype. To achieve this, datatype decoding functions are provided. The two functions in this section are used together to decode datatypes to recreate the calling sequence used in their initial definition. These can be used to allow a user to determine the type map and type signature of a datatype.

MPI\_TYPE\_GET\_ENVELOPE(datatype, num\_integers, num\_addresses, num\_datatypes, combiner)

IN	datatype	datatype to access (handle)
OUT	num_integers	number of input integers used in the call constructing combiner (non-negative integer)
OUT	num_addresses	number of input addresses used in the call constructing combiner (non-negative integer)
OUT	num_datatypes	number of input data types used in the call constructing combiner (non-negative integer)
OUT	combiner	combiner (state)

MPI\_TYPE\_GET\_ENVELOPE(DATATYPE, NUM\_INTEGERS, NUM\_ADDRESSES, NUM\_DATATYPES, COMBINER, IERROR)

INTEGER DATATYPE, NUM\_INTEGERS, NUM\_ADDRESSES, NUM\_DATATYPES, COMBINER, IERROR

For the given datatype, MPI\_TYPE\_GET\_ENVELOPE returns information on the number and type of input arguments used in the call that created the datatype. The number-of-arguments values returned can be used to provide sufficiently large arrays in the decoding routine MPI\_TYPE\_GET\_CONTENTS. This call and the meaning of the returned values is described below. The combiner reflects the MPI datatype constructor call that was used in creating datatype.

Rationale. By requiring that the combiner reflect the constructor used in the creation of the datatype, the decoded information can be used to effectively recreate the calling sequence used in the original creation. One call is effectively the same as another when the information obtained from MPI\_TYPE\_GET\_CONTENTS may be used with either to produce the same outcome. C calls MPI\_Type\_hindexed and MPI\_Type\_create\_hindexed are always effectively the same while the Fortran call MPI\_TYPE\_HINDEXED will be different than either of these in some MPI implementations. This is the most useful information and was felt to be reasonable even though it constrains implementations to remember the original constructor sequence even if the internal representation is different.

The decoded information keeps track of datatype duplications. This is important as one needs to distinguish between a predefined datatype and a dup of a predefined datatype. The former is a constant object that cannot be freed, while the latter is a derived datatype that can be freed. (End of rationale.)

The list below has the values that can be returned in combiner on the left and the call associated with them on the right.

MDI COMPINED NAMED	a named modefined determs
MPI_COMBINER_NAMED	a named predefined datatype
MPI_COMBINER_DUP	MPI_TYPE_DUP
MPI_COMBINER_CONTIGUOUS	MPI_TYPE_CONTIGUOUS
MPI_COMBINER_VECTOR	MPI_TYPE_VECTOR
MPI_COMBINER_HVECTOR_INTEGER	MPI_TYPE_HVECTOR from Fortran
MPI_COMBINER_HVECTOR	MPI_TYPE_HVECTOR from C or C++
	and in some case Fortran
	or MPI_TYPE_CREATE_HVECTOR
MPI_COMBINER_INDEXED	MPI_TYPE_INDEXED
MPI_COMBINER_HINDEXED_INTEGER	MPI_TYPE_HINDEXED from Fortran
MPI_COMBINER_HINDEXED	$MPI\_TYPE\_HINDEXED\ \mathrm{from}\ \mathrm{C}\ \mathrm{or}\ \mathrm{C}{+}{+}$
	and in some case Fortran
	or MPI_TYPE_CREATE_HINDEXED
MPI_COMBINER_INDEXED_BLOCK	MPI_TYPE_CREATE_INDEXED_BLOCK
MPI_COMBINER_STRUCT_INTEGER	MPI_TYPE_STRUCT from Fortran
MPI_COMBINER_STRUCT	MPI_TYPE_STRUCT from C or C++
	and in some case Fortran
	or MPI_TYPE_CREATE_STRUCT
MPI_COMBINER_SUBARRAY	MPI_TYPE_CREATE_SUBARRAY
MPI_COMBINER_DARRAY	MPI_TYPE_CREATE_DARRAY
MPI_COMBINER_F90_REAL	MPI_TYPE_CREATE_F90_REAL
MPI_COMBINER_F90_COMPLEX	MPI_TYPE_CREATE_F90_COMPLEX
MPI_COMBINER_F90_INTEGER	MPI_TYPE_CREATE_F90_INTEGER
IVIFI_COIVIDIIVER_F9U_IIVI EGER	IVIFI_ I IF L_CINLATE_F90_INTEGEN

MPI\_COMBINER\_RESIZED

Table 4.1: combiner values returned from MPI\_TYPE\_GET\_ENVELOPE

MPI\_TYPE\_CREATE\_RESIZED

If combiner is MPI\_COMBINER\_NAMED then datatype is a named predefined datatype. For deprecated calls with address arguments, we sometimes need to differentiate whether the call used an integer or an address size argument. For example, there are two combiners for hvector: MPI\_COMBINER\_HVECTOR\_INTEGER and MPI\_COMBINER\_HVECTOR. The former is used if it was the MPI-1 call from Fortran, and the latter is used if it was the MPI-1 call from C or C++. However, on systems where MPI\_ADDRESS\_KIND =MPI\_INTEGER\_KIND (i.e., where integer arguments and address size arguments are the same), the combiner MPI\_COMBINER\_HVECTOR may be returned for a datatype constructed by a call to MPI\_TYPE\_HVECTOR from Fortran. Similarly, MPI\_COMBINER\_HINDEXED may be returned for a datatype constructed by a call to MPI\_TYPE\_HINDEXED from Fortran, and MPI\_COMBINER\_STRUCT may be returned for a datatype constructed by a call to MPI\_TYPE\_STRUCT from Fortran. On such systems, one need not differentiate construc-

tors that take address size arguments from constructors that take integer arguments, since these are the same. The preferred calls all use address sized arguments so two combiners are not required for them.

Rationale. For recreating the original call, it is important to know if address information may have been truncated. The deprecated calls from Fortran for a few routines could be subject to truncation in the case where the default INTEGER size is smaller than the size of an address. (*End of rationale*.)

The actual arguments used in the creation call for a datatype can be obtained from the call:

 $\label{eq:max_integers} MPI\_TYPE\_GET\_CONTENTS (datatype, max\_integers, max\_addresses, max\_datatypes, array\_of\_integers, array\_of\_addresses, array\_of\_datatypes)$ 

IN	datatype	datatype to access (handle)
IN	max_integers	number of elements in $array\_of\_integers$ (non-negative integer)
IN	max_addresses	$number\ of\ elements\ in\ {\tt array\_of\_addresses}\ (non-negative\ integer)$
IN	max_datatypes	$number\ of\ elements\ in\ {\tt array\_of\_datatypes}\ (non-negative\ integer)$
OUT	array_of_integers	contains integer arguments used in constructing datatype (array of integers)
OUT	array_of_addresses	contains address arguments used in constructing datatype (array of integers)
OUT	array_of_datatypes	contains datatype arguments used in constructing datatype (array of handles)

MPI\_TYPE\_GET\_CONTENTS(DATATYPE, MAX\_INTEGERS, MAX\_ADDRESSES, MAX\_DATATYPES, ARRAY\_OF\_INTEGERS, ARRAY\_OF\_ADDRESSES, ARRAY\_OF\_DATATYPES, IERROR)

INTEGER DATATYPE, MAX\_INTEGERS, MAX\_ADDRESSES, MAX\_DATATYPES,
ARRAY\_OF\_INTEGERS(\*), ARRAY\_OF\_DATATYPES(\*), IERROR
INTEGER(KIND=MPI\_ADDRESS\_KIND) ARRAY\_OF\_ADDRESSES(\*)

datatype must be a predefined unnamed or a derived datatype; the call is erroneous if datatype is a predefined named datatype.

The values given for max\_integers, max\_addresses, and max\_datatypes must be at least as large as the value returned in num\_integers, num\_addresses, and num\_datatypes, respectively, in the call MPI\_TYPE\_GET\_ENVELOPE for the same datatype argument.

Rationale. The arguments max\_integers, max\_addresses, and max\_datatypes allow for error checking in the call. (End of rationale.)

The datatypes returned in array\_of\_datatypes are handles to datatype objects that are equivalent to the datatypes used in the original construction call. If these were derived datatypes, then the returned datatypes are new datatype objects, and the user is responsible for freeing these datatypes with MPI\_TYPE\_FREE. If these were predefined datatypes, then the returned datatype is equal to that (constant) predefined datatype and cannot be freed.

The committed state of returned derived datatypes is undefined, i.e., the datatypes may or may not be committed. Furthermore, the content of attributes of returned datatypes is undefined.

Note that MPI\_TYPE\_GET\_CONTENTS can be invoked with a datatype argument that was constructed using MPI\_TYPE\_CREATE\_F90\_REAL, MPI\_TYPE\_CREATE\_F90\_INTEGER, or MPI\_TYPE\_CREATE\_F90\_COMPLEX (an unnamed predefined datatype). In such a case, an empty array\_of\_datatypes is returned.

Rationale. The definition of datatype equivalence implies that equivalent predefined datatypes are equal. By requiring the same handle for named predefined datatypes, it is possible to use the == or .EQ. comparison operator to determine the datatype involved. (End of rationale.)

Advice to implementors. The datatypes returned in array\_of\_datatypes must appear to the user as if each is an equivalent copy of the datatype used in the type constructor call. Whether this is done by creating a new datatype or via another mechanism such as a reference count mechanism is up to the implementation as long as the semantics are preserved. (End of advice to implementors.)

Rationale. The committed state and attributes of the returned datatype is deliberately left vague. The datatype used in the original construction may have been modified since its use in the constructor call. Attributes can be added, removed, or modified as well as having the datatype committed. The semantics given allow for a reference count implementation without having to track these changes. (End of rationale.)

In the deprecated datatype constructor calls, the address arguments in Fortran are of type INTEGER. In the preferred calls, the address arguments are of type INTEGER(KIND=MPI\_ADDRESS\_KIND). The call MPI\_TYPE\_GET\_CONTENTS returns all addresses in an argument of type INTEGER(KIND=MPI\_ADDRESS\_KIND). This is true even if the deprecated calls were used. Thus, the location of values returned can be thought of as being returned by the C bindings. It can also be determined by examining the preferred calls for datatype constructors for the deprecated calls that involve addresses.

 PARAMETER (LARGE = 1000)

4

5

7

12

13

14

15

16

18

19

20

21 22

23 24

26

27

28

29

30

33

34

35

36

37

38

39

41

42

43

44

45 46

Rationale. By having all address arguments returned in the array\_of\_addresses argument, the result from a C and Fortran decoding of a datatype gives the result in the same argument. It is assumed that an integer of type INTEGER(KIND=MPI\_ADDRESS\_KIND) will be at least as large as the INTEGER argument used in datatype construction with the old MPI-1 calls so no loss of information will occur. (End of rationale.)

The following defines what values are placed in each entry of the returned arrays depending on the datatype constructor used for datatype. It also specifies the size of the arrays needed which is the values returned by MPI\_TYPE\_GET\_ENVELOPE. In Fortran, the following calls were made:

```
INTEGER TYPE, NI, NA, ND, COMBINER, I(LARGE), D(LARGE), IERROR
      INTEGER(KIND=MPI_ADDRESS_KIND) A(LARGE)
!
      CONSTRUCT DATATYPE TYPE (NOT SHOWN)
      CALL MPI_TYPE_GET_ENVELOPE(TYPE, NI, NA, ND, COMBINER, IERROR)
      IF ((NI .GT. LARGE) .OR. (NA .GT. LARGE) .OR. (ND .GT. LARGE)) THEN
        WRITE (*, *) "NI, NA, OR ND = ", NI, NA, ND, &
        " RETURNED BY MPI_TYPE_GET_ENVELOPE IS LARGER THAN LARGE = ", LARGE
        CALL MPI_ABORT(MPI_COMM_WORLD, 99, IERROR)
      CALL MPI_TYPE_GET_CONTENTS(TYPE, NI, NA, ND, I, A, D, IERROR)
or in C the analogous calls of:
#define LARGE 1000
int ni, na, nd, combiner, i[LARGE];
MPI_Aint a[LARGE];
MPI_Datatype type, d[LARGE];
/* construct datatype type (not shown) */
MPI_Type_get_envelope(type, &ni, &na, &nd, &combiner);
if ((ni > LARGE) || (na > LARGE) || (nd > LARGE)) {
  fprintf(stderr, "ni, na, or nd = %d %d %d returned by ", ni, na, nd);
  fprintf(stderr, "MPI_Type_get_envelope is larger than LARGE = %d\n",
          LARGE);
 MPI_Abort(MPI_COMM_WORLD, 99);
};
MPI_Type_get_contents(type, ni, na, nd, i, a, d);
   The C++ code is in analogy to the C code above with the same values returned.
   In the descriptions that follow, the lower case name of arguments is used.
   If combiner is MPI_COMBINER_NAMED then it is erroneous to call
```

If combiner is  $\mathsf{MPI\_COMBINER\_DUP}$  then

Constructor argument	C & C++ location	Fortran location
oldtype	d[0]	D(1)
1 : 0 0 1	1	

```
and ni = 0, na = 0, nd = 1.
```

MPI\_TYPE\_GET\_CONTENTS.

 $^{22}$ 

If combiner is MPI\_COMBINER\_CONTIGUOUS then

Constructor argument	C & C++ location	Fortran location
count	i[0]	I(1)
oldtype	d[0]	D(1)

and ni = 1, na = 0, nd = 1.

If combiner is MPI\_COMBINER\_VECTOR then

Constructor argument	C & C++ location	Fortran location
count	i[0]	I(1)
blocklength	i[1]	I(2)
stride	i[2]	I(3)
oldtype	d[0]	D(1)

and ni = 3, na = 0, nd = 1.

If combiner is MPI\_COMBINER\_HVECTOR\_INTEGER or MPI\_COMBINER\_HVECTOR then

Constructor argument	C & C++ location	Fortran location
count	i[0]	I(1)
blocklength	i[1]	I(2)
stride	a[0]	A(1)
oldtype	d[0]	D(1)

and ni = 2, na = 1, nd = 1.

If combiner is MPI\_COMBINER\_INDEXED then

Constructor argument	C & C++ location	Fortran location
count	i[0]	I(1)
$array\_of\_blocklengths$	i[1] to $i[i[0]]$	I(2)  to  I(I(1)+1)
array_of_displacements	i[i[0]+1] to $i[2*i[0]]$	I(I(1)+2) to $I(2*I(1)+1)$
oldtype	d[0]	D(1)

and ni = 2\*count+1, na = 0, nd = 1.

If combiner is MPI\_COMBINER\_HINDEXED\_INTEGER or MPI\_COMBINER\_HINDEXED then

Constructor argument	C & C++ location	Fortran location
count	i[0]	I(1)
$array\_of\_blocklengths$	i[1] to i[i[0]]	I(2)  to  I(I(1)+1)
array_of_displacements	a[0]  to  a[i[0]-1]	A(1) to $A(I(1))$
oldtype	d[0]	D(1)

and ni = count+1, na = count, nd = 1.

If combiner is MPI\_COMBINER\_INDEXED\_BLOCK then

Constructor argument	C & C++ location	Fortran location
count	i[0]	I(1)
blocklength	i[1]	I(2)
$array\_of\_displacements$	i[2]  to  i[i[0]+1]	I(3)  to  I(I(1)+2)
oldtype	d[0]	D(1)

and ni = count+2, na = 0, nd = 1.

If combiner is MPI\_COMBINER\_STRUCT\_INTEGER or MPI\_COMBINER\_STRUCT then

Constructor argument	C & C++ location	Fortran location
count	i[0]	I(1)
$array\_of\_blocklengths$	i[1] to i[i[0]]	I(2)  to  I(I(1)+1)
array_of_displacements	a[0]  to  a[i[0]-1]	A(1) to $A(I(1))$
array_of_types	d[0] to $d[i[0]-1]$	D(1) to $D(I(1))$

and ni = count+1, na = count, nd = count.

If combiner is  $\mathsf{MPI\_COMBINER\_SUBARRAY}$  then

Constructor argument	C & C++ location	Fortran location
ndims	i[0]	I(1)
array_of_sizes	i[1] to $i[i[0]]$	I(2)  to  I(I(1)+1)
array_of_subsizes	i[i[0]+1]  to  i[2*i[0]]	I(I(1)+2) to $I(2*I(1)+1)$
array_of_starts	i[2*i[0]+1] to $i[3*i[0]]$	I(2*I(1)+2) to $I(3*I(1)+1)$
order	i[3*i[0]+1]	I(3*I(1)+2]
oldtype	d[0]	D(1)

and ni = 3\*ndims+2, na = 0, nd = 1.

If combiner is  $\mathsf{MPI}_\mathsf{COMBINER}_\mathsf{DARRAY}$  then

Constructor argument	C & C++ location	Fortran location
size	i[0]	I(1)
$\operatorname{rank}$	i[1]	I(2)
ndims	i[2]	I(3)
array_of_gsizes	i[3]  to  i[i[2]+2]	I(4)  to  I(I(3)+3)
$\operatorname{array\_of\_distribs}$	i[i[2]+3] to $i[2*i[2]+2]$	I(I(3)+4) to $I(2*I(3)+3)$
$\operatorname{array\_of\_dargs}$	i[2*i[2]+3] to $i[3*i[2]+2]$	I(2*I(3)+4) to $I(3*I(3)+3)$
array_of_psizes	i[3*i[2]+3] to $i[4*i[2]+2]$	I(3*I(3)+4) to $I(4*I(3)+3)$
order	i[4*i[2]+3]	I(4*I(3)+4)
oldtype	d[0]	D(1)

and ni = 4\*ndims+4, na = 0, nd = 1.

If combiner is MPI\_COMBINER\_F90\_REAL then

Constructor argument	C & C++ location	Fortran location
p	i[0]	I(1)
r	i[1]	I(2)

and ni = 2, na = 0, nd = 0.

If combiner is MPI\_COMBINER\_F90\_COMPLEX then

Constructor argument	C & C++ location	Fortran location
p	i[0]	I(1)
r	i[1]	I(2)

and ni = 2, na = 0, nd = 0.

If combiner is MPI\_COMBINER\_F90\_INTEGER then

Constructor argument	C & C++ location	Fortran location
r	i[0]	I(1)

and ni = 1, na = 0, nd = 0.

If combiner is MPI\_COMBINER\_RESIZED then

Cons	structor argument	C & C++ location	Fortran location
lb	<u> </u>	a[0]	A(1)
exte	nt	a[1]	A(2)
oldty		d[0]	D(1)
	i = 0, na = 2, nd =		
4.1.14	'		
The fo	ollowing examples il	lustrate the use of d	erived datatypes.
Exan	nple 4.13 Send and	receive a section of	a 3D array.
	REAL a(100,100,	100), e(9,9,9)	
			eslice, sizeofreal, myrank, ierr
	INTEGER status(		,, <u>-</u> , <u>-</u>
С	extract the se	ction a(1:17:2, 3	.11 2.10)
C	and store it is		.11, 2.10)
C	and store it i	1 e(:,:,:).	
	CALL MPI_COMM_R.	ANK(MPI_COMM_WORL	D, myrank, ierr)
			·
	CALL MPI_TYPE_E	XTENT( MPI_REAL,	sizeofreal, ierr)
C	create datatype	for a 1D section	
	CALL MPI_TYPE_V	ECTOR( 9, 1, 2, M	PI_REAL, oneslice, ierr)
~			
С	· -	for a 2D section	
	CALL MPI_IYPE_H	VECTUR(9, 1, 100*	sizeofreal, oneslice, twoslice, i
С	crosto dataturo	for the entire s	oction
C	· -	for the entire s	*100*sizeofreal, twoslice,
	OALL HIT_IIIL_II	threeslic	
		UIITEESTIC	e, lell)
	CALL MPT TYPE C	DMMIT( threeslice	. ierr)
			hreeslice, myrank, 0, e, 9*9*9,
			nk, O, MPI_COMM_WORLD, status, ie
		_	, , <u> </u>
Exan	ple 4.14 Copy the	(strictly) lower tria	ngular part of a matrix.
	DEAT ~ (100 100)	h(100 100)	
	REAL a(100,100)		) ]+
	•	·	), ltype, myrank, ierr
	INTEGER status(	TLT_SIMIOS_SIVE)	
С	copy lower tria	ngular part of ar	rav a
C		ngular part of ar	•
-		O F 0 01	<b>J</b>
	CALL MPI_COMM_R.	ANK(MPT COMM WORI.	D myrank ierr)

compute start and size of each column

```
1
      DO i=1, 100
                                                                                   2
        disp(i) = 100*(i-1) + i
        blocklen(i) = 100-i
      END DO
С
      create datatype for lower triangular part
      CALL MPI_TYPE_INDEXED( 100, blocklen, disp, MPI_REAL, ltype, ierr)
      CALL MPI_TYPE_COMMIT(ltype, ierr)
      CALL MPI_SENDRECV( a, 1, ltype, myrank, 0, b, 1,
                                                                                  11
                    ltype, myrank, 0, MPI_COMM_WORLD, status, ierr)
                                                                                  12
Example 4.15 Transpose a matrix.
                                                                                   13
                                                                                  14
      REAL a(100,100), b(100,100)
                                                                                   15
      INTEGER row, xpose, sizeofreal, myrank, ierr
                                                                                   16
      INTEGER status(MPI_STATUS_SIZE)
                                                                                   17
                                                                                   18
С
      transpose matrix a onto b
                                                                                   19
                                                                                  20
      CALL MPI_COMM_RANK(MPI_COMM_WORLD, myrank, ierr)
                                                                                  21
                                                                                  22
      CALL MPI_TYPE_EXTENT( MPI_REAL, sizeofreal, ierr)
                                                                                  23
                                                                                  ^{24}
С
      create datatype for one row
      CALL MPI_TYPE_VECTOR( 100, 1, 100, MPI_REAL, row, ierr)
                                                                                  26
                                                                                  27
С
      create datatype for matrix in row-major order
                                                                                  28
      CALL MPI_TYPE_HVECTOR( 100, 1, sizeofreal, row, xpose, ierr)
                                                                                  29
                                                                                  30
      CALL MPI_TYPE_COMMIT( xpose, ierr)
                                                                                  31
С
      send matrix in row-major order and receive in column major order
      CALL MPI_SENDRECV( a, 1, xpose, myrank, 0, b, 100*100,
                                                                                  34
                MPI_REAL, myrank, 0, MPI_COMM_WORLD, status, ierr)
                                                                                  35
                                                                                  36
Example 4.16 Another approach to the transpose problem:
                                                                                  37
      REAL a(100,100), b(100,100)
                                                                                  38
      INTEGER disp(2), blocklen(2), type(2), row, row1, sizeofreal
      INTEGER myrank, ierr
      INTEGER status(MPI_STATUS_SIZE)
                                                                                  42
      CALL MPI_COMM_RANK(MPI_COMM_WORLD, myrank, ierr)
                                                                                  43
                                                                                  44
С
      transpose matrix a onto b
                                                                                   45
                                                                                   46
                                                                                   47
      CALL MPI_TYPE_EXTENT( MPI_REAL, sizeofreal, ierr)
```

```
1
     С
           create datatype for one row
2
           CALL MPI_TYPE_VECTOR( 100, 1, 100, MPI_REAL, row, ierr)
4
     С
           create datatype for one row, with the extent of one real number
5
           disp(1) = 0
6
           disp(2) = size of real
7
           type(1) = row
           type(2) = MPI_UB
           blocklen(1) = 1
10
           blocklen(2) = 1
11
           CALL MPI_TYPE_STRUCT( 2, blocklen, disp, type, row1, ierr)
12
13
           CALL MPI_TYPE_COMMIT( row1, ierr)
14
15
     С
           send 100 rows and receive in column major order
16
           CALL MPI_SENDRECV( a, 100, row1, myrank, 0, b, 100*100,
17
                      MPI_REAL, myrank, 0, MPI_COMM_WORLD, status, ierr)
18
     Example 4.17 We manipulate an array of structures.
19
20
     struct Partstruct
21
        {
22
           int
                  class; /* particle class */
23
           double d[6]; /* particle coordinates */
24
           char
                  b[7]; /* some additional information */
        };
26
27
     struct Partstruct
                           particle[1000];
28
29
                  i, dest, rank, tag;
     int
30
    MPI_Comm
                  comm;
31
32
33
     /* build datatype describing structure */
34
35
    MPI_Datatype Particletype;
36
    MPI_Datatype type[3] = {MPI_INT, MPI_DOUBLE, MPI_CHAR};
37
     int
                  blocklen[3] = \{1, 6, 7\};
38
    MPI_Aint
                  disp[3];
    MPI_Aint
                  base;
40
41
     /* compute displacements of structure components */
43
44
    MPI_Address( particle, disp);
45
     MPI_Address( particle[0].d, disp+1);
46
     MPI_Address( particle[0].b, disp+2);
47
     base = disp[0];
48
```

```
1
for (i=0; i < 3; i++) disp[i] -= base;
                                                                                    2
MPI_Type_struct( 3, blocklen, disp, type, &Particletype);
   /* If compiler does padding in mysterious ways,
   the following may be safer */
MPI_Datatype type1[4] = {MPI_INT, MPI_DOUBLE, MPI_CHAR, MPI_UB};
             blocklen1[4] = \{1, 6, 7, 1\};
MPI_Aint
             disp1[4];
                                                                                    11
/* compute displacements of structure components */
                                                                                    12
                                                                                    13
                                                                                    14
MPI_Address( particle, disp1);
                                                                                    15
MPI_Address( particle[0].d, disp1+1);
                                                                                    16
MPI_Address( particle[0].b, disp1+2);
MPI_Address( particle+1, disp1+3);
                                                                                    18
base = disp1[0];
for (i=0; i < 4; i++) disp1[i] -= base;
                                                                                    19
                                                                                    20
/* build datatype describing structure */
                                                                                    21
                                                                                    22
MPI_Type_struct( 4, blocklen1, disp1, type1, &Particletype);
                                                                                    23
                                                                                    24
                                                                                    25
                                                                                    26
               /* 4.1:
        send the entire array */
                                                                                    27
                                                                                    28
                                                                                    29
MPI_Type_commit( &Particletype);
                                                                                    30
MPI_Send( particle, 1000, Particletype, dest, tag, comm);
                                                                                    31
               /* 4.2:
                                                                                    34
        send only the entries of class zero particles,
        preceded by the number of such entries */
                                                                                    35
                                                                                    36
                                                                                    37
MPI_Datatype Zparticles;
                            /* datatype describing all particles
                                with class zero (needs to be recomputed
                                                                                    38
                                                                                    39
                                if classes change) */
MPI_Datatype Ztype;
                                                                                    42
\texttt{MPI\_Aint}
             zdisp[1000];
int
             zblock[1000], j, k;
                                                                                    43
             zzblock[2] = \{1,1\};
                                                                                    44
int
                                                                                    45
MPI_Aint
             zzdisp[2];
                                                                                    46
MPI_Datatype zztype[2];
                                                                                    47
/* compute displacements of class zero particles */
```

```
1
     j = 0;
     for(i=0; i < 1000; i++)
3
        if (particle[i].class == 0)
4
5
             zdisp[j] = i;
6
             zblock[j] = 1;
7
             j++;
8
           }
9
10
     /* create datatype for class zero particles */
11
     MPI_Type_indexed( j, zblock, zdisp, Particletype, &Zparticles);
12
13
     /* prepend particle count */
14
     MPI_Address(&j, zzdisp);
15
     MPI_Address(particle, zzdisp+1);
     zztype[0] = MPI_INT;
17
     zztype[1] = Zparticles;
18
     MPI_Type_struct(2, zzblock, zzdisp, zztype, &Ztype);
19
20
     MPI_Type_commit( &Ztype);
21
     MPI_Send( MPI_BOTTOM, 1, Ztype, dest, tag, comm);
22
23
^{24}
            /* A probably more efficient way of defining Zparticles */
26
     /* consecutive particles with index zero are handled as one block */
27
     j=0;
28
     for (i=0; i < 1000; i++)
29
        if (particle[i].index == 0)
30
           {
31
              for (k=i+1; (k < 1000) && (particle[k].index == 0); k++);
              zdisp[j] = i;
33
              zblock[j] = k-i;
34
              j++;
35
              i = k;
36
           }
37
     MPI_Type_indexed( j, zblock, zdisp, Particletype, &Zparticles);
38
39
                      /* 4.3:
41
                send the first two coordinates of all entries */
42
43
     MPI_Datatype Allpairs;
                                  /* datatype for all pairs of coordinates */
44
45
     MPI_Aint sizeofentry;
46
47
     MPI_Type_extent( Particletype, &sizeofentry);
```

```
/* sizeofentry can also be computed by subtracting the address
                                                                                    2
        of particle[0] from the address of particle[1] */
MPI_Type_hvector( 1000, 2, sizeofentry, MPI_DOUBLE, &Allpairs);
MPI_Type_commit( &Allpairs);
MPI_Send( particle[0].d, 1, Allpairs, dest, tag, comm);
      /* an alternative solution to 4.3 */
                                                                                    10
MPI_Datatype Onepair;
                         /* datatype for one pair of coordinates, with
                                                                                    11
                           the extent of one particle entry */
MPI_Aint disp2[3];
                                                                                    12
MPI_Datatype type2[3] = {MPI_LB, MPI_DOUBLE, MPI_UB};
                                                                                    13
int blocklen2[3] = \{1, 2, 1\};
                                                                                    14
                                                                                    15
MPI_Address( particle, disp2);
                                                                                    16
MPI_Address( particle[0].d, disp2+1);
                                                                                    18
MPI_Address( particle+1, disp2+2);
                                                                                    19
base = disp2[0];
                                                                                    20
for (i=0; i<2; i++) disp2[i] -= base;
                                                                                    21
MPI_Type_struct( 3, blocklen2, disp2, type2, &Onepair);
                                                                                    22
MPI_Type_commit( &Onepair);
                                                                                    23
MPI_Send( particle[0].d, 1000, Onepair, dest, tag, comm);
                                                                                    24
                                                                                    25
                                                                                    26
Example 4.18 The same manipulations as in the previous example, but use absolute ad-
                                                                                    27
dresses in datatypes.
                                                                                    28
                                                                                    29
struct Partstruct
                                                                                    30
                                                                                    31
      int class;
      double d[6];
                                                                                    33
      char b[7];
                                                                                    34
   };
                                                                                    35
                                                                                    36
struct Partstruct particle[1000];
                                                                                    37
                                                                                    38
           /* build datatype describing first array entry */
                                                                                    39
MPI_Datatype Particletype;
                                                                                    41
MPI_Datatype type[3] = {MPI_INT, MPI_DOUBLE, MPI_CHAR};
                                                                                    42
             block[3] = \{1, 6, 7\};
                                                                                    43
MPI_Aint
             disp[3];
                                                                                    44
                                                                                    45
MPI_Address( particle, disp);
                                                                                    46
MPI_Address( particle[0].d, disp+1);
                                                                                    47
MPI_Address( particle[0].b, disp+2);
```

```
1
     MPI_Type_struct( 3, block, disp, type, &Particletype);
2
3
     /* Particletype describes first array entry -- using absolute
4
        addresses */
5
6
                        /* 5.1:
7
                 send the entire array */
8
9
     MPI_Type_commit( &Particletype);
10
     MPI_Send( MPI_BOTTOM, 1000, Particletype, dest, tag, comm);
11
12
13
                       /* 5.2:
14
              send the entries of class zero,
15
              preceded by the number of such entries */
16
17
     MPI_Datatype Zparticles, Ztype;
18
19
     MPI_Aint
                  zdisp[1000];
20
                  zblock[1000], i, j, k;
     int
21
                  zzblock[2] = \{1,1\};
     int
22
     MPI_Datatype zztype[2];
23
     MPI_Aint
                  zzdisp[2];
^{24}
     j=0;
26
     for (i=0; i < 1000; i++)
27
        if (particle[i].index == 0)
28
              for (k=i+1; (k < 1000) && (particle[k].index == 0); k++);
30
              zdisp[j] = i;
31
              zblock[j] = k-i;
              j++;
33
              i = k;
34
35
     MPI_Type_indexed( j, zblock, zdisp, Particletype, &Zparticles);
36
     /* Zparticles describe particles with class zero, using
37
        their absolute addresses*/
38
39
     /* prepend particle count */
40
     MPI_Address(&j, zzdisp);
41
     zzdisp[1] = MPI_BOTTOM;
42
     zztype[0] = MPI_INT;
43
     zztype[1] = Zparticles;
44
     MPI_Type_struct(2, zzblock, zzdisp, zztype, &Ztype);
45
46
     MPI_Type_commit( &Ztype);
47
     MPI_Send( MPI_BOTTOM, 1, Ztype, dest, tag, comm);
```

```
Example 4.19 Handling of unions.
                                                                                       1
                                                                                       2
union {
   int
            ival;
            fval;
   float
      } u[1000];
int
        utype;
/* All entries of u have identical type; variable
   utype keeps track of their current type */
                                                                                       11
                                                                                      12
MPI_Datatype
                type[2];
                                                                                       13
                blocklen[2] = \{1,1\};
int
                                                                                      14
MPI_Aint
                disp[2];
                                                                                       15
MPI_Datatype
                mpi_utype[2];
                                                                                       16
MPI_Aint
                i,j;
                                                                                       18
/* compute an MPI datatype for each possible union type;
                                                                                      19
   assume values are left-aligned in union storage. */
                                                                                      20
                                                                                      21
MPI_Address( u, &i);
                                                                                      22
MPI_Address( u+1, &j);
                                                                                      23
disp[0] = 0; disp[1] = j-i;
                                                                                       24
type[1] = MPI_UB;
                                                                                       26
type[0] = MPI_INT;
                                                                                      27
MPI_Type_struct(2, blocklen, disp, type, &mpi_utype[0]);
                                                                                      28
                                                                                      29
type[0] = MPI_FLOAT;
                                                                                      30
MPI_Type_struct(2, blocklen, disp, type, &mpi_utype[1]);
                                                                                      31
for(i=0; i<2; i++) MPI_Type_commit(&mpi_utype[i]);</pre>
                                                                                      34
/* actual communication */
                                                                                      35
                                                                                      36
MPI_Send(u, 1000, mpi_utype[utype], dest, tag, comm);
                                                                                      37
                                                                                      38
Example 4.20 This example shows how a datatype can be decoded. The routine
printdatatype prints out the elements of the datatype. Note the use of MPI_Type_free for
datatypes that are not predefined.
                                                                                      42
  Example of decoding a datatype.
                                                                                      43
                                                                                       44
  Returns 0 if the datatype is predefined, 1 otherwise
                                                                                       45
                                                                                       46
 */
                                                                                       47
#include <stdio.h>
#include <stdlib.h>
```

```
1
     #include "mpi.h"
2
     int printdatatype( MPI_Datatype datatype )
3
         int *array_of_ints;
5
         MPI_Aint *array_of_adds;
6
         MPI_Datatype *array_of_dtypes;
         int num_ints, num_adds, num_dtypes, combiner;
         int i;
9
10
         MPI_Type_get_envelope( datatype,
11
                                 &num_ints, &num_adds, &num_dtypes, &combiner);
12
         switch (combiner) {
13
         case MPI_COMBINER_NAMED:
14
             printf( "Datatype is named:" );
15
             /* To print the specific type, we can match against the
16
                predefined forms. We can NOT use a switch statement here
                We could also use MPI_TYPE_GET_NAME if we prefered to use
                names that the user may have changed.
19
              */
20
             if
                      (datatype == MPI_INT)
                                                printf( "MPI_INT\n" );
21
             else if (datatype == MPI_DOUBLE) printf( "MPI_DOUBLE\n" );
22
             ... else test for other types ...
23
             return 0;
24
             break;
         case MPI_COMBINER_STRUCT:
26
         case MPI_COMBINER_STRUCT_INTEGER:
27
             printf( "Datatype is struct containing" );
28
                              = (int *)malloc( num_ints * sizeof(int) );
             array_of_ints
             array_of_adds
30
                         (MPI_Aint *) malloc( num_adds * sizeof(MPI_Aint) );
             array_of_dtypes = (MPI_Datatype *)
                 malloc( num_dtypes * sizeof(MPI_Datatype) );
             MPI_Type_get_contents( datatype, num_ints, num_adds, num_dtypes,
34
                               array_of_ints, array_of_adds, array_of_dtypes );
35
             printf( " %d datatypes:\n", array_of_ints[0] );
36
             for (i=0; i<array_of_ints[0]; i++) {</pre>
37
                 printf( "blocklength %d, displacement %ld, type:\n",
                          array_of_ints[i+1], array_of_adds[i] );
                 if (printdatatype( array_of_dtypes[i] )) {
                      /* Note that we free the type ONLY if it
                         is not predefined */
                     MPI_Type_free( &array_of_dtypes[i] );
                 }
43
44
             }
45
             free( array_of_ints );
             free( array_of_adds );
47
             free( array_of_dtypes );
             break;
```

12

13

14

15

16

17

18

19

20

21

22

232425

26

27

28

29

30

31

33 34

35 36

37

38

41 42

43

44

45 46

47

```
... other combiner values ...
default:
    printf( "Unrecognized combiner type\n" );
}
return 1;
}
```

# 4.2 Pack and Unpack

Some existing communication libraries provide pack/unpack functions for sending noncontiguous data. In these, the user explicitly packs data into a contiguous buffer before sending it, and unpacks it from a contiguous buffer after receiving it. Derived datatypes, which are described in Section 4.1, allow one, in most cases, to avoid explicit packing and unpacking. The user specifies the layout of the data to be sent or received, and the communication library directly accesses a noncontiguous buffer. The pack/unpack routines are provided for compatibility with previous libraries. Also, they provide some functionality that is not otherwise available in MPI. For instance, a message can be received in several parts, where the receive operation done on a later part may depend on the content of a former part. Another use is that outgoing messages may be explicitly buffered in user supplied space, thus overriding the system buffering policy. Finally, the availability of pack and unpack operations facilitates the development of additional communication libraries layered on top of MPI.

MPI\_PACK(inbuf, incount, datatype, outbuf, outsize, position, comm)

```
IN
           inbuf
                                           input buffer start (choice)
IN
           incount
                                           number of input data items (non-negative integer)
                                           datatype of each input data item (handle)
IN
           datatype
OUT
           outbuf
                                           output buffer start (choice)
IN
           outsize
                                           output buffer size, in bytes (non-negative integer)
INOUT
           position
                                           current position in buffer, in bytes (integer)
IN
           comm
                                           communicator for packed message (handle)
```

```
MPI_PACK(INBUF, INCOUNT, DATATYPE, OUTBUF, OUTSIZE, POSITION, COMM, IERROR)
<type> INBUF(*), OUTBUF(*)
   INTEGER INCOUNT, DATATYPE, OUTSIZE, POSITION, COMM, IERROR
```

Packs the message in the send buffer specified by inbuf, incount, datatype into the buffer space specified by outbuf and outsize. The input buffer can be any communication buffer allowed in MPI\_SEND. The output buffer is a contiguous storage area containing outsize

bytes, starting at the address outbuf (length is counted in bytes, not elements, as if it were a communication buffer for a message of type MPI\_PACKED).

The input value of position is the first location in the output buffer to be used for packing. position is incremented by the size of the packed message, and the output value of position is the first location in the output buffer following the locations occupied by the packed message. The comm argument is the communicator that will be subsequently used for sending the packed message.

### MPI\_UNPACK(inbuf, insize, position, outbuf, outcount, datatype, comm)

```
IN
           inbuf
                                           input buffer start (choice)
IN
           insize
                                           size of input buffer, in bytes (non-negative integer)
INOUT
           position
                                           current position in bytes (integer)
OUT
          outbuf
                                           output buffer start (choice)
IN
           outcount
                                           number of items to be unpacked (integer)
IN
           datatype
                                           datatype of each output data item (handle)
IN
                                           communicator for packed message (handle)
           comm
```

```
MPI_UNPACK(INBUF, INSIZE, POSITION, OUTBUF, OUTCOUNT, DATATYPE, COMM, IERROR)
```

```
<type> INBUF(*), OUTBUF(*)
INTEGER INSIZE, POSITION, OUTCOUNT, DATATYPE, COMM, IERROR
```

Unpacks a message into the receive buffer specified by outbuf, outcount, datatype from the buffer space specified by inbuf and insize. The output buffer can be any communication buffer allowed in MPI\_RECV. The input buffer is a contiguous storage area containing insize bytes, starting at address inbuf. The input value of position is the first location in the input buffer occupied by the packed message. position is incremented by the size of the packed message, so that the output value of position is the first location in the input buffer after the locations occupied by the message that was unpacked. comm is the communicator used to receive the packed message.

Advice to users. Note the difference between MPI\_RECV and MPI\_UNPACK: in MPI\_RECV, the count argument specifies the maximum number of items that can be received. The actual number of items received is determined by the length of the incoming message. In MPI\_UNPACK, the count argument specifies the actual number of items that are unpacked; the "size" of the corresponding message is the increment in position. The reason for this change is that the "incoming message size" is not predetermined since the user decides how much to unpack; nor is it easy to determine the "message size" from the number of items to be unpacked. In fact, in a

heterogeneous system, this number may not be determined a priori. (End of advice to users.)

To understand the behavior of pack and unpack, it is convenient to think of the data part of a message as being the sequence obtained by concatenating the successive values sent in that message. The pack operation stores this sequence in the buffer space, as if sending the message to that buffer. The unpack operation retrieves this sequence from buffer space, as if receiving a message from that buffer. (It is helpful to think of internal Fortran files or sscanf in C, for a similar function.)

Several messages can be successively packed into one **packing unit**. This is effected by several successive **related** calls to MPI\_PACK, where the first call provides **position** = 0, and each successive call inputs the value of **position** that was output by the previous call, and the same values for outbuf, outcount and comm. This packing unit now contains the equivalent information that would have been stored in a message by one send call with a send buffer that is the "concatenation" of the individual send buffers.

A packing unit can be sent using type MPI\_PACKED. Any point to point or collective communication function can be used to move the sequence of bytes that forms the packing unit from one process to another. This packing unit can now be received using any receive operation, with any datatype: the type matching rules are relaxed for messages sent with type MPI\_PACKED.

A message sent with any type (including MPI\_PACKED) can be received using the type MPI\_PACKED. Such a message can then be unpacked by calls to MPI\_UNPACK.

A packing unit (or a message created by a regular, "typed" send) can be unpacked into several successive messages. This is effected by several successive related calls to MPI\_UNPACK, where the first call provides position = 0, and each successive call inputs the value of position that was output by the previous call, and the same values for inbuf, insize and comm.

The concatenation of two packing units is not necessarily a packing unit; nor is a substring of a packing unit necessarily a packing unit. Thus, one cannot concatenate two packing units and then unpack the result as one packing unit; nor can one unpack a substring of a packing unit as a separate packing unit. Each packing unit, that was created by a related sequence of pack calls, or by a regular send, must be unpacked as a unit, by a sequence of related unpack calls.

Rationale. The restriction on "atomic" packing and unpacking of packing units allows the implementation to add at the head of packing units additional information, such as a description of the sender architecture (to be used for type conversion, in a heterogeneous environment) (End of rationale.)

The following call allows the user to find out how much space is needed to pack a message and, thus, manage space allocation for buffers.

```
1
     MPI_PACK_SIZE(incount, datatype, comm, size)
2
       IN
                 incount
                                             count argument to packing call (non-negative integer)
3
       IN
                 datatype
                                             datatype argument to packing call (handle)
4
5
       IN
                                             communicator argument to packing call (handle)
                 comm
6
       OUT
                 size
                                             upper bound on size of packed message, in bytes (non-
                                             negative integer)
8
9
     int MPI_Pack_size(int incount, MPI_Datatype datatype, MPI_Comm comm,
10
                     int *size)
11
12
     MPI_PACK_SIZE(INCOUNT, DATATYPE, COMM, SIZE, IERROR)
13
          INTEGER INCOUNT, DATATYPE, COMM, SIZE, IERROR
14
     {int MPI::Datatype::Pack_size(int incount, const MPI::Comm& comm) const
15
                     (binding deprecated, see Section 15.2) }
16
17
          A call to MPI_PACK_SIZE(incount, datatype, comm, size) returns in size an upper bound
18
     on the increment in position that is effected by a call to MPI_PACK(inbuf, incount, datatype,
19
     outbuf, outcount, position, comm).
20
21
           Rationale. The call returns an upper bound, rather than an exact bound, since the
22
           exact amount of space needed to pack the message may depend on the context (e.g.,
23
           first message packed in a packing unit may take more space). (End of rationale.)
24
     Example 4.21 An example using MPI_PACK.
25
26
                  position, i, j, a[2];
     int
27
                  buff[1000];
     char
28
29
     MPI_Comm_rank(MPI_COMM_WORLD, &myrank);
30
     if (mvrank == 0)
31
     {
32
         /* SENDER CODE */
33
34
         position = 0;
35
         MPI_Pack(&i, 1, MPI_INT, buff, 1000, &position, MPI_COMM_WORLD);
36
         MPI_Pack(&j, 1, MPI_INT, buff, 1000, &position, MPI_COMM_WORLD);
37
         MPI_Send( buff, position, MPI_PACKED, 1, 0, MPI_COMM_WORLD);
38
     }
39
     else /* RECEIVER CODE */
40
         MPI_Recv( a, 2, MPI_INT, 0, 0, MPI_COMM_WORLD);
41
42
     Example 4.22 An elaborate example.
43
44
     int
            position, i;
45
     float a[1000];
46
     char buff[1000];
47
48
     MPI_Comm_rank(MPI_Comm_world, &myrank);
```

```
1
if (myrank == 0)
                                                                                    2
  /* SENDER CODE */
 int len[2];
 MPI_Aint disp[2];
 MPI_Datatype type[2], newtype;
 /* build datatype for i followed by a[0]...a[i-1] */
                                                                                   11
  len[0] = 1;
  len[1] = i;
                                                                                   12
 MPI_Address( &i, disp);
                                                                                   13
                                                                                   14
 MPI_Address( a, disp+1);
                                                                                   15
 type[0] = MPI_INT;
                                                                                   16
  type[1] = MPI_FLOAT;
 MPI_Type_struct( 2, len, disp, type, &newtype);
                                                                                   18
 MPI_Type_commit( &newtype);
                                                                                   19
  /* Pack i followed by a[0]...a[i-1]*/
                                                                                   20
                                                                                   21
 position = 0;
                                                                                   22
 MPI_Pack( MPI_BOTTOM, 1, newtype, buff, 1000, &position, MPI_COMM_WORLD);
                                                                                   ^{24}
 /* Send */
                                                                                   26
 MPI_Send( buff, position, MPI_PACKED, 1, 0,
                                                                                   27
            MPI_COMM_WORLD);
                                                                                   28
                                                                                   29
                                                                                   30
/* ****
   One can replace the last three lines with
   MPI_Send( MPI_BOTTOM, 1, newtype, 1, 0, MPI_COMM_WORLD);
   ***** */
                                                                                   34
else if (myrank == 1)
                                                                                   35
                                                                                   36
                                                                                   37
   /* RECEIVER CODE */
 MPI_Status status;
  /* Receive */
                                                                                   42
 MPI_Recv( buff, 1000, MPI_PACKED, 0, 0, MPI_COMM_WORLD, &status);
                                                                                   43
                                                                                   44
 /* Unpack i */
                                                                                   45
                                                                                   46
 position = 0;
 MPI_Unpack(buff, 1000, &position, &i, 1, MPI_INT, MPI_COMM_WORLD);
```

```
1
2
       /* Unpack a[0]...a[i-1] */
3
       MPI_Unpack(buff, 1000, &position, a, i, MPI_FLOAT, MPI_COMM_WORLD);
4
     }
5
     Example 4.23 Each process sends a count, followed by count characters to the root; the
6
     root concatenates all characters into one string.
7
8
     int count, gsize, counts[64], totalcount, k1, k2, k,
9
          displs[64], position, concat_pos;
10
     char chr[100], *lbuf, *rbuf, *cbuf;
11
12
    MPI_Comm_size(comm, &gsize);
13
     MPI_Comm_rank(comm, &myrank);
14
15
           /* allocate local pack buffer */
16
     MPI_Pack_size(1, MPI_INT, comm, &k1);
17
     MPI_Pack_size(count, MPI_CHAR, comm, &k2);
18
     k = k1+k2;
19
     lbuf = (char *)malloc(k);
20
21
           /* pack count, followed by count characters */
^{22}
     position = 0;
23
     MPI_Pack(&count, 1, MPI_INT, lbuf, k, &position, comm);
^{24}
     MPI_Pack(chr, count, MPI_CHAR, lbuf, k, &position, comm);
25
26
     if (myrank != root) {
27
           /* gather at root sizes of all packed messages */
28
        MPI_Gather( &position, 1, MPI_INT, NULL, 0,
                  MPI_DATATYPE_NULL, root, comm);
30
31
           /* gather at root packed messages */
        MPI_Gatherv( lbuf, position, MPI_PACKED, NULL,
33
                   NULL, NULL, root, comm);
34
35
     } else { /* root code */
36
           /* gather sizes of all packed messages */
37
        MPI_Gather( &position, 1, MPI_INT, counts, 1,
38
                  MPI_INT, root, comm);
           /* gather all packed messages */
41
        displs[0] = 0;
42
        for (i=1; i < gsize; i++)
43
          displs[i] = displs[i-1] + counts[i-1];
44
        totalcount = displs[gsize-1] + counts[gsize-1];
45
        rbuf = (char *)malloc(totalcount);
        cbuf = (char *)malloc(totalcount);
47
        MPI_Gatherv( lbuf, position, MPI_PACKED, rbuf,
                  counts, displs, MPI_PACKED, root, comm);
```

12

13 14 15

16 17

18

19

20

21

22

23 24

25

26 27

28

29

30

35

36

37 38

39

41 42

43

44 45

46

47

# 4.3 Canonical MPI\_PACK and MPI\_UNPACK

These functions read/write data to/from the buffer in the "external32" data format specified in Section 13.5.2, and calculate the size needed for packing. Their first arguments specify the data format, for future extensibility, but currently the only valid value of the datarep argument is "external32."

Advice to users. These functions could be used, for example, to send typed data in a portable format from one MPI implementation to another. (End of advice to users.)

The buffer will contain exactly the packed data, without headers. MPI\_BYTE should be used to send and receive data that is packed using MPI\_PACK\_EXTERNAL.

Rationale. MPI\_PACK\_EXTERNAL specifies that there is no header on the message and further specifies the exact format of the data. Since MPI\_PACK may (and is allowed to) use a header, the datatype MPI\_PACKED cannot be used for data packed with MPI\_PACK\_EXTERNAL. (End of rationale.)

#### MPI\_PACK\_EXTERNAL(datarep, inbuf, incount, datatype, outbuf, outsize, position)

```
IN
            datarep
                                          data representation (string)
            inbuf
 IN
                                          input buffer start (choice)
 IN
            incount
                                          number of input data items (integer)
 IN
            datatype
                                          datatype of each input data item (handle)
 OUT
            outbuf
                                          output buffer start (choice)
 IN
            outsize
                                          output buffer size, in bytes (integer)
 INOUT
            position
                                          current position in buffer, in bytes (integer)
int MPI_Pack_external(char *datarep, void *inbuf, int incount,
                MPI_Datatype datatype, void *outbuf, MPI_Aint outsize,
```

MPI\_Aint \*position)

```
1
     MPI_PACK_EXTERNAL(DATAREP, INBUF, INCOUNT, DATATYPE, OUTBUF, OUTSIZE,
2
                    POSITION, IERROR)
3
          INTEGER INCOUNT, DATATYPE, IERROR
4
          INTEGER(KIND=MPI_ADDRESS_KIND) OUTSIZE, POSITION
5
          CHARACTER*(*) DATAREP
6
          <type> INBUF(*), OUTBUF(*)
     {void MPI::Datatype::Pack_external(const char* datarep, const void* inbuf,
8
                    int incount, void* outbuf, MPI::Aint outsize,
9
                    MPI::Aint& position) const (binding deprecated, see Section 15.2) }
10
11
12
     MPI_UNPACK_EXTERNAL(datarep, inbuf, insize, position, outbuf, outsize, position)
13
14
       IN
                 datarep
                                             data representation (string)
15
       IN
                 inbuf
                                             input buffer start (choice)
16
                 insize
       IN
                                             input buffer size, in bytes (integer)
17
18
       INOUT
                 position
                                             current position in buffer, in bytes (integer)
19
       OUT
                 outbuf
                                             output buffer start (choice)
20
       IN
                 outcount
                                             number of output data items (integer)
21
22
       IN
                 datatype
                                             datatype of output data item (handle)
23
24
     int MPI_Unpack_external(char *datarep, void *inbuf, MPI_Aint insize,
25
                    MPI_Aint *position, void *outbuf, int outcount,
26
                    MPI_Datatype datatype)
27
     MPI_UNPACK_EXTERNAL(DATAREP, INBUF, INSIZE, POSITION, OUTBUF, OUTCOUNT,
28
                    DATATYPE, IERROR)
29
          INTEGER OUTCOUNT, DATATYPE, IERROR
30
          INTEGER(KIND=MPI_ADDRESS_KIND) INSIZE, POSITION
31
          CHARACTER*(*) DATAREP
32
          <type> INBUF(*), OUTBUF(*)
33
34
     {void MPI::Datatype::Unpack_external(const char* datarep,
35
                     const void* inbuf, MPI::Aint insize, MPI::Aint& position,
36
                    void* outbuf, int outcount) const (binding deprecated, see
37
                     Section 15.2) }
38
39
40
     MPI_PACK_EXTERNAL_SIZE( datarep, incount, datatype, size )
41
42
       IN
                 datarep
                                             data representation (string)
43
       IN
                 incount
                                             number of input data items (integer)
44
       IN
                 datatype
                                             datatype of each input data item (handle)
45
46
       OUT
                 size
                                             output buffer size, in bytes (integer)
47
```

int MPI\_Pack\_external\_size(char \*datarep, int incount, MPI\_Datatype datatype, MPI\_Aint \*size) MPI\_PACK\_EXTERNAL\_SIZE(DATAREP, INCOUNT, DATATYPE, SIZE, IERROR) INTEGER INCOUNT, DATATYPE, IERROR INTEGER(KIND=MPI\_ADDRESS\_KIND) SIZE CHARACTER\*(\*) DATAREP {MPI::Aint MPI::Datatype::Pack\_external\_size(const char\* datarep, int incount) const (binding deprecated, see Section 15.2) }

# Chapter 5

# Collective Communication

#### 5.1 Introduction and Overview

Collective communication is defined as communication that involves a group or groups of processes. The functions of this type provided by MPI are the following:

• MPI\_BARRIER: Barrier synchronization across all members of a group (Section 5.3).

- MPI\_BCAST: Broadcast from one member to all members of a group (Section 5.4). This is shown as "broadcast" in Figure 5.1.
- MPI\_GATHER, MPI\_GATHERV: Gather data from all members of a group to one member (Section 5.5). This is shown as "gather" in Figure 5.1.
- MPI\_SCATTER, MPI\_SCATTERV: Scatter data from one member to all members of a group (Section 5.6). This is shown as "scatter" in Figure 5.1.
- MPI\_ALLGATHER, MPI\_ALLGATHERV: A variation on Gather where all members of a group receive the result (Section 5.7). This is shown as "allgather" in Figure 5.1.
- MPI\_ALLTOALL, MPI\_ALLTOALLV, MPI\_ALLTOALLW: Scatter/Gather data from all members to all members of a group (also called complete exchange) (Section 5.8). This is shown as "complete exchange" in Figure 5.1.
- MPI\_ALLREDUCE, MPI\_REDUCE: Global reduction operations such as sum, max, min, or user-defined functions, where the result is returned to all members of a group and a variation where the result is returned to only one member (Section 5.9).
- MPI\_REDUCE\_SCATTER: A combined reduction and scatter operation (Section 5.10).
- MPI\_SCAN, MPI\_EXSCAN: Scan across all members of a group (also called prefix) (Section 5.11).

One of the key arguments in a call to a collective routine is a communicator that defines the group or groups of participating processes and provides a context for the operation. This is discussed further in Section 5.2. The syntax and semantics of the collective operations are defined to be consistent with the syntax and semantics of the point-to-point operations. Thus, general datatypes are allowed and must match between sending and receiving processes as specified in Chapter 4. Several collective routines such as broadcast

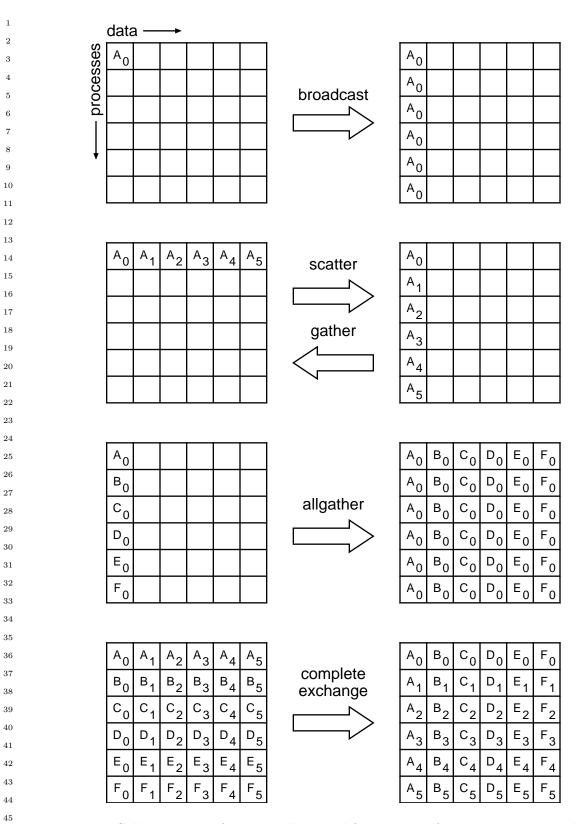


Figure 5.1: Collective move functions illustrated for a group of six processes. In each case, each row of boxes represents data locations in one process. Thus, in the broadcast, initially just the first process contains the data  $A_0$ , but after the broadcast all processes contain it.

and gather have a single originating or receiving process. Such a process is called the *root*. Some arguments in the collective functions are specified as "significant only at root," and are ignored for all participants except the root. The reader is referred to Chapter 4 for information concerning communication buffers, general datatypes and type matching rules, and to Chapter 6 for information on how to define groups and create communicators.

The type-matching conditions for the collective operations are more strict than the corresponding conditions between sender and receiver in point-to-point. Namely, for collective operations, the amount of data sent must exactly match the amount of data specified by the receiver. Different type maps (the layout in memory, see Section 4.1) between sender and receiver are still allowed.

Collective routine calls can (but are not required to) return as soon as their participation in the collective communication is complete. The completion of a call indicates that the caller is now free to modify locations in the communication buffer. It does not indicate that other processes in the group have completed or even started the operation (unless otherwise implied by the description of the operation). Thus, a collective communication call may, or may not, have the effect of synchronizing all calling processes. This statement excludes, of course, the barrier function.

Collective communication calls may use the same communicators as point-to-point communication; MPI guarantees that messages generated on behalf of collective communication calls will not be confused with messages generated by point-to-point communication. A more detailed discussion of correct use of collective routines is found in Section 5.12.

Rationale. The equal-data restriction (on type matching) was made so as to avoid the complexity of providing a facility analogous to the status argument of MPI\_RECV for discovering the amount of data sent. Some of the collective routines would require an array of status values.

The statements about synchronization are made so as to allow a variety of implementations of the collective functions.

The collective operations do not accept a message tag argument. If future revisions of MPI define nonblocking collective functions, then tags (or a similar mechanism) might need to be added so as to allow the dis-ambiguation of multiple, pending, collective operations. (*End of rationale.*)

Advice to users. It is dangerous to rely on synchronization side-effects of the collective operations for program correctness. For example, even though a particular implementation may provide a broadcast routine with a side-effect of synchronization, the standard does not require this, and a program that relies on this will not be portable.

On the other hand, a correct, portable program must allow for the fact that a collective call may be synchronizing. Though one cannot rely on any synchronization side-effect, one must program so as to allow it. These issues are discussed further in Section 5.12. (*End of advice to users.*)

Advice to implementors. While vendors may write optimized collective routines matched to their architectures, a complete library of the collective communication routines can be written entirely using the MPI point-to-point communication functions and a few auxiliary functions. If implementing on top of point-to-point, a hidden,

1

5

6

9

10 11

12

13 14

15 16

17

18 19

20 21

22

23 24 25

27 28 29

26

34 35 36

37

38 39

40 41

42 43

44 45

47

48

46

special communicator might be created for the collective operation so as to avoid interference with any on-going point-to-point communication at the time of the collective call. This is discussed further in Section 5.12. (End of advice to implementors.)

Many of the descriptions of the collective routines provide illustrations in terms of blocking MPI point-to-point routines. These are intended solely to indicate what data is sent or received by what process. Many of these examples are not correct MPI programs; for purposes of simplicity, they often assume infinite buffering.

#### 5.2 Communicator Argument

The key concept of the collective functions is to have a group or groups of participating processes. The routines do not have group identifiers as explicit arguments. Instead, there is a communicator argument. Groups and communicators are discussed in full detail in Chapter 6. For the purposes of this chapter, it is sufficient to know that there are two types of communicators: intra-communicators and inter-communicators. An intracommunicator can be thought of as an indentifier for a single group of processes linked with a context. An intercommunicator identifies two distinct groups of processes linked with a context.

# 5.2.1 Specifics for Intracommunicator Collective Operations

All processes in the group identified by the intracommunicator must call the collective routine.

In many cases, collective communication can occur "in place" for intracommunicators, with the output buffer being identical to the input buffer. This is specified by providing a special argument value, MPI\_IN\_PLACE, instead of the send buffer or the receive buffer argument, depending on the operation performed.

The "in place" operations are provided to reduce unnecessary memory motion by both the MPI implementation and by the user. Note that while the simple check of testing whether the send and receive buffers have the same address will work for some cases (e.g., MPI\_ALLREDUCE), they are inadequate in others (e.g., MPI\_GATHER, with root not equal to zero). Further, Fortran explicitly prohibits aliasing of arguments; the approach of using a special value to denote "in place" operation eliminates that difficulty. (End of rationale.)

Advice to users. By allowing the "in place" option, the receive buffer in many of the collective calls becomes a send-and-receive buffer. For this reason, a Fortran binding that includes INTENT must mark these as INOUT, not OUT.

Note that MPI\_IN\_PLACE is a special kind of value; it has the same restrictions on its use that MPI\_BOTTOM has.

Some intracommunicator collective operations do not support the "in place" option (e.g., MPI\_ALLTOALLV). (End of advice to users.)

#### 5.2.2 Applying Collective Operations to Intercommunicators

To understand how collective operations apply to intercommunicators, we can view most MPI intracommunicator collective operations as fitting one of the following categories (see, for instance, [43]):

12

13 14

15

16 17

18

19 20

21

22

23

24

25

27

28

29

30

31

32 33

34

35 36

37

38 39

42

43 44

45 46

47

All-To-All All processes contribute to the result. All processes receive the result.

- MPI\_ALLGATHER, MPI\_ALLGATHERV
- MPI\_ALLTOALL, MPI\_ALLTOALLV, MPI\_ALLTOALLW
- MPI\_ALLREDUCE, MPI\_REDUCE\_SCATTER
- MPI\_BARRIER

All-To-One All processes contribute to the result. One process receives the result.

- MPI\_GATHER, MPI\_GATHERV
- MPI\_REDUCE

One-To-All One process contributes to the result. All processes receive the result.

- MPI\_BCAST
- MPI\_SCATTER, MPI\_SCATTERV

Other Collective operations that do not fit into one of the above categories.

MPI\_SCAN, MPI\_EXSCAN

The data movement patterns of MPI\_SCAN and MPI\_EXSCAN do not fit this taxonomy.

The application of collective communication to intercommunicators is best described in terms of two groups. For example, an all-to-all MPI\_ALLGATHER operation can be described as collecting data from all members of one group with the result appearing in all members of the other group (see Figure 5.2). As another example, a one-to-all

MPI\_BCAST operation sends data from one member of one group to all members of the other group. Collective computation operations such as MPI\_REDUCE\_SCATTER have a similar interpretation (see Figure 5.3). For intracommunicators, these two groups are the same. For intercommunicators, these two groups are distinct. For the all-to-all operations, each such operation is described in two phases, so that it has a symmetric, full-duplex behavior.

The following collective operations also apply to intercommunicators:

- MPI\_BARRIER,
- MPI\_BCAST,
- MPI\_GATHER, MPI\_GATHERV,
- MPI\_SCATTER, MPI\_SCATTERV,
- MPI\_ALLGATHER, MPI\_ALLGATHERV,
- MPI\_ALLTOALL, MPI\_ALLTOALLV, MPI\_ALLTOALLW,
- MPI\_ALLREDUCE, MPI\_REDUCE,
- MPI\_REDUCE\_SCATTER.

In C++, the bindings for these functions are in the MPI::Comm class. However, since the collective operations do not make sense on a C++ MPI::Comm (as it is neither an intercommunicator nor an intracommunicator), the functions are all pure virtual.

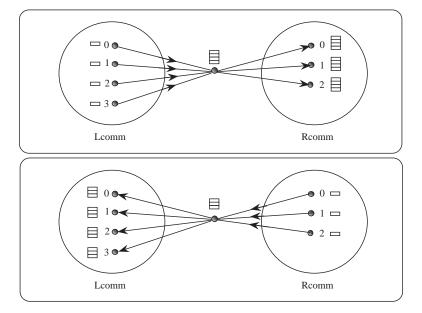


Figure 5.2: Intercommunicator allgather. The focus of data to one process is represented, not mandated by the semantics. The two phases do allgathers in both directions.

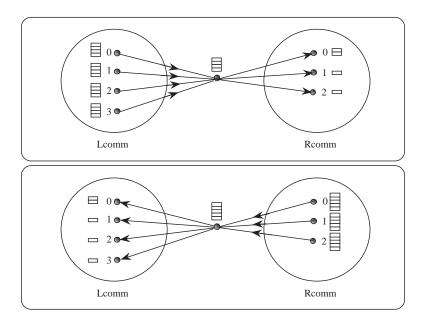


Figure 5.3: Intercommunicator reduce-scatter. The focus of data to one process is represented, not mandated by the semantics. The two phases do reduce-scatters in both directions.

## 5.2.3 Specifics for Intercommunicator Collective Operations

All processes in both groups identified by the intercommunicator must call the collective routine.

Note that the "in place" option for intracommunicators does not apply to intercommunicators since in the intercommunicator case there is no communication from a process to itself.

For intercommunicator collective communication, if the operation is in the All-To-One or One-To-All categories, then the transfer is unidirectional. The direction of the transfer is indicated by a special value of the root argument. In this case, for the group containing the root process, all processes in the group must call the routine using a special argument for the root. For this, the root process uses the special root value MPI\_ROOT; all other processes in the same group as the root use MPI\_PROC\_NULL. All processes in the other group (the group that is the remote group relative to the root process) must call the collective routine and provide the rank of the root. If the operation is in the All-To-All category, then the transfer is bidirectional.

Rationale. Operations in the All-To-One and One-To-All categories are unidirectional by nature, and there is a clear way of specifying direction. Operations in the All-To-All category will often occur as part of an exchange, where it makes sense to communicate in both directions at once. (*End of rationale*.)

# 5.3 Barrier Synchronization

If comm is an intracommunicator, MPI\_BARRIER blocks the caller until all group members have called it. The call returns at any process only after all group members have entered the call.

If comm is an intercommunicator, MPI\_BARRIER involves two groups. The call returns at processes in one group (group A) of the intercommunicator only after all members of the other group (group B) have entered the call (and vice versa). A process may return from the call before all processes in its own group have entered the call.

# 5.4 Broadcast

2 3 4

5

6 7

8

9

10

11

12 13

14

15 16

17

18 19

20

21

22 23

24

25

26

27

28

29 30

31

32

33

34

35

36

37

38

39

43

44 45

46 47

48

1

```
MPI_BCAST( buffer, count, datatype, root, comm )
  INOUT
            buffer
                                       starting address of buffer (choice)
  IN
                                       number of entries in buffer (non-negative integer)
            count
  IN
            datatype
                                       data type of buffer (handle)
                                       rank of broadcast root (integer)
  IN
            root
  IN
            comm
                                       communicator (handle)
int MPI_Bcast(void* buffer, int count, MPI_Datatype datatype, int root,
               MPI_Comm comm )
MPI_BCAST(BUFFER, COUNT, DATATYPE, ROOT, COMM, IERROR)
    <type> BUFFER(*)
    INTEGER COUNT, DATATYPE, ROOT, COMM, IERROR
{void MPI::Comm::Bcast(void* buffer, int count,
               const MPI::Datatype& datatype, int root) const = 0 (binding
               deprecated, see Section 15.2) }
```

If comm is an intracommunicator, MPI\_BCAST broadcasts a message from the process with rank root to all processes of the group, itself included. It is called by all members of the group using the same arguments for comm and root. On return, the content of root's buffer is copied to all other processes.

General, derived datatypes are allowed for datatype. The type signature of count, datatype on any process must be equal to the type signature of count, datatype at the root. This implies that the amount of data sent must be equal to the amount received, pairwise between each process and the root. MPI\_BCAST and all other data-movement collective routines make this restriction. Distinct type maps between sender and receiver are still allowed.

The "in place" option is not meaningful here.

If comm is an intercommunicator, then the call involves all processes in the intercommunicator, but with one group (group A) defining the root process. All processes in the other group (group B) pass the same value in argument root, which is the rank of the root in group A. The root passes the value MPI\_ROOT in root. All other processes in group A pass the value MPI\_PROC\_NULL in root. Data is broadcast from the root to all processes in group B. The buffer arguments of the processes in group B must be consistent with the buffer argument of the root.

40 41 42

#### 5.4.1 Example using MPI\_BCAST

The examples in this section use intracommunicators.

**Example 5.1** Broadcast 100 ints from process 0 to every process in the group.

```
MPI_Comm comm;
```

5.5. *GATHER* 139

```
int array[100];
int root=0;
...
MPI_Bcast( array, 100, MPI_INT, root, comm);
```

As in many of our example code fragments, we assume that some of the variables (such as comm in the above) have been assigned appropriate values.

# 5.5 Gather

MPI\_GATHER( sendbuf, sendcount, sendtype, recvbuf, recvcount, recvtype, root, comm)

IN	sendbuf	starting address of send buffer (choice)
IN	sendcount	number of elements in send buffer (non-negative integer) $$
IN	sendtype	data type of send buffer elements (handle)
OUT	recvbuf	address of receive buffer (choice, significant only at root)
IN	recvcount	number of elements for any single receive (non-negative integer, significant only at root)
IN	recvtype	data type of recv buffer elements (significant only at root) (handle)
IN	root	rank of receiving process (integer)
IN	comm	communicator (handle)

```
MPI_GATHER(SENDBUF, SENDCOUNT, SENDTYPE, RECVBUF, RECVCOUNT, RECVTYPE, ROOT, COMM, IERROR)
```

```
<type> SENDBUF(*), RECVBUF(*)
INTEGER SENDCOUNT, SENDTYPE, RECVCOUNT, RECVTYPE, ROOT, COMM, IERROR
```

If comm is an intracommunicator, each process (root process included) sends the contents of its send buffer to the root process. The root process receives the messages and stores them in rank order. The outcome is as if each of the n processes in the group (including the root process) had executed a call to

```
MPI_Send(sendbuf, sendcount, sendtype, root, ...),
```

and the root had executed n calls to

 $MPI_Recv(recvbuf + i \cdot recvcount \cdot extent(recvtype), recvcount, recvtype, i, ...),$ 

where extent(recvtype) is the type extent obtained from a call to MPI\_Type\_get\_extent().

An alternative description is that the n messages sent by the processes in the group are concatenated in rank order, and the resulting message is received by the root as if by a call to MPI\_RECV(recvbuf, recvcount·n, recvtype, ...).

The receive buffer is ignored for all non-root processes.

General, derived datatypes are allowed for both sendtype and recvtype. The type signature of sendcount, sendtype on each process must be equal to the type signature of recvcount, recvtype at the root. This implies that the amount of data sent must be equal to the amount of data received, pairwise between each process and the root. Distinct type maps between sender and receiver are still allowed.

All arguments to the function are significant on process root, while on other processes, only arguments sendbuf, sendcount, sendtype, root, and comm are significant. The arguments root and comm must have identical values on all processes.

The specification of counts and types should not cause any location on the root to be written more than once. Such a call is erroneous.

Note that the recvcount argument at the root indicates the number of items it receives from *each* process, not the total number of items it receives.

The "in place" option for intracommunicators is specified by passing MPI\_IN\_PLACE as the value of sendbuf at the root. In such a case, sendcount and sendtype are ignored, and the contribution of the root to the gathered vector is assumed to be already in the correct place in the receive buffer.

If comm is an intercommunicator, then the call involves all processes in the intercommunicator, but with one group (group A) defining the root process. All processes in the other group (group B) pass the same value in argument root, which is the rank of the root in group A. The root passes the value MPI\_ROOT in root. All other processes in group A pass the value MPI\_PROC\_NULL in root. Data is gathered from all processes in group B to the root. The send buffer arguments of the processes in group B must be consistent with the receive buffer argument of the root.

5.5. *GATHER* 141

MPI_GATHERV( sendbuf, sendcount, sendtype, recvbuf, recvcounts, displs, recvtype, root, comm)				
IN	sendbuf	starting address of send buffer (choice)		
IN	sendcount	number of elements in send buffer (non-negative integer)		
IN	sendtype	data type of send buffer elements (handle)		
OUT	recvbuf	address of receive buffer (choice, significant only at root)		
IN	recvcounts	non-negative integer array (of length group size) containing the number of elements that are received from each process (significant only at root)		
IN	displs	integer array (of length group size). Entry i specifies the displacement relative to recvbuf at which to place the incoming data from process i (significant only at root)		
IN	recvtype	data type of recv buffer elements (significant only at root) (handle)		
IN	root	rank of receiving process (integer)		
IN	comm	communicator (handle)		
<pre>int MPI_Gatherv(void* sendbuf, int sendcount, MPI_Datatype sendtype,</pre>				
MPI_GATHERV(SENDBUF, SENDCOUNT, SENDTYPE, RECVBUF, RECVCOUNTS, DISPLS, RECVTYPE, ROOT, COMM, IERROR) <type> SENDBUF(*), RECVBUF(*) INTEGER SENDCOUNT, SENDTYPE, RECVCOUNTS(*), DISPLS(*), RECVTYPE, ROOT, COMM, IERROR</type>				
<pre>{void MPI::Comm::Gatherv(const void* sendbuf, int sendcount, const</pre>				
MPI_GATHERV extends the functionality of MPI_GATHER by allowing a varying count of data from each process, since recvcounts is now an array. It also allows more flexibility as to where the data is placed on the root, by providing the new argument, displs.  If comm is an intracommunicator, the outcome is as if each process, including the root process, sends a message to the root,				
${\tt MPI\_Send}({\tt sendbuf}, {\tt sendcount}, {\tt sendtype}, {\tt root},),$				
and the rest everyter of receiver				

 $\texttt{MPI\_Recv}(\texttt{recvbuf} + \texttt{displs}[\texttt{j}] \cdot \texttt{extent}(\texttt{recvtype}), \texttt{recvcounts}[\texttt{j}], \texttt{recvtype}, \texttt{i}, ...).$ 

and the root executes n receives,

 The data received from process j is placed into recvbuf of the root process beginning at offset displs[j] elements (in terms of the recvtype).

The receive buffer is ignored for all non-root processes.

The type signature implied by sendcount, sendtype on process i must be equal to the type signature implied by recvcounts[i], recvtype at the root. This implies that the amount of data sent must be equal to the amount of data received, pairwise between each process and the root. Distinct type maps between sender and receiver are still allowed, as illustrated in Example 5.6.

All arguments to the function are significant on process root, while on other processes, only arguments sendbuf, sendcount, sendtype, root, and comm are significant. The arguments root and comm must have identical values on all processes.

The specification of counts, types, and displacements should not cause any location on the root to be written more than once. Such a call is erroneous.

The "in place" option for intracommunicators is specified by passing MPI\_IN\_PLACE as the value of sendbuf at the root. In such a case, sendcount and sendtype are ignored, and the contribution of the root to the gathered vector is assumed to be already in the correct place in the receive buffer

If comm is an intercommunicator, then the call involves all processes in the intercommunicator, but with one group (group A) defining the root process. All processes in the other group (group B) pass the same value in argument root, which is the rank of the root in group A. The root passes the value MPI\_ROOT in root. All other processes in group A pass the value MPI\_PROC\_NULL in root. Data is gathered from all processes in group B to the root. The send buffer arguments of the processes in group B must be consistent with the receive buffer argument of the root.

# 5.5.1 Examples using MPI\_GATHER, MPI\_GATHERV

The examples in this section use intracommunicators.

**Example 5.2** Gather 100 ints from every process in group to root. See figure 5.4.

```
MPI_Comm comm;
int gsize,sendarray[100];
int root, *rbuf;
...
MPI_Comm_size( comm, &gsize);
rbuf = (int *)malloc(gsize*100*sizeof(int));
MPI_Gather( sendarray, 100, MPI_INT, rbuf, 100, MPI_INT, root, comm);
```

**Example 5.3** Previous example modified – only the root allocates memory for the receive buffer.

```
MPI_Comm comm;
int gsize,sendarray[100];
int root, myrank, *rbuf;
...
MPI_Comm_rank( comm, &myrank);
if ( myrank == root) {
    MPI_Comm_size( comm, &gsize);
```

5.5. GATHER 143

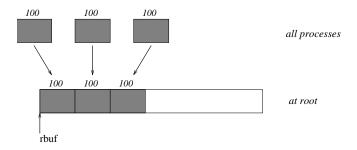


Figure 5.4: The root process gathers 100 ints from each process in the group.

```
rbuf = (int *)malloc(gsize*100*sizeof(int));
}
MPI_Gather( sendarray, 100, MPI_INT, rbuf, 100, MPI_INT, root, comm);
```

**Example 5.4** Do the same as the previous example, but use a derived datatype. Note that the type cannot be the entire set of gsize\*100 ints since type matching is defined pairwise between the root and each process in the gather.

```
MPI_Comm comm;
int gsize,sendarray[100];
int root, *rbuf;
MPI_Datatype rtype;
...
MPI_Comm_size( comm, &gsize);
MPI_Type_contiguous( 100, MPI_INT, &rtype );
MPI_Type_commit( &rtype );
rbuf = (int *)malloc(gsize*100*sizeof(int));
MPI_Gather( sendarray, 100, MPI_INT, rbuf, 1, rtype, root, comm);
```

Example 5.5 Now have each process send 100 ints to root, but place each set (of 100) stride ints apart at receiving end. Use MPI\_GATHERV and the displs argument to achieve this effect. Assume  $stride \ge 100$ . See Figure 5.5.

```
MPI_Comm comm;
int gsize,sendarray[100];
int root, *rbuf, stride;
int *displs,i,*rcounts;

...

MPI_Comm_size( comm, &gsize);
rbuf = (int *)malloc(gsize*stride*sizeof(int));
displs = (int *)malloc(gsize*sizeof(int));
rcounts = (int *)malloc(gsize*sizeof(int));
for (i=0; i<gsize; ++i) {
    displs[i] = i*stride;
    rcounts[i] = 100;</pre>
```

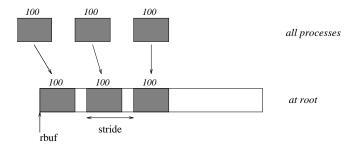


Figure 5.5: The root process gathers 100 ints from each process in the group, each set is placed stride ints apart.

Note that the program is erroneous if stride < 100.

**Example 5.6** Same as Example 5.5 on the receiving side, but send the 100 ints from the 0th column of a  $100 \times 150$  int array, in C. See Figure 5.6.

```
MPI_Comm comm;
int gsize, sendarray [100] [150];
int root, *rbuf, stride;
MPI_Datatype stype;
int *displs,i,*rcounts;
. . .
MPI_Comm_size( comm, &gsize);
rbuf = (int *)malloc(gsize*stride*sizeof(int));
displs = (int *)malloc(gsize*sizeof(int));
rcounts = (int *)malloc(gsize*sizeof(int));
for (i=0; i<gsize; ++i) {</pre>
    displs[i] = i*stride;
    rcounts[i] = 100;
}
/* Create datatype for 1 column of array
 */
MPI_Type_vector( 100, 1, 150, MPI_INT, &stype);
MPI_Type_commit( &stype );
MPI_Gatherv( sendarray, 1, stype, rbuf, rcounts, displs, MPI_INT,
                                                           root, comm);
```

**Example 5.7** Process i sends (100-i) ints from the i-th column of a  $100 \times 150$  int array, in C. It is received into a buffer with stride, as in the previous two examples. See Figure 5.7.

5.5. *GATHER* 145

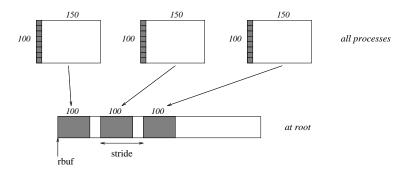


Figure 5.6: The root process gathers column 0 of a 100×150 C array, and each set is placed stride ints apart.

11

12 13

14

15

16

18 19 20

21

22

23

24

25

26

27

28

29

30

31

33

34

35

36

37

38

39

41 42 43

44

45

46

```
MPI_Comm comm;
int gsize,sendarray[100][150],*sptr;
int root, *rbuf, stride, myrank;
MPI_Datatype stype;
int *displs,i,*rcounts;
. . .
MPI_Comm_size( comm, &gsize);
MPI_Comm_rank( comm, &myrank );
rbuf = (int *)malloc(gsize*stride*sizeof(int));
displs = (int *)malloc(gsize*sizeof(int));
rcounts = (int *)malloc(gsize*sizeof(int));
for (i=0; i<gsize; ++i) {
    displs[i] = i*stride;
    rcounts[i] = 100-i;
                            /* note change from previous example */
}
/* Create datatype for the column we are sending
 */
MPI_Type_vector( 100-myrank, 1, 150, MPI_INT, &stype);
MPI_Type_commit( &stype );
/* sptr is the address of start of "myrank" column
 */
sptr = &sendarray[0][myrank];
MPI_Gatherv( sptr, 1, stype, rbuf, rcounts, displs, MPI_INT,
                                                     root, comm);
```

Note that a different amount of data is received from each process.

**Example 5.8** Same as Example 5.7, but done in a different way at the sending end. We create a datatype that causes the correct striding at the sending end so that we read a column of a C array. A similar thing was done in Example 4.16, Section 4.1.14.

```
MPI_Comm comm;
int gsize,sendarray[100][150],*sptr;

48
```

3

5 6

7

9 10

11

12 13

39

40

41 42

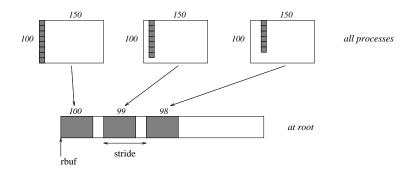


Figure 5.7: The root process gathers 100-i ints from column i of a 100×150 C array, and each set is placed stride ints apart.

```
int root, *rbuf, stride, myrank, disp[2], blocklen[2];
14
         MPI_Datatype stype,type[2];
15
16
         int *displs,i,*rcounts;
17
18
         . . .
19
         MPI_Comm_size( comm, &gsize);
20
         MPI_Comm_rank( comm, &myrank );
21
         rbuf = (int *)malloc(gsize*stride*sizeof(int));
22
         displs = (int *)malloc(gsize*sizeof(int));
23
         rcounts = (int *)malloc(gsize*sizeof(int));
24
         for (i=0; i<gsize; ++i) {
26
             displs[i] = i*stride;
             rcounts[i] = 100-i;
27
         }
28
         /* Create datatype for one int, with extent of entire row
29
          */
30
         disp[0] = 0;
                             disp[1] = 150*sizeof(int);
31
         type[0] = MPI_INT; type[1] = MPI_UB;
         blocklen[0] = 1;
                             blocklen[1] = 1;
33
34
         MPI_Type_create_struct( 2, blocklen, disp, type, &stype );
         MPI_Type_commit( &stype );
35
         sptr = &sendarray[0][myrank];
36
         MPI_Gatherv( sptr, 100-myrank, stype, rbuf, rcounts, displs, MPI_INT,
37
                                                                        root, comm);
38
```

**Example 5.9** Same as Example 5.7 at sending side, but at receiving side we make the stride between received blocks vary from block to block. See Figure 5.8.

```
MPI_Comm comm;
int gsize,sendarray[100][150],*sptr;
int root, *rbuf, *stride, myrank, bufsize;
MPI_Datatype stype;
int *displs,i,*rcounts,offset;
```

5.5. *GATHER* 147

2

12 13

46

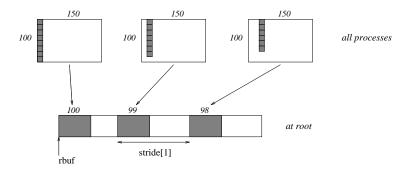


Figure 5.8: The root process gathers 100-i ints from column i of a 100×150 C array, and each set is placed stride[i] ints apart (a varying stride).

```
14
                                                                                15
MPI_Comm_size( comm, &gsize);
                                                                                16
MPI_Comm_rank( comm, &myrank );
                                                                                18
stride = (int *)malloc(gsize*sizeof(int));
                                                                                19
                                                                                20
/* stride[i] for i = 0 to gsize-1 is set somehow
                                                                                21
 */
                                                                                22
                                                                                23
/* set up displs and rounts vectors first
                                                                                24
 */
                                                                                25
displs = (int *)malloc(gsize*sizeof(int));
                                                                                26
rcounts = (int *)malloc(gsize*sizeof(int));
                                                                                27
offset = 0;
                                                                                28
for (i=0; i<gsize; ++i) {
                                                                                29
    displs[i] = offset;
                                                                                30
    offset += stride[i];
                                                                                31
    rcounts[i] = 100-i;
}
                                                                                33
/* the required buffer size for rbuf is now easily obtained
                                                                                34
 */
                                                                                35
bufsize = displs[gsize-1]+rcounts[gsize-1];
                                                                                36
rbuf = (int *)malloc(bufsize*sizeof(int));
                                                                                37
/* Create datatype for the column we are sending
                                                                                38
 */
                                                                                39
MPI_Type_vector( 100-myrank, 1, 150, MPI_INT, &stype);
MPI_Type_commit( &stype );
                                                                                41
sptr = &sendarray[0][myrank];
                                                                                42
MPI_Gatherv( sptr, 1, stype, rbuf, rcounts, displs, MPI_INT,
                                                                                43
                                                       root, comm);
                                                                                44
                                                                                45
```

**Example 5.10** Process i sends num ints from the i-th column of a  $100 \times 150$  int array, in C. The complicating factor is that the various values of num are not known to root, so a

2

separate gather must first be run to find these out. The data is placed contiguously at the receiving end.

```
3
4
         MPI_Comm comm;
         int gsize,sendarray[100][150],*sptr;
5
         int root, *rbuf, myrank, disp[2], blocklen[2];
6
         MPI_Datatype stype,type[2];
7
         int *displs,i,*rcounts,num;
8
10
         . . .
11
         MPI_Comm_size( comm, &gsize);
12
         MPI_Comm_rank( comm, &myrank );
13
14
         /* First, gather nums to root
15
16
          */
17
         rcounts = (int *)malloc(gsize*sizeof(int));
         MPI_Gather( &num, 1, MPI_INT, rcounts, 1, MPI_INT, root, comm);
18
         /* root now has correct rounts, using these we set displs[] so
19
          * that data is placed contiguously (or concatenated) at receive end
20
          */
21
         displs = (int *)malloc(gsize*sizeof(int));
22
         displs[0] = 0;
23
         for (i=1; i<gsize; ++i) {</pre>
^{24}
             displs[i] = displs[i-1]+rcounts[i-1];
26
         }
         /* And, create receive buffer
27
          */
28
         rbuf = (int *)malloc(gsize*(displs[gsize-1]+rcounts[gsize-1])
29
                                                                      *sizeof(int));
         /* Create datatype for one int, with extent of entire row
          */
         disp[0] = 0;
                             disp[1] = 150*sizeof(int);
33
34
         type[0] = MPI_INT; type[1] = MPI_UB;
         blocklen[0] = 1;
                             blocklen[1] = 1;
35
         MPI_Type_create_struct( 2, blocklen, disp, type, &stype );
36
         MPI_Type_commit( &stype );
37
         sptr = &sendarray[0][myrank];
         MPI_Gatherv( sptr, num, stype, rbuf, rcounts, displs, MPI_INT,
40
                                                                        root, comm);
41
42
```

5.6. SCATTER 149

## 5.6 Scatter

IN

IN

root

comm

```
MPI_SCATTER( sendbuf, sendcount, sendtype, recvbuf, recvcount, recvtype, root, comm)
  IN
             sendbuf
                                             address of send buffer (choice, significant only at root)
             sendcount
  IN
                                             number of elements sent to each process (non-negative
                                             integer, significant only at root)
  IN
             sendtype
                                             data type of send buffer elements (significant only at
                                             root) (handle)
  OUT
              recybuf
                                             address of receive buffer (choice)
  IN
              recvcount
                                             number of elements in receive buffer (non-negative in-
                                             teger)
  IN
                                             data type of receive buffer elements (handle)
              recvtype
```

6

10

11

12 13

14

15

16

17 18

19 20

21

22

23

24

25

26

27 28

29

30

31

33

34

35 36

37 38

39

40

42

43

44

45

46

47

rank of sending process (integer)

communicator (handle)

MPI\_SCATTER(SENDBUF, SENDCOUNT, SENDTYPE, RECVBUF, RECVCOUNT, RECVTYPE, ROOT, COMM, IERROR)

<type> SENDBUF(\*), RECVBUF(\*)

INTEGER SENDCOUNT, SENDTYPE, RECVCOUNT, RECVTYPE, ROOT, COMM, IERROR

MPI\_SCATTER is the inverse operation to MPI\_GATHER.

If comm is an intracommunicator, the outcome is as if the root executed n send operations,

$$\label{eq:mpi_send} \begin{split} \texttt{MPI\_Send}(\texttt{sendbuf} + \texttt{i} \cdot \texttt{sendcount} \cdot \texttt{extent}(\texttt{sendtype}), \texttt{sendcount}, \texttt{sendtype}, \texttt{i}, ...), \\ \text{and each process executed a receive}, \end{split}$$

MPI\_Recv(recvbuf, recvcount, recvtype, i, ...).

An alternative description is that the root sends a message with MPI\_Send(sendbuf, sendcount·n, sendtype, ...). This message is split into n equal segments, the i-th segment is sent to the i-th process in the group, and each process receives this message as above.

The send buffer is ignored for all non-root processes.

The type signature associated with sendcount, sendtype at the root must be equal to the type signature associated with recvcount, recvtype at all processes (however, the type maps may be different). This implies that the amount of data sent must be equal to the amount of data received, pairwise between each process and the root. Distinct type maps between sender and receiver are still allowed.

All arguments to the function are significant on process root, while on other processes, only arguments recvbuf, recvcount, recvtype, root, and comm are significant. The arguments root and comm must have identical values on all processes.

The specification of counts and types should not cause any location on the root to be read more than once.

Rationale. Though not needed, the last restriction is imposed so as to achieve symmetry with MPI\_GATHER, where the corresponding restriction (a multiple-write restriction) is necessary. (End of rationale.)

The "in place" option for intracommunicators is specified by passing MPI\_IN\_PLACE as the value of recvbuf at the root. In such a case, recvcount and recvtype are ignored, and root "sends" no data to itself. The scattered vector is still assumed to contain n segments, where n is the group size; the *root*-th segment, which root should "send to itself," is not moved.

If comm is an intercommunicator, then the call involves all processes in the intercommunicator, but with one group (group A) defining the root process. All processes in the other group (group B) pass the same value in argument root, which is the rank of the root in group A. The root passes the value MPI\_ROOT in root. All other processes in group A pass the value MPI\_PROC\_NULL in root. Data is scattered from the root to all processes in group B. The receive buffer arguments of the processes in group B must be consistent with the send buffer argument of the root.

MPI\_SCATTERV( sendbuf, sendcounts, displs, sendtype, recvbuf, recvcount, recvtype, root, comm)

IN	sendbuf	${\it address\ of\ send\ buffer\ (choice,\ significant\ only\ at\ root)}$
IN	sendcounts	non-negative integer array (of length group size) specifying the number of elements to send to each processor
IN	displs	integer array (of length group size). Entry i specifies the displacement (relative to sendbuf from which to take the outgoing data to process i
IN	sendtype	data type of send buffer elements (handle)
OUT	recvbuf	address of receive buffer (choice)
IN	recvcount	number of elements in receive buffer (non-negative integer) $$
IN	recvtype	data type of receive buffer elements (handle)
IN	root	rank of sending process (integer)
IN	comm	communicator (handle)

5.6. SCATTER 151

```
MPI_SCATTERV(SENDBUF, SENDCOUNTS, DISPLS, SENDTYPE, RECVBUF, RECVCOUNT, RECVTYPE, ROOT, COMM, IERROR)
```

<type> SENDBUF(\*), RECVBUF(\*)
INTEGER SENDCOUNTS(\*), DISPLS(\*), SENDTYPE, RECVCOUNT, RECVTYPE, ROOT,
COMM, IERROR

MPI\_SCATTERV is the inverse operation to MPI\_GATHERV.

MPI\_SCATTERV extends the functionality of MPI\_SCATTER by allowing a varying count of data to be sent to each process, since sendcounts is now an array. It also allows more flexibility as to where the data is taken from on the root, by providing an additional argument, displs.

If comm is an intracommunicator, the outcome is as if the root executed n send operations,

```
\label{eq:mpi_send} \begin{split} \texttt{MPI\_Send}(\texttt{sendbuf} + \texttt{displs}[\texttt{i}] \cdot \texttt{extent}(\texttt{sendtype}), \texttt{sendcounts}[\texttt{i}], \texttt{sendtype}, \texttt{i}, ...), \\ \text{and each process executed a receive,} \end{split}
```

```
MPI_Recv(recvbuf, recvcount, recvtype, i, ...).
```

The send buffer is ignored for all non-root processes.

The type signature implied by sendcount[i], sendtype at the root must be equal to the type signature implied by recvcount, recvtype at process i (however, the type maps may be different). This implies that the amount of data sent must be equal to the amount of data received, pairwise between each process and the root. Distinct type maps between sender and receiver are still allowed.

All arguments to the function are significant on process root, while on other processes, only arguments recvbuf, recvcount, recvtype, root, and comm are significant. The arguments root and comm must have identical values on all processes.

The specification of counts, types, and displacements should not cause any location on the root to be read more than once.

The "in place" option for intracommunicators is specified by passing MPI\_IN\_PLACE as the value of recvbuf at the root. In such a case, recvcount and recvtype are ignored, and root "sends" no data to itself. The scattered vector is still assumed to contain n segments, where n is the group size; the *root*-th segment, which root should "send to itself," is not moved.

If comm is an intercommunicator, then the call involves all processes in the intercommunicator, but with one group (group A) defining the root process. All processes in the other group (group B) pass the same value in argument root, which is the rank of the root in group A. The root passes the value MPI\_ROOT in root. All other processes in group A pass the value MPI\_PROC\_NULL in root. Data is scattered from the root to all processes in group B. The receive buffer arguments of the processes in group B must be consistent with the send buffer argument of the root.

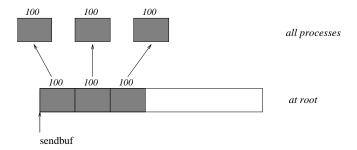


Figure 5.9: The root process scatters sets of 100 ints to each process in the group.

# 5.6.1 Examples using MPI\_SCATTER, MPI\_SCATTERV

The examples in this section use intracommunicators.

**Example 5.11** The reverse of Example 5.2. Scatter sets of 100 ints from the root to each process in the group. See Figure 5.9.

```
MPI_Comm comm;
int gsize,*sendbuf;
int root, rbuf[100];
...
MPI_Comm_size( comm, &gsize);
sendbuf = (int *)malloc(gsize*100*sizeof(int));
...
MPI_Scatter( sendbuf, 100, MPI_INT, rbuf, 100, MPI_INT, root, comm);
```

**Example 5.12** The reverse of Example 5.5. The root process scatters sets of 100 ints to the other processes, but the sets of 100 are *stride ints* apart in the sending buffer. Requires use of MPI\_SCATTERV. Assume  $stride \ge 100$ . See Figure 5.10.

```
32
         MPI_Comm comm;
         int gsize,*sendbuf;
33
         int root, rbuf[100], i, *displs, *scounts;
34
35
36
37
         MPI_Comm_size( comm, &gsize);
38
         sendbuf = (int *)malloc(gsize*stride*sizeof(int));
39
         displs = (int *)malloc(gsize*sizeof(int));
41
         scounts = (int *)malloc(gsize*sizeof(int));
42
         for (i=0; i<gsize; ++i) {
43
             displs[i] = i*stride;
44
             scounts[i] = 100;
45
         }
46
         MPI_Scatterv( sendbuf, scounts, displs, MPI_INT, rbuf, 100, MPI_INT,
47
                                                                       root, comm);
```

5.6. SCATTER 153

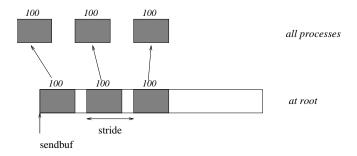


Figure 5.10: The root process scatters sets of 100 ints, moving by stride ints from send to send in the scatter.

12

13

14

15

47

**Example 5.13** The reverse of Example 5.9. We have a varying stride between blocks at sending (root) side, at the receiving side we receive into the i-th column of a  $100 \times 150$  C array. See Figure 5.11.

```
16
MPI_Comm comm;
int gsize,recvarray[100][150],*rptr;
                                                                                18
int root, *sendbuf, myrank, *stride;
                                                                                19
MPI_Datatype rtype;
                                                                                20
int i, *displs, *scounts, offset;
                                                                                21
                                                                                22
MPI_Comm_size( comm, &gsize);
                                                                                23
MPI_Comm_rank( comm, &myrank );
                                                                                24
                                                                                25
stride = (int *)malloc(gsize*sizeof(int));
                                                                                26
                                                                                27
/* stride[i] for i = 0 to gsize-1 is set somehow
                                                                                28
 * sendbuf comes from elsewhere
                                                                                29
 */
                                                                                30
                                                                                31
displs = (int *)malloc(gsize*sizeof(int));
scounts = (int *)malloc(gsize*sizeof(int));
                                                                                33
offset = 0;
                                                                                34
for (i=0; i<gsize; ++i) {
                                                                                35
    displs[i] = offset;
                                                                                36
    offset += stride[i];
                                                                                37
    scounts[i] = 100 - i;
                                                                                38
}
                                                                                39
/* Create datatype for the column we are receiving
 */
MPI_Type_vector( 100-myrank, 1, 150, MPI_INT, &rtype);
                                                                                42
MPI_Type_commit( &rtype );
                                                                                43
rptr = &recvarray[0][myrank];
                                                                                44
MPI_Scatterv( sendbuf, scounts, displs, MPI_INT, rptr, 1, rtype,
                                                                                45
                                                           root, comm);
                                                                                46
```

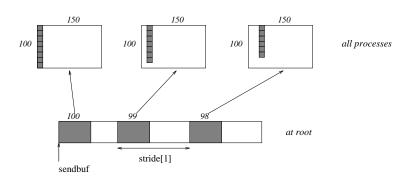


Figure 5.11: The root scatters blocks of 100-i ints into column i of a 100×150 C array. At the sending side, the blocks are stride[i] ints apart.

## 5.7 Gather-to-all

MPI\_ALLGATHER( sendbuf, sendcount, sendtype, recvbuf, recvcount, recvtype, comm)

IN	sendbuf	starting address of send buffer (choice)
IN	sendcount	number of elements in send buffer (non-negative integer) $$
IN	sendtype	data type of send buffer elements (handle)
OUT	recvbuf	address of receive buffer (choice)
IN	recvcount	number of elements received from any process (non-negative integer) $$
IN	recvtype	data type of receive buffer elements (handle)
IN	comm	communicator (handle)

MPI\_ALLGATHER(SENDBUF, SENDCOUNT, SENDTYPE, RECVBUF, RECVCOUNT, RECVTYPE, COMM, IERROR)

<type> SENDBUF(\*), RECVBUF(\*)

TMTECED SENDCOINT SENDTYPE DECUCATION DECUTYPE

INTEGER SENDCOUNT, SENDTYPE, RECVCOUNT, RECVTYPE, COMM, IERROR

MPI\_ALLGATHER can be thought of as MPI\_GATHER, but where all processes receive the result, instead of just the root. The block of data sent from the j-th process is received by every process and placed in the j-th block of the buffer recvbuf.

The type signature associated with sendcount, sendtype, at a process must be equal to the type signature associated with recvcount, recvtype at any other process.

If comm is an intracommunicator, the outcome of a call to MPI\_ALLGATHER(...) is as if all processes executed n calls to

for  $\mathtt{root} = 0$ , ...,  $\mathtt{n-1}$ . The rules for correct usage of MPI\_ALLGATHER are easily found from the corresponding rules for MPI\_GATHER.

The "in place" option for intracommunicators is specified by passing the value MPI\_IN\_PLACE to the argument sendbuf at all processes. sendcount and sendtype are ignored. Then the input data of each process is assumed to be in the area where that process would receive its own contribution to the receive buffer.

If comm is an intercommunicator, then each process of one group (group A) contributes sendcount data items; these data are concatenated and the result is stored at each process in the other group (group B). Conversely the concatenation of the contributions of the processes in group B is stored at each process in group A. The send buffer arguments in group A must be consistent with the receive buffer arguments in group B, and vice versa.

Advice to users. The communication pattern of MPI\_ALLGATHER executed on an intercommunication domain need not be symmetric. The number of items sent by processes in group A (as specified by the arguments sendcount, sendtype in group A and the arguments recvcount, recvtype in group B), need not equal the number of items sent by processes in group B (as specified by the arguments sendcount, sendtype in group B and the arguments recvcount, recvtype in group A). In particular, one can move data in only one direction by specifying sendcount = 0 for the communication in the reverse direction.

(End of advice to users.)

#### MPI\_ALLGATHERV( sendbuf, sendcount, sendtype, recvbuf, recvcounts, displs, recvtype, comm)

IN	sendbuf	starting address of send buffer (choice)
IN	sendcount	number of elements in send buffer (non-negative integer) $$
IN	sendtype	data type of send buffer elements (handle)
OUT	recvbuf	address of receive buffer (choice)
IN	recvcounts	non-negative integer array (of length group size) containing the number of elements that are received from each process
IN	displs	integer array (of length group size). Entry i specifies the displacement (relative to recvbuf) at which to place the incoming data from process i
IN	recvtype	data type of receive buffer elements (handle)
IN	comm	communicator (handle)

```
1
                   MPI_Datatype recvtype, MPI_Comm comm)
2
    MPI_ALLGATHERV(SENDBUF, SENDCOUNT, SENDTYPE, RECVBUF, RECVCOUNTS, DISPLS,
3
                   RECVTYPE, COMM, IERROR)
4
         <type> SENDBUF(*), RECVBUF(*)
5
         INTEGER SENDCOUNT, SENDTYPE, RECVCOUNTS(*), DISPLS(*), RECVTYPE, COMM,
6
         IERROR
7
     {void MPI::Comm::Allgatherv(const void* sendbuf, int sendcount, const
9
                   MPI::Datatype& sendtype, void* recvbuf,
10
                   const int recvcounts[], const int displs[],
11
                   const MPI::Datatype& recvtype) const = 0 (binding deprecated, see
12
                   Section 15.2) }
13
```

MPI\_ALLGATHERV can be thought of as MPI\_GATHERV, but where all processes receive the result, instead of just the root. The block of data sent from the j-th process is received by every process and placed in the j-th block of the buffer recvbuf. These blocks need not all be the same size.

The type signature associated with sendcount, sendtype, at process j must be equal to the type signature associated with recvcounts[j], recvtype at any other process.

If comm is an intracommunicator, the outcome is as if all processes executed calls to

for  $\mathtt{root} = 0$  , ...,  $\mathtt{n-1}$ . The rules for correct usage of MPI\_ALLGATHERV are easily found from the corresponding rules for MPI\_GATHERV.

The "in place" option for intracommunicators is specified by passing the value MPI\_IN\_PLACE to the argument sendbuf at all processes. In such a case, sendcount and sendtype are ignored, and the input data of each process is assumed to be in the area where that process would receive its own contribution to the receive buffer.

If comm is an intercommunicator, then each process of one group (group A) contributes sendcount data items; these data are concatenated and the result is stored at each process in the other group (group B). Conversely the concatenation of the contributions of the processes in group B is stored at each process in group A. The send buffer arguments in group A must be consistent with the receive buffer arguments in group B, and vice versa.

#### 5.7.1 Example using MPI\_ALLGATHER

The example in this section uses intracommunicators.

**Example 5.14** The all-gather version of Example 5.2. Using MPI\_ALLGATHER, we will gather 100 ints from every process in the group to every process.

```
MPI_Comm comm;
int gsize,sendarray[100];
int *rbuf;
...
MPI_Comm_size( comm, &gsize);
rbuf = (int *)malloc(gsize*100*sizeof(int));
MPI_Allgather( sendarray, 100, MPI_INT, rbuf, 100, MPI_INT, comm);
```

After the call, every process has the group-wide concatenation of the sets of data.

# 5.8 All-to-All Scatter/Gather

MPI\_ALLTOALL(sendbuf, sendcount, sendtype, recvbuf, recvcount, recvtype, comm)

IN	sendbuf	starting address of send buffer (choice)
IN	sendcount	number of elements sent to each process (non-negative integer) $$
IN	sendtype	data type of send buffer elements (handle)
OUT	recvbuf	address of receive buffer (choice)
IN	recvcount	number of elements received from any process (non-negative integer)
IN	recvtype	data type of receive buffer elements (handle)
IN	comm	communicator (handle)

MPI\_ALLTOALL(SENDBUF, SENDCOUNT, SENDTYPE, RECVBUF, RECVCOUNT, RECVTYPE, COMM, IERROR)

<type> SENDBUF(\*), RECVBUF(\*)
INTEGER SENDCOUNT, SENDTYPE, RECVCOUNT, RECVTYPE, COMM, IERROR

MPI\_ALLTOALL is an extension of MPI\_ALLGATHER to the case where each process sends distinct data to each of the receivers. The j-th block sent from process i is received by process j and is placed in the i-th block of recvbuf.

The type signature associated with sendcount, sendtype, at a process must be equal to the type signature associated with recvcount, recvtype at any other process. This implies that the amount of data sent must be equal to the amount of data received, pairwise between every pair of processes. As usual, however, the type maps may be different.

If comm is an intracommunicator, the outcome is as if each process executed a send to each process (itself included) with a call to,

$$\label{eq:mpi_send} \begin{split} \texttt{MPI\_Send}(\texttt{sendbuf} + \texttt{i} \cdot \texttt{sendcount} \cdot \texttt{extent}(\texttt{sendtype}), \texttt{sendcount}, \texttt{sendtype}, \texttt{i}, ...), \\ \text{and a receive from every other process with a call to}, \end{split}$$

```
MPI_Recv(recvbuf + i \cdot recvcount \cdot extent(recvtype), recvcount, recvtype, i, ...)
```

All arguments on all processes are significant. The argument comm must have identical values on all processes.

The "in place" option for intracommunicators is specified by passing MPI\_IN\_PLACE to the argument sendbuf at *all* processes. In such a case, sendcount and sendtype are ignored. The data to be sent is taken from the recvbuf and replaced by the received data. Data sent and received must have the same type map as specified by recvcount and recvtype.

Rationale. For large MPI\_ALLTOALL instances, allocating both send and receive buffers may consume too much memory. The "in place" option effectively halves the application memory consumption and is useful in situations where the data to be sent will not be used by the sending process after the MPI\_ALLTOALL exchange (e.g., in parallel Fast Fourier Transforms). (End of rationale.)

Advice to implementors. Users may opt to use the "in place" option in order to conserve memory. Quality MPI implementations should thus strive to minimize system buffering. (End of advice to implementors.)

If comm is an intercommunicator, then the outcome is as if each process in group A sends a message to each process in group B, and vice versa. The j-th send buffer of process i in group A should be consistent with the i-th receive buffer of process j in group B, and vice versa.

Advice to users. When a complete exchange is executed on an intercommunication domain, then the number of data items sent from processes in group A to processes in group B need not equal the number of items sent in the reverse direction. In particular, one can have unidirectional communication by specifying sendcount = 0 in the reverse direction.

(End of advice to users.)

MPI\_ALLTOALLV(sendbuf, sendcounts, sdispls, sendtype, recvbuf, recvcounts, rdispls, recvtype, comm)

IN	sendbuf	starting address of send buffer (choice)
IN	sendcounts	non-negative integer array (of length group size) specifying the number of elements to send to each processor
IN	sdispls	integer array (of length group size). Entry j specifies the displacement (relative to sendbuf from which to take the outgoing data destined for process j
IN	sendtype	data type of send buffer elements (handle)
OUT	recvbuf	address of receive buffer (choice)
IN	recvcounts	non-negative integer array (of length group size) specifying the number of elements that can be received from each processor
IN	rdispls	integer array (of length group size). Entry i specifies the displacement (relative to recvbuf at which to place the incoming data from process i
IN	recvtype	data type of receive buffer elements (handle)
IN	comm	communicator (handle)

```
MPI_ALLTOALLV(SENDBUF, SENDCOUNTS, SDISPLS, SENDTYPE, RECVBUF, RECVCOUNTS, RDISPLS, RECVTYPE, COMM, IERROR)

<type> SENDBUF(*), RECVBUF(*)

INTEGER SENDCOUNTS(*), SDISPLS(*), SENDTYPE, RECVCOUNTS(*), RDISPLS(*), RECVTYPE, COMM, IERROR
```

MPI\_ALLTOALLV adds flexibility to MPI\_ALLTOALL in that the location of data for the send is specified by sdispls and the location of the placement of the data on the receive side is specified by rdispls.

If comm is an intracommunicator, then the j-th block sent from process i is received by process j and is placed in the i-th block of recvbuf. These blocks need not all have the same size.

The type signature associated with sendcounts[j], sendtype at process i must be equal to the type signature associated with recvcounts[i], recvtype at process j. This implies that the amount of data sent must be equal to the amount of data received, pairwise between every pair of processes. Distinct type maps between sender and receiver are still allowed.

The outcome is as if each process sent a message to every other process with,

$$\label{eq:mpi_send} \begin{split} \texttt{MPI\_Send}(\texttt{sendbuf} + \texttt{sdispls}[\texttt{i}] \cdot \texttt{extent}(\texttt{sendtype}), \texttt{sendcounts}[\texttt{i}], \texttt{sendtype}, \texttt{i}, ...), \\ \text{and received a message from every other process with a call to} \end{split}$$

```
MPI_Recv(recvbuf + rdispls[i] · extent(recvtype), recvcounts[i], recvtype, i, ...).
```

All arguments on all processes are significant. The argument comm must have identical values on all processes.

The "in place" option for intracommunicators is specified by passing MPI\_IN\_PLACE to the argument sendbuf at *all* processes. In such a case, sendcounts, sdispls and sendtype are ignored. The data to be sent is taken from the recvbuf and replaced by the received data. Data sent and received must have the same type map as specified by the recvcounts array and the recvtype, and is taken from the locations of the receive buffer specified by rdispls.

Advice to users. Specifying the "in place" option (which must be given on all processes) implies that the same amount and type of data is sent and received between any two processes in the group of the communicator. Different pairs of processes can exchange different amounts of data. Users must ensure that recvcounts[j] and recvtype on process i match recvcounts[i] and recvtype on process j. This symmetric exchange can be useful in applications where the data to be sent will not be used by the sending process after the MPI\_ALLTOALLV exchange. (End of advice to users.)

If comm is an intercommunicator, then the outcome is as if each process in group A sends a message to each process in group B, and vice versa. The j-th send buffer of process i in group A should be consistent with the i-th receive buffer of process j in group B, and vice versa.

Rationale. The definitions of MPI\_ALLTOALL and MPI\_ALLTOALLV give as much flexibility as one would achieve by specifying n independent, point-to-point communications, with two exceptions: all messages use the same datatype, and messages are scattered from (or gathered to) sequential storage. (End of rationale.)

Advice to implementors. Although the discussion of collective communication in terms of point-to-point operation implies that each message is transferred directly from sender to receiver, implementations may use a tree communication pattern. Messages can be forwarded by intermediate nodes where they are split (for scatter) or concatenated (for gather), if this is more efficient. (End of advice to implementors.)

MPI\_ALLTOALLW(sendbuf, sendcounts, sdispls, sendtypes, recvbuf, recvcounts, rdispls, recvtypes, comm)

IN sendbuf

starting address of send buffer (choice)

IN	sendcounts	non-negative integer array (of length group size) specifying the number of elements to send to each processor
IN	sdispls	integer array (of length group size). Entry j specifies the displacement in bytes (relative to sendbuf) from which to take the outgoing data destined for process j (array of integers)
IN	sendtypes	array of datatypes (of length group size). Entry j specifies the type of data to send to process j (array of handles)
OUT	recvbuf	address of receive buffer (choice)
IN	recvcounts	non-negative integer array (of length group size) specifying the number of elements that can be received from each processor
IN	rdispls	integer array (of length group size). Entry i specifies the displacement in bytes (relative to recvbuf) at which to place the incoming data from process i (array of integers)
IN	recvtypes	array of data types (of length group size). Entry i specifies the type of data received from process i (array of handles)
IN	comm	communicator (handle)

MPI\_ALLTOALLW(SENDBUF, SENDCOUNTS, SDISPLS, SENDTYPES, RECVBUF, RECVCOUNTS, RDISPLS, RECVTYPES, COMM, IERROR)

<type> SENDBUF(\*), RECVBUF(\*)

INTEGER SENDCOUNTS(\*), RECVCOUNTS(\*), RDISPLS(\*), RECVCOUNTS(\*), RDISPLS(\*), RECVCOUNTS(\*), RDISPLS(\*), RECVTYPES(\*), COMM, IERROR

MPI\_ALLTOALLW is the most general form of complete exchange. Like MPI\_TYPE\_CREATE\_STRUCT, the most general type constructor, MPI\_ALLTOALLW allows separate specification of count, displacement and datatype. In addition, to allow maximum flexibility, the displacement of blocks within the send and receive buffers is specified in bytes.

If comm is an intracommunicator, then the j-th block sent from process i is received by process j and is placed in the i-th block of recvbuf. These blocks need not all have the same size.

The type signature associated with sendcounts[j], sendtypes[j] at process i must be equal to the type signature associated with recvcounts[i], recvtypes[i] at process j. This implies that the amount of data sent must be equal to the amount of data received, pairwise between every pair of processes. Distinct type maps between sender and receiver are still allowed.

The outcome is as if each process sent a message to every other process with

```
MPI\_Send(sendbuf + sdispls[i], sendcounts[i], sendtypes[i], i, ...),
```

and received a message from every other process with a call to

```
MPI_Recv(recvbuf + rdispls[i], recvcounts[i], recvtypes[i], i, ...).
```

All arguments on all processes are significant. The argument comm must describe the same communicator on all processes.

Like for MPI\_ALLTOALLV, the "in place" option for intracommunicators is specified by passing MPI\_IN\_PLACE to the argument sendbuf at *all* processes. In such a case, sendcounts, sdispls and sendtypes are ignored. The data to be sent is taken from the recvbuf and replaced by the received data. Data sent and received must have the same type map as specified by the recvcounts and recvtypes arrays, and is taken from the locations of the receive buffer specified by rdispls.

If comm is an intercommunicator, then the outcome is as if each process in group A sends a message to each process in group B, and vice versa. The j-th send buffer of process i in group A should be consistent with the i-th receive buffer of process j in group B, and vice versa.

Rationale. The MPI\_ALLTOALLW function generalizes several MPI functions by carefully selecting the input arguments. For example, by making all but one process have sendcounts[i] = 0, this achieves an MPI\_SCATTERW function. (End of rationale.)

# 5.9 Global Reduction Operations

The functions in this section perform a global reduce operation (for example sum, maximum, and logical and) across all members of a group. The reduction operation can be either one of a predefined list of operations, or a user-defined operation. The global reduction functions come in several flavors: a reduce that returns the result of the reduction to one member of a group, an all-reduce that returns this result to all members of a group, and two scan (parallel prefix) operations. In addition, a reduce-scatter operation combines the functionality of a reduce and of a scatter operation.

#### 5.9.1 Reduce

MPI\_REDUCE( sendbuf, recvbuf, count, datatype, op, root, comm)

IN	sendbuf	address of send buffer (choice)
OUT	recvbuf	address of receive buffer (choice, significant only at root) $$
IN	count	number of elements in send buffer (non-negative integer) $$
IN	datatype	data type of elements of send buffer (handle)
IN	ор	reduce operation (handle)
IN	root	rank of root process (integer)
IN	comm	communicator (handle)

If comm is an intracommunicator, MPI\_REDUCE combines the elements provided in the input buffer of each process in the group, using the operation op, and returns the combined value in the output buffer of the process with rank root. The input buffer is defined by the arguments sendbuf, count and datatype; the output buffer is defined by the arguments recvbuf, count and datatype; both have the same number of elements, with the same type. The routine is called by all group members using the same arguments for count, datatype, op, root and comm. Thus, all processes provide input buffers and output buffers of the same length, with elements of the same type. Each process can provide one element, or a sequence of elements, in which case the combine operation is executed element-wise on each entry of the sequence. For example, if the operation is MPI\_MAX and the send buffer contains two elements that are floating point numbers (count = 2 and datatype = MPI\_FLOAT), then recvbuf(1) = global max(sendbuf(1)) and recvbuf(2) = global max(sendbuf(2)).

Section 5.9.2, lists the set of predefined operations provided by MPI. That section also enumerates the datatypes to which each operation can be applied. In addition, users may define their own operations that can be overloaded to operate on several datatypes, either basic or derived. This is further explained in Section 5.9.5.

The operation op is always assumed to be associative. All predefined operations are also assumed to be commutative. Users may define operations that are assumed to be associative, but not commutative. The "canonical" evaluation order of a reduction is determined by the ranks of the processes in the group. However, the implementation can take advantage of associativity, or associativity and commutativity in order to change the order of evaluation.

This may change the result of the reduction for operations that are not strictly associative and commutative, such as floating point addition.

Advice to implementors. It is strongly recommended that MPI\_REDUCE be implemented so that the same result be obtained whenever the function is applied on the same arguments, appearing in the same order. Note that this may prevent optimizations that take advantage of the physical location of processors. (End of advice to implementors.)

Advice to users. Some applications may not be able to ignore the non-associative nature of floating-point operations or may use user-defined operations (see Section 5.9.5) that require a special reduction order and cannot be treated as associative. Such applications should enforce the order of evaluation explicitly. For example, in the case of operations that require a strict left-to-right (or right-to-left) evaluation order, this could be done by gathering all operands at a single process (e.g., with MPI\_GATHER), applying the reduction operation in the desired order (e.g., with MPI\_REDUCE\_LOCAL), and if needed, broadcast or scatter the result to the other processes (e.g., with MPI\_BCAST). (End of advice to users.)

The datatype argument of MPI\_REDUCE must be compatible with op. Predefined operators work only with the MPI types listed in Section 5.9.2 and Section 5.9.4. Furthermore, the datatype and op given for predefined operators must be the same on all processes.

Note that it is possible for users to supply different user-defined operations to MPI\_REDUCE in each process. MPI does not define which operations are used on which operands in this case. User-defined operators may operate on general, derived datatypes. In this case, each argument that the reduce operation is applied to is one element described by such a datatype, which may contain several basic values. This is further explained in Section 5.9.5.

Advice to users. Users should make no assumptions about how MPI\_REDUCE is implemented. It is safest to ensure that the same function is passed to MPI\_REDUCE by each process. (End of advice to users.)

Overlapping datatypes are permitted in "send" buffers. Overlapping datatypes in "receive" buffers are erroneous and may give unpredictable results.

The "in place" option for intracommunicators is specified by passing the value MPI\_IN\_PLACE to the argument sendbuf at the root. In such a case, the input data is taken at the root from the receive buffer, where it will be replaced by the output data.

If comm is an intercommunicator, then the call involves all processes in the intercommunicator, but with one group (group A) defining the root process. All processes in the other group (group B) pass the same value in argument root, which is the rank of the root in group A. The root passes the value MPI\_ROOT in root. All other processes in group A pass the value MPI\_PROC\_NULL in root. Only send buffer arguments are significant in group B and only receive buffer arguments are significant at the root.

#### 5.9.2 Predefined Reduction Operations

The following predefined operations are supplied for MPI\_REDUCE and related functions MPI\_ALLREDUCE, MPI\_REDUCE\_SCATTER, MPI\_SCAN, and MPI\_EXSCAN. These operations are invoked by placing the following in op.

		1
Name	Meaning	2
		3
MPI_MAX	maximum	4
MPI_MIN	minimum	5
MPI_SUM	sum	6
MPI_PROD	product	7
MPI_LAND	logical and bit-wise and	8
MPI_BAND MPI_LOR	logical or	9
MPI_BOR	bit-wise or	10
MPI_LXOR	logical exclusive or (xor)	11
MPI_BXOR	bit-wise exclusive or (xor)	12
MPI_MAXLOC	max value and location	13
MPI_MINLOC	min value and location	14
		15
	d MPI_MAXLOC are discussed separately in Sec-	16
	ations, we enumerate below the allowed combi-	17
. ,,	rst, define groups of MPI basic datatypes in the	18
following way.		19
		20
C integer:	MPI_INT, MPI_LONG, MPI_SHORT,	21 22
C integer.	MPI_UNSIGNED_SHORT, MPI_UNSIGNED,	23
	MPI_UNSIGNED_LONG,	23
	MPI_LONG_LONG_INT,	25
	MPI_LONG_LONG (as synonym),	26
	MPI_UNSIGNED_LONG_LONG,	27
	MPI_SIGNED_CHAR,	28
	MPI_UNSIGNED_CHAR,	29
	MPI_INT8_T, MPI_INT16_T,	30
	MPI_INT32_T, MPI_INT64_T,	31
	MPI_UINT8_T, MPI_UINT16_T,	32
	MPI_UINT32_T, MPI_UINT64_T	33
Fortran integer:	MPI_INTEGER, MPI_AINT, MPI_OFFSET,	34
	and handles returned from	35
	MPI_TYPE_CREATE_F90_INTEGER,	36
	and if available: MPI_INTEGER1,	37
	MPI_INTEGER2, MPI_INTEGER4,	38
	MPI_INTEGER8, MPI_INTEGER16	39
Floating point:	MPI_FLOAT, MPI_DOUBLE, MPI_REAL,	40
	MPI_DOUBLE_PRECISION MPI_LONG_DOUBLE	41
	and handles returned from	42
	MPI_TYPE_CREATE_F90_REAL,	43
	and if available: MPI_REAL2,	44
	MPI_REAL4, MPI_REAL8, MPI_REAL16	45
Logical:	MPI_LOGICAL, MPI_C_BOOL	46
Complex:	MPI_COMPLEX,	47
	MPI_C_FLOAT_COMPLEX,	48
	<u></u> - <u>-</u>	

```
1
                                               MPI_C_DOUBLE_COMPLEX,
2
                                               MPI_C_LONG_DOUBLE_COMPLEX,
                                               and handles returned from
                                               MPI_TYPE_CREATE_F90_COMPLEX,
                                               and if available: MPI_DOUBLE_COMPLEX,
5
                                               MPI_COMPLEX4, MPI_COMPLEX8,
6
                                               MPI_COMPLEX16, MPI_COMPLEX32
                                               MPI_BYTE
       Byte:
8
9
         Now, the valid datatypes for each option is specified below.
10
11
12
       Op
                                               Allowed Types
13
14
                                               C integer, Fortran integer, Floating point
       MPI_MAX, MPI_MIN
       MPI_SUM, MPI_PROD
15
                                               C integer, Fortran integer, Floating point, Complex
16
       MPI_LAND, MPI_LOR, MPI_LXOR
                                               C integer, Logical
17
       MPI_BAND, MPI_BOR, MPI_BXOR
                                               C integer, Fortran integer, Byte
18
         The following examples use intracommunicators.
19
20
     Example 5.15 A routine that computes the dot product of two vectors that are distributed
21
     across a group of processes and returns the answer at node zero.
22
23
     SUBROUTINE PAR_BLAS1(m, a, b, c, comm)
^{24}
     REAL a(m), b(m)
                              ! local slice of array
25
     REAL c
                              ! result (at node zero)
26
     REAL sum
27
     INTEGER m, comm, i, ierr
28
29
     ! local sum
30
     sum = 0.0
31
     DO i = 1, m
32
         sum = sum + a(i)*b(i)
33
     END DO
34
35
     ! global sum
36
     CALL MPI_REDUCE(sum, c, 1, MPI_REAL, MPI_SUM, 0, comm, ierr)
37
     RETURN
38
39
     Example 5.16 A routine that computes the product of a vector and an array that are
40
     distributed across a group of processes and returns the answer at node zero.
41
     SUBROUTINE PAR_BLAS2(m, n, a, b, c, comm)
42
     REAL a(m), b(m,n)
                             ! local slice of array
43
     REAL c(n)
                             ! result
44
     REAL sum(n)
45
     INTEGER n, comm, i, j, ierr
^{46}
47
     ! local sum
```

```
D0 j= 1, n
  sum(j) = 0.0
  D0 i = 1, m
    sum(j) = sum(j) + a(i)*b(i,j)
  END D0
END D0
! global sum
CALL MPI_REDUCE(sum, c, n, MPI_REAL, MPI_SUM, 0, comm, ierr)
! return result at node zero (and garbage at the other nodes)
RETURN
```

# 5.9.3 Signed Characters and Reductions

The types MPI\_SIGNED\_CHAR and MPI\_UNSIGNED\_CHAR can be used in reduction operations. MPI\_CHAR, MPI\_WCHAR, and MPI\_CHARACTER (which represent printable characters) cannot be used in reduction operations. In a heterogeneous environment, MPI\_CHAR, MPI\_WCHAR, and MPI\_CHARACTER will be translated so as to preserve the printable character, whereas MPI\_SIGNED\_CHAR and MPI\_UNSIGNED\_CHAR will be translated so as to preserve the integer value.

Advice to users. The types MPI\_CHAR, MPI\_WCHAR, and MPI\_CHARACTER are intended for characters, and so will be translated to preserve the printable representation, rather than the integer value, if sent between machines with different character codes. The types MPI\_SIGNED\_CHAR and MPI\_UNSIGNED\_CHAR should be used in C if the integer value should be preserved. (*End of advice to users.*)

#### 5.9.4 MINLOC and MAXLOC

The operator MPI\_MINLOC is used to compute a global minimum and also an index attached to the minimum value. MPI\_MAXLOC similarly computes a global maximum and index. One application of these is to compute a global minimum (maximum) and the rank of the process containing this value.

The operation that defines MPI\_MAXLOC is:

$$\left(\begin{array}{c} u \\ i \end{array}\right) \circ \left(\begin{array}{c} v \\ j \end{array}\right) = \left(\begin{array}{c} w \\ k \end{array}\right)$$

where

$$w = \max(u, v)$$

and

$$k = \begin{cases} i & \text{if } u > v \\ \min(i, j) & \text{if } u = v \\ j & \text{if } u < v \end{cases}$$

2

5 6

7

8 9

10

11 12 13

15

16

17

18

19

20

21

22

23

24

25

26

27

28

29

30

31

32

33 34

35

36

37

38

39 40 41

42

43

44

45

46

47

MPI\_MINLOC is defined similarly:

 $\begin{pmatrix} u \\ \cdot \end{pmatrix} \circ \begin{pmatrix} \cdot \\ \cdot \end{pmatrix}$ 

 $\left(\begin{array}{c} u\\i\end{array}\right)\circ\left(\begin{array}{c} v\\j\end{array}\right)=\left(\begin{array}{c} w\\k\end{array}\right)$ 

where

 $w = \min(u, v)$ 

and

 $k = \begin{cases} i & \text{if } u < v \\ \min(i, j) & \text{if } u = v \\ j & \text{if } u > v \end{cases}$ 

Both operations are associative and commutative. Note that if MPI\_MAXLOC is applied to reduce a sequence of pairs  $(u_0,0),(u_1,1),\ldots,(u_{n-1},n-1)$ , then the value returned is (u,r), where  $u=\max_i u_i$  and r is the index of the first global maximum in the sequence. Thus, if each process supplies a value and its rank within the group, then a reduce operation with  $op=MPI_MAXLOC$  will return the maximum value and the rank of the first process with that value. Similarly, MPI\_MINLOC can be used to return a minimum and its index. More generally, MPI\_MINLOC computes a lexicographic minimum, where elements are ordered according to the first component of each pair, and ties are resolved according to the second component.

The reduce operation is defined to operate on arguments that consist of a pair: value and index. For both Fortran and C, types are provided to describe the pair. The potentially mixed-type nature of such arguments is a problem in Fortran. The problem is circumvented, for Fortran, by having the MPI-provided type consist of a pair of the same type as value, and coercing the index to this type also. In C, the MPI-provided pair type has distinct types and the index is an int.

In order to use MPI\_MINLOC and MPI\_MAXLOC in a reduce operation, one must provide a datatype argument that represents a pair (value and index). MPI provides nine such predefined datatypes. The operations MPI\_MAXLOC and MPI\_MINLOC can be used with each of the following datatypes.

Fortran:

Name MPI\_2REAL

MPI\_2DOUBLE\_PRECISION

MPI\_2INTEGER

Description pair of REALs

pair of DOUBLE PRECISION variables

pair of INTEGERS

C:

Name MPL FLOA

MPI\_FLOAT\_INT MPI\_DOUBLE\_INT MPI\_LONG\_INT

MPI\_2INT

MPI\_SHORT\_INT

MPI\_LONG\_DOUBLE\_INT

Description

float and int
double and int
long and int
pair of int
short and int

long double and int

11

13

15

16

24

26

31

41

42

43

44

45

46

```
The datatype MPI_2REAL is as if defined by the following (see Section 4.1).
MPI_TYPE_CONTIGUOUS(2, MPI_REAL, MPI_2REAL)
    Similar statements apply for MPI_2INTEGER, MPI_2DOUBLE_PRECISION, and MPI_2INT.
    The datatype MPI_FLOAT_INT is as if defined by the following sequence of instructions.
type[0] = MPI_FLOAT
type[1] = MPI_INT
disp[0] = 0
disp[1] = sizeof(float)
block[0] = 1
                                                                                       12
block[1] = 1
MPI_TYPE_CREATE_STRUCT(2, block, disp, type, MPI_FLOAT_INT)
                                                                                       14
Similar statements apply for MPI_LONG_INT and MPI_DOUBLE_INT.
    The following examples use intracommunicators.
Example 5.17 Each process has an array of 30 doubles, in C. For each of the 30 locations,
compute the value and rank of the process containing the largest value.
                                                                                       19
                                                                                       20
                                                                                       21
    /* each process has an array of 30 double: ain[30]
                                                                                       22
     */
                                                                                       23
    double ain[30], aout[30];
    int ind[30];
    struct {
        double val;
                                                                                       27
        int
               rank;
                                                                                       28
    } in[30], out[30];
                                                                                       29
    int i, myrank, root;
                                                                                       30
    MPI_Comm_rank(comm, &myrank);
    for (i=0; i<30; ++i) {
                                                                                       33
         in[i].val = ain[i];
                                                                                       34
         in[i].rank = myrank;
                                                                                       35
    }
                                                                                       36
    MPI_Reduce( in, out, 30, MPI_DOUBLE_INT, MPI_MAXLOC, root, comm );
                                                                                       37
    /* At this point, the answer resides on process root
                                                                                       38
     */
    if (myrank == root) {
         /* read ranks out
```

**Example 5.18** Same example, in Fortran.

for (i=0; i<30; ++i) {

aout[i] = out[i].val;

ind[i] = out[i].rank;

\*/

}

}

```
1
2
         ! each process has an array of 30 double: ain(30)
3
4
         DOUBLE PRECISION ain(30), aout(30)
5
         INTEGER ind(30)
6
         DOUBLE PRECISION in(2,30), out(2,30)
7
         INTEGER i, myrank, root, ierr
8
9
         CALL MPI_COMM_RANK(comm, myrank, ierr)
10
         DO I=1, 30
11
             in(1,i) = ain(i)
12
              in(2,i) = myrank
                                   ! myrank is coerced to a double
13
         END DO
14
15
         CALL MPI_REDUCE( in, out, 30, MPI_2DOUBLE_PRECISION, MPI_MAXLOC, root,
16
                                                                         comm, ierr )
17
         ! At this point, the answer resides on process root
18
19
         IF (myrank .EQ. root) THEN
20
              ! read ranks out
21
             DO I= 1, 30
22
                  aout(i) = out(1,i)
23
                  ind(i) = out(2,i) ! rank is coerced back to an integer
^{24}
             END DO
         END IF
26
     Example 5.19 Each process has a non-empty array of values. Find the minimum global
27
     value, the rank of the process that holds it and its index on this process.
28
29
     #define LEN
                     1000
30
31
     float val[LEN]; /* local array of values */
32
                             /* local number of values */
     int count;
     int myrank, minrank, minindex;
34
     float minval;
35
36
     struct {
37
         float value;
38
         int
                index;
39
     } in, out;
40
41
         /* local minloc */
     in.value = val[0];
43
     in.index = 0;
44
     for (i=1; i < count; i++)
45
         if (in.value > val[i]) {
46
              in.value = val[i];
47
              in.index = i;
```

```
/* global minloc */
MPI_Comm_rank(comm, &myrank);
in.index = myrank*LEN + in.index;
MPI_Reduce( &in, &out, 1, MPI_FLOAT_INT, MPI_MINLOC, root, comm );
    /* At this point, the answer resides on process root
    */
if (myrank == root) {
    /* read answer out
    */
    minval = out.value;
    minrank = out.index / LEN;
    minindex = out.index % LEN;
}
```

Rationale. The definition of MPI\_MINLOC and MPI\_MAXLOC given here has the advantage that it does not require any special-case handling of these two operations: they are handled like any other reduce operation. A programmer can provide his or her own definition of MPI\_MAXLOC and MPI\_MINLOC, if so desired. The disadvantage is that values and indices have to be first interleaved, and that indices and values have to be coerced to the same type, in Fortran. (End of rationale.)

# 5.9.5 User-Defined Reduction Operations

```
MPI_OP_CREATE(function, commute, op)
  IN
           function
                                      user defined function (function)
  IN
                                      true if commutative; false otherwise.
           commute
  OUT
                                      operation (handle)
           op
int MPI_Op_create(MPI_User_function *function, int commute, MPI_Op *op)
MPI_OP_CREATE( FUNCTION, COMMUTE, OP, IERROR)
    EXTERNAL FUNCTION
    LOGICAL COMMUTE
    INTEGER OP, IERROR
{void MPI::Op::Init(MPI::User_function* function, bool commute) (binding
              deprecated, see Section 15.2) }
```

MPI\_OP\_CREATE binds a user-defined reduction operation to an op handle that can subsequently be used in MPI\_REDUCE, MPI\_ALLREDUCE, MPI\_REDUCE\_SCATTER, MPI\_SCAN, and MPI\_EXSCAN. The user-defined operation is assumed to be associative. If commute = true, then the operation should be both commutative and associative. If commute = false, then the order of operands is fixed and is defined to be in ascending, process rank order, beginning with process zero. The order of evaluation can be changed,

talking advantage of the associativity of the operation. If **commute** = **true** then the order of evaluation can be changed, taking advantage of commutativity and associativity.

The argument function is the user-defined function, which must have the following four arguments: invec, inoutvec, len and datatype.

The ISO C prototype for the function is the following.

The Fortran declaration of the user-defined function appears below.

SUBROUTINE USER\_FUNCTION(INVEC, INOUTVEC, LEN, TYPE)

```
<type> INVEC(LEN), INOUTVEC(LEN)
INTEGER LEN, TYPE
```

The C++ declaration of the user-defined function appears below.

```
{typedef void MPI::User_function(const void* invec, void *inoutvec, int
len, const Datatype& datatype); (binding deprecated, see
Section 15.2) }
```

The datatype argument is a handle to the data type that was passed into the call to MPI\_REDUCE. The user reduce function should be written such that the following holds: Let u[0], ... , u[len-1] be the len elements in the communication buffer described by the arguments invec, len and datatype when the function is invoked; let v[0], ... , v[len-1] be len elements in the communication buffer described by the arguments inoutvec, len and datatype when the function is invoked; let w[0], ... , w[len-1] be len elements in the communication buffer described by the arguments inoutvec, len and datatype when the function returns; then w[i] = u[i] \circ v[i], for i=0 , ... , len-1, where  $\circ$  is the reduce operation that the function computes.

Informally, we can think of invec and inoutvec as arrays of len elements that function is combining. The result of the reduction over-writes values in inoutvec, hence the name. Each invocation of the function results in the pointwise evaluation of the reduce operator on len elements: i.e., the function returns in inoutvec[i] the value invec[i]  $\circ$  inoutvec[i], for  $i = 0, \ldots, count - 1$ , where  $\circ$  is the combining operation computed by the function.

Rationale. The len argument allows MPI\_REDUCE to avoid calling the function for each element in the input buffer. Rather, the system can choose to apply the function to chunks of input. In C, it is passed in as a reference for reasons of compatibility with Fortran.

By internally comparing the value of the datatype argument to known, global handles, it is possible to overload the use of a single user-defined function for several, different data types. (*End of rationale.*)

General datatypes may be passed to the user function. However, use of datatypes that are not contiguous is likely to lead to inefficiencies.

No MPI communication function may be called inside the user function. MPI\_ABORT may be called inside the function in case of an error.

Advice to users. Suppose one defines a library of user-defined reduce functions that are overloaded: the datatype argument is used to select the right execution path at each invocation, according to the types of the operands. The user-defined reduce function

5 6

7

10

11

12

13

14

15 16

17

18

19

20

21

22

23

24

26

27

28

29

30

31

33

34

35

36 37

38

42

43

44

45 46

47

cannot "decode" the datatype argument that it is passed, and cannot identify, by itself, the correspondence between the datatype handles and the datatype they represent. This correspondence was established when the datatypes were created. Before the library is used, a library initialization preamble must be executed. This preamble code will define the datatypes that are used by the library, and store handles to these datatypes in global, static variables that are shared by the user code and the library code.

The Fortran version of MPI\_REDUCE will invoke a user-defined reduce function using the Fortran calling conventions and will pass a Fortran-type datatype argument; the C version will use C calling convention and the C representation of a datatype handle. Users who plan to mix languages should define their reduction functions accordingly. (End of advice to users.)

Advice to implementors. We outline below a naive and inefficient implementation of MPI\_REDUCE not supporting the "in place" option.

```
MPI_Comm_size(comm, &groupsize);
MPI_Comm_rank(comm, &rank);
if (rank > 0) {
    MPI_Recv(tempbuf, count, datatype, rank-1,...);
    User_reduce(tempbuf, sendbuf, count, datatype);
}
if (rank < groupsize-1) {</pre>
    MPI_Send(sendbuf, count, datatype, rank+1, ...);
}
/* answer now resides in process groupsize-1 ... now send to root
 */
if (rank == root) {
    MPI_Irecv(recvbuf, count, datatype, groupsize-1,..., &req);
}
if (rank == groupsize-1) {
    MPI_Send(sendbuf, count, datatype, root, ...);
}
if (rank == root) {
    MPI_Wait(&req, &status);
}
```

The reduction computation proceeds, sequentially, from process <code>groupsize-1</code>. This order is chosen so as to respect the order of a possibly non-commutative operator defined by the function <code>User\_reduce()</code>. A more efficient implementation is achieved by taking advantage of associativity and using a logarithmic tree reduction. Commutativity can be used to advantage, for those cases in which the <code>commute</code> argument to <code>MPI\_OP\_CREATE</code> is true. Also, the amount of temporary buffer required can be reduced, and communication can be pipelined with computation, by transferring and reducing the elements in chunks of size <code>len <count</code>.

The predefined reduce operations can be implemented as a library of user-defined operations. However, better performance might be achieved if MPI\_REDUCE handles these functions as a special case. (*End of advice to implementors.*)

```
1
     MPI_OP_FREE( op)
2
       INOUT
                                             operation (handle)
                 op
3
4
     int MPI_op_free( MPI_Op *op)
5
6
     MPI_OP_FREE( OP, IERROR)
7
          INTEGER OP, IERROR
8
     {void MPI::Op::Free() (binding deprecated, see Section 15.2) }
9
10
          Marks a user-defined reduction operation for deallocation and sets op to MPI_OP_NULL.
11
12
     Example of User-defined Reduce
13
     It is time for an example of user-defined reduction. The example in this section uses an
14
     intracommunicator.
15
16
     Example 5.20 Compute the product of an array of complex numbers, in C.
17
18
     typedef struct {
19
          double real, imag;
20
     } Complex;
21
22
     /* the user-defined function
23
      */
^{24}
     void myProd( Complex *in, Complex *inout, int *len, MPI_Datatype *dptr )
26
          int i;
27
          Complex c;
28
29
          for (i=0; i< *len; ++i) {
30
              c.real = inout->real*in->real -
31
                           inout->imag*in->imag;
              c.imag = inout->real*in->imag +
33
                           inout->imag*in->real;
34
              *inout = c;
35
              in++; inout++;
36
          }
37
     }
38
39
     /* and, to call it...
40
      */
41
     . . .
42
43
          /* each process has an array of 100 Complexes
44
           */
45
          Complex a[100], answer[100];
46
          MPI_Op myOp;
47
          MPI_Datatype ctype;
```

```
/* explain to MPI how type Complex is defined
    */
MPI_Type_contiguous( 2, MPI_DOUBLE, &ctype );
MPI_Type_commit( &ctype );
/* create the complex-product user-op
    */
MPI_Op_create( myProd, 1, &myOp );

MPI_Reduce( a, answer, 100, ctype, myOp, root, comm );

/* At this point, the answer, which consists of 100 Complexes,
    * resides on process root
    */
```

#### 5.9.6 All-Reduce

MPI includes a variant of the reduce operations where the result is returned to all processes in a group. MPI requires that all processes from the same group participating in these operations receive identical results.

# MPI\_ALLREDUCE( sendbuf, recvbuf, count, datatype, op, comm)

IN	sendbuf	starting address of send buffer (choice)
OUT	recvbuf	starting address of receive buffer (choice)
IN	count	number of elements in send buffer (non-negative integer) $$
IN	datatype	data type of elements of send buffer (handle)
IN	ор	operation (handle)
IN	comm	communicator (handle)

If comm is an intracommunicator, MPI\_ALLREDUCE behaves the same as MPI\_REDUCE except that the result appears in the receive buffer of all the group members.

Advice to implementors. The all-reduce operations can be implemented as a reduce, followed by a broadcast. However, a direct implementation can lead to better performance. (End of advice to implementors.)

The "in place" option for intracommunicators is specified by passing the value MPI\_IN\_PLACE to the argument sendbuf at all processes. In this case, the input data is taken at each process from the receive buffer, where it will be replaced by the output data.

If comm is an intercommunicator, then the result of the reduction of the data provided by processes in group A is stored at each process in group B, and vice versa. Both groups should provide count and datatype arguments that specify the same type signature.

The following example uses an intracommunicator.

**Example 5.21** A routine that computes the product of a vector and an array that are distributed across a group of processes and returns the answer at all nodes (see also Example 5.16).

```
SUBROUTINE PAR_BLAS2(m, n, a, b, c, comm)
13
     REAL a(m), b(m,n)
                            ! local slice of array
14
     REAL c(n)
                            ! result
15
     REAL sum(n)
16
     INTEGER n, comm, i, j, ierr
17
18
     ! local sum
19
     DO j=1, n
20
       sum(j) = 0.0
21
       DO i = 1, m
22
         sum(j) = sum(j) + a(i)*b(i,j)
23
       END DO
24
     END DO
25
26
     ! global sum
27
     CALL MPI_ALLREDUCE(sum, c, n, MPI_REAL, MPI_SUM, comm, ierr)
28
29
     ! return result at all nodes
30
     RETURN
31
```

#### 5.9.7 Process-local reduction

The functions in this section are of importance to library implementors who may want to implement special reduction patterns that are otherwise not easily covered by the standard MPI operations.

The following function applies a reduction operator to local arguments.

10 11

12

13 14

15

16

18

19

20 21

22

23

24

25

26

27 28 29

30

31

33 34

35

36

37

38 39

41 42

43

44

45 46

47 48

```
MPI_REDUCE_LOCAL( inbuf, inoutbuf, count, datatype, op)
 IN
           inbuf
                                       input buffer (choice)
 INOUT
           inoutbuf
                                       combined input and output buffer (choice)
                                       number of elements in inbuf and inoutbuf buffers (non-
 IN
           count
                                       negative integer)
 IN
           datatype
                                       data type of elements of inbuf and inoutbuf buffers
                                       (handle)
 IN
                                       operation (handle)
           op
int MPI_Reduce_local(void* inbuf, void* inoutbuf, int count,
               MPI_Datatype datatype, MPI_Op op)
MPI_REDUCE_LOCAL(INBUF, INOUBUF, COUNT, DATATYPE, OP, IERROR)
    <type> INBUF(*), INOUTBUF(*)
    INTEGER COUNT, DATATYPE, OP, IERROR
{void MPI::Op::Reduce_local(const void* inbuf, void* inoutbuf, int count,
               const MPI::Datatype& datatype) const (binding deprecated, see
               Section 15.2) }
```

The function applies the operation given by op element-wise to the elements of inbuf and inoutbuf with the result stored element-wise in inoutbuf, as explained for user-defined operations in Section 5.9.5. Both inbuf and inoutbuf (input as well as result) have the same number of elements given by count and the same datatype given by datatype. The MPI\_IN\_PLACE option is not allowed.

Reduction operations can be queried for their commutativity.

```
MPI_OP_COMMUTATIVE( op, commute)
```

{bool MPI::Op::Is\_commutative() const (binding deprecated, see Section 15.2)}

#### 5.10 Reduce-Scatter

MPI includes variants of the reduce operations where the result is scattered to all processes in a group on return. One variant scatters equal-sized blocks to all processes, while another variant scatters blocks that may vary in size for each process.

# 5.10.1 MPI\_REDUCE\_SCATTER\_BLOCK

```
MPI_REDUCE_SCATTER_BLOCK( sendbuf, recvbuf, recvcount, datatype, op, comm)
```

```
IN
           sendbuf
                                           starting address of send buffer (choice)
OUT
           recvbuf
                                           starting address of receive buffer (choice)
IN
           recvcount
                                           element count per block (non-negative integer)
IN
                                           data type of elements of send and receive buffers (han-
           datatype
IN
                                           operation (handle)
           op
IN
                                           communicator (handle)
           comm
```

```
<type> SENDBUF(*), RECVBUF(*)
INTEGER RECVCOUNT, DATATYPE, OP, COMM, IERROR
```

If comm is an intracommunicator, MPI\_REDUCE\_SCATTER\_BLOCK first performs a global, element-wise reduction on vectors of  $count = n^*recvcount$  elements in the send buffers defined by sendbuf, count and datatype, using the operation op, where n is the number of processes in the group of comm. The routine is called by all group members using the same arguments for recvcount, datatype, op and comm. The resulting vector is treated as n consecutive blocks of recvcount elements that are scattered to the processes of the group. The i-th block is sent to process i and stored in the receive buffer defined by recvbuf, recvcount, and datatype.

Advice to implementors. The MPI\_REDUCE\_SCATTER\_BLOCK routine is functionally equivalent to: an MPI\_REDUCE collective operation with count equal to recvcount\*n, followed by an MPI\_SCATTER with sendcount equal to recvcount. However, a direct implementation may run faster. (End of advice to implementors.)

The "in place" option for intracommunictors is specified by passing MPI\_IN\_PLACE in the sendbuf argument on *all* processes. In this case, the input data is taken from the receive buffer.

If comm is an intercommunicator, then the result of the reduction of the data provided by processes in one group (group A) is scattered among processes in the other group (group B) and vice versa. Within each group, all processes provide the same value for the recvcount argument, and provide input vectors of count = n\*recvcount elements stored in the send buffers, where n is the size of the group. The number of elements count must be the same for the two groups. The resulting vector from the other group is scattered in blocks of count recvcount elements among the processes in the group.

Rationale. The last restriction is needed so that the length of the send buffer of one group can be determined by the local recvcount argument of the other group. Otherwise, a communication is needed to figure out how many elements are reduced. (End of rationale.)

#### 5.10.2 MPI\_REDUCE\_SCATTER

MPI\_REDUCE\_SCATTER extends the functionality of MPI\_REDUCE\_SCATTER\_BLOCK such that the scattered blocks can vary in size. Block sizes are determined by the recvcounts array, such that the i-th block contains recvcounts[i] elements.

# MPI\_REDUCE\_SCATTER( sendbuf, recvbuf, recvcounts, datatype, op, comm)

IN	sendbuf	starting address of send buffer (choice)
OUT	recvbuf	starting address of receive buffer (choice)
IN	recvcounts	non-negative integer array (of length group size) specifying the number of elements of the result distributed to each process.
IN	datatype	data type of elements of send and receive buffers (handle) $% \left( \frac{1}{2}\right) =\frac{1}{2}\left( \frac{1}{2$
IN	ор	operation (handle)
IN	comm	communicator (handle)

```
<type> SENDBUF(*), RECVBUF(*)
INTEGER RECVCOUNTS(*), DATATYPE, OP, COMM, IERROR
```

If comm is an intracommunicator, MPI\_REDUCE\_SCATTER first performs a global, element-wise reduction on vectors of count =  $\sum_{i=0}^{n-1} \text{recvcounts}[i]$  elements in the send buffers defined by sendbuf, count and datatype, using the operation op, where n is the number of processes in the group of comm. The routine is called by all group members using the same arguments for recvcounts, datatype, op and comm. The resulting vector is treated as n consecutive blocks where the number of elements of the i-th block is recvcounts[i]. The blocks are scattered to the processes of the group. The i-th block is sent to process i and stored in the receive buffer defined by recvbuf, recvcounts[i] and datatype.

Advice to implementors. The MPI\_REDUCE\_SCATTER routine is functionally equivalent to: an MPI\_REDUCE collective operation with count equal to the sum of recvcounts[i] followed by MPI\_SCATTERV with sendcounts equal to recvcounts. However, a direct implementation may run faster. (End of advice to implementors.)

The "in place" option for intracommunicators is specified by passing MPI\_IN\_PLACE in the sendbuf argument. In this case, the input data is taken from the receive buffer. It is not required to specify the "in place" option on all processes, since the processes for which recvcounts[i]==0 may not have allocated a receive buffer.

If comm is an intercommunicator, then the result of the reduction of the data provided by processes in one group (group A) is scattered among processes in the other group (group B), and vice versa. Within each group, all processes provide the same recvcounts argument, and provide input vectors of count =  $\sum_{i=0}^{n-1} \text{recvcounts}[i]$  elements stored in the send buffers, where n is the size of the group. The resulting vector from the other group is scattered in blocks of recvcounts[i] elements among the processes in the group. The number of elements count must be the same for the two groups.

Rationale. The last restriction is needed so that the length of the send buffer can be determined by the sum of the local recvcounts entries. Otherwise, a communication is needed to figure out how many elements are reduced. (*End of rationale*.)

# 5.11 Scan

#### 5.11.1 Inclusive Scan

```
MPI_SCAN( sendbuf, recvbuf, count, datatype, op, comm )
```

```
IN
          sendbuf
                                           starting address of send buffer (choice)
OUT
           recvbuf
                                           starting address of receive buffer (choice)
IN
          count
                                           number of elements in input buffer (non-negative in-
                                           teger)
IN
                                           data type of elements of input buffer (handle)
          datatype
IN
                                           operation (handle)
           op
IN
           comm
                                           communicator (handle)
```

If comm is an intracommunicator, MPI\_SCAN is used to perform a prefix reduction on data distributed across the group. The operation returns, in the receive buffer of the process with rank i, the reduction of the values in the send buffers of processes with ranks 0,...,i (inclusive). The type of operations supported, their semantics, and the constraints on send and receive buffers are as for MPI\_REDUCE.

5.11. SCAN 181

The "in place" option for intracommunicators is specified by passing MPI\_IN\_PLACE in the sendbuf argument. In this case, the input data is taken from the receive buffer, and replaced by the output data.

This operation is invalid for intercommunicators.

#### 5.11.2 Exclusive Scan

#### MPI\_EXSCAN(sendbuf, recvbuf, count, datatype, op, comm)

```
IN
           sendbuf
                                           starting address of send buffer (choice)
OUT
           recvbuf
                                           starting address of receive buffer (choice)
                                           number of elements in input buffer (non-negative in-
IN
           count
                                           teger)
IN
           datatype
                                           data type of elements of input buffer (handle)
IN
                                           operation (handle)
           op
IN
           comm
                                           intracommunicator (handle)
```

11

12 13

14

15

16 17

18

19 20

21

22 23

24

26

27

28

29 30

31

32

33

34

35

36

37

38

39

40

41 42

43 44

45

46

47

48

```
MPI_EXSCAN(SENDBUF, RECVBUF, COUNT, DATATYPE, OP, COMM, IERROR)
<type> SENDBUF(*), RECVBUF(*)
INTEGER COUNT, DATATYPE, OP, COMM, IERROR
```

If comm is an intracommunicator, MPI\_EXSCAN is used to perform a prefix reduction on data distributed across the group. The value in recvbuf on the process with rank 0 is undefined, and recvbuf is not significant on process 0. The value in recvbuf on the process with rank 1 is defined as the value in sendbuf on the process with rank 0. For processes with rank i > 1, the operation returns, in the receive buffer of the process with rank i, the reduction of the values in the send buffers of processes with ranks  $0, \ldots, i-1$  (inclusive). The type of operations supported, their semantics, and the constraints on send and receive buffers, are as for MPI\_REDUCE.

The "in place" option for intracommunicators is specified by passing MPI\_IN\_PLACE in the sendbuf argument. In this case, the input data is taken from the receive buffer, and replaced by the output data. The receive buffer on rank 0 is not changed by this operation.

This operation is invalid for intercommunicators.

Rationale. The exclusive scan is more general than the inclusive scan. Any inclusive scan operation can be achieved by using the exclusive scan and then locally combining the local contribution. Note that for non-invertable operations such as MPI\_MAX, the exclusive scan cannot be computed with the inclusive scan. (*End of rationale*.)

#### 5.11.3 Example using MPI\_SCAN

The example in this section uses an intracommunicator.

**Example 5.22** This example uses a user-defined operation to produce a *segmented scan*. A segmented scan takes, as input, a set of values and a set of logicals, and the logicals delineate the various segments of the scan. For example:

The operator that produces this effect is,

$$\left(\begin{array}{c} u\\i\end{array}\right)\circ\left(\begin{array}{c} v\\j\end{array}\right)=\left(\begin{array}{c} w\\j\end{array}\right),$$

where,

$$w = \left\{ \begin{array}{ll} u + v & \text{if } i = j \\ v & \text{if } i \neq j \end{array} \right..$$

Note that this is a non-commutative operator. C code that implements it is given below.

```
22
     typedef struct {
23
          double val;
24
          int log;
25
     } SegScanPair;
26
27
     /* the user-defined function
28
      */
29
     void segScan( SegScanPair *in, SegScanPair *inout, int *len,
30
                                                           MPI_Datatype *dptr )
31
     {
32
          int i;
33
          SegScanPair c;
34
35
          for (i=0; i< *len; ++i) {
36
              if ( in->log == inout->log )
37
                   c.val = in->val + inout->val;
38
              else
39
                   c.val = inout->val;
              c.log = inout->log;
41
              *inout = c;
42
              in++; inout++;
43
          }
44
     }
45
```

Note that the inout argument to the user-defined function corresponds to the right-hand operand of the operator. When using this operator, we must be careful to specify that it is non-commutative, as in the following.

12

13 14

15

16

18

19 20 21

22 23

24

26

27

28 29

30 31

33

34

35

36

37

38

42

43

44

45 46

47

```
int i, base;
SegScanPair a, answer;
qO_I9M
             myOp;
MPI_Datatype type[2] = {MPI_DOUBLE, MPI_INT};
MPI_Aint
             disp[2];
             blocklen[2] = { 1, 1};
int
MPI_Datatype sspair;
/* explain to MPI how type SegScanPair is defined
 */
MPI_Get_address( a, disp);
MPI_Get_address( a.log, disp+1);
base = disp[0];
for (i=0; i<2; ++i) disp[i] -= base;
MPI_Type_create_struct( 2, blocklen, disp, type, &sspair );
MPI_Type_commit( &sspair );
/* create the segmented-scan user-op
 */
MPI_Op_create( segScan, 0, &myOp );
MPI_Scan( &a, &answer, 1, sspair, myOp, comm );
```

# 5.12 Correctness

A correct, portable program must invoke collective communications so that deadlock will not occur, whether collective communications are synchronizing or not. The following examples illustrate dangerous use of collective routines on intracommunicators.

#### **Example 5.23** The following is erroneous.

```
switch(rank) {
   case 0:
        MPI_Bcast(buf1, count, type, 0, comm);
        MPI_Bcast(buf2, count, type, 1, comm);
        break;
   case 1:
        MPI_Bcast(buf2, count, type, 1, comm);
        MPI_Bcast(buf1, count, type, 0, comm);
        break;
}
```

We assume that the group of comm is  $\{0,1\}$ . Two processes execute two broadcast operations in reverse order. If the operation is synchronizing then a deadlock will occur.

Collective operations must be executed in the same order at all members of the communication group.

#### **Example 5.24** The following is erroneous.

```
1
     switch(rank) {
2
         case 0:
3
             MPI_Bcast(buf1, count, type, 0, comm0);
4
             MPI_Bcast(buf2, count, type, 2, comm2);
5
             break:
6
         case 1:
             MPI_Bcast(buf1, count, type, 1, comm1);
             MPI_Bcast(buf2, count, type, 0, comm0);
9
             break;
10
         case 2:
11
             MPI_Bcast(buf1, count, type, 2, comm2);
12
             MPI_Bcast(buf2, count, type, 1, comm1);
13
             break;
14
     }
```

Assume that the group of comm0 is  $\{0,1\}$ , of comm1 is  $\{1,2\}$  and of comm2 is  $\{2,0\}$ . If the broadcast is a synchronizing operation, then there is a cyclic dependency: the broadcast in comm2 completes only after the broadcast in comm0; the broadcast in comm0 completes only after the broadcast in comm1; and the broadcast in comm1 completes only after the broadcast in comm2. Thus, the code will deadlock.

Collective operations must be executed in an order so that no cyclic dependences occur.

#### **Example 5.25** The following is erroneous.

```
switch(rank) {
   case 0:
        MPI_Bcast(buf1, count, type, 0, comm);
        MPI_Send(buf2, count, type, 1, tag, comm);
        break;
   case 1:
        MPI_Recv(buf2, count, type, 0, tag, comm, status);
        MPI_Bcast(buf1, count, type, 0, comm);
        break;
}
```

Process zero executes a broadcast, followed by a blocking send operation. Process one first executes a blocking receive that matches the send, followed by broadcast call that matches the broadcast of process zero. This program may deadlock. The broadcast call on process zero may block until process one executes the matching broadcast call, so that the send is not executed. Process one will definitely block on the receive and so, in this case, never executes the broadcast.

The relative order of execution of collective operations and point-to-point operations should be such, so that even if the collective operations and the point-to-point operations are synchronizing, no deadlock will occur.

#### **Example 5.26** An unsafe, non-deterministic program.

```
switch(rank) {
    case 0:
```

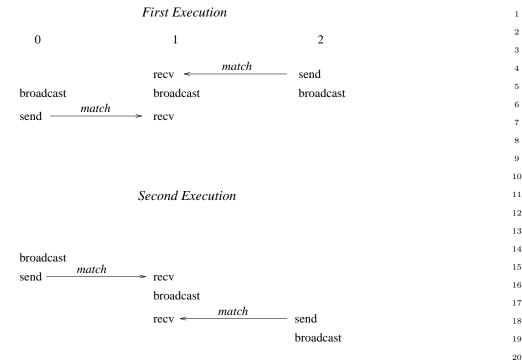


Figure 5.12: A race condition causes non-deterministic matching of sends and receives. One cannot rely on synchronization from a broadcast to make the program deterministic.

```
MPI_Bcast(buf1, count, type, 0, comm);
    MPI_Send(buf2, count, type, 1, tag, comm);
    break;
case 1:
    MPI_Recv(buf2, count, type, MPI_ANY_SOURCE, tag, comm, status);
    MPI_Bcast(buf1, count, type, 0, comm);
    MPI_Recv(buf2, count, type, MPI_ANY_SOURCE, tag, comm, status);
    break;
case 2:
    MPI_Send(buf2, count, type, 1, tag, comm);
    MPI_Bcast(buf1, count, type, 0, comm);
    break;
}
```

All three processes participate in a broadcast. Process 0 sends a message to process 1 after the broadcast, and process 2 sends a message to process 1 before the broadcast. Process 1 receives before and after the broadcast, with a wildcard source argument.

Two possible executions of this program, with different matchings of sends and receives, are illustrated in Figure 5.12. Note that the second execution has the peculiar effect that a send executed after the broadcast is received at another node before the broadcast. This example illustrates the fact that one should not rely on collective communication functions to have particular synchronization effects. A program that works correctly only when the first execution occurs (only when broadcast is synchronizing) is erroneous.

Finally, in multithreaded implementations, one can have more than one, concurrently executing, collective communication call at a process. In these situations, it is the user's re-

sponsibility to ensure that the same communicator is not used concurrently by two different collective communication calls at the same process.

Advice to implementors. Assume that broadcast is implemented using point-to-point MPI communication. Suppose the following two rules are followed.

1. All receives specify their source explicitly (no wildcards).

 2. Each process sends all messages that pertain to one collective call before sending any message that pertain to a subsequent collective call.

Then, messages belonging to successive broadcasts cannot be confused, as the order of point-to-point messages is preserved.

It is the implementor's responsibility to ensure that point-to-point messages are not confused with collective messages. One way to accomplish this is, whenever a communicator is created, to also create a "hidden communicator" for collective communication. One could achieve a similar effect more cheaply, for example, by using a hidden tag or context bit to indicate whether the communicator is used for point-to-point or collective communication. (*End of advice to implementors*.)

# Chapter 6

# Groups, Contexts, Communicators, and Caching

#### 6.1 Introduction

This chapter introduces MPI features that support the development of parallel libraries. Parallel libraries are needed to encapsulate the distracting complications inherent in parallel implementations of key algorithms. They help to ensure consistent correctness of such procedures, and provide a "higher level" of portability than MPI itself can provide. As such, libraries prevent each programmer from repeating the work of defining consistent data structures, data layouts, and methods that implement key algorithms (such as matrix operations). Since the best libraries come with several variations on parallel systems (different data layouts, different strategies depending on the size of the system or problem, or type of floating point), this too needs to be hidden from the user.

We refer the reader to [42] and [3] for further information on writing libraries in MPI, using the features described in this chapter.

#### 6.1.1 Features Needed to Support Libraries

The key features needed to support the creation of robust parallel libraries are as follows:

- Safe communication space, that guarantees that libraries can communicate as they need to, without conflicting with communication extraneous to the library,
- Group scope for collective operations, that allow libraries to avoid unnecessarily synchronizing uninvolved processes (potentially running unrelated code),
- Abstract process naming to allow libraries to describe their communication in terms suitable to their own data structures and algorithms,
- The ability to "adorn" a set of communicating processes with additional user-defined attributes, such as extra collective operations. This mechanism should provide a means for the user or library writer effectively to extend a message-passing notation.

In addition, a unified mechanism or object is needed for conveniently denoting communication context, the group of communicating processes, to house abstract process naming, and to store adornments.

# 6.1.2 MPI's Support for Libraries

The corresponding concepts that MPI provides, specifically to support robust libraries, are as follows:

- Contexts of communication,
- Groups of processes,
- Virtual topologies,
- Attribute caching,
- Communicators.

Communicators (see [19, 40, 45]) encapsulate all of these ideas in order to provide the appropriate scope for all communication operations in MPI. Communicators are divided into two kinds: intra-communicators for operations within a single group of processes and inter-communicators for operations between two groups of processes.

Caching. Communicators (see below) provide a "caching" mechanism that allows one to associate new attributes with communicators, on a par with MPI built-in features. This can be used by advanced users to adorn communicators further, and by MPI to implement some communicator functions. For example, the virtual-topology functions described in Chapter 7 are likely to be supported this way.

Groups. Groups define an ordered collection of processes, each with a rank, and it is this group that defines the low-level names for inter-process communication (ranks are used for sending and receiving). Thus, groups define a scope for process names in point-to-point communication. In addition, groups define the scope of collective operations. Groups may be manipulated separately from communicators in MPI, but only communicators can be used in communication operations.

Intra-communicators. The most commonly used means for message passing in MPI is via intra-communicators. Intra-communicators contain an instance of a group, contexts of communication for both point-to-point and collective communication, and the ability to include virtual topology and other attributes. These features work as follows:

- Contexts provide the ability to have separate safe "universes" of message-passing in MPI. A context is akin to an additional tag that differentiates messages. The system manages this differentiation process. The use of separate communication contexts by distinct libraries (or distinct library invocations) insulates communication internal to the library execution from external communication. This allows the invocation of the library even if there are pending communications on "other" communicators, and avoids the need to synchronize entry or exit into library code. Pending point-to-point communications are also guaranteed not to interfere with collective communications within a single communicator.
- Groups define the participants in the communication (see above) of a communicator.

- A **virtual topology** defines a special mapping of the ranks in a group to and from a topology. Special constructors for communicators are defined in Chapter 7 to provide this feature. Intra-communicators as described in this chapter do not have topologies.
- Attributes define the local information that the user or library has added to a communicator for later reference.

Advice to users. The practice in many communication libraries is that there is a unique, predefined communication universe that includes all processes available when the parallel program is initiated; the processes are assigned consecutive ranks. Participants in a point-to-point communication are identified by their rank; a collective communication (such as broadcast) always involves all processes. This practice can be followed in MPI by using the predefined communicator MPI\_COMM\_WORLD. Users who are satisfied with this practice can plug in MPI\_COMM\_WORLD wherever a communicator argument is required, and can consequently disregard the rest of this chapter. (End of advice to users.)

Inter-communicators. The discussion has dealt so far with intra-communication: communication within a group. MPI also supports inter-communication: communication between two non-overlapping groups. When an application is built by composing several parallel modules, it is convenient to allow one module to communicate with another using local ranks for addressing within the second module. This is especially convenient in a client-server computing paradigm, where either client or server are parallel. The support of inter-communication also provides a mechanism for the extension of MPI to a dynamic model where not all processes are preallocated at initialization time. In such a situation, it becomes necessary to support communication across "universes." Inter-communication is supported by objects called inter-communicators. These objects bind two groups together with communication contexts shared by both groups. For inter-communicators, these features work as follows:

- Contexts provide the ability to have a separate safe "universe" of message-passing between the two groups. A send in the local group is always a receive in the remote group, and vice versa. The system manages this differentiation process. The use of separate communication contexts by distinct libraries (or distinct library invocations) insulates communication internal to the library execution from external communication. This allows the invocation of the library even if there are pending communications on "other" communicators, and avoids the need to synchronize entry or exit into library code.
- A local and remote group specify the recipients and destinations for an inter-communicator.
- Virtual topology is undefined for an inter-communicator.
- As before, attributes cache defines the local information that the user or library has added to a communicator for later reference.

MPI provides mechanisms for creating and manipulating inter-communicators. They are used for point-to-point and collective communication in an related manner to intra-communicators. Users who do not need inter-communication in their applications can safely

ignore this extension. Users who require inter-communication between overlapping groups must layer this capability on top of MPI.

# 6.2 Basic Concepts

In this section, we turn to a more formal definition of the concepts introduced above.

# 6.2.1 Groups

A group is an ordered set of process identifiers (henceforth processes); processes are implementation-dependent objects. Each process in a group is associated with an integer rank. Ranks are contiguous and start from zero. Groups are represented by opaque group objects, and hence cannot be directly transferred from one process to another. A group is used within a communicator to describe the participants in a communication "universe" and to rank such participants (thus giving them unique names within that "universe" of communication).

There is a special pre-defined group: MPI\_GROUP\_EMPTY, which is a group with no members. The predefined constant MPI\_GROUP\_NULL is the value used for invalid group handles.

 Advice to users. MPI\_GROUP\_EMPTY, which is a valid handle to an empty group, should not be confused with MPI\_GROUP\_NULL, which in turn is an invalid handle. The former may be used as an argument to group operations; the latter, which is returned when a group is freed, is not a valid argument. (*End of advice to users*.)

Advice to implementors. A group may be represented by a virtual-to-real process-address-translation table. Each communicator object (see below) would have a pointer to such a table.

Simple implementations of MPI will enumerate groups, such as in a table. However, more advanced data structures make sense in order to improve scalability and memory usage with large numbers of processes. Such implementations are possible with MPI. (End of advice to implementors.)

#### 6.2.2 Contexts

interfere.

A **context** is a property of communicators (defined next) that allows partitioning of the communication space. A message sent in one context cannot be received in another context. Furthermore, where permitted, collective operations are independent of pending point-to-point operations. Contexts are not explicit MPI objects; they appear only as part of the realization of communicators (below).

Advice to implementors. Distinct communicators in the same process have distinct contexts. A context is essentially a system-managed tag (or tags) needed to make a communicator safe for point-to-point and MPI-defined collective communication. Safety means that collective and point-to-point communication within one communicator do not interfere, and that communication over distinct communicators don't

A possible implementation for a context is as a supplemental tag attached to messages on send and matched on receive. Each intra-communicator stores the value of its two tags (one for point-to-point and one for collective communication). Communicator-generating functions use a collective communication to agree on a new group-wide unique context.

Analogously, in inter-communication, two context tags are stored per communicator, one used by group A to send and group B to receive, and a second used by group B to send and for group A to receive.

Since contexts are not explicit objects, other implementations are also possible. (End of advice to implementors.)

#### 6.2.3 Intra-Communicators

Intra-communicators bring together the concepts of group and context. To support implementation-specific optimizations, and application topologies (defined in the next chapter, Chapter 7), communicators may also "cache" additional information (see Section 6.7). MPI communication operations reference communicators to determine the scope and the "communication universe" in which a point-to-point or collective operation is to operate.

Each communicator contains a group of valid participants; this group always includes the local process. The source and destination of a message is identified by process rank within that group.

For collective communication, the intra-communicator specifies the set of processes that participate in the collective operation (and their order, when significant). Thus, the communicator restricts the "spatial" scope of communication, and provides machine-independent process addressing through ranks.

Intra-communicators are represented by opaque **intra-communicator objects**, and hence cannot be directly transferred from one process to another.

#### 6.2.4 Predefined Intra-Communicators

An initial intra-communicator MPI\_COMM\_WORLD of all processes the local process can communicate with after initialization (itself included) is defined once MPI\_INIT or MPI\_INIT\_THREAD has been called. In addition, the communicator MPI\_COMM\_SELF is provided, which includes only the process itself.

The predefined constant  $\mathsf{MPI\_COMM\_NULL}$  is the value used for invalid communicator handles.

In a static-process-model implementation of MPI, all processes that participate in the computation are available after MPI is initialized. For this case, MPI\_COMM\_WORLD is a communicator of all processes available for the computation; this communicator has the same value in all processes. In an implementation of MPI where processes can dynamically join an MPI execution, it may be the case that a process starts an MPI computation without having access to all other processes. In such situations, MPI\_COMM\_WORLD is a communicator incorporating all processes with which the joining process can immediately communicate. Therefore, MPI\_COMM\_WORLD may simultaneously represent disjoint groups in different processes.

All MPI implementations are required to provide the MPI\_COMM\_WORLD communicator. It cannot be deallocated during the life of a process. The group corresponding to this communicator does not appear as a pre-defined constant, but it may be accessed using

MPI\_COMM\_GROUP (see below). MPI does not specify the correspondence between the process rank in MPI\_COMM\_WORLD and its (machine-dependent) absolute address. Neither does MPI specify the function of the host process, if any. Other implementation-dependent, predefined communicators may also be provided.

# 6.3 Group Management

This section describes the manipulation of process groups in MPI. These operations are local and their execution does not require interprocess communication.

6.

#### 6.3.1 Group Accessors

```
12
13
```

```
14
     MPI_GROUP_SIZE(group, size)
15
16
       IN
                                             group (handle)
                 group
17
       OUT
                 size
                                             number of processes in the group (integer)
18
19
     int MPI_Group_size(MPI_Group group, int *size)
20
21
     MPI_GROUP_SIZE(GROUP, SIZE, IERROR)
22
          INTEGER GROUP, SIZE, IERROR
23
     {int MPI::Group::Get_size() const (binding deprecated, see Section 15.2) }
24
25
26
     MPI_GROUP_RANK(group, rank)
27
28
       IN
                 group
                                             group (handle)
29
       OUT
                 rank
                                             rank of the calling process in group,
30
                                             MPI_UNDEFINED if the process is not a member (in-
31
                                             teger)
32
33
     int MPI_Group_rank(MPI_Group group, int *rank)
34
35
     MPI_GROUP_RANK(GROUP, RANK, IERROR)
36
          INTEGER GROUP, RANK, IERROR
37
     {int MPI::Group::Get_rank() const (binding deprecated, see Section 15.2) }
38
39
```

6

11

12 13

14

15

16

17 18

19

20

21

22

23

242526

27

28

29 30

31

33

34

35 36

37

38

39

40 41

42 43

44

45

46

47

# MPI\_GROUP\_TRANSLATE\_RANKS (group1, n, ranks1, group2, ranks2)

```
IN
                                          group1 (handle)
          group1
IN
                                         number of ranks in ranks1 and ranks2 arrays (integer)
          n
IN
          ranks1
                                         array of zero or more valid ranks in group1
          group2
                                         group2 (handle)
IN
OUT
          ranks2
                                         array of corresponding ranks in group2,
                                          MPI_UNDEFINED when no correspondence exists.
```

```
MPI_GROUP_TRANSLATE_RANKS(GROUP1, N, RANKS1, GROUP2, RANKS2, IERROR)
    INTEGER GROUP1, N, RANKS1(*), GROUP2, RANKS2(*), IERROR
```

```
{static void MPI::Group::Translate_ranks (const MPI::Group& group1, int n, const int ranks1[], const MPI::Group& group2, int ranks2[]) (binding deprecated, see Section 15.2) }
```

This function is important for determining the relative numbering of the same processes in two different groups. For instance, if one knows the ranks of certain processes in the group of MPI\_COMM\_WORLD, one might want to know their ranks in a subset of that group.

MPI\_PROC\_NULL is a valid rank for input to MPI\_GROUP\_TRANSLATE\_RANKS, which returns MPI\_PROC\_NULL as the translated rank.

## MPI\_GROUP\_COMPARE(group1, group2, result)

```
INgroup1first group (handle)INgroup2second group (handle)OUTresultresult (integer)
```

```
int MPI_Group_compare(MPI_Group group1, MPI_Group group2, int *result)
```

```
MPI_GROUP_COMPARE(GROUP1, GROUP2, RESULT, IERROR)
INTEGER GROUP1, GROUP2, RESULT, IERROR
```

```
{static int MPI::Group::Compare(const MPI::Group& group1, const MPI::Group& group2) (binding deprecated, see Section 15.2) }
```

MPI\_IDENT results if the group members and group order is exactly the same in both groups. This happens for instance if group1 and group2 are the same handle. MPI\_SIMILAR results if the group members are the same but the order is different. MPI\_UNEQUAL results otherwise.

### 6.3.2 Group Constructors

Group constructors are used to subset and superset existing groups. These constructors construct new groups from existing groups. These are local operations, and distinct groups may be defined on different processes; a process may also define a group that does not include itself. Consistent definitions are required when groups are used as arguments in

communicator-building functions. MPI does not provide a mechanism to build a group from scratch, but only from other, previously defined groups. The base group, upon which all other groups are defined, is the group associated with the initial communicator MPI\_COMM\_WORLD (accessible through the function MPI\_COMM\_GROUP).

4 5 6

7

8

9

1

2

3

Rationale. In what follows, there is no group duplication function analogous to MPI\_COMM\_DUP, defined later in this chapter. There is no need for a group duplicator. A group, once created, can have several references to it by making copies of the handle. The following constructors address the need for subsets and supersets of existing groups. (End of rationale.)

10 11 12

13

14

15

Advice to implementors. Each group constructor behaves as if it returned a new group object. When this new group is a copy of an existing group, then one can avoid creating such new objects, using a reference-count mechanism. (*End of advice to implementors.*)

16 17

45 46 47

```
18
     MPI_COMM_GROUP(comm, group)
19
       IN
                                            communicator (handle)
                 comm
20
21
       OUT
                                            group corresponding to comm (handle)
                 group
22
23
     int MPI_Comm_group(MPI_Comm comm, MPI_Group *group)
24
     MPI_COMM_GROUP(COMM, GROUP, IERROR)
25
          INTEGER COMM, GROUP, IERROR
26
27
     {MPI::Group MPI::Comm::Get_group() const (binding deprecated, see Section 15.2)}
28
         MPI_COMM_GROUP returns in group a handle to the group of comm.
29
30
31
     MPI_GROUP_UNION(group1, group2, newgroup)
32
       IN
                group1
                                            first group (handle)
33
34
       IN
                 group2
                                            second group (handle)
35
       OUT
                 newgroup
                                            union group (handle)
36
37
     int MPI_Group_union(MPI_Group group1, MPI_Group group2,
38
                    MPI_Group *newgroup)
39
40
     MPI_GROUP_UNION(GROUP1, GROUP2, NEWGROUP, IERROR)
41
          INTEGER GROUP1, GROUP2, NEWGROUP, IERROR
42
     {static MPI::Group MPI::Group::Union(const MPI::Group& group1,
43
                    const MPI::Group& group2) (binding deprecated, see Section 15.2) }
44
```

11 12

13

14 15 16

17

18 19

24 25

26

41

42

```
MPI_GROUP_INTERSECTION(group1, group2, newgroup)
 IN
           group1
                                       first group (handle)
 IN
           group2
                                       second group (handle)
 OUT
           newgroup
                                       intersection group (handle)
int MPI_Group_intersection(MPI_Group group1, MPI_Group group2,
               MPI_Group *newgroup)
MPI_GROUP_INTERSECTION(GROUP1, GROUP2, NEWGROUP, IERROR)
    INTEGER GROUP1, GROUP2, NEWGROUP, IERROR
{static MPI::Group MPI::Group::Intersect(const MPI::Group& group1,
               const MPI::Group& group2) (binding deprecated, see Section 15.2) }
MPI_GROUP_DIFFERENCE(group1, group2, newgroup)
 IN
           group1
                                       first group (handle)
 IN
           group2
                                       second group (handle)
                                                                                         20
  OUT
           newgroup
                                       difference group (handle)
                                                                                         21
                                                                                         22
int MPI_Group_difference(MPI_Group group1, MPI_Group group2,
                                                                                         23
               MPI_Group *newgroup)
MPI_GROUP_DIFFERENCE(GROUP1, GROUP2, NEWGROUP, IERROR)
    INTEGER GROUP1, GROUP2, NEWGROUP, IERROR
                                                                                         27
{static MPI::Group MPI::Group::Difference(const MPI::Group& group1,
                                                                                         28
               const MPI::Group& group2) (binding deprecated, see Section 15.2) }
                                                                                         29
                                                                                         30
The set-like operations are defined as follows:
                                                                                         31
union All elements of the first group (group1), followed by all elements of second group
                                                                                         33
     (group2) not in first.
                                                                                         34
intersect all elements of the first group that are also in the second group, ordered as in
                                                                                         35
     first group.
                                                                                         36
                                                                                         37
difference all elements of the first group that are not in the second group, ordered as in
                                                                                         38
     the first group.
                                                                                         39
Note that for these operations the order of processes in the output group is determined
                                                                                         40
```

primarily by order in the first group (if possible) and then, if necessary, by order in the

second group. Neither union nor intersection are commutative, but both are associative.

The new group can be empty, that is, equal to MPI\_GROUP\_EMPTY.

2

3

4

5

7

9

19

20

21

22

23

24 25

26 27

28

29

30 31

32

33

34 35

36

37

38 39

40

41 42

43

44

45

46

47 48

```
MPI_GROUP_INCL(group, n, ranks, newgroup)
       IN
                                              group (handle)
                 group
       IN
                                              number of elements in array ranks (and size of
                 n
                                              newgroup) (integer)
6
       IN
                                              ranks of processes in group to appear in
                 ranks
                                              newgroup (array of integers)
       OUT
                                              new group derived from above, in the order defined by
                 newgroup
                                              ranks (handle)
10
11
     int MPI_Group_incl(MPI_Group group, int n, int *ranks, MPI_Group *newgroup)
12
13
     MPI_GROUP_INCL(GROUP, N, RANKS, NEWGROUP, IERROR)
14
          INTEGER GROUP, N, RANKS(*), NEWGROUP, IERROR
15
     {MPI::Group MPI::Group::Incl(int n, const int ranks[]) const (binding
16
                     deprecated, see Section 15.2) }
17
18
```

The function MPI\_GROUP\_INCL creates a group newgroup that consists of the n processes in group with ranks rank[0],..., rank[n-1]; the process with rank i in newgroup is the process with rank ranks[i] in group. Each of the n elements of ranks must be a valid rank in group and all elements must be distinct, or else the program is erroneous. If n = 0, then newgroup is MPI\_GROUP\_EMPTY. This function can, for instance, be used to reorder the elements of a group. See also MPI\_GROUP\_COMPARE.

## MPI\_GROUP\_EXCL(group, n, ranks, newgroup)

```
IN
          group
                                          group (handle)
IN
                                          number of elements in array ranks (integer)
          n
IN
           ranks
                                          array of integer ranks in group not to appear in
                                          newgroup
OUT
           newgroup
                                          new group derived from above, preserving the order
                                          defined by group (handle)
```

int MPI\_Group\_excl(MPI\_Group group, int n, int \*ranks, MPI\_Group \*newgroup)

```
MPI_GROUP_EXCL(GROUP, N, RANKS, NEWGROUP, IERROR)
    INTEGER GROUP, N, RANKS(*), NEWGROUP, IERROR
```

```
{MPI::Group MPI::Group::Excl(int n, const int ranks[]) const (binding
              deprecated, see Section 15.2) }
```

The function MPI\_GROUP\_EXCL creates a group of processes newgroup that is obtained by deleting from group those processes with ranks ranks[0],... ranks[n-1]. The ordering of processes in newgroup is identical to the ordering in group. Each of the n elements of ranks must be a valid rank in group and all elements must be distinct; otherwise, the program is erroneous. If n = 0, then newgroup is identical to group.

MPI_GROUP	RANGE	INCL	group.	n.	ranges.	newgroup	)
			(B. CGP)	,	· a · · g c c · ,	"CTT B. Cup	,

IN	group	group (handle)
IN	n	number of triplets in array ranges (integer)
IN	ranges	a one-dimensional array of integer triplets, of the form (first rank, last rank, stride) indicating ranks in group of processes to be included in newgroup
OUT	newgroup	new group derived from above, in the order defined by ranges (handle)

MPI\_GROUP\_RANGE\_INCL(GROUP, N, RANGES, NEWGROUP, IERROR)
 INTEGER GROUP, N, RANGES(3,\*), NEWGROUP, IERROR

If ranges consist of the triplets

$$(first_1, last_1, stride_1), ..., (first_n, last_n, stride_n)$$

then newgroup consists of the sequence of processes in group with ranks

$$\begin{aligned} &first_1, first_1 + stride_1, ..., first_1 + \left\lfloor \frac{last_1 - first_1}{stride_1} \right\rfloor stride_1, ... \\ &first_n, first_n + stride_n, ..., first_n + \left\lfloor \frac{last_n - first_n}{stride_n} \right\rfloor stride_n. \end{aligned}$$

Each computed rank must be a valid rank in group and all computed ranks must be distinct, or else the program is erroneous. Note that we may have  $first_i > last_i$ , and  $stride_i$  may be negative, but cannot be zero.

The functionality of this routine is specified to be equivalent to expanding the array of ranges to an array of the included ranks and passing the resulting array of ranks and other arguments to MPI\_GROUP\_INCL. A call to MPI\_GROUP\_INCL is equivalent to a call to MPI\_GROUP\_RANGE\_INCL with each rank i in ranks replaced by the triplet (i,i,1) in the argument ranges.

### MPI\_GROUP\_RANGE\_EXCL(group, n, ranges, newgroup)

IN	group	group (handle)
IN	n	number of elements in array ranges (integer)
IN	ranges	a one-dimensional array of integer triplets of the form (first rank, last rank, stride), indicating the ranks in group of processes to be excluded from the output group newgroup.
OUT	newgroup	new group derived from above, preserving the order in group (handle)

Each computed rank must be a valid rank in **group** and all computed ranks must be distinct, or else the program is erroneous.

The functionality of this routine is specified to be equivalent to expanding the array of ranges to an array of the excluded ranks and passing the resulting array of ranks and other arguments to MPI\_GROUP\_EXCL. A call to MPI\_GROUP\_EXCL is equivalent to a call to MPI\_GROUP\_RANGE\_EXCL with each rank i in ranks replaced by the triplet (i,i,1) in the argument ranges.

Advice to users. The range operations do not explicitly enumerate ranks, and therefore are more scalable if implemented efficiently. Hence, we recommend MPI programmers to use them whenever possible, as high-quality implementations will take advantage of this fact. (End of advice to users.)

Advice to implementors. The range operations should be implemented, if possible, without enumerating the group members, in order to obtain better scalability (time and space). (End of advice to implementors.)

# 6.3.3 Group Destructors

```
MPI_GROUP_FREE(group)
INOUT group group (handle)

int MPI_Group_free(MPI_Group *group)

MPI_GROUP_FREE(GROUP, IERROR)
    INTEGER GROUP, IERROR

{void MPI::Group::Free() (binding deprecated, see Section 15.2) }
```

This operation marks a group object for deallocation. The handle **group** is set to MPI\_GROUP\_NULL by the call. Any on-going operation using this group will complete normally.

Advice to implementors. One can keep a reference count that is incremented for each call to MPI\_COMM\_GROUP, MPI\_COMM\_CREATE and MPI\_COMM\_DUP, and decremented for each call to MPI\_GROUP\_FREE or MPI\_COMM\_FREE; the group object is ultimately deallocated when the reference count drops to zero. (End of advice to implementors.)

# 6.4 Communicator Management

This section describes the manipulation of communicators in MPI. Operations that access communicators are local and their execution does not require interprocess communication. Operations that create communicators are collective and may require interprocess communication.

Advice to implementors. High-quality implementations should amortize the overheads associated with the creation of communicators (for the same group, or subsets thereof) over several calls, by allocating multiple contexts with one collective communication. (End of advice to implementors.)

#### 6.4.1 Communicator Accessors

The following are all local operations.

int MPI\_Comm\_size(MPI\_Comm comm, int \*size)

```
MPI_COMM_SIZE(comm, size)
```

```
IN comm communicator (handle)

OUT size number of processes in the group of comm (integer)
```

Rationale. This function is equivalent to accessing the communicator's group with MPI\_COMM\_GROUP (see above), computing the size using MPI\_GROUP\_SIZE, and then freeing the temporary group via MPI\_GROUP\_FREE. However, this function is so commonly used, that this shortcut was introduced. (*End of rationale*.)

Advice to users. This function indicates the number of processes involved in a communicator. For MPI\_COMM\_WORLD, it indicates the total number of processes available (for this version of MPI, there is no standard way to change the number of processes once initialization has taken place).

This call is often used with the next call to determine the amount of concurrency available for a specific library or program. The following call, MPI\_COMM\_RANK indicates the rank of the process that calls it in the range from  $0\ldots$  size-1, where size is the return value of MPI\_COMM\_SIZE.(*End of advice to users.*)

### MPI\_COMM\_RANK(comm, rank)

IN	comm	communicator (handle)
OUT	rank	rank of the calling process in group of comm (integer)

Rationale. This function is equivalent to accessing the communicator's group with MPI\_COMM\_GROUP (see above), computing the rank using MPI\_GROUP\_RANK, and then freeing the temporary group via MPI\_GROUP\_FREE. However, this function is so commonly used, that this shortcut was introduced. (*End of rationale*.)

Advice to users. This function gives the rank of the process in the particular communicator's group. It is useful, as noted above, in conjunction with MPI\_COMM\_SIZE.

Many programs will be written with the master-slave model, where one process (such as the rank-zero process) will play a supervisory role, and the other processes will serve as compute nodes. In this framework, the two preceding calls are useful for determining the roles of the various processes of a communicator. (*End of advice to users.*)

# 

## MPI\_COMM\_COMPARE(comm1, comm2, result)

```
INcomm1first communicator (handle)INcomm2second communicator (handle)OUTresultresult (integer)
```

```
int MPI_Comm_compare(MPI_Comm comm1, MPI_Comm comm2, int *result)
```

MPI\_COMM\_COMPARE(COMM1, COMM2, RESULT, IERROR)
 INTEGER COMM1, COMM2, RESULT, IERROR

```
{static int MPI::Comm::Compare(const MPI::Comm& comm1, const MPI::Comm& comm2) (binding deprecated, see Section 15.2) }
```

MPI\_IDENT results if and only if comm1 and comm2 are handles for the same object (identical groups and same contexts). MPI\_CONGRUENT results if the underlying groups are identical in constituents and rank order; these communicators differ only by context. MPI\_SIMILAR results if the group members of both communicators are the same but the rank order differs. MPI\_UNEQUAL results otherwise.

### 6.4.2 Communicator Constructors

The following are collective functions that are invoked by all processes in the group or groups associated with comm.

Rationale. Note that there is a chicken-and-egg aspect to MPI in that a communicator is needed to create a new communicator. The base communicator for all MPI communicators is predefined outside of MPI, and is MPI\_COMM\_WORLD. This model was arrived at after considerable debate, and was chosen to increase "safety" of programs written in MPI. (End of rationale.)

3

4

5

6 7

9

10 11

12 13

14 15

16

18

19 20

21

22

23 24

26 27

28 29

30 31

32

33 34

35

36

37 38

39

41

42 43

44

45

46

47 48

The MPI interface provides four communicator construction routines that apply to both intracommunicators and intercommunicators. The construction routine MPI\_INTERCOMM\_CREATE (discussed later) applies only to intercommunicators.

An intracommunicator involves a single group while an intercommunicator involves two groups. Where the following discussions address intercommunicator semantics, the two groups in an intercommunicator are called the *left* and *right* groups. A process in an intercommunicator is a member of either the left or the right group. From the point of view of that process, the group that the process is a member of is called the *local* group; the other group (relative to that process) is the *remote* group. The left and right group labels give us a way to describe the two groups in an intercommunicator that is not relative to any particular process (as the local and remote groups are).

```
MPI_COMM_DUP(comm, newcomm)
 IN
                                     communicator (handle)
           comm
 OUT
           newcomm
                                     copy of comm (handle)
int MPI_Comm_dup(MPI_Comm comm, MPI_Comm *newcomm)
MPI_COMM_DUP(COMM, NEWCOMM, IERROR)
    INTEGER COMM, NEWCOMM, IERROR
{MPI::Intracomm MPI::Intracomm::Dup() const (binding deprecated, see Section 15.2)
{MPI::Intercomm MPI::Intercomm::Dup() const (binding deprecated, see Section 15.2)
{MPI::Cartcomm MPI::Cartcomm::Dup() const (binding deprecated, see Section 15.2) }
{MPI::Graphcomm MPI::Graphcomm::Dup() const (binding deprecated, see Section 15.2)
{MPI::Distgraphcomm MPI::Distgraphcomm::Dup() const (binding deprecated, see
              Section 15.2) }
{MPI::Comm& MPI::Comm::Clone() const = 0 (binding deprecated, see Section 15.2)}
{MPI::Intracomm& MPI::Intracomm::Clone() const (binding deprecated, see
              Section 15.2) }
{MPI::Intercomm& MPI::Intercomm::Clone() const (binding deprecated, see
              Section 15.2) }
{MPI::Cartcomm& MPI::Cartcomm::Clone() const (binding deprecated, see
              Section 15.2) }
{MPI::Graphcomm& MPI::Graphcomm::Clone() const (binding deprecated, see
              Section 15.2) }
{MPI::Distgraphcomm& MPI::Distgraphcomm::Clone() const (binding deprecated, see
              Section 15.2) }
```

9

10

1

2

3

4

5

6

11 12 13

14

15 16 17

18 19

20 21

22 23

24

25

26 27

28 29

OUT

30

31 32 33

34 35 36

38 39

37

MPI\_COMM\_DUP Duplicates the existing communicator comm with associated key values. For each key value, the respective copy callback function determines the attribute value associated with this key in the new communicator; one particular action that a copy callback may take is to delete the attribute from the new communicator. Returns in newcomm a new communicator with the same group or groups, any copied cached information, but a new context (see Section 6.7.1). Please see Section 16.1.7 on page 474 for further discussion about the C++ bindings for Dup() and Clone().

Advice to users. This operation is used to provide a parallel library call with a duplicate communication space that has the same properties as the original communicator. This includes any attributes (see below), and topologies (see Chapter 7). This call is valid even if there are pending point-to-point communications involving the communicator comm. A typical call might involve a MPI\_COMM\_DUP at the beginning of the parallel call, and an MPI\_COMM\_FREE of that duplicated communicator at the end of the call. Other models of communicator management are also possible.

This call applies to both intra- and inter-communicators. (End of advice to users.)

Advice to implementors. One need not actually copy the group information, but only add a new reference and increment the reference count. Copy on write can be used for the cached information. (End of advice to implementors.)

```
IN
                                       communicator (handle)
          comm
```

IN group Group, which is a subset of the group of comm (handle)

new communicator (handle)

int MPI\_Comm\_create(MPI\_Comm comm, MPI\_Group group, MPI\_Comm \*newcomm)

MPI\_COMM\_CREATE(COMM, GROUP, NEWCOMM, IERROR) INTEGER COMM, GROUP, NEWCOMM, IERROR

MPI\_COMM\_CREATE(comm, group, newcomm)

newcomm

{MPI::Intercomm MPI::Intercomm::Create(const MPI::Group& group) const (binding deprecated, see Section 15.2) }

{MPI::Intracomm MPI::Intracomm::Create(const MPI::Group& group) const (binding deprecated, see Section 15.2) }

If comm is an intracommunicator, this function returns a new communicator newcomm with communication group defined by the group argument. No cached information propagates from comm to newcomm. Each process must call with a group argument that is a subgroup of the group associated with comm; this could be MPI\_GROUP\_EMPTY. The processes may specify different values for the group argument. If a process calls with a non-empty group then all processes in that group must call the function with the same group as argument, that is the same processes in the same order. Otherwise the call is erroneous. This implies that the set of groups specified across the processes must be disjoint. If the calling process is a member of the group given as group argument, then newcomm is a communicator with

group as its associated group. In the case that a process calls with a group to which it does not belong, e.g., MPI\_GROUP\_EMPTY, then MPI\_COMM\_NULL is returned as newcomm. The function is collective and must be called by all processes in the group of comm.

Rationale. The interface supports the original mechanism from MPI-1.1, which required the same group in all processes of comm. It was extended in MPI-2.2 to allow the use of disjoint subgroups in order to allow implementations to eliminate unnecessary communication that MPI\_COMM\_SPLIT would incur when the user already knows the membership of the disjoint subgroups. (End of rationale.)

Rationale. The requirement that the entire group of comm participate in the call stems from the following considerations:

- It allows the implementation to layer MPI\_COMM\_CREATE on top of regular collective communications.
- It provides additional safety, in particular in the case where partially overlapping groups are used to create new communicators.
- It permits implementations sometimes to avoid communication related to context creation.

(End of rationale.)

Advice to users. MPI\_COMM\_CREATE provides a means to subset a group of processes for the purpose of separate MIMD computation, with separate communication space. newcomm, which emerges from MPI\_COMM\_CREATE can be used in subsequent calls to MPI\_COMM\_CREATE (or other communicator constructors) further to subdivide a computation into parallel sub-computations. A more general service is provided by MPI\_COMM\_SPLIT, below. (End of advice to users.)

Advice to implementors. When calling MPI\_COMM\_DUP, all processes call with the same group (the group associated with the communicator). When calling MPI\_COMM\_CREATE, the processes provide the same group or disjoint subgroups. For both calls, it is theoretically possible to agree on a group-wide unique context with no communication. However, local execution of these functions requires use of a larger context name space and reduces error checking. Implementations may strike various compromises between these conflicting goals, such as bulk allocation of multiple contexts in one collective operation.

Important: If new communicators are created without synchronizing the processes involved then the communication system should be able to cope with messages arriving in a context that has not yet been allocated at the receiving process. (*End of advice to implementors.*)

If comm is an intercommunicator, then the output communicator is also an intercommunicator where the local group consists only of those processes contained in group (see Figure 6.1). The group argument should only contain those processes in the local group of the input intercommunicator that are to be a part of newcomm. All processes in the same local group of comm must specify the same value for group, i.e., the same members in the same order. If either group does not specify at least one process in the local group of the intercommunicator, or if the calling process is not included in the group, MPI\_COMM\_NULL is returned.

Rationale. In the case where either the left or right group is empty, a null communithe side with the empty group must return MPI\_COMM\_NULL. (End of rationale.)

cator is returned instead of an intercommunicator with MPI\_GROUP\_EMPTY because

INTER-COMMUNICATOR CREATE

Before After

Figure 6.1: Intercommunicator create using MPI\_COMM\_CREATE extended to intercom-

**Example 6.1** The following example illustrates how the first node in the left side of an intercommunicator could be joined with all members on the right side of an intercommunicator to form a new intercommunicator.

municators. The input groups are those in the grey circle.

```
MPI_Comm inter_comm, new_inter_comm;
MPI_Group local_group, group;
int
          rank = 0; /* rank on left side to include in
                       new inter-comm */
/* Construct the original intercommunicator: "inter_comm" */
/* Construct the group of processes to be in new
   intercommunicator */
if (/* I'm on the left side of the intercommunicator */) {
  MPI_Comm_group ( inter_comm, &local_group );
  MPI_Group_incl ( local_group, 1, &rank, &group );
  MPI_Group_free ( &local_group );
}
```

11

12

13

14 15 16

17

18

19 20

21

22

23

24

26

27

28

29

30

31

32

33

34

35

36

37 38

39

40

41

42

43 44

45 46

47

```
else
          MPI_Comm_group ( inter_comm, &group );
        MPI_Comm_create ( inter_comm, group, &new_inter_comm );
        MPI_Group_free( &group );
MPI_COMM_SPLIT(comm, color, key, newcomm)
 IN
           comm
                                     communicator (handle)
 IN
           color
                                     control of subset assignment (integer)
 IN
           key
                                     control of rank assignment (integer)
 OUT
                                     new communicator (handle)
           newcomm
int MPI_Comm_split(MPI_Comm comm, int color, int key, MPI_Comm *newcomm)
MPI_COMM_SPLIT(COMM, COLOR, KEY, NEWCOMM, IERROR)
    INTEGER COMM, COLOR, KEY, NEWCOMM, IERROR
{MPI::Intercomm MPI::Intercomm::Split(int color, int key) const (binding
              deprecated, see Section 15.2) }
{MPI::Intracomm MPI::Intracomm::Split(int color, int key) const (binding
              deprecated, see Section 15.2) }
```

This function partitions the group associated with comm into disjoint subgroups, one for each value of color. Each subgroup contains all processes of the same color. Within each subgroup, the processes are ranked in the order defined by the value of the argument key, with ties broken according to their rank in the old group. A new communicator is created for each subgroup and returned in newcomm. A process may supply the color value MPI\_UNDEFINED, in which case newcomm returns MPI\_COMM\_NULL. This is a collective call, but each process is permitted to provide different values for color and key.

With an intracommunicator comm, a call to MPI\_COMM\_CREATE(comm, group, new-comm) is equivalent to a call to MPI\_COMM\_SPLIT(comm, color, key, newcomm), where processes that are members of their group argument provide color = number of the group (based on a unique numbering of all disjoint groups) and key = rank in group, and all processes that are not members of their group argument provide color = MPI\_UNDEFINED.

The value of color must be non-negative.

Advice to users. This is an extremely powerful mechanism for dividing a single communicating group of processes into k subgroups, with k chosen implicitly by the user (by the number of colors asserted over all the processes). Each resulting communicator will be non-overlapping. Such a division could be useful for defining a hierarchy of computations, such as for multigrid, or linear algebra. For intracommunicators, MPI\_COMM\_SPLIT provides similar capability as MPI\_COMM\_CREATE to split a communicating group into disjoint subgroups. MPI\_COMM\_SPLIT is useful when some processes do not have complete information of the other members in their group, but all processes know (the color of) the group to which they belong. In this

 case, the MPI implementation discovers the other group members via communication. MPI\_COMM\_CREATE is useful when all processes have complete information of the members of their group. In this case, MPI can avoid the extra communication required to discover group membership.

Multiple calls to MPI\_COMM\_SPLIT can be used to overcome the requirement that any call have no overlap of the resulting communicators (each process is of only one color per call). In this way, multiple overlapping communication structures can be created. Creative use of the color and key in such splitting operations is encouraged.

Note that, for a fixed color, the keys need not be unique. It is MPI\_COMM\_SPLIT's responsibility to sort processes in ascending order according to this key, and to break ties in a consistent way. If all the keys are specified in the same way, then all the processes in a given color will have the relative rank order as they did in their parent group.

Essentially, making the key value zero for all processes of a given color means that one doesn't really care about the rank-order of the processes in the new communicator. (*End of advice to users.*)

Rationale. color is restricted to be non-negative, so as not to confict with the value assigned to MPI\_UNDEFINED. (End of rationale.)

The result of MPI\_COMM\_SPLIT on an intercommunicator is that those processes on the left with the same color as those processes on the right combine to create a new intercommunicator. The key argument describes the relative rank of processes on each side of the intercommunicator (see Figure 6.2). For those colors that are specified only on one side of the intercommunicator, MPI\_COMM\_NULL is returned. MPI\_COMM\_NULL is also returned to those processes that specify MPI\_UNDEFINED as the color.

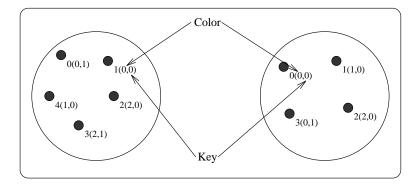
Advice to users. For intercommunicators, MPI\_COMM\_SPLIT is more general than MPI\_COMM\_CREATE. A single call to MPI\_COMM\_SPLIT can create a set of disjoint intercommunicators, while a call to MPI\_COMM\_CREATE creates only one. (End of advice to users.)

**Example 6.2** (Parallel client-server model). The following client code illustrates how clients on the left side of an intercommunicator could be assigned to a single server from a pool of servers on the right side of an intercommunicator.

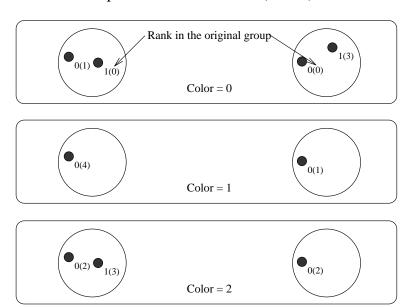
```
/* Client code */
MPI_Comm multiple_server_comm;
MPI_Comm single_server_comm;
int color, rank, num_servers;

/* Create intercommunicator with clients and servers:
    multiple_server_comm */
...

/* Find out the number of servers available */
MPI_Comm_remote_size ( multiple_server_comm, &num_servers );
```



# Input Intercommunicator (comm)



Disjoint output communicators (newcomm) (one per color)

Figure 6.2: Intercommunicator construction achieved by splitting an existing intercommunicator with  $\mathsf{MPI\_COMM\_SPLIT}$  extended to intercommunicators.

42

43 44

45

46

47

```
1
2
              /* Determine my color */
              MPI_Comm_rank ( multiple_server_comm, &rank );
              color = rank % num_servers;
5
6
              /* Split the intercommunicator */
7
              MPI_Comm_split ( multiple_server_comm, color, rank,
8
                                 &single_server_comm );
9
     The following is the corresponding server code:
10
11
              /* Server code */
12
              MPI_Comm multiple_client_comm;
13
              MPI_Comm
                         single_server_comm;
14
              int
                         rank;
15
16
              /* Create intercommunicator with clients and servers:
                 multiple_client_comm */
18
19
20
              /* Split the intercommunicator for a single server per group
21
                 of clients */
22
              MPI_Comm_rank ( multiple_client_comm, &rank );
23
              MPI_Comm_split ( multiple_client_comm, rank, 0,
24
                                 &single_server_comm );
25
26
     6.4.3 Communicator Destructors
27
28
29
     MPI_COMM_FREE(comm)
30
31
       INOUT
                comm
                                           communicator to be destroyed (handle)
32
33
     int MPI_Comm_free(MPI_Comm *comm)
34
     MPI_COMM_FREE(COMM, IERROR)
35
         INTEGER COMM, IERROR
36
37
     {void MPI::Comm::Free() (binding deprecated, see Section 15.2) }
38
         This collective operation marks the communication object for deallocation. The handle
39
```

This collective operation marks the communication object for deallocation. The handle is set to MPI\_COMM\_NULL. Any pending operations that use this communicator will complete normally; the object is actually deallocated only if there are no other active references to it. This call applies to intra- and inter-communicators. The delete callback functions for all cached attributes (see Section 6.7) are called in arbitrary order.

Advice to implementors. A reference-count mechanism may be used: the reference count is incremented by each call to MPI\_COMM\_DUP, and decremented by each call to MPI\_COMM\_FREE. The object is ultimately deallocated when the count reaches zero.

Though collective, it is anticipated that this operation will normally be implemented to be local, though a debugging version of an MPI library might choose to synchronize. (*End of advice to implementors.*)

# 6.5 Motivating Examples

# 6.5.1 Current Practice #1

```
Example #1a:
   int main(int argc, char **argv)
   {
     int me, size;
     ...
     MPI_Init ( &argc, &argv );
     MPI_Comm_rank (MPI_COMM_WORLD, &me);
     MPI_Comm_size (MPI_COMM_WORLD, &size);
     (void)printf ("Process %d size %d\n", me, size);
     ...
     MPI_Finalize();
}
```

Example #1a is a do-nothing program that initializes itself legally, and refers to the "all" communicator, and prints a message. It terminates itself legally too. This example does not imply that MPI supports printf-like communication itself.

Example #1b (supposing that size is even):

```
int main(int argc, char **argv)
{
   int me, size;
   int SOME_TAG = 0;
   MPI_Init(&argc, &argv);
   MPI_Comm_rank(MPI_COMM_WORLD, &me);
  MPI_Comm_size(MPI_COMM_WORLD, &size); /* local */
   if((me \% 2) == 0)
   {
      /* send unless highest-numbered process */
      if((me + 1) < size)
         MPI_Send(..., me + 1, SOME_TAG, MPI_COMM_WORLD);
   }
   else
      MPI_Recv(..., me - 1, SOME_TAG, MPI_COMM_WORLD, &status);
   MPI_Finalize();
```

2

Example #1b schematically illustrates message exchanges between "even" and "odd" processes in the "all" communicator.

```
3
4
     6.5.2 Current Practice #2
5
        int main(int argc, char **argv)
6
7
           int me, count;
8
          void *data;
9
           . . .
10
11
          MPI_Init(&argc, &argv);
12
          MPI_Comm_rank(MPI_COMM_WORLD, &me);
13
14
          if(me == 0)
15
16
               /* get input, create buffer 'data' */
17
               . . .
18
          }
19
20
          MPI_Bcast(data, count, MPI_BYTE, 0, MPI_COMM_WORLD);
21
22
           . . .
23
24
          MPI_Finalize();
        }
26
27
     This example illustrates the use of a collective communication.
28
29
            (Approximate) Current Practice #3
30
31
       int main(int argc, char **argv)
       {
33
         int me, count, count2;
34
         void *send_buf, *recv_buf, *send_buf2, *recv_buf2;
35
         MPI_Group MPI_GROUP_WORLD, grprem;
36
         MPI_Comm commslave;
37
         static int ranks[] = {0};
         MPI_Init(&argc, &argv);
40
         MPI_Comm_group(MPI_COMM_WORLD, &MPI_GROUP_WORLD);
41
         MPI_Comm_rank(MPI_COMM_WORLD, &me); /* local */
42
43
         MPI_Group_excl(MPI_GROUP_WORLD, 1, ranks, &grprem); /* local */
44
         MPI_Comm_create(MPI_COMM_WORLD, grprem, &commslave);
45
         if(me != 0)
47
            /* compute on slave */
```

This example illustrates how a group consisting of all but the zeroth process of the "all" group is created, and then how a communicator is formed (commslave) for that new group. The new communicator is used in a collective call, and all processes execute a collective call in the MPI\_COMM\_WORLD context. This example illustrates how the two communicators (that inherently possess distinct contexts) protect communication. That is, communication in MPI\_COMM\_WORLD is insulated from communication in commslave, and vice versa.

In summary, "group safety" is achieved via communicators because distinct contexts within communicators are enforced to be unique on any process.

# 6.5.4 Example #4

The following example is meant to illustrate "safety" between point-to-point and collective communication. MPI guarantees that a single communicator can do safe point-to-point and collective communication.

```
#define TAG_ARBITRARY 12345
#define SOME_COUNT
                         50
int main(int argc, char **argv)
{
  int me;
  MPI_Request request[2];
  MPI_Status status[2];
  MPI_Group MPI_GROUP_WORLD, subgroup;
  int ranks[] = {2, 4, 6, 8};
  MPI_Comm the_comm;
  MPI_Init(&argc, &argv);
  MPI_Comm_group(MPI_COMM_WORLD, &MPI_GROUP_WORLD);
  MPI_Group_incl(MPI_GROUP_WORLD, 4, ranks, &subgroup); /* local */
  MPI_Group_rank(subgroup, &me);
                                     /* local */
  MPI_Comm_create(MPI_COMM_WORLD, subgroup, &the_comm);
```

```
1
          if(me != MPI_UNDEFINED)
2
           {
               MPI_Irecv(buff1, count, MPI_DOUBLE, MPI_ANY_SOURCE, TAG_ARBITRARY,
                                   the_comm, request);
5
               MPI_Isend(buff2, count, MPI_DOUBLE, (me+1)%4, TAG_ARBITRARY,
6
                                   the_comm, request+1);
7
               for(i = 0; i < SOME_COUNT, i++)</pre>
8
                 MPI_Reduce(..., the_comm);
9
               MPI_Waitall(2, request, status);
10
11
               MPI_Comm_free(&the_comm);
          }
12
13
14
          MPI_Group_free(&MPI_GROUP_WORLD);
15
          MPI_Group_free(&subgroup);
16
          MPI_Finalize();
17
        }
18
19
     6.5.5 Library Example #1
20
21
     The main program:
22
23
        int main(int argc, char **argv)
^{24}
        {
           int done = 0;
26
          user_lib_t *libh_a, *libh_b;
27
          void *dataset1, *dataset2;
28
29
          MPI_Init(&argc, &argv);
30
31
           init_user_lib(MPI_COMM_WORLD, &libh_a);
           init_user_lib(MPI_COMM_WORLD, &libh_b);
33
           . . .
34
           user_start_op(libh_a, dataset1);
35
          user_start_op(libh_b, dataset2);
36
           . . .
37
          while(!done)
38
           {
              /* work */
41
              MPI_Reduce(..., MPI_COMM_WORLD);
42
43
              /* see if done */
44
45
           }
          user_end_op(libh_a);
47
          user_end_op(libh_b);
```

```
1
     uninit_user_lib(libh_a);
                                                                                       2
     uninit_user_lib(libh_b);
     MPI_Finalize();
   }
The user library initialization code:
   void init_user_lib(MPI_Comm comm, user_lib_t **handle)
   {
     user_lib_t *save;
     user_lib_initsave(&save); /* local */
                                                                                      12
     MPI_Comm_dup(comm, &(save -> comm));
                                                                                      13
                                                                                      14
     /* other inits */
                                                                                      15
     . . .
                                                                                      16
     *handle = save;
                                                                                      18
   }
                                                                                      19
User start-up code:
                                                                                      20
                                                                                      21
   void user_start_op(user_lib_t *handle, void *data)
                                                                                      22
                                                                                      23
     MPI_Irecv( ..., handle->comm, &(handle -> irecv_handle) );
                                                                                      24
     MPI_Isend( ..., handle->comm, &(handle -> isend_handle) );
   }
                                                                                      26
                                                                                      27
User communication clean-up code:
                                                                                      28
   void user_end_op(user_lib_t *handle)
                                                                                      29
                                                                                      30
   {
                                                                                      31
     MPI_Status status;
     MPI_Wait(handle -> isend_handle, &status);
     MPI_Wait(handle -> irecv_handle, &status);
   }
                                                                                      34
                                                                                      35
User object clean-up code:
                                                                                      36
                                                                                      37
   void uninit_user_lib(user_lib_t *handle)
                                                                                      38
     MPI_Comm_free(&(handle -> comm));
     free(handle);
   }
                                                                                      42
                                                                                      43
6.5.6 Library Example #2
                                                                                      44
The main program:
                                                                                      45
                                                                                      46
   int main(int argc, char **argv)
                                                                                      47
```

```
1
          int ma, mb;
2
          MPI_Group MPI_GROUP_WORLD, group_a, group_b;
          MPI_Comm comm_a, comm_b;
5
          static int list_a[] = \{0, 1\};
6
     #if defined(EXAMPLE_2B) | defined(EXAMPLE_2C)
7
          static int list_b[] = \{0, 2, 3\};
8
     #else/* EXAMPLE_2A */
9
          static int list_b[] = \{0, 2\};
10
     #endif
11
          int size_list_a = sizeof(list_a)/sizeof(int);
12
          int size_list_b = sizeof(list_b)/sizeof(int);
13
14
15
          MPI_Init(&argc, &argv);
16
          MPI_Comm_group(MPI_COMM_WORLD, &MPI_GROUP_WORLD);
17
18
          MPI_Group_incl(MPI_GROUP_WORLD, size_list_a, list_a, &group_a);
19
          MPI_Group_incl(MPI_GROUP_WORLD, size_list_b, list_b, &group_b);
20
21
          MPI_Comm_create(MPI_COMM_WORLD, group_a, &comm_a);
22
          MPI_Comm_create(MPI_COMM_WORLD, group_b, &comm_b);
23
24
          if(comm_a != MPI_COMM_NULL)
             MPI_Comm_rank(comm_a, &ma);
26
          if(comm_b != MPI_COMM_NULL)
27
             MPI_Comm_rank(comm_b, &mb);
28
29
          if(comm_a != MPI_COMM_NULL)
30
             lib_call(comm_a);
31
          if(comm_b != MPI_COMM_NULL)
33
          {
34
            lib_call(comm_b);
35
            lib_call(comm_b);
36
          }
37
          if(comm_a != MPI_COMM_NULL)
            MPI_Comm_free(&comm_a);
40
          if(comm_b != MPI_COMM_NULL)
41
            MPI_Comm_free(&comm_b);
42
          MPI_Group_free(&group_a);
43
          MPI_Group_free(&group_b);
44
          MPI_Group_free(&MPI_GROUP_WORLD);
45
          MPI_Finalize();
46
        }
47
     The library:
48
```

12

13

14 15

16

18

19 20

21

22 23

24

25

27

28

29

30

31

35

36

37

42

43

```
void lib_call(MPI_Comm comm)
     int me, done = 0;
     MPI_Status status;
    MPI_Comm_rank(comm, &me);
     if(me == 0)
        while(!done)
        {
           MPI_Recv(..., MPI_ANY_SOURCE, MPI_ANY_TAG, comm, &status);
        }
     else
     {
       /* work */
      MPI_Send(..., 0, ARBITRARY_TAG, comm);
     }
#ifdef EXAMPLE_2C
     /* include (resp, exclude) for safety (resp, no safety): */
    MPI_Barrier(comm);
#endif
  }
```

The above example is really three examples, depending on whether or not one includes rank 3 in list\_b, and whether or not a synchronize is included in lib\_call. This example illustrates that, despite contexts, subsequent calls to lib\_call with the same context need not be safe from one another (colloquially, "back-masking"). Safety is realized if the MPI\_Barrier is added. What this demonstrates is that libraries have to be written carefully, even with contexts. When rank 3 is excluded, then the synchronize is not needed to get safety from back masking.

Algorithms like "reduce" and "allreduce" have strong enough source selectivity properties so that they are inherently okay (no backmasking), provided that MPI provides basic guarantees. So are multiple calls to a typical tree-broadcast algorithm with the same root or different roots (see [45]). Here we rely on two guarantees of MPI: pairwise ordering of messages between processes in the same context, and source selectivity — deleting either feature removes the guarantee that backmasking cannot be required.

Algorithms that try to do non-deterministic broadcasts or other calls that include wild-card operations will not generally have the good properties of the deterministic implementations of "reduce," "allreduce," and "broadcast." Such algorithms would have to utilize the monotonically increasing tags (within a communicator scope) to keep things straight.

All of the foregoing is a supposition of "collective calls" implemented with point-to-point operations. MPI implementations may or may not implement collective calls using point-to-point operations. These algorithms are used to illustrate the issues of correctness and safety, independent of how MPI implements its collective calls. See also Section 6.9.

# 6.6 Inter-Communication

This section introduces the concept of inter-communication and describes the portions of MPI that support it. It describes support for writing programs that contain user-level servers.

All communication described thus far has involved communication between processes that are members of the same group. This type of communication is called "intra-communication" and the communicator used is called an "intra-communicator," as we have noted earlier in the chapter.

In modular and multi-disciplinary applications, different process groups execute distinct modules and processes within different modules communicate with one another in a pipeline or a more general module graph. In these applications, the most natural way for a process to specify a target process is by the rank of the target process within the target group. In applications that contain internal user-level servers, each server may be a process group that provides services to one or more clients, and each client may be a process group that uses the services of one or more servers. It is again most natural to specify the target process by rank within the target group in these applications. This type of communication is called "inter-communication" and the communicator used is called an "inter-communicator," as introduced earlier.

An inter-communication is a point-to-point communication between processes in different groups. The group containing a process that initiates an inter-communication operation is called the "local group," that is, the sender in a send and the receiver in a receive. The group containing the target process is called the "remote group," that is, the receiver in a send and the sender in a receive. As in intra-communication, the target process is specified using a (communicator, rank) pair. Unlike intra-communication, the rank is relative to a second, remote group.

All inter-communicator constructors are blocking and require that the local and remote groups be disjoint.

Advice to users. The groups must be disjoint for several reasons. Primarily, this is the intent of the intercommunicators — to provide a communicator for communication between disjoint groups. This is reflected in the definition of

MPI\_INTERCOMM\_MERGE, which allows the user to control the ranking of the processes in the created intracommunicator; this ranking makes little sense if the groups are not disjoint. In addition, the natural extension of collective operations to intercommunicators makes the most sense when the groups are disjoint. (*End of advice to users.*)

Here is a summary of the properties of inter-communication and inter-communicators:

- The syntax of point-to-point and collective communication is the same for both interand intra-communication. The same communicator can be used both for send and for receive operations.
- A target process is addressed by its rank in the remote group, both for sends and for receives.
- Communications using an inter-communicator are guaranteed not to conflict with any communications that use a different communicator.
- A communicator will provide either intra- or inter-communication, never both.

The routine MPI\_COMM\_TEST\_INTER may be used to determine if a communicator is an inter- or intra-communicator. Inter-communicators can be used as arguments to some of the other communicator access routines. Inter-communicators cannot be used as input to some of the constructor routines for intra-communicators (for instance, MPI\_CART\_CREATE).

Advice to implementors. For the purpose of point-to-point communication, communicators can be represented in each process by a tuple consisting of:

group

send\_context

receive\_context

source

For inter-communicators, **group** describes the remote group, and **source** is the rank of the process in the local group. For intra-communicators, **group** is the communicator group (remote=local), **source** is the rank of the process in this group, and **send context** and **receive context** are identical. A group can be represented by a rank-to-absolute-address translation table.

The inter-communicator cannot be discussed sensibly without considering processes in both the local and remote groups. Imagine a process  $\mathbf{P}$  in group  $\mathcal{P}$ , which has an inter-communicator  $\mathbf{C}_{\mathcal{P}}$ , and a process  $\mathbf{Q}$  in group  $\mathcal{Q}$ , which has an inter-communicator  $\mathbf{C}_{\mathcal{Q}}$ . Then

- $C_{\mathcal{P}}$ .group describes the group  $\mathcal{Q}$  and  $C_{\mathcal{Q}}$ .group describes the group  $\mathcal{P}$ .
- $C_{\mathcal{P}}$ .send\_context =  $C_{\mathcal{Q}}$ .receive\_context and the context is unique in  $\mathcal{Q}$ ;  $C_{\mathcal{P}}$ .receive\_context =  $C_{\mathcal{Q}}$ .send\_context and this context is unique in  $\mathcal{P}$ .
- $C_{\mathcal{P}}$ .source is rank of **P** in  $\mathcal{P}$  and  $C_{\mathcal{O}}$ .source is rank of **Q** in  $\mathcal{Q}$ .

Assume that **P** sends a message to **Q** using the inter-communicator. Then **P** uses the **group** table to find the absolute address of **Q**; **source** and **send\_context** are appended to the message.

Assume that  $\mathbf{Q}$  posts a receive with an explicit source argument using the inter-communicator. Then  $\mathbf{Q}$  matches  $\mathbf{receive\_context}$  to the message context and source argument to the message source.

The same algorithm is appropriate for intra-communicators as well.

In order to support inter-communicator accessors and constructors, it is necessary to supplement this model with additional structures, that store information about the local communication group, and additional safe contexts. (*End of advice to implementors.*)

#### 6.6.1 Inter-communicator Accessors

### MPI\_COMM\_TEST\_INTER(comm, flag)

IN	comm	communicator (handle)
OUT	flag	(logical)

9

10

11

19 20

21

22

23

24

25

26

27

28 29

30 31

```
int MPI_Comm_test_inter(MPI_Comm comm, int *flag)

MPI_COMM_TEST_INTER(COMM, FLAG, IERROR)
INTEGER COMM, IERROR
LOGICAL FLAG

bool MPI::Comm::Is_inter() const (binding deprecated, see Section 15.2) }
```

This local routine allows the calling process to determine if a communicator is an inter-communicator or an intra-communicator. It returns true if it is an inter-communicator, otherwise false.

When an inter-communicator is used as an input argument to the communicator accessors described above under intra-communication, the following table describes behavior.

MPI_COMM_SIZE	returns the size of the local group.
MPI_COMM_GROUP	returns the local group.
MPI_COMM_RANK	returns the rank in the local group

Table 6.1: MPI\_COMM\_\* Function Behavior (in Inter-Communication Mode)

Furthermore, the operation MPI\_COMM\_COMPARE is valid for inter-communicators. Both communicators must be either intra- or inter-communicators, or else MPI\_UNEQUAL results. Both corresponding local and remote groups must compare correctly to get the results MPI\_CONGRUENT and MPI\_SIMILAR. In particular, it is possible for MPI\_SIMILAR to result because either the local or remote groups were similar but not identical.

The following accessors provide consistent access to the remote group of an intercommunicator:

The following are all local operations.

# MPI\_COMM\_REMOTE\_SIZE(comm, size)

```
IN
                                             inter-communicator (handle)
                 comm
32
       OUT
                                             number of processes in the remote group of comm
                 size
33
                                             (integer)
34
35
     int MPI_Comm_remote_size(MPI_Comm comm, int *size)
36
37
     MPI_COMM_REMOTE_SIZE(COMM, SIZE, IERROR)
38
          INTEGER COMM, SIZE, IERROR
39
     {int MPI::Intercomm::Get_remote_size() const (binding deprecated, see
40
                     Section 15.2) }
41
42
43
44
     MPI_COMM_REMOTE_GROUP(comm, group)
45
       IN
                                             inter-communicator (handle)
                 comm
46
       OUT
                 group
                                             remote group corresponding to comm (handle)
47
```

Rationale. Symmetric access to both the local and remote groups of an intercommunicator is important, so this function, as well as MPI\_COMM\_REMOTE\_SIZE have been provided. (*End of rationale*.)

## 6.6.2 Inter-communicator Operations

This section introduces four blocking inter-communicator operations.

MPI\_INTERCOMM\_CREATE is used to bind two intra-communicators into an inter-communicator; the function MPI\_INTERCOMM\_MERGE creates an intra-communicator by merging the local and remote groups of an inter-communicator. The functions MPI\_COMM\_DUP and MPI\_COMM\_FREE, introduced previously, duplicate and free an inter-communicator, respectively.

Overlap of local and remote groups that are bound into an inter-communicator is prohibited. If there is overlap, then the program is erroneous and is likely to deadlock. (If a process is multithreaded, and MPI calls block only a thread, rather than a process, then "dual membership" can be supported. It is then the user's responsibility to make sure that calls on behalf of the two "roles" of a process are executed by two independent threads.)

The function MPI\_INTERCOMM\_CREATE can be used to create an inter-communicator from two existing intra-communicators, in the following situation: At least one selected member from each group (the "group leader") has the ability to communicate with the selected member from the other group; that is, a "peer" communicator exists to which both leaders belong, and each leader knows the rank of the other leader in this peer communicator. Furthermore, members of each group know the rank of their leader.

Construction of an inter-communicator from two intra-communicators requires separate collective operations in the local group and in the remote group, as well as a point-to-point communication between a process in the local group and a process in the remote group.

In standard MPI implementations (with static process allocation at initialization), the MPI\_COMM\_WORLD communicator (or preferably a dedicated duplicate thereof) can be this peer communicator. For applications that have used spawn or join, it may be necessary to first create an intracommunicator to be used as peer.

The application topology functions described in Chapter 7 do not apply to intercommunicators. Users that require this capability should utilize

MPI\_INTERCOMM\_MERGE to build an intra-communicator, then apply the graph or cartesian topology capabilities to that intra-communicator, creating an appropriate topology-oriented intra-communicator. Alternatively, it may be reasonable to devise one's own application topology mechanisms for this case, without loss of generality.

```
1
     MPI_INTERCOMM_CREATE(local_comm, local_leader, peer_comm, remote_leader, tag,
2
     newintercomm)
3
       IN
                 local_comm
                                             local intra-communicator (handle)
4
       IN
                 local_leader
                                              rank of local group leader in local_comm (integer)
5
6
       IN
                                              "peer" communicator; significant only at the
                 peer_comm
                                              local_leader (handle)
       IN
                 remote_leader
                                             rank of remote group leader in peer_comm; significant
9
                                              only at the local_leader (integer)
10
       IN
                                              "safe" tag (integer)
                 tag
11
12
       OUT
                 newintercomm
                                             new inter-communicator (handle)
13
14
     int MPI_Intercomm_create(MPI_Comm local_comm, int local_leader,
15
                     MPI_Comm peer_comm, int remote_leader, int tag,
16
                     MPI_Comm *newintercomm)
17
     MPI_INTERCOMM_CREATE(LOCAL_COMM, LOCAL_LEADER, PEER_COMM, REMOTE_LEADER,
18
                     TAG, NEWINTERCOMM, IERROR)
19
          INTEGER LOCAL_COMM, LOCAL_LEADER, PEER_COMM, REMOTE_LEADER, TAG,
20
          NEWINTERCOMM, IERROR
21
22
     {MPI::Intercomm MPI::Intracomm::Create_intercomm(int local_leader, const
23
                     MPI::Comm& peer_comm, int remote_leader, int tag) const
24
                     (binding deprecated, see Section 15.2) }
25
     This call creates an inter-communicator. It is collective over the union of the local and
26
     remote groups. Processes should provide identical local_comm and local_leader arguments
27
     within each group. Wildcards are not permitted for remote_leader, local_leader, and tag.
28
          This call uses point-to-point communication with communicator
29
     peer_comm, and with tag tag between the leaders. Thus, care must be taken that there be
30
     no pending communication on peer_comm that could interfere with this communication.
31
32
           Advice to users.
                             We recommend using a dedicated peer communicator, such as a
33
           duplicate of MPI_COMM_WORLD, to avoid trouble with peer communicators. (End of
34
           advice to users.)
35
36
37
38
     MPI_INTERCOMM_MERGE(intercomm, high, newintracomm)
39
       IN
                 intercomm
                                             Inter-Communicator (handle)
40
41
       IN
                 high
                                              (logical)
42
       OUT
                 newintracomm
                                             new intra-communicator (handle)
43
44
     int MPI_Intercomm_merge(MPI_Comm intercomm, int high,
45
                     MPI_Comm *newintracomm)
46
47
     MPI_INTERCOMM_MERGE(INTERCOMM, HIGH, INTRACOMM, IERROR)
```

INTEGER INTERCOMM, INTRACOMM, IERROR

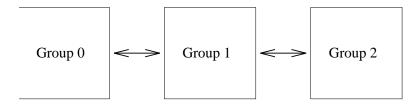


Figure 6.3: Three-group pipeline.

#### LOGICAL HIGH

```
{MPI::Intracomm MPI::Intercomm::Merge(bool high) const (binding deprecated, see Section 15.2) }
```

This function creates an intra-communicator from the union of the two groups that are associated with intercomm. All processes should provide the same high value within each of the two groups. If processes in one group provided the value high = false and processes in the other group provided the value high = true then the union orders the "low" group before the "high" group. If all processes provided the same high argument then the order of the union is arbitrary. This call is blocking and collective within the union of the two groups.

The error handler on the new intercommunicator in each process is inherited from the communicator that contributes the local group. Note that this can result in different processes in the same communicator having different error handlers.

Advice to implementors. The implementation of MPI\_INTERCOMM\_MERGE, MPI\_COMM\_FREE and MPI\_COMM\_DUP are similar to the implementation of MPI\_INTERCOMM\_CREATE, except that contexts private to the input inter-communicator are used for communication between group leaders rather than contexts inside a bridge communicator. (End of advice to implementors.)

### 6.6.3 Inter-Communication Examples

# Example 1: Three-Group "Pipeline"

Groups 0 and 1 communicate. Groups 1 and 2 communicate. Therefore, group 0 requires one inter-communicator, group 1 requires two inter-communicators, and group 2 requires 1 inter-communicator.

```
1
          /* User code must generate membershipKey in the range [0, 1, 2] */
2
          membershipKey = rank % 3;
          /* Build intra-communicator for local sub-group */
5
          MPI_Comm_split(MPI_COMM_WORLD, membershipKey, rank, &myComm);
6
7
          /* Build inter-communicators. Tags are hard-coded. */
          if (membershipKey == 0)
9
                                  /* Group 0 communicates with group 1. */
10
            MPI_Intercomm_create( myComm, 0, MPI_COMM_WORLD, 1,
11
                                   1, &myFirstComm);
12
          }
13
          else if (membershipKey == 1)
14
                           /* Group 1 communicates with groups 0 and 2. */
15
            MPI_Intercomm_create( myComm, 0, MPI_COMM_WORLD, 0,
16
                                   1, &myFirstComm);
17
            MPI_Intercomm_create( myComm, 0, MPI_COMM_WORLD, 2,
18
                                   12, &mySecondComm);
19
          }
20
          else if (membershipKey == 2)
21
                                  /* Group 2 communicates with group 1. */
22
            MPI_Intercomm_create( myComm, 0, MPI_COMM_WORLD, 1,
23
                                   12, &myFirstComm);
24
          }
26
          /* Do work ... */
27
28
          switch(membershipKey) /* free communicators appropriately */
29
          {
30
          case 1:
31
             MPI_Comm_free(&mySecondComm);
          case 0:
33
          case 2:
34
             MPI_Comm_free(&myFirstComm);
35
             break;
36
          }
37
38
          MPI_Finalize();
39
        }
40
41
     Example 2: Three-Group "Ring"
42
43
     Groups 0 and 1 communicate. Groups 1 and 2 communicate. Groups 0 and 2 communicate.
44
     Therefore, each requires two inter-communicators.
45
46
        int main(int argc, char **argv)
47
        {
          MPI\_Comm
                      myComm;
                                    /* intra-communicator of local sub-group */
```

}

11

12

13

14

15 16

18 19 20

21

22 23

24

25 26

27

28

29

30

31

33

34

35

36

37

38

39

42

43

44

45

46

47

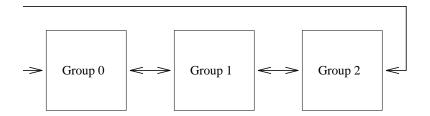


Figure 6.4: Three-group ring.

```
MPI\_Comm
           myFirstComm; /* inter-communicators */
MPI_Comm
           mySecondComm;
MPI_Status status;
int membershipKey;
int rank;
MPI_Init(&argc, &argv);
MPI_Comm_rank(MPI_COMM_WORLD, &rank);
/* User code must generate membershipKey in the range [0, 1, 2] */
membershipKey = rank % 3;
/* Build intra-communicator for local sub-group */
MPI_Comm_split(MPI_COMM_WORLD, membershipKey, rank, &myComm);
/* Build inter-communicators. Tags are hard-coded. */
if (membershipKey == 0)
              /* Group 0 communicates with groups 1 and 2. */
 MPI_Intercomm_create( myComm, 0, MPI_COMM_WORLD, 1,
                       1, &myFirstComm);
 MPI_Intercomm_create( myComm, 0, MPI_COMM_WORLD, 2,
                       2, &mySecondComm);
}
else if (membershipKey == 1)
          /* Group 1 communicates with groups 0 and 2. */
 MPI_Intercomm_create( myComm, 0, MPI_COMM_WORLD, 0,
                       1, &myFirstComm);
 MPI_Intercomm_create( myComm, 0, MPI_COMM_WORLD, 2,
                       12, &mySecondComm);
}
else if (membershipKey == 2)
         /* Group 2 communicates with groups 0 and 1. */
 MPI_Intercomm_create( myComm, 0, MPI_COMM_WORLD, 0,
                       2, &myFirstComm);
 MPI_Intercomm_create( myComm, 0, MPI_COMM_WORLD, 1,
                       12, &mySecondComm);
```

```
2
3
4
5
6
7
8
```

6.7 Caching

}

MPI provides a "caching" facility that allows an application to attach arbitrary pieces of information, called **attributes**, to three kinds of MPI objects, communicators, windows and datatypes. More precisely, the caching facility allows a portable library to do the following:

/\* Then free communicators before terminating... \*/

- pass information between calls by associating it with an MPI intra- or inter-communicator, window or datatype,
- quickly retrieve that information, and

/\* Do some work ... \*/

MPI\_Comm\_free(&myComm);

MPI\_Finalize();

MPI\_Comm\_free(&myFirstComm);

MPI\_Comm\_free(&mySecondComm);

• be guaranteed that out-of-date information is never retrieved, even if the object is freed and its handle subsequently reused by MPI.

The caching capabilities, in some form, are required by built-in MPI routines such as collective communication and application topology. Defining an interface to these capabilities as part of the MPI standard is valuable because it permits routines like collective communication and application topologies to be implemented as portable code, and also because it makes MPI more extensible by allowing user-written routines to use standard MPI calling sequences.

Advice to users. The communicator MPI\_COMM\_SELF is a suitable choice for posting process-local attributes, via this attributing-caching mechanism. (*End of advice to users.*)

Rationale. In one extreme one can allow caching on all opaque handles. The other extreme is to only allow it on communicators. Caching has a cost associated with it and should only be allowed when it is clearly needed and the increased cost is modest. This is the reason that windows and datatypes were added but not other handles. (End of rationale.)

One difficulty is the potential for size differences between Fortran integers and C pointers. To overcome this problem with attribute caching on communicators, functions are also given for this case. The functions to cache on datatypes and windows also address this issue. For a general discussion of the address size problem, see Section 16.3.6.

Advice to implementors. High-quality implementations should raise an error when a keyval that was created by a call to MPI\_XXX\_CREATE\_KEYVAL is used with an object of the wrong type with a call to MPI\_YYY\_GET\_ATTR, MPI\_YYY\_SET\_ATTR,

6.7. CACHING 225

MPI\_YYY\_DELETE\_ATTR, or MPI\_YYY\_FREE\_KEYVAL. To do so, it is necessary to maintain, with each keyval, information on the type of the associated user function. (*End of advice to implementors.*)

## 6.7.1 Functionality

Attributes can be attached to communicators, windows, and datatypes. Attributes are local to the process and specific to the communicator to which they are attached. Attributes are not propagated by MPI from one communicator to another except when the communicator is duplicated using MPI\_COMM\_DUP (and even then the application must give specific permission through callback functions for the attribute to be copied).

Advice to users. Attributes in C are of type void \*. Typically, such an attribute will be a pointer to a structure that contains further information, or a handle to an MPI object. In Fortran, attributes are of type INTEGER. Such attribute can be a handle to an MPI object, or just an integer-valued attribute. (End of advice to users.)

Advice to implementors. Attributes are scalar values, equal in size to, or larger than a C-language pointer. Attributes can always hold an MPI handle. (End of advice to implementors.)

The caching interface defined here requires that attributes be stored by MPI opaquely within a communicator, window, and datatype. Accessor functions include the following:

- obtain a key value (used to identify an attribute); the user specifies "callback" functions by which MPI informs the application when the communicator is destroyed or copied.
- store and retrieve the value of an attribute;

Advice to implementors. Caching and callback functions are only called synchronously, in response to explicit application requests. This avoid problems that result from repeated crossings between user and system space. (This synchronous calling rule is a general property of MPI.)

The choice of key values is under control of MPI. This allows MPI to optimize its implementation of attribute sets. It also avoids conflict between independent modules caching information on the same communicators.

A much smaller interface, consisting of just a callback facility, would allow the entire caching facility to be implemented by portable code. However, with the minimal callback interface, some form of table searching is implied by the need to handle arbitrary communicators. In contrast, the more complete interface defined here permits rapid access to attributes through the use of pointers in communicators (to find the attribute table) and cleverly chosen key values (to retrieve individual attributes). In light of the efficiency "hit" inherent in the minimal interface, the more complete interface defined here is seen to be superior. (*End of advice to implementors*.)

MPI provides the following services related to caching. They are all process local.

```
1
     6.7.2
            Communicators
2
     Functions for caching on communicators are:
3
4
5
     MPI_COMM_CREATE_KEYVAL(comm_copy_attr_fn, comm_delete_attr_fn, comm_keyval,
6
     extra_state)
7
       IN
                 comm_copy_attr_fn
                                            copy callback function for comm_keyval (function)
8
                 comm_delete_attr_fn
9
       IN
                                            delete callback function for comm_keyval (function)
10
       OUT
                 comm_keyval
                                            key value for future access (integer)
11
       IN
                 extra_state
                                             extra state for callback functions
12
13
     int MPI_Comm_create_keyval(MPI_Comm_copy_attr_function *comm_copy_attr_fn,
14
                    MPI_Comm_delete_attr_function *comm_delete_attr_fn,
15
                    int *comm_keyval, void *extra_state)
16
17
     MPI_COMM_CREATE_KEYVAL(COMM_COPY_ATTR_FN, COMM_DELETE_ATTR_FN, COMM_KEYVAL,
18
                    EXTRA_STATE, IERROR)
19
          EXTERNAL COMM_COPY_ATTR_FN, COMM_DELETE_ATTR_FN
20
          INTEGER COMM_KEYVAL, IERROR
21
          INTEGER(KIND=MPI_ADDRESS_KIND) EXTRA_STATE
22
     {static int MPI::Comm::Create_keyval(MPI::Comm::Copy_attr_function*
23
                    comm_copy_attr_fn,
24
                    MPI::Comm::Delete_attr_function* comm_delete_attr_fn,
25
26
                    void* extra_state) (binding deprecated, see Section 15.2) }
27
          Generates a new attribute key. Keys are locally unique in a process, and opaque to
28
     user, though they are explicitly stored in integers. Once allocated, the key value can be
29
     used to associate attributes and access them on any locally defined communicator.
30
          This function replaces MPI_KEYVAL_CREATE, whose use is deprecated. The C binding
31
     is identical. The Fortran binding differs in that extra_state is an address-sized integer.
32
     Also, the copy and delete callback functions have Fortran bindings that are consistent with
33
     address-sized attributes.
34
         The C callback functions are:
35
     typedef int MPI_Comm_copy_attr_function(MPI_Comm oldcomm, int comm_keyval,
36
                    void *extra_state, void *attribute_val_in,
37
                    void *attribute_val_out, int *flag);
38
         and
39
     typedef int MPI_Comm_delete_attr_function(MPI_Comm comm, int comm_keyval,
40
                    void *attribute_val, void *extra_state);
41
42
     which are the same as the MPI-1.1 calls but with a new name. The old names are deprecated.
43
          The Fortran callback functions are:
44
     SUBROUTINE COMM_COPY_ATTR_FN(OLDCOMM, COMM_KEYVAL, EXTRA_STATE,
45
                    ATTRIBUTE_VAL_IN, ATTRIBUTE_VAL_OUT, FLAG, IERROR)
46
```

INTEGER OLDCOMM, COMM\_KEYVAL, IERROR

INTEGER(KIND=MPI\_ADDRESS\_KIND) EXTRA\_STATE, ATTRIBUTE\_VAL\_IN,

47

6.7. CACHING 227

```
ATTRIBUTE_VAL_OUT
   LOGICAL FLAG
   and
SUBROUTINE COMM_DELETE_ATTR_FN(COMM, COMM_KEYVAL, ATTRIBUTE_VAL,
             EXTRA_STATE, IERROR)
   INTEGER COMM, COMM KEYVAL, IERROR
   INTEGER(KIND=MPI_ADDRESS_KIND) ATTRIBUTE_VAL, EXTRA_STATE
   The C++ callbacks are:
{typedef int MPI::Comm::Copy_attr_function(const MPI::Comm& oldcomm,
             int comm_keyval, void* extra_state, void* attribute_val_in,
             void* attribute_val_out, bool& flag); (binding deprecated, see
             Section 15.2) }
   and
{typedef int MPI::Comm::Delete_attr_function(MPI::Comm& comm,
             int comm_keyval, void* attribute_val, void* extra_state);
             (binding deprecated, see Section 15.2) }
```

11

12 13

14

15

16

17

18 19

20

21

22

23

24

26

27

28

29

30

31

33 34

35

36 37

38

42

43

 $\frac{44}{45}$ 

46

47

The comm\_copy\_attr\_fn function is invoked when a communicator is duplicated by MPI\_COMM\_DUP. comm\_copy\_attr\_fn should be of type MPI\_Comm\_copy\_attr\_function. The copy callback function is invoked for each key value in oldcomm in arbitrary order. Each call to the copy callback is made with a key value and its corresponding attribute. If it returns flag = 0, then the attribute is deleted in the duplicated communicator. Otherwise (flag = 1), the new attribute value is set to the value returned in attribute\_val\_out. The function returns MPI\_SUCCESS on success and an error code on failure (in which case MPI\_COMM\_DUP will fail).

The argument comm\_copy\_attr\_fn may be specified as MPI\_COMM\_NULL\_COPY\_FN or MPI\_COMM\_DUP\_FN from either C, C++, or Fortran. MPI\_COMM\_NULL\_COPY\_FN is a function that does nothing other than returning flag = 0 and MPI\_SUCCESS. MPI\_COMM\_DUP\_FN is a simple-minded copy function that sets flag = 1, returns the value of attribute\_val\_in in attribute\_val\_out, and returns MPI\_SUCCESS. These replace the MPI-1 predefined callbacks MPI\_NULL\_COPY\_FN and MPI\_DUP\_FN, whose use is deprecated.

Advice to users. Even though both formal arguments attribute\_val\_in and attribute\_val\_out are of type void \*, their usage differs. The C copy function is passed by MPI in attribute\_val\_in the value of the attribute, and in attribute\_val\_out the address of the attribute, so as to allow the function to return the (new) attribute value. The use of type void \* for both is to avoid messy type casts.

A valid copy function is one that completely duplicates the information by making a full duplicate copy of the data structures implied by an attribute; another might just make another reference to that data structure, while using a reference-count mechanism. Other types of attributes might not copy at all (they might be specific to oldcomm only). (End of advice to users.)

Advice to implementors. A C interface should be assumed for copy and delete functions associated with key values created in C; a Fortran calling interface should be assumed for key values created in Fortran. (End of advice to implementors.)

Analogous to comm\_copy\_attr\_fn is a callback deletion function, defined as follows. The comm\_delete\_attr\_fn function is invoked when a communicator is deleted by MPI\_COMM\_FREE or when a call is made explicitly to MPI\_COMM\_DELETE\_ATTR. comm\_delete\_attr\_fn should be of type MPI\_Comm\_delete\_attr\_function.

This function is called by MPI\_COMM\_FREE, MPI\_COMM\_DELETE\_ATTR, and MPI\_COMM\_SET\_ATTR to do whatever is needed to remove an attribute. The function returns MPI\_SUCCESS on success and an error code on failure (in which case MPI\_COMM\_FREE will fail).

The argument comm\_delete\_attr\_fn may be specified as MPI\_COMM\_NULL\_DELETE\_FN from either C, C++, or Fortran. MPI\_COMM\_NULL\_DELETE\_FN is a function that does nothing, other than returning MPI\_SUCCESS. MPI\_COMM\_NULL\_DELETE\_FN replaces MPI\_NULL\_DELETE\_FN, whose use is deprecated.

If an attribute copy function or attribute delete function returns other than MPI\_SUCCESS, then the call that caused it to be invoked (for example, MPI\_COMM\_FREE), is erroneous.

The special key value MPI\_KEYVAL\_INVALID is never returned by MPI\_KEYVAL\_CREATE. Therefore, it can be used for static initialization of key values.

Advice to implementors. To be able to use the predefined C functions MPI\_COMM\_NULL\_COPY\_FN or MPI\_COMM\_DUP\_FN as comm\_copy\_attr\_fn argument and/or MPI\_COMM\_NULL\_DELETE\_FN as the comm\_delete\_attr\_fn argument in a call to the C++ routine MPI::Comm::Create\_keyval, this routine may be overloaded with 3 additional routines that accept the C functions as the first, the second, or both input arguments (instead of an argument that matches the C++ prototype). (End of advice to implementors.)

Advice to users. If a user wants to write a "wrapper" routine that internally calls MPI::Comm::Create\_keyval and comm\_copy\_attr\_fn and/or comm\_delete\_attr\_fn are arguments of this wrapper routine, and if this wrapper routine should be callable with both user-defined C++ copy and delete functions and with the predefined C functions, then the same overloading as described above in the advice to implementors may be necessary. (End of advice to users.)

```
MPI_COMM_FREE_KEYVAL(comm_keyval)
INOUT comm_keyval key value (integer)

int MPI_Comm_free_keyval(int *comm_keyval)

MPI_COMM_FREE_KEYVAL(COMM_KEYVAL, IERROR)
    INTEGER COMM_KEYVAL, IERROR

{static void MPI::Comm::Free_keyval(int& comm_keyval) (binding deprecated, see Section 15.2) }
```

Frees an extant attribute key. This function sets the value of keyval to MPI\_KEYVAL\_INVALID. Note that it is not erroneous to free an attribute key that is in use, because the actual free does not transpire until after all references (in other communicators

6.7. CACHING 229

on the process) to the key have been freed. These references need to be explictly freed by the program, either via calls to MPI\_COMM\_DELETE\_ATTR that free one attribute instance, or by calls to MPI\_COMM\_FREE that free all attribute instances associated with the freed communicator.

This call is identical to the MPI-1 call MPI\_KEYVAL\_FREE but is needed to match the new communicator-specific creation function. The use of MPI\_KEYVAL\_FREE is deprecated.

### MPI\_COMM\_SET\_ATTR(comm, comm\_keyval, attribute\_val)

```
INOUT comm communicator from which attribute will be attached (handle)

IN comm_keyval key value (integer)

IN attribute_val attribute value
```

int MPI\_Comm\_set\_attr(MPI\_Comm comm, int comm\_keyval, void \*attribute\_val)

MPI\_COMM\_SET\_ATTR(COMM, COMM\_KEYVAL, ATTRIBUTE\_VAL, IERROR)
INTEGER COMM, COMM\_KEYVAL, IERROR
INTEGER(KIND=MPI\_ADDRESS\_KIND) ATTRIBUTE\_VAL

This function stores the stipulated attribute value attribute\_val for subsequent retrieval by MPI\_COMM\_GET\_ATTR. If the value is already present, then the outcome is as if MPI\_COMM\_DELETE\_ATTR was first called to delete the previous value (and the callback function comm\_delete\_attr\_fn was executed), and a new value was next stored. The call is erroneous if there is no key with value keyval; in particular MPI\_KEYVAL\_INVALID is an erroneous key value. The call will fail if the comm\_delete\_attr\_fn function returned an error code other than MPI\_SUCCESS.

This function replaces MPI\_ATTR\_PUT, whose use is deprecated. The C binding is identical. The Fortran binding differs in that attribute\_val is an address-sized integer.

### MPI\_COMM\_GET\_ATTR(comm, comm\_keyval, attribute\_val, flag)

IN	comm	communicator to which the attribute is attached (handle) $$
IN	comm_keyval	key value (integer)
OUT	attribute_val	attribute value, unless $flag = false$
OUT	flag	false if no attribute is associated with the key (logical)

MPI\_COMM\_GET\_ATTR(COMM, COMM\_KEYVAL, ATTRIBUTE\_VAL, FLAG, IERROR)
INTEGER COMM, COMM\_KEYVAL, IERROR
INTEGER(KIND=MPI\_ADDRESS\_KIND) ATTRIBUTE\_VAL

 LOGICAL FLAG

 $\{ bool \ MPI:: Comm:: Get_attr(int \ comm\_keyval, \ void* \ attribute\_val) \ const \\ (binding \ deprecated, \ see \ Section \ 15.2) \ \}$ 

Retrieves attribute value by key. The call is erroneous if there is no key with value keyval. On the other hand, the call is correct if the key value exists, but no attribute is attached on comm for that key; in such case, the call returns flag = false. In particular MPI\_KEYVAL\_INVALID is an erroneous key value.

Advice to users. The call to MPI\_Comm\_set\_attr passes in attribute\_val the value of the attribute; the call to MPI\_Comm\_get\_attr passes in attribute\_val the address of the location where the attribute value is to be returned. Thus, if the attribute value itself is a pointer of type void\*, then the actual attribute\_val parameter to MPI\_Comm\_set\_attr will be of type void\* and the actual attribute\_val parameter to MPI\_Comm\_get\_attr will be of type void\*\*. (End of advice to users.)

Rationale. The use of a formal parameter attribute\_val or type void\* (rather than void\*\*) avoids the messy type casting that would be needed if the attribute value is declared with a type other than void\*. (End of rationale.)

This function replaces MPI\_ATTR\_GET, whose use is deprecated. The C binding is identical. The Fortran binding differs in that attribute\_val is an address-sized integer.

### MPI\_COMM\_DELETE\_ATTR(comm, comm\_keyval)

```
INOUT comm communicator from which the attribute is deleted (handle)

IN comm_keyval key value (integer)

int MPI_Comm_delete_attr(MPI_Comm comm, int comm_keyval)

MPI_COMM_DELETE_ATTR(COMM, COMM_KEYVAL, IERROR)

INTEGER COMM, COMM_KEYVAL, IERROR

{void MPI::Comm::Delete_attr(int comm_keyval) (binding deprecated, see Section 15.2) }
```

Delete attribute from cache by key. This function invokes the attribute delete function comm\_delete\_attr\_fn specified when the keyval was created. The call will fail if the comm\_delete\_attr\_fn function returns an error code other than MPI\_SUCCESS.

Whenever a communicator is replicated using the function MPI\_COMM\_DUP, all call-back copy functions for attributes that are currently set are invoked (in arbitrary order). Whenever a communicator is deleted using the function MPI\_COMM\_FREE all callback delete functions for attributes that are currently set are invoked.

This function is the same as MPI\_ATTR\_DELETE but is needed to match the new communicator specific functions. The use of MPI\_ATTR\_DELETE is deprecated.

#### 6.7.3 Windows

The new functions for caching on windows are:

6.7. CACHING 231

```
MPI_WIN_CREATE_KEYVAL(win_copy_attr_fn, win_delete_attr_fn, win_keyval, extra_state)
           win_copy_attr_fn
  IN
                                     copy callback function for win_keyval (function)
  IN
           win_delete_attr_fn
                                     delete callback function for win_keyval (function)
  OUT
           win_keyval
                                     key value for future access (integer)
  IN
           extra_state
                                     extra state for callback functions
int MPI_Win_create_keyval(MPI_Win_copy_attr_function *win_copy_attr_fn,
              MPI_Win_delete_attr_function *win_delete_attr_fn,
              int *win_keyval, void *extra_state)
MPI_WIN_CREATE_KEYVAL(WIN_COPY_ATTR_FN, WIN_DELETE_ATTR_FN, WIN_KEYVAL,
              EXTRA_STATE, IERROR)
    EXTERNAL WIN_COPY_ATTR_FN, WIN_DELETE_ATTR_FN
    INTEGER WIN_KEYVAL, IERROR
    INTEGER(KIND=MPI_ADDRESS_KIND) EXTRA_STATE
{static int MPI::Win::Create_keyval(MPI::Win::Copy_attr_function*
              win_copy_attr_fn,
              MPI::Win::Delete_attr_function* win_delete_attr_fn,
              void* extra_state) (binding deprecated, see Section 15.2) }
    The argument win_copy_attr_fn may be specified as MPI_WIN_NULL_COPY_FN or
MPI_WIN_DUP_FN from either C, C++, or Fortran. MPI_WIN_NULL_COPY_FN is a
function that does nothing other than returning flag = 0 and MPI_SUCCESS.
MPI_WIN_DUP_FN is a simple-minded copy function that sets flag = 1, returns the value
of attribute_val_in in attribute_val_out, and returns MPI_SUCCESS.
    The argument win_delete_attr_fn may be specified as MPI_WIN_NULL_DELETE_FN
from either C, C++, or Fortran. MPI_WIN_NULL_DELETE_FN is a function that does
nothing, other than returning MPI_SUCCESS.
    The C callback functions are:
typedef int MPI_Win_copy_attr_function(MPI_Win oldwin, int win_keyval,
              void *extra_state, void *attribute_val_in,
              void *attribute_val_out, int *flag);
    and
typedef int MPI_Win_delete_attr_function(MPI_Win win, int win_keyval,
              void *attribute_val, void *extra_state);
    The Fortran callback functions are:
SUBROUTINE WIN_COPY_ATTR_FN(OLDWIN, WIN_KEYVAL, EXTRA_STATE,
              ATTRIBUTE_VAL_IN, ATTRIBUTE_VAL_OUT, FLAG, IERROR)
    INTEGER OLDWIN, WIN_KEYVAL, IERROR
    INTEGER(KIND=MPI_ADDRESS_KIND) EXTRA_STATE, ATTRIBUTE_VAL_IN,
        ATTRIBUTE_VAL_OUT
    LOGICAL FLAG
    and
```

12 13

14

15

16

18

19

20

21

22 23

24

26

27

28

29

30

31

33

34

35

36

37

38

41

42

43

44

45

```
1
     SUBROUTINE WIN_DELETE_ATTR_FN(WIN, WIN_KEYVAL, ATTRIBUTE_VAL, EXTRA_STATE,
2
                    IERROR)
3
         INTEGER WIN, WIN_KEYVAL, IERROR
4
         INTEGER(KIND=MPI_ADDRESS_KIND) ATTRIBUTE_VAL, EXTRA_STATE
5
         The C++ callbacks are:
6
     {typedef int MPI::Win::Copy_attr_function(const MPI::Win& oldwin,
7
                    int win_keyval, void* extra_state, void* attribute_val_in,
8
                    void* attribute_val_out, bool& flag); (binding deprecated, see
9
                    Section 15.2)
10
11
         and
12
     {typedef int MPI::Win::Delete_attr_function(MPI::Win& win, int win_keyval,
13
                    void* attribute_val, void* extra_state); (binding deprecated, see
14
                    Section 15.2) }
15
         If an attribute copy function or attribute delete function returns other than
16
     MPI_SUCCESS, then the call that caused it to be invoked (for example, MPI_WIN_FREE), is
17
     erroneous.
18
19
20
     MPI_WIN_FREE_KEYVAL(win_keyval)
21
                win_keyval
       INOUT
                                            key value (integer)
22
23
     int MPI_Win_free_keyval(int *win_keyval)
^{24}
     MPI_WIN_FREE_KEYVAL(WIN_KEYVAL, IERROR)
26
          INTEGER WIN_KEYVAL, IERROR
27
     {static void MPI::Win::Free_keyval(int& win_keyval) (binding deprecated, see
28
                    Section 15.2) }
29
30
31
32
     MPI_WIN_SET_ATTR(win, win_keyval, attribute_val)
33
       INOUT
                win
                                            window to which attribute will be attached (handle)
34
                win_keyval
                                            key value (integer)
       IN
35
36
       IN
                attribute_val
                                            attribute value
37
38
     int MPI_Win_set_attr(MPI_Win win, int win_keyval, void *attribute_val)
39
     MPI_WIN_SET_ATTR(WIN, WIN_KEYVAL, ATTRIBUTE_VAL, IERROR)
40
          INTEGER WIN, WIN_KEYVAL, IERROR
41
42
         INTEGER(KIND=MPI_ADDRESS_KIND) ATTRIBUTE_VAL
43
     {void MPI::Win::Set_attr(int win_keyval, const void* attribute_val) (binding
44
                    deprecated, see Section 15.2) }
45
46
```

6.7. CACHING 233

```
MPI_WIN_GET_ATTR(win, win_keyval, attribute_val, flag)
  IN
           win
                                        window to which the attribute is attached (handle)
  IN
           win_keyval
                                        key value (integer)
  OUT
           attribute_val
                                        attribute value, unless flag = false
  OUT
                                        false if no attribute is associated with the key (logical)
           flag
int MPI_Win_get_attr(MPI_Win win, int win_keyval, void *attribute_val,
               int *flag)
                                                                                            11
MPI_WIN_GET_ATTR(WIN, WIN_KEYVAL, ATTRIBUTE_VAL, FLAG, IERROR)
                                                                                            12
    INTEGER WIN, WIN_KEYVAL, IERROR
                                                                                            13
    INTEGER(KIND=MPI_ADDRESS_KIND) ATTRIBUTE_VAL
                                                                                            14
    LOGICAL FLAG
                                                                                            15
{bool MPI::Win::Get_attr(int win_keyval, void* attribute_val) const (binding
                                                                                            16
               deprecated, see Section 15.2) }
                                                                                            18
                                                                                            19
MPI_WIN_DELETE_ATTR(win, win_keyval)
                                                                                            20
                                                                                            21
  INOUT
           win
                                        window from which the attribute is deleted (handle)
                                                                                            22
  IN
           win_keyval
                                        key value (integer)
                                                                                            23
                                                                                            24
int MPI_Win_delete_attr(MPI_Win win, int win_keyval)
                                                                                            25
                                                                                            26
MPI_WIN_DELETE_ATTR(WIN, WIN_KEYVAL, IERROR)
                                                                                            27
    INTEGER WIN, WIN_KEYVAL, IERROR
                                                                                            28
{void MPI::Win::Delete_attr(int win_keyval) (binding deprecated, see Section 15.2)
                                                                                            29
               }
                                                                                            30
                                                                                            31
6.7.4
       Datatypes
                                                                                            33
                                                                                            34
The new functions for caching on datatypes are:
                                                                                            35
MPI_TYPE_CREATE_KEYVAL(type_copy_attr_fn, type_delete_attr_fn, type_keyval, extra_state) 37
                                                                                            39
  IN
            type_copy_attr_fn
                                        copy callback function for type_keyval (function)
  IN
            type_delete_attr_fn
                                        delete callback function for type_keyval (function)
  OUT
           type_keyval
                                        key value for future access (integer)
                                                                                            42
  IN
                                        extra state for callback functions
                                                                                            43
            extra_state
                                                                                            44
                                                                                            45
int MPI_Type_create_keyval(MPI_Type_copy_attr_function *type_copy_attr_fn,
                                                                                            46
               MPI_Type_delete_attr_function *type_delete_attr_fn,
               int *type_keyval, void *extra_state)
```

```
1
     MPI_TYPE_CREATE_KEYVAL(TYPE_COPY_ATTR_FN, TYPE_DELETE_ATTR_FN, TYPE_KEYVAL,
2
                   EXTRA_STATE, IERROR)
3
         EXTERNAL TYPE_COPY_ATTR_FN, TYPE_DELETE_ATTR_FN
4
         INTEGER TYPE_KEYVAL, IERROR
5
         INTEGER(KIND=MPI_ADDRESS_KIND) EXTRA_STATE
6
     {static int MPI::Datatype::Create_keyval(MPI::Datatype::Copy_attr_function*
7
                   type_copy_attr_fn, MPI::Datatype::Delete_attr_function*
8
                   type_delete_attr_fn, void* extra_state) (binding deprecated, see
9
                   Section 15.2) }
10
11
         The argument type_copy_attr_fn may be specified as MPI_TYPE_NULL_COPY_FN or
12
     MPI_TYPE_DUP_FN from either C, C++, or Fortran. MPI_TYPE_NULL_COPY_FN is a
13
     function that does nothing other than returning flag = 0 and MPI_SUCCESS.
14
     MPI_TYPE_DUP_FN is a simple-minded copy function that sets flag = 1, returns the value
15
     of attribute_val_in in attribute_val_out, and returns MPI_SUCCESS.
16
         The argument type_delete_attr_fn may be specified as MPI_TYPE_NULL_DELETE_FN
17
     from either C, C++, or Fortran. MPI_TYPE_NULL_DELETE_FN is a function that does
18
     nothing, other than returning MPI_SUCCESS.
19
         The C callback functions are:
20
     typedef int MPI_Type_copy_attr_function(MPI_Datatype oldtype,
21
                   int type_keyval, void *extra_state, void *attribute_val_in,
22
                   void *attribute_val_out, int *flag);
23
         and
24
     typedef int MPI_Type_delete_attr_function(MPI_Datatype type,
25
                   int type_keyval, void *attribute_val, void *extra_state);
26
27
         The Fortran callback functions are:
28
     SUBROUTINE TYPE_COPY_ATTR_FN(OLDTYPE, TYPE_KEYVAL, EXTRA_STATE,
29
                   ATTRIBUTE_VAL_IN, ATTRIBUTE_VAL_OUT, FLAG, IERROR)
30
         INTEGER OLDTYPE, TYPE_KEYVAL, IERROR
31
         INTEGER(KIND=MPI_ADDRESS_KIND) EXTRA_STATE,
             ATTRIBUTE_VAL_IN, ATTRIBUTE_VAL_OUT
33
         LOGICAL FLAG
34
         and
35
     SUBROUTINE TYPE_DELETE_ATTR_FN(TYPE, TYPE_KEYVAL, ATTRIBUTE_VAL,
36
                   EXTRA_STATE, IERROR)
37
         INTEGER TYPE, TYPE_KEYVAL, IERROR
38
         INTEGER(KIND=MPI_ADDRESS_KIND) ATTRIBUTE_VAL, EXTRA_STATE
39
40
         The C++ callbacks are:
41
     {typedef int
42
                   MPI::Datatype::Copy_attr_function(const MPI::Datatype& oldtype,
43
                   int type_keyval, void* extra_state,
44
                   const void* attribute_val_in, void* attribute_val_out,
45
                   bool& flag); (binding deprecated, see Section 15.2) }
46
         and
47
```

6.7. CACHING 235

```
{typedef int MPI::Datatype::Delete_attr_function(MPI::Datatype& type,
               int type_keyval, void* attribute_val, void* extra_state);
               (binding deprecated, see Section 15.2) }
    If an attribute copy function or attribute delete function returns other than
MPI_SUCCESS, then the call that caused it to be invoked (for example, MPI_TYPE_FREE),
is erroneous.
MPI_TYPE_FREE_KEYVAL(type_keyval)
  INOUT
           type_keyval
                                       key value (integer)
                                                                                          11
                                                                                          12
int MPI_Type_free_keyval(int *type_keyval)
                                                                                          13
                                                                                          14
MPI_TYPE_FREE_KEYVAL(TYPE_KEYVAL, IERROR)
                                                                                          15
    INTEGER TYPE_KEYVAL, IERROR
                                                                                          16
{static void MPI::Datatype::Free_keyval(int& type_keyval) (binding deprecated,
               see Section 15.2) }
                                                                                          18
                                                                                          19
                                                                                          20
                                                                                          21
MPI_TYPE_SET_ATTR(type, type_keyval, attribute_val)
                                                                                          22
  INOUT
                                        datatype to which attribute will be attached (handle)
           type
                                                                                          23
  IN
           type_keyval
                                       key value (integer)
                                                                                          24
                                                                                          25
  IN
           attribute_val
                                       attribute value
                                                                                          26
                                                                                          27
int MPI_Type_set_attr(MPI_Datatype type, int type_keyval,
                                                                                          28
               void *attribute_val)
                                                                                          29
MPI_TYPE_SET_ATTR(TYPE, TYPE_KEYVAL, ATTRIBUTE_VAL, IERROR)
                                                                                          30
    INTEGER TYPE, TYPE_KEYVAL, IERROR
    INTEGER(KIND=MPI_ADDRESS_KIND) ATTRIBUTE_VAL
                                                                                          33
{void MPI::Datatype::Set_attr(int type_keyval, const void* attribute_val)
                                                                                          34
               (binding deprecated, see Section 15.2) }
                                                                                          35
                                                                                          36
                                                                                          37
MPI_TYPE_GET_ATTR(type, type_keyval, attribute_val, flag)
  IN
                                        datatype to which the attribute is attached (handle)
            type
  IN
           type_keyval
                                       key value (integer)
                                                                                          41
  OUT
           attribute_val
                                       attribute value, unless flag = false
                                                                                          42
  OUT
           flag
                                       false if no attribute is associated with the key (logical)
                                                                                          43
                                                                                          44
                                                                                          45
int MPI_Type_get_attr(MPI_Datatype type, int type_keyval, void
                                                                                          46
               *attribute_val, int *flag)
MPI_TYPE_GET_ATTR(TYPE, TYPE_KEYVAL, ATTRIBUTE_VAL, FLAG, IERROR)
```

```
1
         INTEGER TYPE, TYPE_KEYVAL, IERROR
2
         INTEGER(KIND=MPI_ADDRESS_KIND) ATTRIBUTE_VAL
3
         LOGICAL FLAG
4
     {bool MPI::Datatype::Get_attr(int type_keyval, void* attribute_val) const
5
                    (binding deprecated, see Section 15.2) }
6
7
8
     MPI_TYPE_DELETE_ATTR(type, type_keyval)
9
10
       INOUT
                                            datatype from which the attribute is deleted (handle)
                type
11
       IN
                type_keyval
                                            key value (integer)
12
13
     int MPI_Type_delete_attr(MPI_Datatype type, int type_keyval)
14
15
     MPI_TYPE_DELETE_ATTR(TYPE, TYPE_KEYVAL, IERROR)
16
          INTEGER TYPE, TYPE_KEYVAL, IERROR
17
     {void MPI::Datatype::Delete_attr(int type_keyval) (binding deprecated, see
18
                    Section 15.2) }
19
20
21
            Error Class for Invalid Keyval
22
     Key values for attributes are system-allocated, by MPI_{TYPE,COMM,WIN}_CREATE_KEYVAL.
23
24
     Only such values can be passed to the functions that use key values as input arguments.
     In order to signal that an erroneous key value has been passed to one of these functions,
26
     there is a new MPI error class: MPI_ERR_KEYVAL. It can be returned by
     MPI_ATTR_PUT, MPI_ATTR_GET, MPI_ATTR_DELETE, MPI_KEYVAL_FREE,
27
     MPI_{TYPE,COMM,WIN}_DELETE_ATTR, MPI_{TYPE,COMM,WIN}_SET_ATTR,
28
     MPI_{TYPE,COMM,WIN}_GET_ATTR, MPI_{TYPE,COMM,WIN}_FREE_KEYVAL,
29
     MPI_COMM_DUP, MPI_COMM_DISCONNECT, and MPI_COMM_FREE. The last three are
30
     included because keyval is an argument to the copy and delete functions for attributes.
31
32
33
     6.7.6 Attributes Example
34
          Advice to users.
                              This example shows how to write a collective communication
35
          operation that uses caching to be more efficient after the first call. The coding style
36
          assumes that MPI function results return only error statuses. (End of advice to users.)
37
        /* key for this module's stuff: */
39
        static int gop_key = MPI_KEYVAL_INVALID;
41
        typedef struct
42
        {
43
            int ref_count;
                                      /* reference count */
44
            /* other stuff, whatever else we want */
45
        } gop_stuff_type;
46
47
```

Efficient\_Collective\_Op (comm, ...)

6.7. CACHING 237

```
MPI_Comm comm;
  gop_stuff_type *gop_stuff;
  MPI_Group
                  group;
  int
                  foundflag;
  MPI_Comm_group(comm, &group);
  if (gop_key == MPI_KEYVAL_INVALID) /* get a key on first call ever */
  {
    if ( ! MPI_Comm_create_keyval( gop_stuff_copier,
                              gop_stuff_destructor,
                                                                               12
                              &gop_key, (void *)0));
                                                                               13
    /* get the key while assigning its copy and delete callback
                                                                               14
                                                                               15
       behavior. */
                                                                               16
    MPI_Abort (comm, 99);
                                                                               18
  }
                                                                               19
                                                                               20
  MPI_Comm_get_attr (comm, gop_key, &gop_stuff, &foundflag);
                                                                               21
  if (foundflag)
  { /* This module has executed in this group before.
                                                                               22
                                                                               23
       We will use the cached information */
  }
                                                                               24
  else
  { /* This is a group that we have not yet cached anything in.
       We will now do so.
                                                                               27
                                                                               28
                                                                               29
    /* First, allocate storage for the stuff we want,
       and initialize the reference count */
    gop_stuff = (gop_stuff_type *) malloc (sizeof(gop_stuff_type));
                                                                               34
    if (gop_stuff == NULL) { /* abort on out-of-memory error */ }
                                                                               35
    gop_stuff -> ref_count = 1;
                                                                               36
                                                                               37
    /* Second, fill in *gop_stuff with whatever we want.
       This part isn't shown here */
    /* Third, store gop_stuff as the attribute value */
                                                                               42
    MPI_Comm_set_attr ( comm, gop_key, gop_stuff);
                                                                               43
                                                                               44
  /* Then, in any case, use contents of *gop_stuff
                                                                               45
     to do the global op ... */
                                                                               46
}
/* The following routine is called by MPI when a group is freed */
```

```
1
2
        gop_stuff_destructor (comm, keyval, gop_stuff, extra)
3
        MPI_Comm comm;
        int keyval;
5
        gop_stuff_type *gop_stuff;
6
        void *extra;
7
        ₹
8
          if (keyval != gop_key) { /* abort -- programming error */ }
9
10
          /* The group's being freed removes one reference to gop_stuff */
11
          gop_stuff -> ref_count -= 1;
12
13
          /* If no references remain, then free the storage */
14
          if (gop_stuff -> ref_count == 0) {
15
            free((void *)gop_stuff);
16
          }
17
        }
18
19
        /* The following routine is called by MPI when a group is copied */
20
        gop_stuff_copier (comm, keyval, extra, gop_stuff_in, gop_stuff_out, flag)
21
        MPI_Comm comm;
22
        int keyval;
23
        gop_stuff_type *gop_stuff_in, *gop_stuff_out;
24
        void *extra;
26
          if (keyval != gop_key) { /* abort -- programming error */ }
27
28
          /* The new group adds one reference to this gop_stuff */
29
          gop_stuff -> ref_count += 1;
30
          gop_stuff_out = gop_stuff_in;
        }
31
32
```

### 6.8 Naming Objects

 There are many occasions on which it would be useful to allow a user to associate a printable identifier with an MPI communicator, window, or datatype, for instance error reporting, debugging, and profiling. The names attached to opaque objects do not propagate when the object is duplicated or copied by MPI routines. For communicators this can be achieved using the following two functions.

```
MPI_COMM_SET_NAME (comm, comm_name)

INOUT comm communicator whose identifier is to be set (handle)

the character string which is remembered as the name (string)
```

```
int MPI_Comm_set_name(MPI_Comm comm, char *comm_name)
```

```
MPI_COMM_SET_NAME(COMM, COMM_NAME, IERROR)
INTEGER COMM, IERROR
CHARACTER*(*) COMM_NAME
```

MPI\_COMM\_SET\_NAME allows a user to associate a name string with a communicator. The character string which is passed to MPI\_COMM\_SET\_NAME will be saved inside the MPI library (so it can be freed by the caller immediately after the call, or allocated on the stack). Leading spaces in name are significant but trailing ones are not.

MPI\_COMM\_SET\_NAME is a local (non-collective) operation, which only affects the name of the communicator as seen in the process which made the MPI\_COMM\_SET\_NAME call. There is no requirement that the same (or any) name be assigned to a communicator in every process where it exists.

Advice to users. Since MPI\_COMM\_SET\_NAME is provided to help debug code, it is sensible to give the same name to a communicator in all of the processes where it exists, to avoid confusion. (End of advice to users.)

The length of the name which can be stored is limited to the value of MPI\_MAX\_OBJECT\_NAME in Fortran and MPI\_MAX\_OBJECT\_NAME-1 in C and C++ to allow for the null terminator. Attempts to put names longer than this will result in truncation of the name. MPI\_MAX\_OBJECT\_NAME must have a value of at least 64.

Advice to users. Under circumstances of store exhaustion an attempt to put a name of any length could fail, therefore the value of MPI\_MAX\_OBJECT\_NAME should be viewed only as a strict upper bound on the name length, not a guarantee that setting names of less than this length will always succeed. (End of advice to users.)

Advice to implementors. Implementations which pre-allocate a fixed size space for a name should use the length of that allocation as the value of MPI\_MAX\_OBJECT\_NAME. Implementations which allocate space for the name from the heap should still define MPI\_MAX\_OBJECT\_NAME to be a relatively small value, since the user has to allocate space for a string of up to this size when calling MPI\_COMM\_GET\_NAME. (End of advice to implementors.)

#### MPI\_COMM\_GET\_NAME (comm, comm\_name, resultlen)

IN	comm	communicator whose name is to be returned (handle)
OUT	comm_name	the name previously stored on the communicator, or an empty string if no such name exists (string)
OUT	resultlen	length of returned name (integer)

```
int MPI_Comm_get_name(MPI_Comm comm, char *comm_name, int *resultlen)
```

```
MPI_COMM_GET_NAME(COMM, COMM_NAME, RESULTLEN, IERROR)
INTEGER COMM, RESULTLEN, IERROR
```

CHARACTER\*(\*) COMM\_NAME

3 4 5

6

7

8

9

10

11

12

13

14

15

16

17

18

19

20

1

2

{void MPI::Comm::Get\_name(char\* comm\_name, int& resultlen) const (binding deprecated, see Section 15.2) }

MPI\_COMM\_GET\_NAME returns the last name which has previously been associated

with the given communicator. The name may be set and got from any language. The same name will be returned independent of the language used. name should be allocated so that

it can hold a resulting string of length MPI\_MAX\_OBJECT\_NAME characters. MPI\_COMM\_GET\_NAME returns a copy of the set name in name.

In C, a null character is additionally stored at name[resultlen]. resultlen cannot be larger then MPI\_MAX\_OBJECT\_NAME-1. In Fortran, name is padded on the right with blank characters. resultlen cannot be larger then MPI\_MAX\_OBJECT\_NAME.

If the user has not associated a name with a communicator, or an error occurs, MPI\_COMM\_GET\_NAME will return an empty string (all spaces in Fortran, "" in C and C++). The three predefined communicators will have predefined names associated with them. Thus, the names of MPI\_COMM\_WORLD, MPI\_COMM\_SELF, and the communicator returned by MPI\_COMM\_GET\_PARENT (if not MPI\_COMM\_NULL) will have the default of MPI\_COMM\_WORLD, MPI\_COMM\_SELF, and MPI\_COMM\_PARENT. The fact that the system may have chosen to give a default name to a communicator does not prevent the user from setting a name on the same communicator; doing this removes the old name and assigns the new one.

21 22 23

24

Rationale. We provide separate functions for setting and getting the name of a communicator, rather than simply providing a predefined attribute key for the following reasons:

26

• It is not, in general, possible to store a string as an attribute from Fortran.

27 28

29

• It is not easy to set up the delete function for a string attribute unless it is known to have been allocated from the heap.

30 31 • To make the attribute key useful additional code to call strdup is necessary. If this is not standardized then users have to write it. This is extra unneeded work which we can easily eliminate.

33 34 35

32

• The Fortran binding is not trivial to write (it will depend on details of the Fortran compilation system), and will not be portable. Therefore it should be in the library rather than in user code.

36 37

(End of rationale.)

38 39

40

41

Advice to users. The above definition means that it is safe simply to print the string returned by MPI\_COMM\_GET\_NAME, as it is always a valid string even if there was no name.

42 43 44

45

46

Note that associating a name with a communicator has no effect on the semantics of an MPI program, and will (necessarily) increase the store requirement of the program, since the names must be saved. Therefore there is no requirement that users use these functions to associate names with communicators. However debugging and profiling MPI applications may be made easier if names are associated with communicators, since the debugger or profiler should then be able to present information in a less cryptic manner. (End of advice to users.)

```
The following functions are used for setting and getting names of datatypes.
                                                                                            2
MPI_TYPE_SET_NAME (type, type_name)
  INOUT
           type
                                        datatype whose identifier is to be set (handle)
  IN
                                        the character string which is remembered as the name
           type_name
                                        (string)
int MPI_Type_set_name(MPI_Datatype type, char *type_name)
                                                                                           11
MPI_TYPE_SET_NAME(TYPE, TYPE_NAME, IERROR)
    INTEGER TYPE, IERROR
                                                                                           12
                                                                                           13
    CHARACTER*(*) TYPE_NAME
                                                                                           14
{void MPI::Datatype::Set_name(const char* type_name) (binding deprecated, see
                                                                                           15
               Section 15.2) }
                                                                                           16
                                                                                           18
MPI_TYPE_GET_NAME (type, type_name, resultlen)
                                                                                           19
                                                                                           20
  IN
                                        datatype whose name is to be returned (handle)
            type
                                                                                           21
  OUT
                                        the name previously stored on the datatype, or a empty
           type_name
                                                                                           22
                                        string if no such name exists (string)
                                                                                           23
  OUT
            resultlen
                                        length of returned name (integer)
                                                                                           24
                                                                                           25
                                                                                           26
int MPI_Type_get_name(MPI_Datatype type, char *type_name, int *resultlen)
                                                                                           27
MPI_TYPE_GET_NAME(TYPE, TYPE_NAME, RESULTLEN, IERROR)
                                                                                           28
    INTEGER TYPE, RESULTLEN, IERROR
                                                                                           29
    CHARACTER*(*) TYPE_NAME
                                                                                           30
                                                                                           31
{void MPI::Datatype::Get_name(char* type_name, int& resultlen) const
               (binding deprecated, see Section 15.2) }
    Named predefined datatypes have the default names of the datatype name. For exam-
                                                                                           34
ple, MPI_WCHAR has the default name of MPI_WCHAR.
                                                                                           35
    The following functions are used for setting and getting names of windows.
                                                                                           36
                                                                                           37
                                                                                           38
MPI_WIN_SET_NAME (win, win_name)
                                                                                           39
  INOUT
                                        window whose identifier is to be set (handle)
           win
                                                                                           41
  IN
           win_name
                                        the character string which is remembered as the name
                                                                                           42
                                        (string)
                                                                                           43
                                                                                           44
int MPI_Win_set_name(MPI_Win win, char *win_name)
                                                                                           45
MPI_WIN_SET_NAME(WIN, WIN_NAME, IERROR)
                                                                                           46
    INTEGER WIN, IERROR
                                                                                           47
    CHARACTER*(*) WIN_NAME
```

```
1
     {void MPI::Win::Set_name(const char* win_name) (binding deprecated, see
2
                     Section 15.2)
3
4
5
     MPI_WIN_GET_NAME (win, win_name, resultlen)
6
                                             window whose name is to be returned (handle)
       IN
                 win
7
       OUT
8
                 win_name
                                             the name previously stored on the window, or a empty
9
                                             string if no such name exists (string)
10
       OUT
                 resultlen
                                             length of returned name (integer)
11
12
     int MPI_Win_get_name(MPI_Win win, char *win_name, int *resultlen)
13
14
     MPI_WIN_GET_NAME(WIN, WIN_NAME, RESULTLEN, IERROR)
15
          INTEGER WIN, RESULTLEN, IERROR
16
          CHARACTER*(*) WIN_NAME
17
     {void MPI::Win::Get_name(char* win_name, int& resultlen) const (binding
18
                     deprecated, see Section 15.2) }
19
```

### 6.9 Formalizing the Loosely Synchronous Model

In this section, we make further statements about the loosely synchronous model, with particular attention to intra-communication.

#### 6.9.1 Basic Statements

When a caller passes a communicator (that contains a context and group) to a callee, that communicator must be free of side effects throughout execution of the subprogram: there should be no active operations on that communicator that might involve the process. This provides one model in which libraries can be written, and work "safely." For libraries so designated, the callee has permission to do whatever communication it likes with the communicator, and under the above guarantee knows that no other communications will interfere. Since we permit good implementations to create new communicators without synchronization (such as by preallocated contexts on communicators), this does not impose a significant overhead.

This form of safety is analogous to other common computer-science usages, such as passing a descriptor of an array to a library routine. The library routine has every right to expect such a descriptor to be valid and modifiable.

### 6.9.2 Models of Execution

In the loosely synchronous model, transfer of control to a **parallel procedure** is effected by having each executing process invoke the procedure. The invocation is a collective operation: it is executed by all processes in the execution group, and invocations are similarly ordered at all processes. However, the invocation need not be synchronized.

We say that a parallel procedure is *active* in a process if the process belongs to a group that may collectively execute the procedure, and some member of that group is currently

executing the procedure code. If a parallel procedure is active in a process, then this process may be receiving messages pertaining to this procedure, even if it does not currently execute the code of this procedure.

#### Static communicator allocation

This covers the case where, at any point in time, at most one invocation of a parallel procedure can be active at any process, and the group of executing processes is fixed. For example, all invocations of parallel procedures involve all processes, processes are single-threaded, and there are no recursive invocations.

In such a case, a communicator can be statically allocated to each procedure. The static allocation can be done in a preamble, as part of initialization code. If the parallel procedures can be organized into libraries, so that only one procedure of each library can be concurrently active in each processor, then it is sufficient to allocate one communicator per library.

### Dynamic communicator allocation

Calls of parallel procedures are well-nested if a new parallel procedure is always invoked in a subset of a group executing the same parallel procedure. Thus, processes that execute the same parallel procedure have the same execution stack.

In such a case, a new communicator needs to be dynamically allocated for each new invocation of a parallel procedure. The allocation is done by the caller. A new communicator can be generated by a call to MPI\_COMM\_DUP, if the callee execution group is identical to the caller execution group, or by a call to MPI\_COMM\_SPLIT if the caller execution group is split into several subgroups executing distinct parallel routines. The new communicator is passed as an argument to the invoked routine.

The need for generating a new communicator at each invocation can be alleviated or avoided altogether in some cases: If the execution group is not split, then one can allocate a stack of communicators in a preamble, and next manage the stack in a way that mimics the stack of recursive calls.

One can also take advantage of the well-ordering property of communication to avoid confusing caller and callee communication, even if both use the same communicator. To do so, one needs to abide by the following two rules:

- messages sent before a procedure call (or before a return from the procedure) are also received before the matching call (or return) at the receiving end;
- messages are always selected by source (no use is made of MPI\_ANY\_SOURCE).

#### The General case

In the general case, there may be multiple concurrently active invocations of the same parallel procedure within the same group; invocations may not be well-nested. A new communicator needs to be created for each invocation. It is the user's responsibility to make sure that, should two distinct parallel procedures be invoked concurrently on overlapping sets of processes, then communicator creation be properly coordinated.

## Chapter 7

# **Process Topologies**

### 7.1 Introduction

This chapter discusses the MPI topology mechanism. A topology is an extra, optional attribute that one can give to an intra-communicator; topologies cannot be added to inter-communicators. A topology can provide a convenient naming mechanism for the processes of a group (within a communicator), and additionally, may assist the runtime system in mapping the processes onto hardware.

As stated in Chapter 6, a process group in MPI is a collection of n processes. Each process in the group is assigned a rank between 0 and n-1. In many parallel applications a linear ranking of processes does not adequately reflect the logical communication pattern of the processes (which is usually determined by the underlying problem geometry and the numerical algorithm used). Often the processes are arranged in topological patterns such as two- or three-dimensional grids. More generally, the logical process arrangement is described by a graph. In this chapter we will refer to this logical process arrangement as the "virtual topology."

A clear distinction must be made between the virtual process topology and the topology of the underlying, physical hardware. The virtual topology can be exploited by the system in the assignment of processes to physical processors, if this helps to improve the communication performance on a given machine. How this mapping is done, however, is outside the scope of MPI. The description of the virtual topology, on the other hand, depends only on the application, and is machine-independent. The functions that are described in this chapter deal only with machine-independent mapping.

Rationale. Though physical mapping is not discussed, the existence of the virtual topology information may be used as advice by the runtime system. There are well-known techniques for mapping grid/torus structures to hardware topologies such as hypercubes or grids. For more complicated graph structures good heuristics often yield nearly optimal results [32]. On the other hand, if there is no way for the user to specify the logical process arrangement as a "virtual topology," a random mapping is most likely to result. On some machines, this will lead to unnecessary contention in the interconnection network. Some details about predicted and measured performance improvements that result from good process-to-processor mapping on modern wormhole-routing architectures can be found in [10, 11].

Besides possible performance benefits, the virtual topology can function as a convenient, process-naming structure, with significant benefits for program readability and

notational power in message-passing programming. (End of rationale.)

### 7.2 Virtual Topologies

The communication pattern of a set of processes can be represented by a graph. The nodes represent processes, and the edges connect processes that communicate with each other. MPI provides message-passing between any pair of processes in a group. There is no requirement for opening a channel explicitly. Therefore, a "missing link" in the user-defined process graph does not prevent the corresponding processes from exchanging messages. It means rather that this connection is neglected in the virtual topology. This strategy implies that the topology gives no convenient way of naming this pathway of communication. Another possible consequence is that an automatic mapping tool (if one exists for the runtime environment) will not take account of this edge when mapping.

Specifying the virtual topology in terms of a graph is sufficient for all applications. However, in many applications the graph structure is regular, and the detailed set-up of the graph would be inconvenient for the user and might be less efficient at run time. A large fraction of all parallel applications use process topologies like rings, two- or higher-dimensional grids, or tori. These structures are completely defined by the number of dimensions and the numbers of processes in each coordinate direction. Also, the mapping of grids and tori is generally an easier problem then that of general graphs. Thus, it is desirable to address these cases explicitly.

Process coordinates in a Cartesian structure begin their numbering at 0. Row-major numbering is always used for the processes in a Cartesian structure. This means that, for example, the relation between group rank and coordinates for four processes in a  $(2 \times 2)$  grid is as follows.

```
coord (0,0): rank 0
coord (0,1): rank 1
coord (1,0): rank 2
coord (1,1): rank 3
```

### 7.3 Embedding in MPI

The support for virtual topologies as defined in this chapter is consistent with other parts of MPI, and, whenever possible, makes use of functions that are defined elsewhere. Topology information is associated with communicators. It is added to communicators using the caching mechanism described in Chapter 6.

### 7.4 Overview of the Functions

The functions MPI\_GRAPH\_CREATE, MPI\_DIST\_GRAPH\_CREATE\_ADJACENT, MPI\_DIST\_GRAPH\_CREATE and MPI\_CART\_CREATE are used to create general (graph) virtual topologies and Cartesian topologies, respectively. These topology creation functions are collective. As with other collective calls, the program must be written to work correctly, whether the call synchronizes or not.

The topology creation functions take as input an existing communicator comm\_old, which defines the set of processes on which the topology is to be mapped. For

5

6 7

9

10 11

12

13

14

15

16 17

18

19

20

21

22

23

24

26

27

28

29

30

31

33

34

35

36

37 38 39

MPI\_GRAPH\_CREATE and MPI\_CART\_CREATE, all input arguments must have identical values on all processes of the group of comm\_old. For MPI\_DIST\_GRAPH\_CREATE\_ADJACENT <sup>2</sup> and MPI\_DIST\_GRAPH\_CREATE the input communication graph is distributed across the calling processes. Therefore the processes provide different values for the arguments specifying the graph. However, all processes must give the same value for reorder and the info argument. In all cases, a new communicator comm\_topol is created that carries the topological structure as cached information (see Chapter 6). In analogy to function MPI\_COMM\_CREATE, no cached information propagates from comm\_old to comm\_topol.

MPI\_CART\_CREATE can be used to describe Cartesian structures of arbitrary dimension. For each coordinate direction one specifies whether the process structure is periodic or not. Note that an n-dimensional hypercube is an n-dimensional torus with 2 processes per coordinate direction. Thus, special support for hypercube structures is not necessary. The local auxiliary function MPI\_DIMS\_CREATE can be used to compute a balanced distribution of processes among a given number of dimensions.

Rationale. Similar functions are contained in EXPRESS [12] and PARMACS. (End of rationale.)

The function MPI\_TOPO\_TEST can be used to inquire about the topology associated with a communicator. The topological information can be extracted from the communicator using the functions MPI\_GRAPHDIMS\_GET and MPI\_GRAPH\_GET, for general graphs, and MPI\_CARTDIM\_GET and MPI\_CART\_GET, for Cartesian topologies. Several additional functions are provided to manipulate Cartesian topologies: the functions MPI\_CART\_RANK and MPI\_CART\_COORDS translate Cartesian coordinates into a group rank, and viceversa; the function MPI\_CART\_SUB can be used to extract a Cartesian subspace (analogous to MPI\_COMM\_SPLIT). The function MPI\_CART\_SHIFT provides the information needed to communicate with neighbors in a Cartesian dimension. The two functions MPI\_GRAPH\_NEIGHBORS\_COUNT and MPI\_GRAPH\_NEIGHBORS can be used to extract the neighbors of a node in a graph. For distributed graphs, the functions MPI\_DIST\_NEIGHBORS\_COUNT and MPI\_DIST\_NEIGHBORS can be used to extract the neighbors of the calling node. The function MPI\_CART\_SUB is collective over the input communicator's group; all other functions are local.

Two additional functions, MPI\_GRAPH\_MAP and MPI\_CART\_MAP are presented in the last section. In general these functions are not called by the user directly. However, together with the communicator manipulation functions presented in Chapter 6, they are sufficient to implement all other topology functions. Section 7.5.8 outlines such an implementation.

### 7.5 Topology Constructors

### 7.5.1 Cartesian Constructor

### MPI\_CART\_CREATE(comm\_old, ndims, dims, periods, reorder, comm\_cart)

IN	comm_old	input communicator (handle)
IN	ndims	number of dimensions of Cartesian grid (integer)
IN	dims	integer array of size ndims specifying the number of processes in each dimension
IN	periods	logical array of size $ndims$ specifying whether the grid is periodic (true) or not (false) in each dimension
IN	reorder	ranking may be reordered (true) or not (false) (logical)
OUT	comm_cart	communicator with new Cartesian topology (handle)

MPI\_CART\_CREATE(COMM\_OLD, NDIMS, DIMS, PERIODS, REORDER, COMM\_CART, IERROR)
 INTEGER COMM\_OLD, NDIMS, DIMS(\*), COMM\_CART, IERROR
 LOGICAL PERIODS(\*), REORDER

MPI\_CART\_CREATE returns a handle to a new communicator to which the Cartesian topology information is attached. If reorder = false then the rank of each process in the new group is identical to its rank in the old group. Otherwise, the function may reorder the processes (possibly so as to choose a good embedding of the virtual topology onto the physical machine). If the total size of the Cartesian grid is smaller than the size of the group of comm, then some processes are returned MPI\_COMM\_NULL, in analogy to MPI\_COMM\_SPLIT. If ndims is zero then a zero-dimensional Cartesian topology is created. The call is erroneous if it specifies a grid that is larger than the group size or if ndims is negative.

### 7.5.2 Cartesian Convenience Function: MPI\_DIMS\_CREATE

For Cartesian topologies, the function MPI\_DIMS\_CREATE helps the user select a balanced distribution of processes per coordinate direction, depending on the number of processes in the group to be balanced and optional constraints that can be specified by the user. One use is to partition all the processes (the size of MPI\_COMM\_WORLD's group) into an n-dimensional topology.

### MPI\_DIMS\_CREATE(nnodes, ndims, dims)

IN	nnodes	number of nodes in a grid (integer)
IN	ndims	number of Cartesian dimensions (integer)
INOUT	dims	integer array of size ndims specifying the number of
		nodes in each dimension

int MPI\_Dims\_create(int nnodes, int ndims, int \*dims)

MPI\_DIMS\_CREATE(NNODES, NDIMS, DIMS, IERROR)
 INTEGER NNODES, NDIMS, DIMS(\*), IERROR

The entries in the array dims are set to describe a Cartesian grid with ndims dimensions and a total of nnodes nodes. The dimensions are set to be as close to each other as possible, using an appropriate divisibility algorithm. The caller may further constrain the operation of this routine by specifying elements of array dims. If dims[i] is set to a positive number, the routine will not modify the number of nodes in dimension i; only those entries where dims[i] = 0 are modified by the call.

Negative input values of dims[i] are erroneous. An error will occur if nnodes is not a multiple of  $\prod_{i,dims[i]\neq 0} dims[i]$ .

For dims[i] set by the call, dims[i] will be ordered in non-increasing order. Array dims is suitable for use as input to routine MPI\_CART\_CREATE. MPI\_DIMS\_CREATE is local.

### Example 7.1

dims	function call	dims
before call		on return
(0,0)	MPI_DIMS_CREATE(6, 2, dims)	(3,2)
(0,0)	MPI_DIMS_CREATE(7, 2, dims)	(7,1)
(0,3,0)	MPI_DIMS_CREATE(6, 3, dims)	(2,3,1)
(0,3,0)	MPI_DIMS_CREATE(7, 3, dims)	erroneous call

### 7.5.3 General (Graph) Constructor

MPI_GRAPH_CF	$REATE(comm_{-})$	old, nnodes,	index, edges	, reorder,	comm_graph	ı)

IN	comm_old	input communicator (handle)
IN	nnodes	number of nodes in graph (integer)
IN	index	array of integers describing node degrees (see below)
IN	edges	array of integers describing graph edges (see below)
IN	reorder	${\rm ranking\ may\ be\ reordered\ (true)\ or\ not\ (false)\ (logical)}$
OUT	comm_graph	communicator with graph topology added (handle)

INTEGER COMM\_OLD, NNODES, INDEX(\*), EDGES(\*), COMM\_GRAPH, IERROR LOGICAL REORDER

MPI\_GRAPH\_CREATE returns a handle to a new communicator to which the graph topology information is attached. If reorder = false then the rank of each process in the new group is identical to its rank in the old group. Otherwise, the function may reorder the processes. If the size, nnodes, of the graph is smaller than the size of the group of comm, then some processes are returned MPI\_COMM\_NULL, in analogy to MPI\_CART\_CREATE and MPI\_COMM\_SPLIT. If the graph is empty, i.e., nnodes == 0, then MPI\_COMM\_NULL is returned in all processes. The call is erroneous if it specifies a graph that is larger than the group size of the input communicator.

The three parameters nnodes, index and edges define the graph structure. nnodes is the number of nodes of the graph. The nodes are numbered from 0 to nnodes-1. The i-th entry of array index stores the total number of neighbors of the first i graph nodes. The lists of neighbors of nodes 0, 1, ..., nnodes-1 are stored in consecutive locations in array edges. The array edges is a flattened representation of the edge lists. The total number of entries in index is nnodes and the total number of entries in edges is equal to the number of graph edges.

The definitions of the arguments nnodes, index, and edges are illustrated with the following simple example.

**Example 7.2** Assume there are four processes 0, 1, 2, 3 with the following adjacency matrix:

pr	ocess	neighbors
	0	1, 3
	1	0
	2	3
	3	0, 2

Then, the input arguments are:

```
nnodes = 4

index = 2, 3, 4, 6

edges = 1, 3, 0, 3, 0, 2
```

Thus, in C, index[0] is the degree of node zero, and index[i] - index[i-1] is the degree of node i, i=1, ..., nnodes-1; the list of neighbors of node zero is stored in edges[j], for  $0 \le j \le index[0] - 1$  and the list of neighbors of node i, i > 0, is stored in edges[j], index[i-1]  $\le j \le index[i] - 1$ .

In Fortran, index(1) is the degree of node zero, and index(i+1) - index(i) is the degree of node i, i=1, ..., nnodes-1; the list of neighbors of node zero is stored in edges(j), for  $1 \le j \le index(1)$  and the list of neighbors of node i, i > 0, is stored in edges(j), index(i) +  $1 \le j \le index(i+1)$ .

A single process is allowed to be defined multiple times in the list of neighbors of a process (i.e., there may be multiple edges between two processes). A process is also allowed to be a neighbor to itself (i.e., a self loop in the graph). The adjacency matrix is allowed to be non-symmetric.

Advice to users. Performance implications of using multiple edges or a non-symmetric adjacency matrix are not defined. The definition of a node-neighbor edge does not imply a direction of the communication. (*End of advice to users.*)

Advice to implementors. The following topology information is likely to be stored with a communicator:

- Type of topology (Cartesian/graph),
- For a Cartesian topology:
  - 1. ndims (number of dimensions),
  - 2. dims (numbers of processes per coordinate direction),
  - 3. periods (periodicity information),
  - 4. own\_position (own position in grid, could also be computed from rank and dims)
- For a graph topology:
  - 1. index,
  - 2. edges,

which are the vectors defining the graph structure.

For a graph structure the number of nodes is equal to the number of processes in the group. Therefore, the number of nodes does not have to be stored explicitly. An additional zero entry at the start of array index simplifies access to the topology information. (*End of advice to implementors*.)

7.5.4

Distributed (Graph) Constructor

munication will occur between other pairs of processes.

The general graph constructor assumes that each process passes the full (global) communication graph to the call. This limits the scalability of this constructor. With the distributed graph interface, the communication graph is specified in a fully distributed fashion. Each process specifies only the part of the communication graph of which it is aware. Typically, this could be the set of processes from which the process will eventually receive or get data, or the set of processes to which the process will send or put data, or some combination of such edges. Two different interfaces can be used to create a distributed graph topology. MPI\_DIST\_GRAPH\_CREATE\_ADJACENT creates a distributed graph communicator with each process specifying all of its incoming and outgoing (adjacent) edges in the logical communication graph and thus requires minimal communication during creation. MPI\_DIST\_GRAPH\_CREATE provides full flexibility, and processes can indicate that com-

To provide better possibilities for optimization by the MPI library, the distributed graph constructors permit weighted communication edges and take an info argument that can further influence process reordering or other optimizations performed by the MPI library. For example, hints can be provided on how edge weights are to be interpreted, the quality of the reordering, and/or the time permitted for the MPI library to process the graph.

MPI\_DIST\_GRAPH\_CREATE\_ADJACENT(comm\_old, indegree, sources, sourceweights, out-degree, destinations, destweights, info, reorder, comm\_dist\_graph)

		•
IN	comm_old	input communicator (handle)
IN	indegree	size of sources and source weights arrays (non-negative integer) $$
IN	sources	ranks of processes for which the calling process is a destination (array of non-negative integers)
IN	sourceweights	weights of the edges into the calling process (array of non-negative integers)
IN	outdegree	size of destinations and destweights arrays (non-negative integer) $$
IN	destinations	ranks of processes for which the calling process is a source (array of non-negative integers)
IN	destweights	weights of the edges out of the calling process (array of non-negative integers)
IN	info	hints on optimization and interpretation of weights (handle)
IN	reorder	the ranks may be reordered (true) or not (false) (logical)
OUT	comm_dist_graph	communicator with distributed graph topology (handle) $$

```
int destinations[], int destweights[], MPI_Info info,
              int reorder, MPI_Comm *comm_dist_graph)
MPI_DIST_GRAPH_CREATE_ADJACENT(COMM_OLD, INDEGREE, SOURCES, SOURCEWEIGHTS,
             OUTDEGREE, DESTINATIONS, DESTWEIGHTS, INFO, REORDER,
             COMM_DIST_GRAPH, IERROR)
    INTEGER COMM_OLD, INDEGREE, SOURCES(*), SOURCEWEIGHTS(*), OUTDEGREE,
        DESTINATIONS(*), DESTWEIGHTS(*), INFO, COMM_DIST_GRAPH, IERROR
    LOGICAL REORDER
{MPI::Distgraphcomm MPI::Intracomm::Dist_graph_create_adjacent(int
              indegree, const int sources[], const int sourceweights[],
              int outdegree, const int destinations[],
              const int destweights[], const MPI::Info& info, bool reorder)
              const (binding deprecated, see Section 15.2) }
{MPI::Distgraphcomm
             MPI::Intracomm::Dist_graph_create_adjacent(int indegree,
              const int sources[], int outdegree, const int destinations[],
              const MPI::Info& info, bool reorder) const (binding deprecated,
              see Section 15.2) }
```

MPI\_DIST\_GRAPH\_CREATE\_ADJACENT returns a handle to a new communicator to which the distributed graph topology information is attached. Each process passes all information about the edges to its neighbors in the virtual distributed graph topology. The calling processes must ensure that each edge of the graph is described in the source and in the destination process with the same weights. If there are multiple edges for a given (source,dest) pair, then the sequence of the weights of these edges does not matter. The complete communication topology is the combination of all edges shown in the sources arrays of all processes in comm\_old, which must be identical to the combination of all edges shown in the destinations arrays. Source and destination ranks must be process ranks of comm\_old. This allows a fully distributed specification of the communication graph. Isolated processes (i.e., processes with no outgoing or incoming edges, that is, processes that have specified indegree and outdegree as zero and that thus do not occur as source or destination rank in the graph specification) are allowed.

The call creates a new communicator comm\_dist\_graph of distributed graph topology type to which topology information has been attached. The number of processes in comm\_dist\_graph is identical to the number of processes in comm\_old. The call to MPI\_DIST\_GRAPH\_CREATE\_ADJACENT is collective.

Weights are specified as non-negative integers and can be used to influence the process remapping strategy and other internal MPI optimizations. For instance, approximate count arguments of later communication calls along specific edges could be used as their edge weights. Multiplicity of edges can likewise indicate more intense communication between pairs of processes. However, the exact meaning of edge weights is not specified by the MPI standard and is left to the implementation. In C or Fortran, an application can supply the special value MPI\_UNWEIGHTED for the weight array to indicate that all edges have the same (effectively no) weight. In C++, this constant does not exist and the weight arguments may be omitted from the argument list. It is erroneous to supply MPI\_UNWEIGHTED, or in C++ omit the weight arrays, for some but not all processes of comm\_old. Note that

MPI\_UNWEIGHTED is not a special weight value; rather it is a special value for the total array argument. In C, one would expect it to be NULL. In Fortran, MPI\_UNWEIGHTED is an object like MPI\_BOTTOM (not usable for initialization or assignment). See Section 2.5.4.

The meaning of the  ${\sf info}$  and  ${\sf reorder}$  arguments is defined in the description of the following routine.

# MPI\_DIST\_GRAPH\_CREATE(comm\_old, n, sources, degrees, destinations, weights, info, reorder, comm\_dist\_graph)

9	order, com	m_dist_graph)	
10	IN	comm_old	input communicator (handle)
11 12 13	IN	n	number of source nodes for which this process specifies edges (non-negative integer)
14 15	IN	sources	array containing the $n$ source nodes for which this process specifies edges (array of non-negative integers) $$
16 17 18	IN	degrees	array specifying the number of destinations for each source node in the source node array (array of non-negative integers)
19 20	IN	destinations	destination nodes for the source nodes in the source node array (array of non-negative integers)
21 22 23	IN	weights	weights for source to destination edges (array of non-negative integers)
24 25	IN	info	hints on optimization and interpretation of weights (handle)
26 27	IN	reorder	the process may be reordered (true) or not (false) (logical)
28 29 30	OUT	comm_dist_graph	communicator with distributed graph topology added (handle) $$
31 32 33 34	int MPI_D	int degrees[], int de	comm_old, int n, int sources[], estinations[], int weights[], eorder, MPI_Comm *comm_dist_graph)
35 36 37 38 39	INTEG WEIGH	INFO, REORDER, COMM_I	), DEGREES(*), DESTINATIONS(*),
40 41 42 43 44	{MPI::Dis	const int sources[], destinations[], const	<pre>::Dist_graph_create(int n, const int degrees[], const int t int weights[], const MPI::Info&amp; info, (binding deprecated, see Section 15.2) }</pre>
45 46 47 48	{MPI::Dis	<pre>const int sources[],</pre>	ns[], const MPI::Info& info, bool reorder)

MPI\_DIST\_GRAPH\_CREATE returns a handle to a new communicator to which the distributed graph topology information is attached. Concretely, each process calls the constructor with a set of directed (source, destination) communication edges as described below. Every process passes an array of n source nodes in the sources array. For each source node, a non-negative number of destination nodes is specified in the degrees array. The destination nodes are stored in the corresponding consecutive segment of the destinations array. More precisely, if the i-th node in sources is s, this specifies degrees[i] edges (s,d) with d of the j-th such edge stored in destinations[degrees[0]+...+degrees[i-1]+i]. The weight of this edge is stored in weights[degrees[0]+...+degrees[i-1]+j]. Both the sources and the destinations arrays may contain the same node more than once, and the order in which nodes are listed as destinations or sources is not significant. Similarly, different processes may specify edges with the same source and destination nodes. Source and destination nodes must be process ranks of comm\_old. Different processes may specify different numbers of source and destination nodes, as well as different source to destination edges. This allows a fully distributed specification of the communication graph. Isolated processes (i.e., processes with no outgoing or incoming edges, that is, processes that do not occur as source or destination node in the graph specification) are allowed.

The call creates a new communicator comm\_dist\_graph of distributed graph topology type to which topology information has been attached. The number of processes in comm\_dist\_graph is identical to the number of processes in comm\_old. The call to MPI\_Dist\_graph\_create is collective.

If reorder = false, all processes will have the same rank in comm\_dist\_graph as in comm\_old. If reorder = true then the MPI library is free to remap to other processes (of comm\_old) in order to improve communication on the edges of the communication graph. The weight associated with each edge is a hint to the MPI library about the amount or intensity of communication on that edge, and may be used to compute a "best" reordering.

Weights are specified as non-negative integers and can be used to influence the process remapping strategy and other internal MPI optimizations. For instance, approximate count arguments of later communication calls along specific edges could be used as their edge weights. Multiplicity of edges can likewise indicate more intense communication between pairs of processes. However, the exact meaning of edge weights is not specified by the MPI standard and is left to the implementation. In C or Fortran, an application can supply the special value MPI\_UNWEIGHTED for the weight array to indicate that all edges have the same (effectively no) weight. In C++, this constant does not exist and the weights argument may be omitted from the argument list. It is erroneous to supply MPI\_UNWEIGHTED, or in C++ omit the weight arrays, for some but not all processes of comm\_old. Note that MPI\_UNWEIGHTED is not a special weight value; rather it is a special value for the total array argument. In C, one would expect it to be NULL. In Fortran, MPI\_UNWEIGHTED is an object like MPI\_BOTTOM (not usable for initialization or assignment). See Section 2.5.4

The meaning of the weights argument can be influenced by the info argument. Info arguments can be used to guide the mapping; possible options include minimizing the maximum number of edges between processes on different SMP nodes, or minimizing the sum of all such edges. An MPI implementation is not obliged to follow specific hints, and it is valid for an MPI implementation not to do any reordering. An MPI implementation may specify more info key-value pairs. All processes must specify the same set of key-value info pairs.

 supported key-value info pairs. MPI\_INFO\_NULL is always valid, and may indicate the default creation of the distributed graph topology to the MPI library.

An implementation does not explicitly need to construct the topology from its distributed parts. However, all processes can construct the full topology from the distributed specification and use this in a call to MPI\_GRAPH\_CREATE to create the topology. This may serve as a reference implementation of the functionality, and may be acceptable for small communicators. However, a scalable high-quality implementation would save the topology graph in a distributed way. (*End of advice to implementors*.)

**Example 7.3** As for Example 7.2, assume there are four processes 0, 1, 2, 3 with the following adjacency matrix and unit edge weights:

process	neighbors
0	1, 3
1	0
2	3
3	0, 2

With MPI\_DIST\_GRAPH\_CREATE, this graph could be constructed in many different ways. One way would be that each process specifies its outgoing edges. The arguments per process would be:

process	n	sources	degrees	destinations	weights
0	1	0	2	1,3	1,1
1	1	1	1	0	1
2	1	2	1	3	1
3	1	3	2	0,2	1,1

Another way would be to pass the whole graph on process 0, which could be done with the following arguments per process:

process	n	sources	degrees	destinations	weights
0	4	0,1,2,3	2,1,1,2	1,3,0,3,0,2	1,1,1,1,1,1
1	0	-	_	-	_
2	0	_	_	-	_
3	0	_	_	-	

In both cases above, the application could supply MPI\_UNWEIGHTED instead of explicitly providing identical weights.

MPI\_DIST\_GRAPH\_CREATE\_ADJACENT could be used to specify this graph using the following arguments:

process	indegree	sources	sourceweights	outdegree	destinations	destweights
0	2	1,3	1,1	2	1,3	1,1
1	1	0	1	1	0	1
2	1	3	1	1	3	1
3	2	0,2	1,1	2	0,2	1,1

6

11

12

13

14 15

16

18

19 20

21

22

23 24

25

26

27 28

29

30

31

33 34

35

36

37

38 39

41 42

43

**Example 7.4** A two-dimensional PxQ torus where all processes communicate along the dimensions and along the diagonal edges. This cannot be modelled with Cartesian topologies, but can easily be captured with MPI\_DIST\_GRAPH\_CREATE as shown in the following code. In this example, the communication along the dimensions is twice as heavy as the communication along the diagonals:

```
/*
Input:
           dimensions P, Q
Condition: number of processes equal to P*Q; otherwise only
           ranks smaller than P*Q participate
*/
int rank, x, y;
int sources[1], degrees[1];
int destinations[8], weights[8];
MPI_Comm_rank(MPI_COMM_WORLD, &rank);
/* get x and y dimension */
y=rank/P; x=rank%P;
/* get my communication partners along x dimension */
destinations[0] = P*y+(x+1)%P; weights[0] = 2;
destinations[1] = P*y+(P+x-1)%P; weights[1] = 2;
/* get my communication partners along y dimension */
destinations[2] = P*((y+1)\%Q)+x; weights[2] = 2;
destinations[3] = P*((Q+y-1)\%Q)+x; weights[3] = 2;
/* get my communication partners along diagonals */
destinations[4] = P*((y+1)\%Q)+(x+1)\%P; weights[4] = 1;
destinations[5] = P*((Q+y-1)\%Q)+(x+1)\%P; weights[5] = 1;
destinations[6] = P*((y+1)\%Q)+(P+x-1)\%P; weights[6] = 1;
destinations[7] = P*((Q+y-1)%Q)+(P+x-1)%P; weights[7] = 1;
sources[0] = rank;
degrees[0] = 8;
MPI_Dist_graph_create(MPI_COMM_WORLD, 1, sources, degrees, destinations,
                      weights, MPI_INFO_NULL, 1, comm_dist_graph)
```

### 7.5.5 Topology Inquiry Functions

If a topology has been defined with one of the above functions, then the topology information can be looked up using inquiry functions. They all are local calls.

2

3

5

7

36

37

38

```
MPI_TOPO_TEST(comm, status)
       IN
                                             communicator (handle)
                  comm
       OUT
                 status
                                             topology type of communicator comm (state)
4
6
     int MPI_Topo_test(MPI_Comm comm, int *status)
     MPI_TOPO_TEST(COMM, STATUS, IERROR)
8
          INTEGER COMM, STATUS, IERROR
9
10
     {int MPI::Comm::Get_topology() const (binding deprecated, see Section 15.2) }
11
         The function MPI_TOPO_TEST returns the type of topology that is assigned to a
12
     communicator.
13
         The output value status is one of the following:
14
15
       MPI_GRAPH
                                               graph topology
16
       MPI_CART
                                               Cartesian topology
17
       MPI_DIST_GRAPH
                                               distributed graph topology
18
                                               no topology
       MPI_UNDEFINED
19
20
21
     MPI_GRAPHDIMS_GET(comm, nnodes, nedges)
22
       IN
                                             communicator for group with graph structure (handle)
                  comm
23
24
       OUT
                  nnodes
                                             number of nodes in graph (integer) (same as number
25
                                             of processes in the group)
26
       OUT
                  nedges
                                             number of edges in graph (integer)
27
28
     int MPI_Graphdims_get(MPI_Comm comm, int *nnodes, int *nedges)
29
30
     MPI_GRAPHDIMS_GET(COMM, NNODES, NEDGES, IERROR)
31
          INTEGER COMM, NNODES, NEDGES, IERROR
32
     {void MPI::Graphcomm::Get_dims(int nnodes[], int nedges[]) const (binding
33
                     deprecated, see Section 15.2) }
34
35
```

Functions MPI\_GRAPHDIMS\_GET and MPI\_GRAPH\_GET retrieve the graph-topology information that was associated with a communicator by MPI\_GRAPH\_CREATE.

The information provided by MPI\_GRAPHDIMS\_GET can be used to dimension the vectors index and edges correctly for the following call to MPI\_GRAPH\_GET.

MPI_GRAPH_GET(comm, maxindex, maxedges, index, edges)				
IN	comm	communicator with graph structure (handle)		
IN	maxindex	length of vector index in the calling program (integer)		
IN	maxedges	length of vector edges in the calling program (integer)		
OUT	index	array of integers containing the graph structure (for details see the definition of MPI_GRAPH_CREATE)		
OUT	edges	array of integers containing the graph structure		
<pre>int MPI_Graph_get(MPI_Comm comm, int maxindex, int maxedges, int *index,</pre>				

MPI\_GRAPH\_GET(COMM, MAXINDEX, MAXEDGES, INDEX, EDGES, IERROR)
INTEGER COMM, MAXINDEX, MAXEDGES, INDEX(\*), EDGES(\*), IERROR

### MPI\_CARTDIM\_GET(comm, ndims)

IN	comm	communicator with Cartesian structure (handle)
OUT	ndims	number of dimensions of the Cartesian structure (in-
		teger)

int MPI\_Cartdim\_get(MPI\_Comm comm, int \*ndims)

MPI\_CARTDIM\_GET(COMM, NDIMS, IERROR)
 INTEGER COMM, NDIMS, IERROR

{int MPI::Cartcomm::Get\_dim() const (binding deprecated, see Section 15.2) }

The functions MPI\_CARTDIM\_GET and MPI\_CART\_GET return the Cartesian topology information that was associated with a communicator by MPI\_CART\_CREATE. If comm is associated with a zero-dimensional Cartesian topology, MPI\_CARTDIM\_GET returns ndims=0 and MPI\_CART\_GET will keep all output arguments unchanged.

39

40

41

42

43 44

45

46

47 48

```
1
     MPI_CART_GET(comm, maxdims, dims, periods, coords)
2
       IN
                  comm
                                              communicator with Cartesian structure (handle)
3
       IN
                  maxdims
                                              length of vectors dims, periods, and coords in the
4
                                              calling program (integer)
5
6
       OUT
                  dims
                                              number of processes for each Cartesian dimension (ar-
7
                                              ray of integer)
        OUT
                  periods
                                              periodicity (true/false) for each Cartesian dimension
9
                                              (array of logical)
10
       OUT
                  coords
                                              coordinates of calling process in Cartesian structure
11
                                               (array of integer)
12
13
14
      int MPI_Cart_get(MPI_Comm comm, int maxdims, int *dims, int *periods,
15
                     int *coords)
16
     MPI_CART_GET(COMM, MAXDIMS, DIMS, PERIODS, COORDS, IERROR)
17
          INTEGER COMM, MAXDIMS, DIMS(*), COORDS(*), IERROR
18
          LOGICAL PERIODS(*)
19
      {void MPI::Cartcomm::Get_topo(int maxdims, int dims[], bool periods[],
20
21
                     int coords[]) const (binding deprecated, see Section 15.2) }
22
23
24
     MPI_CART_RANK(comm, coords, rank)
25
       IN
                                              communicator with Cartesian structure (handle)
                  comm
26
       IN
                  coords
                                              integer array (of size ndims) specifying the Cartesian
27
                                              coordinates of a process
28
29
       OUT
                  rank
                                              rank of specified process (integer)
30
31
      int MPI_Cart_rank(MPI_Comm comm, int *coords, int *rank)
32
33
     MPI_CART_RANK(COMM, COORDS, RANK, IERROR)
34
          INTEGER COMM, COORDS(*), RANK, IERROR
35
      {int MPI::Cartcomm::Get_cart_rank(const int coords[]) const (binding
36
                     deprecated, see Section 15.2) }
37
```

For a process group with Cartesian structure, the function MPI\_CART\_RANK translates the logical process coordinates to process ranks as they are used by the point-to-point routines.

For dimension i with periods(i) = true, if the coordinate, coords(i), is out of range, that is, coords(i) < 0 or coords(i)  $\geq$  dims(i), it is shifted back to the interval 0  $\leq$  coords(i) < dims(i) automatically. Out-of-range coordinates are erroneous for non-periodic dimensions.

If comm is associated with a zero-dimensional Cartesian topology, coords is not significant and 0 is returned in rank.

MPI_CART_COORDS(comm, rank, maxdims, coords)				
IN	comm	communicator with Cartesian structure (handle)	2	
IN	rank	rank of a process within group of comm (integer)	4	
IN	maxdims	length of vector coords in the calling program (inte-	5	
		ger)	6	
OUT	coords	integer array (of size ndims) containing the Cartesian	7 8	
		coordinates of specified process (array of integers)	9	
int MPI_Ca	art_coords(MPI_Comm comm,	, int rank, int maxdims, int *coords)	10 11	
MPI CART (	COORDS(COMM, RANK, MAXDIN	MS. COORDS. IERROR)	12	
	ER COMM, RANK, MAXDIMS, (		13	
{void MPI	::Cartcomm::Get_coords(ir	nt rank, int maxdims, int coords[]) const	14 15	
	(binding deprecated, see		16	
The in	verse mapping, rank-to-coor	dinates translation is provided by	17	
MPI_CART			18 19	
		dimensional Cartesian topology,	20	
coords will	be unchanged.		21	
MDL CDAD	LL NEIGHBORG COUNT/		22	
	H_NEIGHBORS_COUNT(com	- ,	23 24	
IN	comm	communicator with graph topology (handle)	25	
IN	rank	rank of process in group of comm (integer)	26	
OUT	nneighbors	number of neighbors of specified process (integer)	27 28	
int MDI Croph poighborg count (MDI Comm comm int and int distribution)				
<pre>int MPI_Graph_neighbors_count(MPI_Comm comm, int rank, int *nneighbors)</pre>				
MPI_GRAPH_NEIGHBORS_COUNT(COMM, RANK, NNEIGHBORS, IERROR) INTEGER COMM, RANK, NNEIGHBORS, IERROR				
			32 33	
{int MPI:	$see \; Section \; 15.2) \; \}$	s_count(int rank) const (binding deprecated,	34	
	5cc 5cc.1011 10.2)		35	
			36	
MPI_GRAP	H_NEIGHBORS(comm, rank,	maxneighbors, neighbors)	37 38	
IN	comm	communicator with graph topology (handle)	39	
IN	rank	$\operatorname{rank} \ \operatorname{of} \ \operatorname{process} \ \operatorname{in} \ \operatorname{group} \ \operatorname{of} \ \operatorname{comm} \ (\operatorname{integer})$	40	
IN	maxneighbors	size of array neighbors (integer)	41 42	
OUT	neighbors	ranks of processes that are neighbors to specified pro-	43	
		cess (array of integer)	44	
int MDT C	annh naimhhar-(MDT Carrer	nown int work int wormstakers	45	
INT MPI_G	rapn_neignbors(MPI_Comm of int *neighbors)	comm, int rank, int maxneighbors,	46 47	
1110 110181101107				

MPI\_GRAPH\_NEIGHBORS(COMM, RANK, MAXNEIGHBORS, NEIGHBORS, IERROR)
INTEGER COMM, RANK, MAXNEIGHBORS, NEIGHBORS(\*), IERROR

MPI\_GRAPH\_NEIGHBORS\_COUNT and MPI\_GRAPH\_NEIGHBORS provide adjacency information for a general graph topology. The returned count and array of neighbors for the queried rank will both include *all* neighbors and reflect the same edge ordering as was specified by the original call to MPI\_GRAPH\_CREATE. Specifically,

MPI\_GRAPH\_NEIGHBORS\_COUNT and MPI\_GRAPH\_NEIGHBORS will return values based on the original index and edges array passed to MPI\_GRAPH\_CREATE (assuming that index[-1] effectively equals zero):

- The count returned from MPI\_GRAPH\_NEIGHBORS\_COUNT will be (index[rank] index[rank-1]).
- The neighbors array returned from MPI\_GRAPH\_NEIGHBORS will be edges[index[rank-1]] through edges[index[rank]-1].

**Example 7.5** Assume there are four processes 0, 1, 2, 3 with the following adjacency matrix (note that some neighbors are listed multiple times):

process	neighbors
0	1, 1, 3
1	0, 0
2	3
3	0, 2, 2

Thus, the input arguments to MPI\_GRAPH\_CREATE are:

```
\begin{array}{ll} \text{nnodes} = & 4 \\ \text{index} = & 3, 5, 6, 9 \\ \text{edges} = & 1, 1, 3, 0, 0, 3, 0, 2, 2 \end{array}
```

Therefore, calling MPI\_GRAPH\_NEIGHBORS\_COUNT and MPI\_GRAPH\_NEIGHBORS for each of the 4 processes will return:

Input rank	Count	Neighbors
0	3	1, 1, 3
1	2	0, 0
2	1	3
3	3	0, 2, 2

**Example 7.6** Suppose that comm is a communicator with a shuffle-exchange topology. The group has  $2^n$  members. Each process is labeled by  $a_1, \ldots, a_n$  with  $a_i \in \{0, 1\}$ , and has three neighbors: exchange  $(a_1, \ldots, a_n) = a_1, \ldots, a_{n-1}, \bar{a}_n$  ( $\bar{a} = 1 - a$ ), shuffle  $(a_1, \ldots, a_n) = a_2, \ldots, a_n, a_1$ , and unshuffle  $(a_1, \ldots, a_n) = a_n, a_1, \ldots, a_{n-1}$ . The graph adjacency list is illustrated below for n = 3.

1	ode	exchange	shuffle	unshuffle
		neighbors(1)	neighbors(2)	neighbors(3)
0	(000)	1	0	0
1	(001)	0	2	4
2	(010)	3	4	1
3	(011)	2	6	5
4	(100)	5	1	2
5	(101)	4	3	6
6	(110)	7	5	3
7	(111)	6	7	7

Suppose that the communicator **comm** has this topology associated with it. The following code fragment cycles through the three types of neighbors and performs an appropriate permutation for each.

```
C assume: each process has stored a real number A.
C extract neighborhood information
        CALL MPI_COMM_RANK(comm, myrank, ierr)
        CALL MPI_GRAPH_NEIGHBORS(comm, myrank, 3, neighbors, ierr)
C perform exchange permutation
        CALL MPI_SENDRECV_REPLACE(A, 1, MPI_REAL, neighbors(1), 0,
        + neighbors(1), 0, comm, status, ierr)
C perform shuffle permutation
        CALL MPI_SENDRECV_REPLACE(A, 1, MPI_REAL, neighbors(2), 0,
        + neighbors(3), 0, comm, status, ierr)
C perform unshuffle permutation
        CALL MPI_SENDRECV_REPLACE(A, 1, MPI_REAL, neighbors(3), 0,
        + neighbors(2), 0, comm, status, ierr)
```

MPI\_DIST\_GRAPH\_NEIGHBORS\_COUNT and MPI\_DIST\_GRAPH\_NEIGHBORS provide adjacency information for a distributed graph topology.

### MPI\_DIST\_GRAPH\_NEIGHBORS\_COUNT(comm, indegree, outdegree, weighted)

IN	comm	communicator with distributed graph topology (handle) $$
OUT	indegree	number of edges into this process (non-negative integer) $$
OUT	outdegree	number of edges out of this process (non-negative integer) $$
OUT	weighted	false if MPI_UNWEIGHTED was supplied during creation, true otherwise (logical)

MPI\_DIST\_GRAPH\_NEIGHBORS\_COUNT(COMM, INDEGREE, OUTDEGREE, WEIGHTED, IERROR)

```
1
          INTEGER COMM, INDEGREE, OUTDEGREE, IERROR
2
          LOGICAL WEIGHTED
3
     {void MPI::Distgraphcomm::Get_dist_neighbors_count(int rank,
4
                     int indegree[], int outdegree[], bool& weighted) const (binding
5
                     deprecated, see Section 15.2) }
6
7
8
     MPI_DIST_GRAPH_NEIGHBORS(comm, maxindegree, sources, sourceweights, maxoutdegree,
9
     destinations, destweights)
10
11
       IN
                                             communicator with distributed graph topology (han-
                 comm
12
                                             dle)
13
       IN
                 maxindegree
                                             size of sources and sourceweights arrays (non-negative
14
                                             integer)
15
       OUT
                                             processes for which the calling process is a destination
                 sources
16
                                             (array of non-negative integers)
17
18
       OUT
                 sourceweights
                                             weights of the edges into the calling process (array of
19
                                             non-negative integers)
20
       IN
                 maxoutdegree
                                             size of destinations and destweights arrays (non-negative
21
                                             integer)
22
                                             processes for which the calling process is a source (ar-
       OUT
                 destinations
23
                                             ray of non-negative integers)
24
       OUT
                 destweights
                                             weights of the edges out of the calling process (array
26
                                             of non-negative integers)
27
28
     int MPI_Dist_graph_neighbors(MPI_Comm comm, int maxindegree, int sources[],
29
                     int sourceweights[], int maxoutdegree, int destinations[],
30
                     int destweights[])
31
     MPI_DIST_GRAPH_NEIGHBORS(COMM, MAXINDEGREE, SOURCES, SOURCEWEIGHTS,
32
                    MAXOUTDEGREE, DESTINATIONS, DESTWEIGHTS, IERROR)
33
          INTEGER COMM, MAXINDEGREE, SOURCES(*), SOURCEWEIGHTS(*), MAXOUTDEGREE,
34
              DESTINATIONS(*), DESTWEIGHTS(*), IERROR
35
36
     {void MPI::Distgraphcomm::Get_dist_neighbors(int maxindegree,
37
                     int sources[], int sourceweights[], int maxoutdegree,
38
                     int destinations[], int destweights[]) (binding deprecated, see
39
                     Section 15.2)
40
          These calls are local. The number of edges into and out of the process returned by
41
     MPI_DIST_GRAPH_NEIGHBORS_COUNT are the total number of such edges given in the
42
     call to MPI_DIST_GRAPH_CREATE_ADJACENT or MPI_DIST_GRAPH_CREATE (poten-
43
     tially by processes other than the calling process in the case of
44
     MPI_DIST_GRAPH_CREATE). Multiply defined edges are all counted and returned by
45
     MPI_DIST_GRAPH_NEIGHBORS in some order. If MPI_UNWEIGHTED is supplied for
^{46}
47
     sourceweights or destweights or both, or if MPI_UNWEIGHTED was supplied during the con-
```

struction of the graph then no weight information is returned in that array or those arrays.

The only requirement on the order of values in sources and destinations is that two calls to the routine with same input argument comm will return the same sequence of edges. If maxindegree or maxoutdegree is smaller than the numbers returned by MPI\_DIST\_GRAPH\_NEIGHBOR\_COUNT, then only the first part of the full list is returned. Note, that the order of returned edges does need not to be identical to the order that was provided in the creation of comm for the case that MPI\_DIST\_GRAPH\_CREATE\_ADJACENT was used.

Advice to implementors. Since the query calls are defined to be local, each process needs to store the list of its neighbors with incoming and outgoing edges. Communication is required at the collective MPI\_DIST\_GRAPH\_CREATE call in order to compute the neighbor lists for each process from the distributed graph specification. (End of advice to implementors.)

#### 7.5.6 Cartesian Shift Coordinates

If the process topology is a Cartesian structure, an MPI\_SENDRECV operation is likely to be used along a coordinate direction to perform a shift of data. As input, MPI\_SENDRECV takes the rank of a source process for the receive, and the rank of a destination process for the send. If the function MPI\_CART\_SHIFT is called for a Cartesian process group, it provides the calling process with the above identifiers, which then can be passed to MPI\_SENDRECV. The user specifies the coordinate direction and the size of the step (positive or negative). The function is local.

#### MPI\_CART\_SHIFT(comm, direction, disp, rank\_source, rank\_dest)

```
IN
           comm
                                          communicator with Cartesian structure (handle)
IN
           direction
                                          coordinate dimension of shift (integer)
IN
           disp
                                          displacement (> 0: upwards shift, < 0: downwards
                                          shift) (integer)
OUT
           rank_source
                                          rank of source process (integer)
           rank_dest
OUT
                                          rank of destination process (integer)
```

```
MPI_CART_SHIFT(COMM, DIRECTION, DISP, RANK_SOURCE, RANK_DEST, IERROR)
INTEGER COMM, DIRECTION, DISP, RANK_SOURCE, RANK_DEST, IERROR
```

The direction argument indicates the coordinate dimension to be traversed by the shift. The dimensions are numbered from 0 to ndims-1, where ndims is the number of dimensions.

Depending on the periodicity of the Cartesian group in the specified coordinate direction, MPI\_CART\_SHIFT provides the identifiers for a circular or an end-off shift. In the case of an end-off shift, the value MPI\_PROC\_NULL may be returned in rank\_source or rank\_dest, indicating that the source or the destination for the shift is out of range.

48

1 It is erroneous to call MPI\_CART\_SHIFT with a direction that is either negative or 2 greater than or equal to the number of dimensions in the Cartesian communicator. This 3 implies that it is erroneous to call MPI\_CART\_SHIFT with a comm that is associated with 4 a zero-dimensional Cartesian topology. 5 Example 7.7 The communicator, comm, has a two-dimensional, periodic, Cartesian topol-6 ogy associated with it. A two-dimensional array of REALs is stored one element per process, 7 in variable A. One wishes to skew this array, by shifting column i (vertically, i.e., along the 8 column) by i steps. 9 10 11 C find process rank 12 CALL MPI\_COMM\_RANK(comm, rank, ierr) 13 C find Cartesian coordinates 14 CALL MPI\_CART\_COORDS(comm, rank, maxdims, coords, ierr) 15C compute shift source and destination 16 CALL MPI\_CART\_SHIFT(comm, 0, coords(2), source, dest, ierr) 17 C skew array 18 CALL MPI\_SENDRECV\_REPLACE(A, 1, MPI\_REAL, dest, 0, source, 0, comm, 19 status, ierr) 20 21 Advice to users. In Fortran, the dimension indicated by DIRECTION = i has DIMS(i+1) 22 nodes, where DIMS is the array that was used to create the grid. In C, the dimension 23 indicated by direction = i is the dimension specified by dims[i]. (End of advice to users.) 24 25 26 Partitioning of Cartesian structures 27 28 29 MPI\_CART\_SUB(comm, remain\_dims, newcomm) 30 IN comm communicator with Cartesian structure (handle) 31 IN remain\_dims the i-th entry of remain\_dims specifies whether the 32 33 i-th dimension is kept in the subgrid (true) or is drop-34 ped (false) (logical vector) 35 OUT communicator containing the subgrid that includes newcomm 36 the calling process (handle) 37 38 int MPI\_Cart\_sub(MPI\_Comm comm, int \*remain\_dims, MPI\_Comm \*newcomm) 39 40 MPI\_CART\_SUB(COMM, REMAIN\_DIMS, NEWCOMM, IERROR) 41 INTEGER COMM, NEWCOMM, IERROR 42 LOGICAL REMAIN\_DIMS(\*) 43 {MPI::Cartcomm MPI::Cartcomm::Sub(const bool remain\_dims[]) const (binding 44 deprecated, see Section 15.2) } 45 46 If a Cartesian topology has been created with MPI\_CART\_CREATE, the function

MPI\_CART\_SUB can be used to partition the communicator group into subgroups that

form lower-dimensional Cartesian subgrids, and to build for each subgroup a communicator

with the associated subgrid Cartesian topology. If all entries in remain\_dims are false or comm is already associated with a zero-dimensional Cartesian topology then newcomm is associated with a zero-dimensional Cartesian topology. (This function is closely related to MPI\_COMM\_SPLIT.)

**Example 7.8** Assume that MPI\_CART\_CREATE(..., comm) has defined a  $(2 \times 3 \times 4)$  grid. Let remain\_dims = (true, false, true). Then a call to,

```
MPI_CART_SUB(comm, remain_dims, comm_new),
```

will create three communicators each with eight processes in a 2 × 4 Cartesian topology. If remain\_dims = (false, false, true) then the call to MPI\_CART\_SUB(comm, remain\_dims, comm\_new) will create six non-overlapping communicators, each with four processes, in a one-dimensional Cartesian topology.

#### 7.5.8 Low-Level Topology Functions

The two additional functions introduced in this section can be used to implement all other topology functions. In general they will not be called by the user directly, unless he or she is creating additional virtual topology capability other than that provided by MPI.

### MPI\_CART\_MAP(comm, ndims, dims, periods, newrank)

IN	comm	input communicator (handle)
IN	ndims	number of dimensions of Cartesian structure (integer)
IN	dims	integer array of size ndims specifying the number of processes in each coordinate direction
IN	periods	logical array of size ndims specifying the periodicity specification in each coordinate direction
OUT	newrank	reordered rank of the calling process;  MPI_UNDEFINED if calling process does not belong to grid (integer)

```
MPI_CART_MAP(COMM, NDIMS, DIMS, PERIODS, NEWRANK, IERROR)
    INTEGER COMM, NDIMS, DIMS(*), NEWRANK, IERROR
    LOGICAL PERIODS(*)
```

MPI\_CART\_MAP computes an "optimal" placement for the calling process on the physical machine. A possible implementation of this function is to always return the rank of the calling process, that is, not to perform any reordering.

Advice to implementors. The function MPI\_CART\_CREATE(comm, ndims, dims, periods, reorder, comm\_cart), with reorder = true can be implemented by calling

1

5 6

8 9

7

10

11 12

13

14

```
15
```

20

21 22 23

24 25 26

> 27 28

29 30 31

32

33

34 35 36

38 39

37

41 42 43

44 45

46

47

48

MPI\_CART\_MAP(comm, MPI\_COMM\_SPLIT(comm, color, key, comm\_cart), with color = 0 if newrank \neq MPI\_UNDEFINED, color = MPI\_UNDEFINED otherwise, and key = newrank.

ndims, dims,

periods, newrank),

then calling

The function MPI\_CART\_SUB(comm, remain\_dims, comm\_new) can be implemented by a call to MPI\_COMM\_SPLIT(comm, color, key, comm\_new), using a single number encoding of the lost dimensions as color and a single number encoding of the preserved dimensions as key.

All other Cartesian topology functions can be implemented locally, using the topology information that is cached with the communicator. (End of advice to implementors.)

The corresponding new function for general graph structures is as follows.

```
MPI_GRAPH_MAP(comm, nnodes, index, edges, newrank)
```

IN	comm	input communicator (handle)	
IN	nnodes	number of graph nodes (integer)	
IN	index	integer array specifying the graph structure, see $MPI\_GRAPH\_CREATE$	
IN	edges	integer array specifying the graph structure	
OUT	newrank	reordered rank of the calling process; MPI_UNDEFINED if the calling process does not belong to graph (integer)	

```
int MPI_Graph_map(MPI_Comm comm, int nnodes, int *index, int *edges,
             int *newrank)
```

```
MPI_GRAPH_MAP(COMM, NNODES, INDEX, EDGES, NEWRANK, IERROR)
   INTEGER COMM, NNODES, INDEX(*), EDGES(*), NEWRANK, IERROR
```

```
{int MPI::Graphcomm::Map(int nnodes, const int index[], const int edges[])
              const (binding deprecated, see Section 15.2) }
```

Advice to implementors. The function MPI\_GRAPH\_CREATE(comm, nnodes, index, edges, reorder, comm\_graph), with reorder = true can be implemented by calling MPI\_GRAPH\_MAP(comm, nnodes, index, edges, newrank), MPI\_COMM\_SPLIT(comm, color, key, comm\_graph), with color = 0 if newrank  $\neq$ MPI\_UNDEFINED, color = MPI\_UNDEFINED otherwise, and key = newrank.

All other graph topology functions can be implemented locally, using the topology information that is cached with the communicator. (End of advice to implementors.)

#### An Application Example 7.6

**Example 7.9** The example in Figure 7.1 shows how the grid definition and inquiry functions can be used in an application program. A partial differential equation, for instance the Poisson equation, is to be solved on a rectangular domain. First, the processes organize themselves in a two-dimensional structure. Each process then inquires about the ranks of

its neighbors in the four directions (up, down, right, left). The numerical problem is solved by an iterative method, the details of which are hidden in the subroutine relax.

In each relaxation step each process computes new values for the solution grid function at all points owned by the process. Then the values at inter-process boundaries have to be exchanged with neighboring processes. For example, the exchange subroutine might contain a call like  $MPI\_SEND(...,neigh\_rank(1),...)$  to send updated values to the left-hand neighbor (i-1,j).

```
1
2
          integer ndims, num_neigh
          logical reorder
          parameter (ndims=2, num_neigh=4, reorder=.true.)
          integer comm, comm_cart, dims(ndims), neigh_def(ndims), ierr
          integer neigh_rank(num_neigh), own_position(ndims), i, j
          logical periods(ndims)
          real*8 u(0:101,0:101), f(0:101,0:101)
          data dims / ndims * 0 /
10
          comm = MPI_COMM_WORLD
11
     С
          Set process grid size and periodicity
12
          call MPI_DIMS_CREATE(comm, ndims, dims,ierr)
13
          periods(1) = .TRUE.
14
          periods(2) = .TRUE.
15
    C
          Create a grid structure in WORLD group and inquire about own position
16
          call MPI_CART_CREATE (comm, ndims, dims, periods, reorder, comm_cart,ierr)
17
          call MPI_CART_GET (comm_cart, ndims, dims, periods, own_position,ierr)
          Look up the ranks for the neighbors. Own process coordinates are (i,j).
19
          Neighbors are (i-1,j), (i+1,j), (i,j-1), (i,j+1)
20
          i = own_position(1)
21
          j = own_position(2)
22
          neigh_def(1) = i-1
23
          neigh_def(2) = j
24
          call MPI_CART_RANK (comm_cart, neigh_def, neigh_rank(1),ierr)
          neigh_def(1) = i+1
26
          neigh_def(2) = j
27
          call MPI_CART_RANK (comm_cart, neigh_def, neigh_rank(2),ierr)
28
          neigh_def(1) = i
29
          neigh_def(2) = j-1
30
          call MPI_CART_RANK (comm_cart, neigh_def, neigh_rank(3),ierr)
31
          neigh_def(1) = i
          neigh_def(2) = j+1
33
          call MPI_CART_RANK (comm_cart, neigh_def, neigh_rank(4),ierr)
34
          Initialize the grid functions and start the iteration
35
          call init (u, f)
36
          do 10 it=1,100
37
            call relax (u, f)
     С
          Exchange data with neighbor processes
39
            call exchange (u, comm_cart, neigh_rank, num_neigh)
          continue
     10
          call output (u)
42
          end
43
44
```

Figure 7.1: Set-up of process structure for two-dimensional parallel Poisson solver.

# Chapter 8

# **MPI** Environmental Management

This chapter discusses routines for getting and, where appropriate, setting various parameters that relate to the MPI implementation and the execution environment (such as error handling). The procedures for entering and leaving the MPI execution environment are also described here.

12 13 14

15

18 19

20 21

22

24

26

27 28

29

30

34

35 36

37

42

43 44

45

### 8.1 Implementation Information

### 8.1.1 Version Inquiries

In order to cope with changes to the MPI Standard, there are both compile-time and runtime ways to determine which version of the standard is in use in the environment one is using.

The "version" will be represented by two separate integers, for the version and subversion: In C and C++,

```
#define MPI_VERSION 2
#define MPI_SUBVERSION 2
in Fortran,
```

INTEGER MPI\_VERSION, MPI\_SUBVERSION
PARAMETER (MPI\_VERSION = 2)
PARAMETER (MPI\_SUBVERSION = 2)

For runtime determination,

```
MPI_GET_VERSION( version, subversion )
```

OUT version version number (integer)
OUT subversion subversion number (integer)

int MPI\_Get\_version(int \*version, int \*subversion)

MPI\_GET\_VERSION(VERSION, SUBVERSION, IERROR)
INTEGER VERSION, SUBVERSION, IERROR

 {void MPI::Get\_version(int& version, int& subversion) (binding deprecated, see Section 15.2)}

MPI\_GET\_VERSION is one of the few functions that can be called before MPI\_INIT and after MPI\_FINALIZE. Valid (MPI\_VERSION, MPI\_SUBVERSION) pairs in this and previous versions of the MPI standard are (2,2), (2,1), (2,0), and (1,2).

#### 8.1.2 Environmental Inquiries

A set of attributes that describe the execution environment are attached to the communicator MPI\_COMM\_WORLD when MPI is initialized. The value of these attributes can be inquired by using the function MPI\_COMM\_GET\_ATTR described in Chapter 6. It is erroneous to delete these attributes, free their keys, or change their values.

The list of predefined attribute keys include

MPI\_TAG\_UB Upper bound for tag value.

MPI\_HOST Host process rank, if such exists, MPI\_PROC\_NULL, otherwise.

**MPI\_IO** rank of a node that has regular I/O facilities (possibly myrank). Nodes in the same communicator may return different values for this parameter.

MPI\_WTIME\_IS\_GLOBAL Boolean variable that indicates whether clocks are synchronized.

Vendors may add implementation specific parameters (such as node number, real memory size, virtual memory size, etc.)

These predefined attributes do not change value between MPI initialization (MPI\_INIT and MPI completion (MPI\_FINALIZE), and cannot be updated or deleted by users.

Advice to users. Note that in the C binding, the value returned by these attributes is a pointer to an int containing the requested value. (End of advice to users.)

The required parameter values are discussed in more detail below:

#### Tag Values

Tag values range from 0 to the value returned for MPI\_TAG\_UB inclusive. These values are guaranteed to be unchanging during the execution of an MPI program. In addition, the tag upper bound value must be at least 32767. An MPI implementation is free to make the value of MPI\_TAG\_UB larger than this; for example, the value  $2^{30} - 1$  is also a legal value for MPI\_TAG\_UB.

The attribute MPI\_TAG\_UB has the same value on all processes of MPI\_COMM\_WORLD.

#### Host Rank

The value returned for MPI\_HOST gets the rank of the HOST process in the group associated with communicator MPI\_COMM\_WORLD, if there is such. MPI\_PROC\_NULL is returned if there is no host. MPI does not specify what it means for a process to be a HOST, nor does it requires that a HOST exists.

The attribute MPI\_HOST has the same value on all processes of MPI\_COMM\_WORLD.

IO Rank

The value returned for MPI\_IO is the rank of a processor that can provide language-standard I/O facilities. For Fortran, this means that all of the Fortran I/O operations are supported (e.g., OPEN, REWIND, WRITE). For C and C++, this means that all of the ISO C and C++, I/O operations are supported (e.g., fopen, fprintf, lseek).

If every process can provide language-standard I/O, then the value MPI\_ANY\_SOURCE will be returned. Otherwise, if the calling process can provide language-standard I/O, then its rank will be returned. Otherwise, if some process can provide language-standard I/O then the rank of one such process will be returned. The same value need not be returned by all processes. If no process can provide language-standard I/O, then the value MPI\_PROC\_NULL will be returned.

Advice to users. Note that input is not collective, and this attribute does not indicate which process can or does provide input. (End of advice to users.)

#### Clock Synchronization

The value returned for MPI\_WTIME\_IS\_GLOBAL is 1 if clocks at all processes in MPI\_COMM\_WORLD are synchronized, 0 otherwise. A collection of clocks is considered synchronized if explicit effort has been taken to synchronize them. The expectation is that the variation in time, as measured by calls to MPI\_WTIME, will be less then one half the round-trip time for an MPI message of length zero. If time is measured at a process just before a send and at another process just after a matching receive, the second time should be always higher than the first one.

The attribute MPI\_WTIME\_IS\_GLOBAL need not be present when the clocks are not synchronized (however, the attribute key MPI\_WTIME\_IS\_GLOBAL is always valid). This attribute may be associated with communicators other then MPI\_COMM\_WORLD.

The attribute  $MPI\_WTIME\_IS\_GLOBAL$  has the same value on all processes of  $MPI\_COMM\_WORLD$ .

#### MPI\_GET\_PROCESSOR\_NAME( name, resultlen )

```
OUT name
A unique specifier for the actual (as opposed to virtual) node.

OUT resultlen
Length (in printable characters) of the result returned in name
```

```
int MPI_Get_processor_name(char *name, int *resultlen)
```

```
MPI_GET_PROCESSOR_NAME( NAME, RESULTLEN, IERROR)
CHARACTER*(*) NAME
INTEGER RESULTLEN, IERROR
```

This routine returns the name of the processor on which it was called at the moment of the call. The name is a character string for maximum flexibility. From this value it must be possible to identify a specific piece of hardware; possible values include "processor

9 in rack 4 of mpp.cs.org" and "231" (where 231 is the actual processor number in the running homogeneous system). The argument name must represent storage that is at least MPI\_MAX\_PROCESSOR\_NAME characters long. MPI\_GET\_PROCESSOR\_NAME may write up to this many characters into name.

The number of characters actually written is returned in the output argument, resultlen. In C, a null character is additionally stored at name[resultlen]. The resultlen cannot be larger then MPI\_MAX\_PROCESSOR\_NAME-1. In Fortran, name is padded on the right with blank characters. The resultlen cannot be larger then MPI\_MAX\_PROCESSOR\_NAME.

Rationale. This function allows MPI implementations that do process migration to return the current processor. Note that nothing in MPI requires or defines process migration; this definition of MPI\_GET\_PROCESSOR\_NAME simply allows such an implementation. (End of rationale.)

Advice to users. The user must provide at least MPI\_MAX\_PROCESSOR\_NAME space to write the processor name — processor names can be this long. The user should examine the output argument, resultlen, to determine the actual length of the name. (End of advice to users.)

The constant MPI\_BSEND\_OVERHEAD provides an upper bound on the fixed overhead per message buffered by a call to MPI\_BSEND (see Section 3.6.1).

## 8.2 Memory Allocation

In some systems, message-passing and remote-memory-access (RMA) operations run faster when accessing specially allocated memory (e.g., memory that is shared by the other processes in the communicating group on an SMP). MPI provides a mechanism for allocating and freeing such special memory. The use of such memory for message-passing or RMA is not mandatory, and this memory can be used without restrictions as any other dynamically allocated memory. However, implementations may restrict the use of the MPI\_WIN\_LOCK and MPI\_WIN\_UNLOCK functions to windows allocated in such memory (see Section 11.4.3.)

```
MPI_ALLOC_MEM(size, info, baseptr)
  IN
           size
                                      size of memory segment in bytes (non-negative inte-
                                      ger)
  IN
           info
                                      info argument (handle)
  OUT
           baseptr
                                      pointer to beginning of memory segment allocated
int MPI_Alloc_mem(MPI_Aint size, MPI_Info info, void *baseptr)
MPI_ALLOC_MEM(SIZE, INFO, BASEPTR, IERROR)
    INTEGER INFO, IERROR
    INTEGER(KIND=MPI_ADDRESS_KIND) SIZE, BASEPTR
{void* MPI::Alloc_mem(MPI::Aint size, const MPI::Info& info) (binding
```

deprecated, see Section 15.2) }

The info argument can be used to provide directives that control the desired location of the allocated memory. Such a directive does not affect the semantics of the call. Valid info values are implementation-dependent; a null directive value of info = MPI\_INFO\_NULL is always valid.

The function MPI\_ALLOC\_MEM may return an error code of class MPI\_ERR\_NO\_MEM to indicate it failed because memory is exhausted.

The function MPI\_FREE\_MEM may return an error code of class MPI\_ERR\_BASE to indicate an invalid base argument.

Rationale. The C and C++ bindings of MPI\_ALLOC\_MEM and MPI\_FREE\_MEM are similar to the bindings for the malloc and free C library calls: a call to MPI\_Alloc\_mem(..., &base) should be paired with a call to MPI\_Free\_mem(base) (one less level of indirection). Both arguments are declared to be of same type void\* so as to facilitate type casting. The Fortran binding is consistent with the C and C++ bindings: the Fortran MPI\_ALLOC\_MEM call returns in baseptr the (integer valued) address of the allocated memory. The base argument of MPI\_FREE\_MEM is a choice argument, which passes (a reference to) the variable stored at that location. (End of rationale.)

Advice to implementors. If MPI\_ALLOC\_MEM allocates special memory, then a design similar to the design of C malloc and free functions has to be used, in order to find out the size of a memory segment, when the segment is freed. If no special memory is used, MPI\_ALLOC\_MEM simply invokes malloc, and MPI\_FREE\_MEM invokes free.

A call to MPI\_ALLOC\_MEM can be used in shared memory systems to allocate memory in a shared memory segment. (*End of advice to implementors*.)

**Example 8.1** Example of use of MPI\_ALLOC\_MEM, in Fortran with pointer support. We assume 4-byte REALs, and assume that pointers are address-sized.

```
REAL A

POINTER (P, A(100,100)) ! no memory is allocated

CALL MPI_ALLOC_MEM(4*100*100, MPI_INFO_NULL, P, IERR)
! memory is allocated

...

A(3,5) = 2.71;
```

```
CALL MPI_FREE_MEM(A, IERR) ! memory is freed
```

Since standard Fortran does not support (C-like) pointers, this code is not Fortran 77 or Fortran 90 code. Some compilers (in particular, at the time of writing, g77 and Fortran compilers for Intel) do not support this code.

#### Example 8.2 Same example, in C

```
float (* f)[100][100];
/* no memory is allocated */
MPI_Alloc_mem(sizeof(float)*100*100, MPI_INFO_NULL, &f);
/* memory allocated */
...
(*f)[5][3] = 2.71;
...
MPI_Free_mem(f);
```

### 8.3 Error Handling

An MPI implementation cannot or may choose not to handle some errors that occur during MPI calls. These can include errors that generate exceptions or traps, such as floating point errors or access violations. The set of errors that are handled by MPI is implementation-dependent. Each such error generates an MPI exception.

The above text takes precedence over any text on error handling within this document. Specifically, text that states that errors *will* be handled should be read as *may* be handled.

A user can associate error handlers to three types of objects: communicators, windows, and files. The specified error handling routine will be used for any MPI exception that occurs during a call to MPI for the respective object. MPI calls that are not related to any objects are considered to be attached to the communicator MPI\_COMM\_WORLD. The attachment of error handlers to objects is purely local: different processes may attach different error handlers to corresponding objects.

Several predefined error handlers are available in MPI:

MPI\_ERRORS\_ARE\_FATAL The handler, when called, causes the program to abort on all executing processes. This has the same effect as if MPI\_ABORT was called by the process that invoked the handler.

MPI\_ERRORS\_RETURN The handler has no effect other than returning the error code to the user.

Implementations may provide additional predefined error handlers and programmers can code their own error handlers.

The error handler MPI\_ERRORS\_ARE\_FATAL is associated by default with MPI\_COMM\_WORLD after initialization. Thus, if the user chooses not to control error handling, every error that MPI handles is treated as fatal. Since (almost) all MPI calls return an error code, a user may choose to handle errors in its main code, by testing the return code of MPI calls and executing a suitable recovery code when the call was not successful. In this case, the error handler MPI\_ERRORS\_RETURN will be used. Usually it is more convenient and more

4

6 7

9

10

11

12

13

14 15

16

17

18

19

20

22

23

24

26

27

28

29

30

31

34

35

36

37

38

efficient not to test for errors after each MPI call, and have such error handled by a non trivial MPI error handler.

After an error is detected, the state of MPI is undefined. That is, using a user-defined error handler, or MPI\_ERRORS\_RETURN, does not necessarily allow the user to continue to use MPI after an error is detected. The purpose of these error handlers is to allow a user to issue user-defined error messages and to take actions unrelated to MPI (such as flushing I/O buffers) before a program exits. An MPI implementation is free to allow MPI to continue after an error but is not required to do so.

Advice to implementors. A good quality implementation will, to the greatest possible extent, circumscribe the impact of an error, so that normal processing can continue after an error handler was invoked. The implementation documentation will provide information on the possible effect of each class of errors. (End of advice to implementors.)

An MPI error handler is an opaque object, which is accessed by a handle. MPI calls are provided to create new error handlers, to associate error handlers with objects, and to test which error handler is associated with an object. C and C++ have distinct typedefs for user defined error handling callback functions that accept communicator, file, and window arguments. In Fortran there are three user routines.

An error handler object is created by a call to MPI\_XXX\_CREATE\_ERRHANDLER(function, 21 errhandler), where XXX is, respectively, COMM, WIN, or FILE.

An error handler is attached to a communicator, window, or file by a call to MPI\_XXX\_SET\_ERRHANDLER. The error handler must be either a predefined error handler, or an error handler that was created by a call to MPI\_XXX\_CREATE\_ERRHANDLER. with matching XXX. The predefined error handlers MPI\_ERRORS\_RETURN and MPI\_ERRORS\_ARE\_FATAL can be attached to communicators, windows, and files. In C++, the predefined error handler MPI::ERRORS\_THROW\_EXCEPTIONS can also be attached to communicators, windows, and files.

The error handler currently associated with a communicator, window, or file can be retrieved by a call to MPI\_XXX\_GET\_ERRHANDLER.

The MPI function MPI\_ERRHANDLER\_FREE can be used to free an error handler that was created by a call to MPI\_XXX\_CREATE\_ERRHANDLER.

MPI\_{COMM,WIN,FILE}\_GET\_ERRHANDLER behave as if a new error handler object is created. That is, once the error handler is no longer needed, MPI\_ERRHANDLER\_FREE should be called with the error handler returned from MPI\_ERRHANDLER\_GET or MPI\_{COMM,WIN,FILE}\_GET\_ERRHANDLER to mark the error handler for deallocation. This provides behavior similar to that of MPI\_COMM\_GROUP and MPI\_GROUP\_FREE.

Advice to implementors. High-quality implementation should raise an error when an error handler that was created by a call to MPI\_XXX\_CREATE\_ERRHANDLER is attached to an object of the wrong type with a call to MPI\_YYY\_SET\_ERRHANDLER. To do so, it is necessary to maintain, with each error handler, information on the typedef of the associated user function. (End of advice to implementors.)

The syntax for these calls is given below.

45 46

42

43

44

#### 8.3.1 Error Handlers for Communicators

```
MPI_COMM_CREATE_ERRHANDLER(function, errhandler)
```

IN function user defined error handling procedure (function)

OUT errhandler MPI error handler (handle)

MPI\_COMM\_CREATE\_ERRHANDLER(FUNCTION, ERRHANDLER, IERROR)

EXTERNAL FUNCTION

INTEGER ERRHANDLER, IERROR

{static MPI::Errhandler

MPI::Comm::Create\_errhandler(MPI::Comm::Errhandler\_function\*
function) (binding deprecated, see Section 15.2) }

Creates an error handler that can be attached to communicators. This function is identical to MPI\_ERRHANDLER\_CREATE, whose use is deprecated.

The user routine should be, in C, a function of type MPI\_Comm\_errhandler\_function, which is defined as

```
typedef void MPI_Comm_errhandler_function(MPI_Comm *, int *, ...);
```

The first argument is the communicator in use. The second is the error code to be returned by the MPI routine that raised the error. If the routine would have returned MPI\_ERR\_IN\_STATUS, it is the error code returned in the status for the request that caused the error handler to be invoked. The remaining arguments are "stdargs" arguments whose number and meaning is implementation-dependent. An implementation should clearly document these arguments. Addresses are used so that the handler may be written in Fortran. This typedef replaces MPI\_Handler\_function, whose use is deprecated.

In Fortran, the user routine should be of the form:

SUBROUTINE COMM\_ERRHANDLER\_FUNCTION(COMM, ERROR\_CODE)

INTEGER COMM, ERROR\_CODE

Rationale. The variable argument list is provided because it provides an ISO-standard hook for providing additional information to the error handler; without this hook, ISO C prohibits additional arguments. (*End of rationale*.)

Advice to users. A newly created communicator inherits the error handler that is associated with the "parent" communicator. In particular, the user can specify a "global" error handler for all communicators by associating this handler with the communicator MPI\_COMM\_WORLD immediately after initialization. (End of advice to users.)

```
MPI_COMM_SET_ERRHANDLER(comm, errhandler)
  INOUT
           comm
                                       communicator (handle)
  IN
           errhandler
                                       new error handler for communicator (handle)
int MPI_Comm_set_errhandler(MPI_Comm comm, MPI_Errhandler errhandler)
MPI_COMM_SET_ERRHANDLER(COMM, ERRHANDLER, IERROR)
    INTEGER COMM, ERRHANDLER, IERROR
{void MPI::Comm::Set_errhandler(const MPI::Errhandler& errhandler) (binding
               deprecated, see Section 15.2) }
                                                                                         11
                                                                                         12
    Attaches a new error handler to a communicator. The error handler must be either
                                                                                         13
a predefined error handler, or an error handler created by a call to
                                                                                         14
MPI_COMM_CREATE_ERRHANDLER. This call is identical to MPI_ERRHANDLER_SET,
                                                                                         15
whose use is deprecated.
                                                                                         16
                                                                                         18
MPI_COMM_GET_ERRHANDLER(comm, errhandler)
                                                                                         19
  IN
                                       communicator (handle)
           comm
                                                                                         20
  OUT
           errhandler
                                       error handler currently associated with communicator
                                                                                         21
                                       (handle)
                                                                                         22
                                                                                         23
                                                                                         24
int MPI_Comm_get_errhandler(MPI_Comm comm, MPI_Errhandler *errhandler)
                                                                                         25
MPI_COMM_GET_ERRHANDLER(COMM, ERRHANDLER, IERROR)
                                                                                         26
    INTEGER COMM, ERRHANDLER, IERROR
                                                                                         27
                                                                                         28
{MPI::Errhandler MPI::Comm::Get_errhandler() const (binding deprecated, see
                                                                                         29
               Section 15.2) }
                                                                                         30
    Retrieves the error handler currently associated with a communicator. This call is
                                                                                         31
identical to MPI_ERRHANDLER_GET, whose use is deprecated.
    Example: A library function may register at its entry point the current error handler
for a communicator, set its own private error handler for this communicator, and restore
                                                                                         34
before exiting the previous error handler.
                                                                                         35
                                                                                         36
8.3.2
      Error Handlers for Windows
                                                                                         37
                                                                                         38
                                                                                         39
MPI_WIN_CREATE_ERRHANDLER(function, errhandler)
                                                                                         41
  IN
                                       user defined error handling procedure (function)
           function
                                                                                         42
  OUT
           errhandler
                                       MPI error handler (handle)
                                                                                         43
                                                                                         44
int MPI_Win_create_errhandler(MPI_Win_errhandler_function *function,
                                                                                         45
               MPI_Errhandler *errhandler)
                                                                                         46
                                                                                         47
MPI_WIN_CREATE_ERRHANDLER(FUNCTION, ERRHANDLER, IERROR)
```

```
1
          EXTERNAL FUNCTION
2
          INTEGER ERRHANDLER, IERROR
3
     {static MPI::Errhandler
4
                    MPI::Win::Create_errhandler(MPI::Win::Errhandler_function*
5
                    function) (binding deprecated, see Section 15.2) }
6
7
          Creates an error handler that can be attached to a window object. The user routine
8
     should be, in C, a function of type MPI_Win_errhandler_function which is defined as
9
     typedef void MPI_Win_errhandler_function(MPI_Win *, int *, ...);
10
          The first argument is the window in use, the second is the error code to be returned.
11
         In Fortran, the user routine should be of the form:
12
     SUBROUTINE WIN_ERRHANDLER_FUNCTION(WIN, ERROR_CODE)
13
          INTEGER WIN, ERROR_CODE
14
15
         In C++, the user routine should be of the form:
16
     {typedef void MPI::Win::Errhandler_function(MPI::Win &, int *, ...);
17
                    (binding deprecated, see Section 15.2) }
18
19
20
     MPI_WIN_SET_ERRHANDLER(win, errhandler)
21
       INOUT
                 win
                                             window (handle)
22
23
       IN
                 errhandler
                                             new error handler for window (handle)
24
25
     int MPI_Win_set_errhandler(MPI_Win win, MPI_Errhandler errhandler)
26
     MPI_WIN_SET_ERRHANDLER(WIN, ERRHANDLER, IERROR)
27
          INTEGER WIN, ERRHANDLER, IERROR
28
29
     {void MPI::Win::Set_errhandler(const MPI::Errhandler& errhandler) (binding
30
                    deprecated, see Section 15.2) }
31
          Attaches a new error handler to a window. The error handler must be either a pre-
32
     defined error handler, or an error handler created by a call to
33
34
     MPI_WIN_CREATE_ERRHANDLER.
35
36
     MPI_WIN_GET_ERRHANDLER(win, errhandler)
37
       IN
                                             window (handle)
38
                 win
39
       OUT
                 errhandler
                                             error handler currently associated with window (han-
40
                                             dle)
41
42
     int MPI_Win_get_errhandler(MPI_Win win, MPI_Errhandler *errhandler)
43
     MPI_WIN_GET_ERRHANDLER(WIN, ERRHANDLER, IERROR)
44
45
          INTEGER WIN, ERRHANDLER, IERROR
46
     {MPI::Errhandler MPI::Win::Get_errhandler() const (binding deprecated, see
47
                    Section 15.2) }
48
```

13

14

15

16

19

24

26

31 32 33

41

45

46

47 48

Retrieves the error handler currently associated with a window. 8.3.3 Error Handlers for Files MPI\_FILE\_CREATE\_ERRHANDLER(function, errhandler) IN function user defined error handling procedure (function) OUT errhandler MPI error handler (handle) int MPI\_File\_create\_errhandler(MPI\_File\_errhandler\_function \*function, MPI\_Errhandler \*errhandler) MPI\_FILE\_CREATE\_ERRHANDLER(FUNCTION, ERRHANDLER, IERROR) EXTERNAL FUNCTION INTEGER ERRHANDLER, IERROR {static MPI::Errhandler MPI::File::Create\_errhandler(MPI::File::Errhandler\_function\* function) (binding deprecated, see Section 15.2) } 20 Creates an error handler that can be attached to a file object. The user routine should 21 be, in C, a function of type MPI\_File\_errhandler\_function, which is defined as 22 typedef void MPI\_File\_errhandler\_function(MPI\_File \*, int \*, ...); 23 The first argument is the file in use, the second is the error code to be returned. In Fortran, the user routine should be of the form: SUBROUTINE FILE\_ERRHANDLER\_FUNCTION(FILE, ERROR\_CODE) 27 INTEGER FILE, ERROR\_CODE 28 In C++, the user routine should be of the form: 29 {typedef void MPI::File::Errhandler\_function(MPI::File &, int \*, ...); 30 (binding deprecated, see Section 15.2) } 34 MPI\_FILE\_SET\_ERRHANDLER(file, errhandler) 35 INOUT file file (handle) 36 IN errhandler new error handler for file (handle) 37 38 int MPI\_File\_set\_errhandler(MPI\_File file, MPI\_Errhandler errhandler) MPI\_FILE\_SET\_ERRHANDLER(FILE, ERRHANDLER, IERROR) INTEGER FILE, ERRHANDLER, IERROR 42 {void MPI::File::Set\_errhandler(const MPI::Errhandler& errhandler) (binding 43 44 deprecated, see Section 15.2) } Attaches a new error handler to a file. The error handler must be either a predefined error handler, or an error handler created by a call to MPI\_FILE\_CREATE\_ERRHANDLER.

```
1
     MPI_FILE_GET_ERRHANDLER(file, errhandler)
2
       IN
                 file
                                              file (handle)
3
       OUT
                 errhandler
                                              error handler currently associated with file (handle)
4
5
6
     int MPI_File_get_errhandler(MPI_File file, MPI_Errhandler *errhandler)
7
     MPI_FILE_GET_ERRHANDLER(FILE, ERRHANDLER, IERROR)
8
          INTEGER FILE, ERRHANDLER, IERROR
9
10
     {MPI::Errhandler MPI::File::Get_errhandler() const (binding deprecated, see
11
                     Section 15.2) }
12
          Retrieves the error handler currently associated with a file.
13
14
     8.3.4
             Freeing Errorhandlers and Retrieving Error Strings
15
16
17
     MPI_ERRHANDLER_FREE( errhandler )
18
19
       INOUT
                 errhandler
                                              MPI error handler (handle)
20
21
     int MPI_Errhandler_free(MPI_Errhandler *errhandler)
22
23
     MPI_ERRHANDLER_FREE(ERRHANDLER, IERROR)
24
          INTEGER ERRHANDLER, IERROR
25
     {void MPI::Errhandler::Free() (binding deprecated, see Section 15.2) }
26
27
          Marks the error handler associated with errhandler for deallocation and sets errhandler
28
     to MPI_ERRHANDLER_NULL. The error handler will be deallocated after all the objects
29
     associated with it (communicator, window, or file) have been deallocated.
30
31
     MPI_ERROR_STRING( errorcode, string, resultlen )
32
33
       IN
                 errorcode
                                              Error code returned by an MPI routine
34
       OUT
                 string
                                              Text that corresponds to the errorcode
35
       OUT
                 resultlen
                                              Length (in printable characters) of the result returned
36
                                              in string
37
38
     int MPI_Error_string(int errorcode, char *string, int *resultlen)
39
40
     MPI_ERROR_STRING(ERRORCODE, STRING, RESULTLEN, IERROR)
41
          INTEGER ERRORCODE, RESULTLEN, IERROR
42
          CHARACTER*(*) STRING
43
44
     {void MPI::Get_error_string(int errorcode, char* name, int& resultlen)
45
                     (binding deprecated, see Section 15.2) }
46
          Returns the error string associated with an error code or class. The argument string
47
     must represent storage that is at least MPI_MAX_ERROR_STRING characters long.
48
```

The number of characters actually written is returned in the output argument, resultlen.

Rationale. The form of this function was chosen to make the Fortran and C bindings similar. A version that returns a pointer to a string has two difficulties. First, the return string must be statically allocated and different for each error message (allowing the pointers returned by successive calls to MPI\_ERROR\_STRING to point to the correct message). Second, in Fortran, a function declared as returning CHARACTER\*(\*) can not be referenced in, for example, a PRINT statement. (End of rationale.)

### 8.4 Error Codes and Classes

The error codes returned by MPI are left entirely to the implementation (with the exception of MPI\_SUCCESS). This is done to allow an implementation to provide as much information as possible in the error code (for use with MPI\_ERROR\_STRING).

To make it possible for an application to interpret an error code, the routine MPI\_ERROR\_CLASS converts any error code into one of a small set of standard error codes, called *error classes*. Valid error classes are shown in Table 8.1 and Table 8.2.

The error classes are a subset of the error codes: an MPI function may return an error class number; and the function MPI\_ERROR\_STRING can be used to compute the error string associated with an error class. An MPI error class is a valid MPI error code. Specifically, the values defined for MPI error classes are valid MPI error codes.

The error codes satisfy,

```
0 = MPI\_SUCCESS < MPI\_ERR\_... < MPI\_ERR\_LASTCODE.
```

Rationale. The difference between MPI\_ERR\_UNKNOWN and MPI\_ERR\_OTHER is that MPI\_ERROR\_STRING can return useful information about MPI\_ERR\_OTHER.

Note that MPI\_SUCCESS = 0 is necessary to be consistent with C practice; the separation of error classes and error codes allows us to define the error classes this way. Having a known LASTCODE is often a nice sanity check as well. (*End of rationale*.)

```
MPI_ERROR_CLASS( errorcode, errorclass )
```

IN errorcode Error code returned by an MPI routine
OUT errorclass Error class associated with errorcode

int MPI\_Error\_class(int errorcode, int \*errorclass)

MPI\_ERROR\_CLASS(ERRORCODE, ERRORCLASS, IERROR)
INTEGER ERRORCODE, ERRORCLASS, IERROR

{int MPI::Get\_error\_class(int errorcode) (binding deprecated, see Section 15.2)}

The function MPI\_ERROR\_CLASS maps each standard error code (error class) onto itself.

1		
2		37
3	MPI_SUCCESS	No error
4	MPI_ERR_BUFFER	Invalid buffer pointer
5	MPI_ERR_COUNT	Invalid count argument
6	MPI_ERR_TYPE	Invalid datatype argument
7	MPI_ERR_TAG	Invalid tag argument
8	MPI_ERR_COMM	Invalid communicator
9	MPI_ERR_RANK	Invalid rank
10	MPI_ERR_REQUEST	Invalid request (handle)
11	MPI_ERR_ROOT	Invalid root
12	MPI_ERR_GROUP	Invalid group
13	MPI_ERR_OP	Invalid operation
14	MPI_ERR_TOPOLOGY	Invalid topology
15	MPI_ERR_DIMS	Invalid dimension argument
16	MPI_ERR_ARG	Invalid argument of some other kind
17	MPI_ERR_UNKNOWN	Unknown error
18	MPI_ERR_TRUNCATE	Message truncated on receive
19	MPI_ERR_OTHER	Known error not in this list
20	MPI_ERR_INTERN	Internal MPI (implementation) error
21	MPI_ERR_IN_STATUS	Error code is in status
22	MPI_ERR_PENDING	Pending request
23	MPI_ERR_KEYVAL	Invalid keyval has been passed
24	MPI_ERR_NO_MEM	MPI_ALLOC_MEM failed because memory
25		is exhausted
26	MPI_ERR_BASE	Invalid base passed to MPI_FREE_MEM
27	MPI_ERR_INFO_KEY	Key longer than MPI_MAX_INFO_KEY
28	MPI_ERR_INFO_VALUE	Value longer than MPI_MAX_INFO_VAL
29	MPI_ERR_INFO_NOKEY	Invalid key passed to MPI_INFO_DELETE
30	MPI_ERR_SPAWN	Error in spawning processes
31	MPI_ERR_PORT	Invalid port name passed to
32		MPI_COMM_CONNECT
33	MPI_ERR_SERVICE	Invalid service name passed to
34		MPI_UNPUBLISH_NAME
35	MPI_ERR_NAME	Invalid service name passed to
36		MPI_LOOKUP_NAME
37	MPI_ERR_WIN	Invalid win argument
38	MPI_ERR_SIZE	Invalid size argument
39	MPI_ERR_DISP	Invalid disp argument
40	MPI_ERR_INFO	Invalid info argument
41	MPI_ERR_LOCKTYPE	Invalid locktype argument
42	MPI_ERR_ASSERT	Invalid assert argument
43	MPI_ERR_RMA_CONFLICT	Conflicting accesses to window
44	MPI_ERR_RMA_SYNC	Wrong synchronization of RMA calls
44	MPI_ERR_RMA_SYNC	Wrong synchronization of RMA calls

Table 8.1: Error classes (Part 1)

MPI_ERR_FILE	Invalid file handle
MPI_ERR_NOT_SAME	Collective argument not identical on all
	processes, or collective routines called in
	a different order by different processes
MPI_ERR_AMODE	Error related to the amode passed to
	MPI_FILE_OPEN
MPI_ERR_UNSUPPORTED_DATAREP	Unsupported datarep passed to
	MPI_FILE_SET_VIEW
MPI_ERR_UNSUPPORTED_OPERATION	Unsupported operation, such as seeking on
MDI EDD NO CUCH EUE	a file which supports sequential access only
MPI_ERR_NO_SUCH_FILE	File does not exist
MPI_ERR_FILE_EXISTS	File exists
MPI_ERR_BAD_FILE	Invalid file name (e.g., path name too long)
MPI_ERR_ACCESS	Permission denied
MPI_ERR_NO_SPACE	Not enough space
MPI_ERR_QUOTA	Quota exceeded
MPI_ERR_READ_ONLY	Read-only file or file system
MPI_ERR_FILE_IN_USE	File operation could not be completed, as
AND FOR DUE DATABED	the file is currently open by some process
MPI_ERR_DUP_DATAREP	Conversion functions could not be regis-
	tered because a data representation identi-
	fier that was already defined was passed to
	MPI_REGISTER_DATAREP
MPI_ERR_CONVERSION	An error occurred in a user supplied data
MPL FDD 10	conversion function.
MPI_ERR_IO	Other I/O error
MPI_ERR_LASTCODE	Last error code

Table 8.2: Error classes (Part 2)

#### Error Classes, Error Codes, and Error Handlers 8.5

Users may want to write a layered library on top of an existing MPI implementation, and this library may have its own set of error codes and classes. An example of such a library is an I/O library based on MPI, see Chapter 13 on page 389. For this purpose, functions are needed to:

- 1. add a new error class to the ones an MPI implementation already knows.
- 2. associate error codes with this error class, so that MPI\_ERROR\_CLASS works.
- 3. associate strings with these error codes, so that MPI\_ERROR\_STRING works.
- 4. invoke the error handler associated with a communicator, window, or object.

Several functions are provided to do this. They are all local. No functions are provided to free error classes or codes: it is not expected that an application will generate them in significant numbers.

```
1
     MPI_ADD_ERROR_CLASS(errorclass)
2
       OUT
                 errorclass
                                             value for the new error class (integer)
3
4
     int MPI_Add_error_class(int *errorclass)
5
6
     MPI_ADD_ERROR_CLASS(ERRORCLASS, IERROR)
7
          INTEGER ERRORCLASS, IERROR
8
     {int MPI::Add_error_class() (binding deprecated, see Section 15.2)}
9
10
          Creates a new error class and returns the value for it.
```

Rationale. To avoid conflicts with existing error codes and classes, the value is set by the implementation and not by the user. (End of rationale.)

Advice to implementors. A high-quality implementation will return the value for a new errorclass in the same deterministic way on all processes. (End of advice to implementors.)

Advice to users. Since a call to MPI\_ADD\_ERROR\_CLASS is local, the same errorclass may not be returned on all processes that make this call. Thus, it is not safe to assume that registering a new error on a set of processes at the same time will yield the same errorclass on all of the processes. However, if an implementation returns the new errorclass in a deterministic way, and they are always generated in the same order on the same set of processes (for example, all processes), then the value will be the same. However, even if a deterministic algorithm is used, the value can vary across processes. This can happen, for example, if different but overlapping groups of processes make a series of calls. As a result of these issues, getting the "same" error on multiple processes may not cause the same value of error code to be generated. (End of advice to users.)

The value of MPI\_ERR\_LASTCODE is a constant value and is not affected by new user-defined error codes and classes. Instead, a predefined attribute key MPI\_LASTUSEDCODE is associated with MPI\_COMM\_WORLD. The attribute value corresponding to this key is the current maximum error class including the user-defined ones. This is a local value and may be different on different processes. The value returned by this key is always greater than or equal to MPI\_ERR\_LASTCODE.

Advice to users. The value returned by the key MPI\_LASTUSEDCODE will not change unless the user calls a function to explicitly add an error class/code. In a multi-threaded environment, the user must take extra care in assuming this value has not changed. Note that error codes and error classes are not necessarily dense. A user may not assume that each error class below MPI\_LASTUSEDCODE is valid. (End of advice to users.)

```
MPI_ADD_ERROR_CODE(errorclass, errorcode)

IN errorclass error class (integer)

OUT errorcode new error code to associated with errorclass (integer)

int MPI_Add_error_code(int errorclass, int *errorcode)

MPI_ADD_ERROR_CODE(ERRORCLASS, ERRORCODE, IERROR)

INTEGER ERRORCLASS, ERRORCODE, IERROR

{int MPI::Add_error_code(int errorclass) (binding deprecated, see Section 15.2) }

Creates new error code associated with errorclass and returns its value in errorcode.

Rationale. To avoid conflicts with existing error codes and classes, the value of the new error code is set by the implementation and not by the user. (End of rationale.)

Advice to implementors. A high-quality implementation will return the value for
```

a new errorcode in the same deterministic way on all processes. (End of advice to

MPI\_ADD\_ERROR\_STRING(errorcode, string)

implementors.)

```
IN errorcode error code or class (integer)

IN string text corresponding to errorcode (string)

int MPI_Add_error_string(int errorcode, char *string)

MPI_ADD_ERROR_STRING(ERRORCODE, STRING, IERROR)

INTEGER ERRORCODE, IERROR

CHARACTER*(*) STRING
```

{void MPI::Add\_error\_string(int errorcode, const char\* string)  $(binding deprecated, see\ Section\ 15.2)$  }

Associates an error string with an error code or class. The string must be no more than MPI\_MAX\_ERROR\_STRING characters long. The length of the string is as defined in the calling language. The length of the string does not include the null terminator in C or C++. Trailing blanks will be stripped in Fortran. Calling MPI\_ADD\_ERROR\_STRING for an errorcode that already has a string will replace the old string with the new string. It is erroneous to call MPI\_ADD\_ERROR\_STRING for an error code or class with a value  $\leq$  MPI\_ERR\_LASTCODE.

If MPI\_ERROR\_STRING is called when no string has been set, it will return a empty string (all spaces in Fortran, "" in C and C++).

Section 8.3 on page 276 describes the methods for creating and associating error handlers with communicators, files, and windows.

```
1
     MPI_COMM_CALL_ERRHANDLER (comm, errorcode)
2
       IN
                                              communicator with error handler (handle)
                 comm
3
       IN
                 errorcode
                                              error code (integer)
4
5
     int MPI_Comm_call_errhandler(MPI_Comm comm, int errorcode)
6
7
     MPI_COMM_CALL_ERRHANDLER(COMM, ERRORCODE, IERROR)
8
          INTEGER COMM, ERRORCODE, IERROR
9
     {void MPI::Comm::Call_errhandler(int errorcode) const (binding deprecated, see
10
                     Section 15.2) }
11
12
          This function invokes the error handler assigned to the communicator with the error
13
     code supplied. This function returns MPI_SUCCESS in C and C++ and the same value in
14
     IERROR if the error handler was successfully called (assuming the process is not aborted
15
     and the error handler returns).
16
           Advice to users.
                              Users should note that the default error handler is
17
           MPI_ERRORS_ARE_FATAL. Thus, calling MPI_COMM_CALL_ERRHANDLER will abort
18
           the comm processes if the default error handler has not been changed for this com-
19
           municator or on the parent before the communicator was created. (End of advice to
20
           users.)
21
22
23
24
     MPI_WIN_CALL_ERRHANDLER (win, errorcode)
25
       IN
                 win
                                              window with error handler (handle)
26
       IN
                 errorcode
                                              error code (integer)
27
28
     int MPI_Win_call_errhandler(MPI_Win win, int errorcode)
29
30
     MPI_WIN_CALL_ERRHANDLER(WIN, ERRORCODE, IERROR)
31
          INTEGER WIN, ERRORCODE, IERROR
32
     {void MPI::Win::Call_errhandler(int errorcode) const (binding deprecated, see
33
34
                     Section 15.2) }
35
          This function invokes the error handler assigned to the window with the error code
36
     supplied. This function returns MPI_SUCCESS in C and C++ and the same value in IERROR
37
     if the error handler was successfully called (assuming the process is not aborted and the
38
     error handler returns).
39
           Advice to users. As with communicators, the default error handler for windows is
           MPI_ERRORS_ARE_FATAL. (End of advice to users.)
41
42
43
44
     MPI_FILE_CALL_ERRHANDLER (fh, errorcode)
45
       IN
                 fh
                                              file with error handler (handle)
46
       IN
                 errorcode
                                              error code (integer)
47
```

```
int MPI_File_call_errhandler(MPI_File fh, int errorcode)
MPI_FILE_CALL_ERRHANDLER(FH, ERRORCODE, IERROR)
```

INTEGER FH, ERRORCODE, IERROR

This function invokes the error handler assigned to the file with the error code supplied. This function returns MPI\_SUCCESS in C and C++ and the same value in IERROR if the error handler was successfully called (assuming the process is not aborted and the error handler returns).

Advice to users. Unlike errors on communicators and windows, the default behavior for files is to have MPI\_ERRORS\_RETURN. (End of advice to users.)

Advice to users. Users are warned that handlers should not be called recursively with MPI\_COMM\_CALL\_ERRHANDLER, MPI\_FILE\_CALL\_ERRHANDLER, or MPI\_WIN\_CALL\_ERRHANDLER. Doing this can create a situation where an infinite recursion is created. This can occur if MPI\_COMM\_CALL\_ERRHANDLER, MPI\_FILE\_CALL\_ERRHANDLER, or MPI\_WIN\_CALL\_ERRHANDLER is called inside an error handler.

Error codes and classes are associated with a process. As a result, they may be used in any error handler. Error handlers should be prepared to deal with any error code they are given. Furthermore, it is good practice to only call an error handler with the appropriate error codes. For example, file errors would normally be sent to the file error handler. (*End of advice to users.*)

# 8.6 Timers and Synchronization

MPI defines a timer. A timer is specified even though it is not "message-passing," because timing parallel programs is important in "performance debugging" and because existing timers (both in POSIX 1003.1-1988 and 1003.4D 14.1 and in Fortran 90) are either inconvenient or do not provide adequate access to high-resolution timers. See also Section 2.6.5 on page 21.

```
MPI_WTIME()
```

double MPI\_Wtime(void)

DOUBLE PRECISION MPI\_WTIME()

{double MPI::Wtime() (binding deprecated, see Section 15.2) }

MPI\_WTIME returns a floating-point number of seconds, representing elapsed wall-clock time since some time in the past.

The "time in the past" is guaranteed not to change during the life of the process. The user is responsible for converting large numbers of seconds to other units if they are preferred.

2

3

5

7

8

9

11

12

13

14 15

23

24

25

26 27 28

29 30

31

32

33

34

35

36

37

38

This function is portable (it returns seconds, not "ticks"), it allows high-resolution, and carries no unnecessary baggage. One would use it like this:

```
4
     {
       double starttime, endtime;
6
        starttime = MPI_Wtime();
         .... stuff to be timed
        endtime
                  = MPI_Wtime();
       printf("That took %f seconds\n",endtime-starttime);
10
```

The times returned are local to the node that called them. There is no requirement that different nodes return "the same time." (But see also the discussion of MPI\_WTIME\_IS\_GLOBAL).

```
16
     MPI_WTICK()
17
18
     double MPI_Wtick(void)
19
     DOUBLE PRECISION MPI_WTICK()
20
21
     {double MPI::Wtick() (binding deprecated, see Section 15.2) }
22
```

MPI\_WTICK returns the resolution of MPI\_WTIME in seconds. That is, it returns, as a double precision value, the number of seconds between successive clock ticks. For example, if the clock is implemented by the hardware as a counter that is incremented every millisecond, the value returned by MPI\_WTICK should be  $10^{-3}$ .

#### 8.7 Startup

One goal of MPI is to achieve source code portability. By this we mean that a program written using MPI and complying with the relevant language standards is portable as written, and must not require any source code changes when moved from one system to another. This explicitly does not say anything about how an MPI program is started or launched from the command line, nor what the user must do to set up the environment in which an MPI program will run. However, an implementation may require some setup to be performed before other MPI routines may be called. To provide for this, MPI includes an initialization routine MPI\_INIT.

```
39
     MPI_INIT()
40
41
     int MPI_Init(int *argc, char ***argv)
42
43
     MPI_INIT(IERROR)
44
          INTEGER IERROR
45
     {void MPI::Init(int& argc, char**& argv) (binding deprecated, see Section 15.2)}
46
47
     {void MPI::Init() (binding deprecated, see Section 15.2) }
48
```

8.7. STARTUP 291

All MPI programs must contain exactly one call to an MPI initialization routine: MPI\_INIT or MPI\_INIT\_THREAD. Subsequent calls to any initialization routines are erroneous. The only MPI functions that may be invoked before the MPI initialization routines are called are MPI\_GET\_VERSION, MPI\_INITIALIZED, and MPI\_FINALIZED. The version for ISO C accepts the argc and argv that are provided by the arguments to main or NULL:

```
int main(int argc, char **argv)
{
    MPI_Init(&argc, &argv);

    /* parse arguments */
    /* main program */

    MPI_Finalize();    /* see below */
}
```

The Fortran version takes only IERROR.

Conforming implementations of MPI are required to allow applications to pass NULL for both the argc and argv arguments of main in C and C++. In C++, there is an alternative binding for MPI::Init that does not have these arguments at all.

Rationale. In some applications, libraries may be making the call to MPI\_Init, and may not have access to argc and argv from main. It is anticipated that applications requiring special information about the environment or information supplied by mpiexec can get that information from environment variables. (End of rationale.)

This routine cleans up all MPI state. Each process must call MPI\_FINALIZE before it exits. Unless there has been a call to MPI\_ABORT, each process must ensure that all pending nonblocking communications are (locally) complete before calling MPI\_FINALIZE. Further, at the instant at which the last process calls MPI\_FINALIZE, all pending sends must be matched by a receive, and all pending receives must be matched by a send.

For example, the following program is correct:

Without the matching receive, the program is erroneous:

7

8

9

10

11

12

13

14

15

16

17 18

19

38

39

40 41

42

43

```
1
            Process 0
                                    Process 1
2
            _____
                                    _____
3
            MPI_Init();
                                    MPI_Init();
4
            MPI_Send (dest=1);
5
            MPI_Finalize();
                                    MPI_Finalize();
```

A successful return from a blocking communication operation or from MPI\_WAIT or MPI\_TEST tells the user that the buffer can be reused and means that the communication is completed by the user, but does not guarantee that the local process has no more work to do. A successful return from MPI\_REQUEST\_FREE with a request handle generated by an MPI\_ISEND nullifies the handle but provides no assurance of operation completion. The MPI\_ISEND is complete only when it is known by some means that a matching receive has completed. MPI\_FINALIZE guarantees that all local actions required by communications the user has completed will, in fact, occur before it returns.

MPI\_FINALIZE guarantees nothing about pending communications that have not been completed (completion is assured only by MPI\_WAIT, MPI\_TEST, or MPI\_REQUEST\_FREE combined with some other verification of completion).

#### **Example 8.3** This program is correct:

```
20
                                        rank 1
21
22
23
     MPI_Isend();
                                        MPI_Recv();
^{24}
     MPI_Request_free();
                                       MPI_Barrier();
25
     MPI_Barrier();
                                        MPI_Finalize();
26
     MPI_Finalize();
                                        exit();
27
     exit();
28
29
     Example 8.4 This program is erroneous and its behavior is undefined:
30
```

```
rank 0
31
   ______
32
33
                            MPI_Recv();
   MPI_Isend();
34
   MPI_Request_free();
                            MPI_Finalize();
35
   MPI_Finalize();
                            exit();
36
   exit();
37
```

If no MPI\_BUFFER\_DETACH occurs between an MPI\_BSEND (or other buffered send) and MPI\_FINALIZE, the MPI\_FINALIZE implicitly supplies the MPI\_BUFFER\_DETACH.

**Example 8.5** This program is correct, and after the MPI\_Finalize, it is as if the buffer had been detached.

```
44
 rank 0
              rank 1
45
 ______
46
 47
48
             MPI_Finalize();
```

8.7. STARTUP 293

```
MPI_Bsend(); exit();
MPI_Finalize();
free(buffer);
exit();
```

**Example 8.6** In this example, MPI\_Iprobe() must return a FALSE flag. MPI\_Test\_cancelled() must return a TRUE flag, independent of the relative order of execution of MPI\_Cancel() in process 0 and MPI\_Finalize() in process 1.

The MPI\_Iprobe() call is there to make sure the implementation knows that the "tag1" message exists at the destination, without being able to claim that the user knows about it.

11 12 13

14

15

16

18

19

20

21

22

23

24

26

27 28

29

30

31

33

34

35

36

37

38

41 42

43 44

45 46

47

```
rank 0
                            rank 1
______
MPI_Init();
                           MPI_Init();
MPI_Isend(tag1);
MPI_Barrier();
                           MPI_Barrier();
                           MPI_Iprobe(tag2);
MPI_Barrier();
                           MPI_Barrier();
                           MPI_Finalize();
                            exit();
MPI_Cancel();
MPI_Wait();
MPI_Test_cancelled();
MPI_Finalize();
exit();
```

Advice to implementors. An implementation may need to delay the return from MPI\_FINALIZE until all potential future message cancellations have been processed. One possible solution is to place a barrier inside MPI\_FINALIZE (End of advice to implementors.)

Once MPI\_FINALIZE returns, no MPI routine (not even MPI\_INIT) may be called, except for MPI\_GET\_VERSION, MPI\_INITIALIZED, and MPI\_FINALIZED. Each process must complete any pending communication it initiated before it calls MPI\_FINALIZE. If the call returns, each process may continue local computations, or exit, without participating in further MPI communication with other processes. MPI\_FINALIZE is collective over all connected processes. If no processes were spawned, accepted or connected then this means over MPI\_COMM\_WORLD; otherwise it is collective over the union of all processes that have been and continue to be connected, as explained in Section 10.5.4 on page 330.

Advice to implementors. Even though a process has completed all the communication it initiated, such communication may not yet be completed from the viewpoint of the underlying MPI system. E.g., a blocking send may have completed, even though the data is still buffered at the sender. The MPI implementation must ensure that a process has completed any involvement in MPI communication before MPI\_FINALIZE returns. Thus, if a process exits after the call to MPI\_FINALIZE, this will not cause an ongoing communication to fail. (End of advice to implementors.)

Although it is not required that all processes return from MPI\_FINALIZE, it is required that at least process 0 in MPI\_COMM\_WORLD return, so that users can know that the MPI portion of the computation is over. In addition, in a POSIX environment, they may desire to supply an exit code for each process that returns from MPI\_FINALIZE.

5 6 7

1

2

3

4

**Example 8.7** The following illustrates the use of requiring that at least one process return and that it be known that process 0 is one of the processes that return. One wants code like the following to work no matter how many processes return.

9 10

11 12

13

14

15

16

18

23

24

25 26

27 28

29

30

31

32 33

34

35

36

8

```
MPI_Comm_rank(MPI_COMM_WORLD, &myrank);
    MPI_Finalize();
    if (myrank == 0) {
        resultfile = fopen("outfile", "w");
        dump_results(resultfile);
        fclose(resultfile);
    }
    exit(0);
MPI_INITIALIZED( flag )
                                     Flag is true if MPI_INIT has been called and false
 OUT
           flag
                                     otherwise.
int MPI_Initialized(int *flag)
MPI_INITIALIZED(FLAG, IERROR)
    LOGICAL FLAG
```

INTEGER IERROR

This routine may be used to determine whether MPI\_INIT has been called. MPI\_INITIALIZED returns true if the calling process has called MPI\_INIT. Whether

{bool MPI::Is\_initialized() (binding deprecated, see Section 15.2)}

MPI\_FINALIZE has been called does not affect the behavior of MPI\_INITIALIZED. It is one of the few routines that may be called before MPI\_INIT is called.

```
39
     MPI_ABORT( comm, errorcode )
40
       IN
                 comm
                                             communicator of tasks to abort
41
       IN
                                             error code to return to invoking environment
                 errorcode
42
43
44
     int MPI_Abort(MPI_Comm comm, int errorcode)
45
     MPI_ABORT(COMM, ERRORCODE, IERROR)
46
          INTEGER COMM, ERRORCODE, IERROR
47
48
     {void MPI::Comm::Abort(int errorcode) (binding deprecated, see Section 15.2)}
```

8.7. STARTUP 295

This routine makes a "best attempt" to abort all tasks in the group of comm. This function does not require that the invoking environment take any action with the error code. However, a Unix or POSIX environment should handle this as a return errorcode from the main program.

It may not be possible for an MPI implementation to abort only the processes represented by comm if this is a subset of the processes. In this case, the MPI implementation should attempt to abort all the connected processes but should not abort any unconnected processes. If no processes were spawned, accepted or connected then this has the effect of aborting all the processes associated with MPI\_COMM\_WORLD.

Rationale. The communicator argument is provided to allow for future extensions of MPI to environments with, for example, dynamic process management. In particular, it allows but does not require an MPI implementation to abort a subset of MPI\_COMM\_WORLD. (End of rationale.)

Advice to users. Whether the errorcode is returned from the executable or from the MPI process startup mechanism (e.g., mpiexec), is an aspect of quality of the MPI library but not mandatory. (End of advice to users.)

Advice to implementors. Where possible, a high-quality implementation will try to return the errorcode from the MPI process startup mechanism (e.g. mpiexec or singleton init). (End of advice to implementors.)

### 8.7.1 Allowing User Functions at Process Termination

There are times in which it would be convenient to have actions happen when an MPI process finishes. For example, a routine may do initializations that are useful until the MPI job (or that part of the job that being terminated in the case of dynamically created processes) is finished. This can be accomplished in MPI by attaching an attribute to MPI\_COMM\_SELF with a callback function. When MPI\_FINALIZE is called, it will first execute the equivalent of an MPI\_COMM\_FREE on MPI\_COMM\_SELF. This will cause the delete callback function to be executed on all keys associated with MPI\_COMM\_SELF, in the reverse order that they were set on MPI\_COMM\_SELF. If no key has been attached to MPI\_COMM\_SELF, then no callback is invoked. The "freeing" of MPI\_COMM\_SELF occurs before any other parts of MPI are affected. Thus, for example, calling MPI\_FINALIZED will return false in any of these callback functions. Once done with MPI\_COMM\_SELF, the order and rest of the actions taken by MPI\_FINALIZE is not specified.

Advice to implementors. Since attributes can be added from any supported language, the MPI implementation needs to remember the creating language so the correct callback is made. Implementations that use the attribute delete callback on MPI\_COMM\_SELF internally should register their internal callbacks before returning from MPI\_INIT\_THREAD, so that libraries or applications will not have portions of the MPI implementation shut down before the application-level callbacks are made. (End of advice to implementors.)

8.7.2

One of the goals of MPI was to allow for layered libraries. In order for a library to do this cleanly, it needs to know if MPI is active. In MPI the function MPI\_INITIALIZED was provided to tell if MPI had been initialized. The problem arises in knowing if MPI has been finalized. Once MPI has been finalized it is no longer active and cannot be restarted. A library needs to be able to determine this to act accordingly. To achieve this the following function is needed:

```
MPI_FINALIZED(flag)
OUT flag true if MPI was finalized (logical)
int MPI_Finalized(int *flag)
MPI_FINALIZED(FLAG, IERROR)
    LOGICAL FLAG
    INTEGER IERROR

{bool MPI::Is_finalized() (binding deprecated, see Section 15.2) }
```

Determining Whether MPI Has Finished

This routine returns true if MPI\_FINALIZE has completed. It is legal to call MPI\_FINALIZED before MPI\_INIT and after MPI\_FINALIZE.

Advice to users. MPI is "active" and it is thus safe to call MPI functions if MPI\_INIT has completed and MPI\_FINALIZE has not completed. If a library has no other way of knowing whether MPI is active or not, then it can use MPI\_INITIALIZED and MPI\_FINALIZED to determine this. For example, MPI is "active" in callback functions that are invoked during MPI\_FINALIZE. (End of advice to users.)

# 8.8 Portable MPI Process Startup

A number of implementations of MPI provide a startup command for MPI programs that is of the form

```
mpirun <mpirun arguments> <program> <program arguments>
```

Separating the command to start the program from the program itself provides flexibility, particularly for network and heterogeneous implementations. For example, the startup script need not run on one of the machines that will be executing the MPI program itself.

Having a standard startup mechanism also extends the portability of MPI programs one step further, to the command lines and scripts that manage them. For example, a validation suite script that runs hundreds of programs can be a portable script if it is written using such a standard starup mechanism. In order that the "standard" command not be confused with existing practice, which is not standard and not portable among implementations, instead of mpirun MPI specifies mpiexec.

While a standardized startup mechanism improves the usability of MPI, the range of environments is so diverse (e.g., there may not even be a command line interface) that MPI cannot mandate such a mechanism. Instead, MPI specifies an mpiexec startup command

5

6

10 11

12

13

14

15

16

18

19

20

21

22

23

2425

26 27

28

29

30 31

32

34 35

36

38

39

42

43 44

45 46

47

and recommends but does not require it, as advice to implementors. However, if an implementation does provide a command called mpiexec, it must be of the form described below.

It is suggested that

```
mpiexec -n <numprocs>  program>
```

be at least one way to start contains <numprocs> processes. Other arguments to mpiexec may be implementation-dependent.

Advice to implementors. Implementors, if they do provide a special startup command for MPI programs, are advised to give it the following form. The syntax is chosen in order that mpiexec be able to be viewed as a command-line version of MPI\_COMM\_SPAWN (See Section 10.3.4).

Analogous to MPI\_COMM\_SPAWN, we have

```
mpiexec -n
                <maxprocs>
                          >
        -soft
        -host
                <
                          >
        -arch
                <
                          >
                <
        -wdir
        -path
                <
                          >
        -file
                <
                          >
        <command line>
```

for the case where a single command line for the application program and its arguments will suffice. See Section 10.3.4 for the meanings of these arguments. For the case corresponding to MPI\_COMM\_SPAWN\_MULTIPLE there are two possible formats:

Form A:

```
mpiexec { <above arguments> } : { ... } : { ... }
```

As with MPI\_COMM\_SPAWN, all the arguments are optional. (Even the -n x argument is optional; the default is implementation dependent. It might be 1, it might be taken from an environment variable, or it might be specified at compile time.) The names and meanings of the arguments are taken from the keys in the info argument to MPI\_COMM\_SPAWN. There may be other, implementation-dependent arguments as well.

Note that Form A, though convenient to type, prevents colons from being program arguments. Therefore an alternate, file-based form is allowed:

Form B:

```
mpiexec -configfile <filename>
```

where the lines of <filename> are of the form separated by the colons in Form A. Lines beginning with '#' are comments, and lines may be continued by terminating the partial line with ''. **Example 8.8** Start 16 instances of myprog on the current or default machine: mpiexec -n 16 myprog **Example 8.9** Start 10 processes on the machine called ferrari: mpiexec -n 10 -host ferrari myprog Example 8.10 Start three copies of the same program with different command-line arguments: mpiexec myprog infile1 : myprog infile2 : myprog infile3 Example 8.11 Start the ocean program on five Suns and the atmos program on 10 RS/6000's: mpiexec -n 5 -arch sun ocean : -n 10 -arch rs6000 atmos It is assumed that the implementation in this case has a method for choosing hosts of the appropriate type. Their ranks are in the order specified. Example 8.12 Start the ocean program on five Suns and the atmos program on 10 RS/6000's (Form B): mpiexec -configfile myfile where myfile contains -n 5 -arch sun ocean -n 10 -arch rs6000 atmos (End of advice to implementors.) 

# Chapter 9

# The Info Object

Many of the routines in MPI take an argument info. info is an opaque object with a handle of type MPI\_Info in C, MPI::Info in C++, and INTEGER in Fortran. It stores an unordered set of (key,value) pairs (both key and value are strings). A key can have only one value. MPI reserves several keys and requires that if an implementation uses a reserved key, it must provide the specified functionality. An implementation is not required to support these keys and may support any others not reserved by MPI.

An implementation must support info objects as caches for arbitrary (key, value) pairs, regardless of whether it recognizes the key. Each function that takes hints in the form of an MPI\_Info must be prepared to ignore any key it does not recognize. This description of info objects does not attempt to define how a particular function should react if it recognizes a key but not the associated value. MPI\_INFO\_GET\_NKEYS, MPI\_INFO\_GET\_NTHKEY, MPI\_INFO\_GET\_VALUELEN, and MPI\_INFO\_GET must retain all (key,value) pairs so that layered functionality can also use the Info object.

Keys have an implementation-defined maximum length of MPI\_MAX\_INFO\_KEY, which is at least 32 and at most 255. Values have an implementation-defined maximum length of MPI\_MAX\_INFO\_VAL. In Fortran, leading and trailing spaces are stripped from both. Returned values will never be larger than these maximum lengths. Both key and value are case sensitive.

Rationale. Keys have a maximum length because the set of known keys will always be finite and known to the implementation and because there is no reason for keys to be complex. The small maximum size allows applications to declare keys of size MPI\_MAX\_INFO\_KEY. The limitation on value sizes is so that an implementation is not forced to deal with arbitrarily long strings. (End of rationale.)

Advice to users. MPI\_MAX\_INFO\_VAL might be very large, so it might not be wise to declare a string of that size. (End of advice to users.)

When it is an argument to a nonblocking routine, info is parsed before that routine returns, so that it may be modified or freed immediately after return.

When the descriptions refer to a key or value as being a boolean, an integer, or a list, they mean the string representation of these types. An implementation may define its own rules for how info value strings are converted to other types, but to ensure portability, every implementation must support the following representations. Legal values for a boolean must include the strings "true" and "false" (all lowercase). For integers, legal values must include

string representations of decimal values of integers that are within the range of a standard integer type in the program. (However it is possible that not every legal integer is a legal value for a given key.) On positive numbers, + signs are optional. No space may appear between a + or - sign and the leading digit of a number. For comma separated lists, the string must contain legal elements separated by commas. Leading and trailing spaces are stripped automatically from the types of info values described above and for each element of a comma separated list. These rules apply to all info values of these types. Implementations are free to specify a different interpretation for values of other info keys.

```
MPI_INFO_CREATE(info)
```

```
OUT info info object created (handle)
```

```
int MPI_Info_create(MPI_Info *info)
```

MPI\_INFO\_CREATE(INFO, IERROR)
INTEGER INFO, IERROR

```
{static MPI::Info MPI::Info::Create() (binding deprecated, see Section 15.2)}
```

MPI\_INFO\_CREATE creates a new info object. The newly created object contains no key/value pairs.

```
MPI_INFO_SET(info, key, value)
```

```
INOUTinfoinfo object (handle)INkeykey (string)INvaluevalue (string)
```

```
int MPI_Info_set(MPI_Info info, char *key, char *value)
```

```
MPI_INFO_SET(INFO, KEY, VALUE, IERROR)
INTEGER INFO, IERROR
```

CHARACTER\*(\*) KEY, VALUE

MPI\_INFO\_SET adds the (key,value) pair to info, and overrides the value if a value for the same key was previously set. key and value are null-terminated strings in C. In Fortran, leading and trailing spaces in key and value are stripped. If either key or value are larger than the allowed maximums, the errors MPI\_ERR\_INFO\_KEY or MPI\_ERR\_INFO\_VALUE are raised, respectively.

```
MPI_INFO_DELETE(info, key)
```

INOUT	info	info object (handle)
IN	key	key (string)

15

16

24

26

46

47

```
int MPI_Info_delete(MPI_Info info, char *key)
MPI_INFO_DELETE(INFO, KEY, IERROR)
    INTEGER INFO, IERROR
    CHARACTER*(*) KEY
{void MPI::Info::Delete(const char* key) (binding deprecated, see Section 15.2) }
    MPI_INFO_DELETE deletes a (key, value) pair from info. If key is not defined in info,
the call raises an error of class MPI_ERR_INFO_NOKEY.
MPI_INFO_GET(info, key, valuelen, value, flag)
                                                                                              12
  IN
            info
                                         info object (handle)
                                                                                              13
  IN
            key
                                         key (string)
                                                                                              14
            valuelen
  IN
                                         length of value arg (integer)
  OUT
            value
                                         value (string)
                                                                                              18
  OUT
            flag
                                         true if key defined, false if not (boolean)
                                                                                              19
                                                                                              20
int MPI_Info_get(MPI_Info info, char *key, int valuelen, char *value,
                                                                                              21
                int *flag)
                                                                                              22
MPI_INFO_GET(INFO, KEY, VALUELEN, VALUE, FLAG, IERROR)
                                                                                              23
    INTEGER INFO, VALUELEN, IERROR
    CHARACTER*(*) KEY, VALUE
                                                                                              25
    LOGICAL FLAG
                                                                                              27
{bool MPI::Info::Get(const char* key, int valuelen, char* value) const
                                                                                              28
                (binding deprecated, see Section 15.2) }
                                                                                              29
    This function retrieves the value associated with key in a previous call to
                                                                                              30
MPI_INFO_SET. If such a key exists, it sets flag to true and returns the value in value,
                                                                                              31
otherwise it sets flag to false and leaves value unchanged. valuelen is the number of characters
                                                                                              32
available in value. If it is less than the actual size of the value, the value is truncated. In
                                                                                              33
C, valuelen should be one less than the amount of allocated space to allow for the null
                                                                                              34
terminator.
                                                                                              35
    If key is larger than MPI_MAX_INFO_KEY, the call is erroneous.
                                                                                              36
                                                                                              37
                                                                                              38
MPI_INFO_GET_VALUELEN(info, key, valuelen, flag)
                                                                                              39
  IN
            info
                                         info object (handle)
                                                                                              41
  IN
                                         key (string)
            key
                                                                                              42
  OUT
            valuelen
                                         length of value arg (integer)
                                                                                              43
  OUT
            flag
                                         true if key defined, false if not (boolean)
                                                                                              44
                                                                                              45
```

int MPI\_Info\_get\_valuelen(MPI\_Info info, char \*key, int \*valuelen,

int \*flag)

2

5

6

7

41

44

```
MPI_INFO_GET_VALUELEN(INFO, KEY, VALUELEN, FLAG, IERROR)
          INTEGER INFO, VALUELEN, IERROR
3
          LOGICAL FLAG
4
          CHARACTER*(*) KEY
     {bool MPI::Info::Get_valuelen(const char* key, int& valuelen) const (binding
                     deprecated, see Section 15.2) }
8
          Retrieves the length of the value associated with key. If key is defined, valuelen is set
9
     to the length of its associated value and flag is set to true. If key is not defined, valuelen is
10
     not touched and flag is set to false. The length returned in C or C++ does not include the
11
     end-of-string character.
12
          If key is larger than MPI_MAX_INFO_KEY, the call is erroneous.
13
14
     MPI_INFO_GET_NKEYS(info, nkeys)
15
16
       IN
                 info
                                              info object (handle)
17
       OUT
                 nkeys
                                              number of defined keys (integer)
18
19
     int MPI_Info_get_nkeys(MPI_Info info, int *nkeys)
20
21
     MPI_INFO_GET_NKEYS(INFO, NKEYS, IERROR)
22
          INTEGER INFO, NKEYS, IERROR
23
     {int MPI::Info::Get_nkeys() const (binding deprecated, see Section 15.2) }
24
25
          MPI_INFO_GET_NKEYS returns the number of currently defined keys in info.
26
27
     MPI_INFO_GET_NTHKEY(info, n, key)
28
29
       IN
                 info
                                              info object (handle)
30
       IN
                                              key number (integer)
                 n
31
32
       OUT
                 key
                                              key (string)
33
34
     int MPI_Info_get_nthkey(MPI_Info info, int n, char *key)
35
     MPI_INFO_GET_NTHKEY(INFO, N, KEY, IERROR)
36
          INTEGER INFO, N, IERROR
37
          CHARACTER*(*) KEY
38
39
     {void MPI::Info::Get_nthkey(int n, char* key) const (binding deprecated, see
40
                     Section 15.2) }
          This function returns the nth defined key in info. Keys are numbered 0 \dots N-1 where
42
43
```

N is the value returned by MPI\_INFO\_GET\_NKEYS. All keys between 0 and N-1 are guaranteed to be defined. The number of a given key does not change as long as info is not modified with MPI\_INFO\_SET or MPI\_INFO\_DELETE.

13 14 15

16

18

19 20

21

22

23 24

26

```
MPI_INFO_DUP(info, newinfo)
  IN
           info
                                      info object (handle)
  OUT
           newinfo
                                      info object (handle)
int MPI_Info_dup(MPI_Info info, MPI_Info *newinfo)
MPI_INFO_DUP(INFO, NEWINFO, IERROR)
    INTEGER INFO, NEWINFO, IERROR
{MPI::Info MPI::Info::Dup() const (binding deprecated, see Section 15.2)}
    MPI_INFO_DUP duplicates an existing info object, creating a new object, with the
same (key,value) pairs and the same ordering of keys.
MPI_INFO_FREE(info)
  INOUT
           info
                                      info object (handle)
int MPI_Info_free(MPI_Info *info)
MPI_INFO_FREE(INFO, IERROR)
    INTEGER INFO, IERROR
{void MPI::Info::Free() (binding deprecated, see Section 15.2) }
```

This function frees info and sets it to MPI\_INFO\_NULL. The value of an info argument is interpreted each time the info is passed to a routine. Changes to an info after return from a routine do not affect that interpretation.

## Chapter 10

# **Process Creation and Management**

#### 10.1 Introduction

MPI is primarily concerned with communication rather than process or resource management. However, it is necessary to address these issues to some degree in order to define a useful framework for communication. This chapter presents a set of MPI interfaces that allow for a variety of approaches to process management while placing minimal restrictions on the execution environment.

The MPI model for process creation allows both the creation of an intial set of processes related by their membership in a common MPI\_COMM\_WORLD and the creation and management of processes after an MPI application has been started. A major impetus for the later form of process creation comes from the PVM [23] research effort. This work has provided a wealth of experience with process management and resource control that illustrates their benefits and potential pitfalls.

The MPI Forum decided not to address resource control because it was not able to design a portable interface that would be appropriate for the broad spectrum of existing and potential resource and process controllers. Resource control can encompass a wide range of abilities, including adding and deleting nodes from a virtual parallel machine, reserving and scheduling resources, managing compute partitions of an MPP, and returning information about available resources. assumes that resource control is provided externally—probably by computer vendors, in the case of tightly coupled systems, or by a third party software package when the environment is a cluster of workstations.

The reasons for including process management in MPI are both technical and practical. Important classes of message-passing applications require process control. These include task farms, serial applications with parallel modules, and problems that require a run-time assessment of the number and type of processes that should be started. On the practical side, users of workstation clusters who are migrating from PVM to MPI may be accustomed to using PVM's capabilities for process and resource management. The lack of these features would be a practical stumbling block to migration.

The following goals are central to the design of MPI process management:

- The MPI process model must apply to the vast majority of current parallel environments. These include everything from tightly integrated MPPs to heterogeneous networks of workstations.
- MPI must not take over operating system responsibilities. It should instead provide a

 clean interface between an application and system software.

- MPI must guarantee communication determinism in the presense of dynamic processes, i.e., dynamic process management must not introduce unavoidable race conditions.
- MPI must not contain features that compromise performance.

The process management model addresses these issues in two ways. First, MPI remains primarily a communication library. It does not manage the parallel environment in which a parallel program executes, though it provides a minimal interface between an application and external resource and process managers.

Second, MPI maintains a consistent concept of a communicator, regardless of how its members came into existence. A communicator is never changed once created, and it is always created using deterministic collective operations.

## 10.2 The Dynamic Process Model

The dynamic process model allows for the creation and cooperative termination of processes after an MPI application has started. It provides a mechanism to establish communication between the newly created processes and the existing MPI application. It also provides a mechanism to establish communication between two existing MPI applications, even when one did not "start" the other.

#### 10.2.1 Starting Processes

MPI applications may start new processes through an interface to an external process manager.

MPI\_COMM\_SPAWN starts MPI processes and establishes communication with them, returning an intercommunicator. MPI\_COMM\_SPAWN\_MULTIPLE starts several different binaries (or the same binary with different arguments), placing them in the same MPI\_COMM\_WORLD and returning an intercommunicator.

MPI uses the existing group abstraction to represent processes. A process is identified by a (group, rank) pair.

#### 10.2.2 The Runtime Environment

The MPI\_COMM\_SPAWN and MPI\_COMM\_SPAWN\_MULTIPLE routines provide an interface between MPI and the *runtime environment* of an MPI application. The difficulty is that there is an enormous range of runtime environments and application requirements, and MPI must not be tailored to any particular one. Examples of such environments are:

• MPP managed by a batch queueing system. Batch queueing systems generally allocate resources before an application begins, enforce limits on resource use (CPU time, memory use, etc.), and do not allow a change in resource allocation after a job begins. Moreover, many MPPs have special limitations or extensions, such as a limit on the number of processes that may run on one processor, or the ability to gang-schedule processes of a parallel application.

- Network of workstations with PVM. PVM (Parallel Virtual Machine) allows a user to create a "virtual machine" out of a network of workstations. An application may extend the virtual machine or manage processes (create, kill, redirect output, etc.) through the PVM library. Requests to manage the machine or processes may be intercepted and handled by an external resource manager.
- Network of workstations managed by a load balancing system. A load balancing system may choose the location of spawned processes based on dynamic quantities, such as load average. It may transparently migrate processes from one machine to another when a resource becomes unavailable.
- Large SMP with Unix. Applications are run directly by the user. They are scheduled at a low level by the operating system. Processes may have special scheduling characteristics (gang-scheduling, processor affinity, deadline scheduling, processor locking, etc.) and be subject to OS resource limits (number of processes, amount of memory, etc.).

MPI assumes, implicitly, the existence of an environment in which an application runs. It does not provide "operating system" services, such as a general ability to query what processes are running, to kill arbitrary processes, to find out properties of the runtime environment (how many processors, how much memory, etc.).

Complex interaction of an MPI application with its runtime environment should be done through an environment-specific API. An example of such an API would be the PVM task and machine management routines — pvm\_addhosts, pvm\_config, pvm\_tasks, etc., possibly modified to return an MPI (group,rank) when possible. A Condor or PBS API would be another possibility.

At some low level, obviously, MPI must be able to interact with the runtime system, but the interaction is not visible at the application level and the details of the interaction are not specified by the MPI standard.

In many cases, it is impossible to keep environment-specific information out of the MPI interface without seriously compromising MPI functionality. To permit applications to take advantage of environment-specific functionality, many MPI routines take an info argument that allows an application to specify environment-specific information. There is a tradeoff between functionality and portability: applications that make use of info are not portable.

MPI does not require the existence of an underlying "virtual machine" model, in which there is a consistent global view of an MPI application and an implicit "operating system" managing resources and processes. For instance, processes spawned by one task may not be visible to another; additional hosts added to the runtime environment by one process may not be visible in another process; tasks spawned by different processes may not be automatically distributed over available resources.

Interaction between MPI and the runtime environment is limited to the following areas:

- A process may start new processes with MPI\_COMM\_SPAWN and MPI\_COMM\_SPAWN\_MULTIPLE.
- When a process spawns a child process, it may optionally use an info argument to tell the runtime environment where or how to start the process. This extra information may be opaque to MPI.

the initial runtime environment is, namely how many processes can usefully be started in all. One can subtract the size of MPI\_COMM\_WORLD from this value to find out how many processes might usefully be started in addition to those already running.

## 10.3 Process Manager Interface

### \_

#### 10.3.1 Processes in MPI

A process is represented in MPI by a (group, rank) pair. A (group, rank) pair specifies a unique process but a process does not determine a unique (group, rank) pair, since a process may belong to several groups.

• An attribute MPI\_UNIVERSE\_SIZE on MPI\_COMM\_WORLD tells a program how "large"

## 10.3.2 Starting Processes and Establishing Communication

The following routine starts a number of MPI processes and establishes communication with them, returning an intercommunicator.

Advice to users. It is possible in MPI to start a static SPMD or MPMD application by starting first one process and having that process start its siblings with MPI\_COMM\_SPAWN. This practice is discouraged primarily for reasons of performance. If possible, it is preferable to start all processes at once, as a single MPI application. (End of advice to users.)

# MPI\_COMM\_SPAWN(command, argv, maxprocs, info, root, comm, intercomm, array\_of\_errcodes)

IN	command	name of program to be spawned (string, significant only at root)
IN	argv	arguments to $\operatorname{command}$ (array of strings, significant only at root)
IN	maxprocs	maximum number of processes to start (integer, significant only at root)
IN	info	a set of key-value pairs telling the runtime system where and how to start the processes (handle, significant only at root)
IN	root	rank of process in which previous arguments are examined (integer)
IN	comm	intra communicator containing group of spawning processes (handle) $$
OUT	intercomm	intercommunicator between original group and the newly spawned group (handle)
OUT	array_of_errcodes	one code per process (array of integer)

MPI\_COMM\_SPAWN tries to start maxprocs identical copies of the MPI program specified by command, establishing communication with them and returning an intercommunicator. The spawned processes are referred to as children. The children have their own MPI\_COMM\_WORLD, which is separate from that of the parents. MPI\_COMM\_SPAWN is collective over comm, and also may not return until MPI\_INIT has been called in the children. Similarly, MPI\_INIT in the children may not return until all parents have called MPI\_COMM\_SPAWN. In this sense, MPI\_COMM\_SPAWN in the parents and MPI\_INIT in the children form a collective operation over the union of parent and child processes. The intercommunicator returned by MPI\_COMM\_SPAWN contains the parent processes in the local group and the child processes in the remote group. The ordering of processes in the local and remote groups is the same as the ordering of the group of the comm in the parents and of MPI\_COMM\_WORLD of the children, respectively. This intercommunicator can be obtained in the children through the function MPI\_COMM\_GET\_PARENT.

int root) const (binding deprecated, see Section 15.2) }

Advice to users. An implementation may automatically establish communication before MPI\_INIT is called by the children. Thus, completion of MPI\_COMM\_SPAWN in the parent does not necessarily mean that MPI\_INIT has been called in the children (although the returned intercommunicator can be used immediately). (End of advice to users.)

The command argument The command argument is a string containing the name of a program to be spawned. The string is null-terminated in C. In Fortran, leading and trailing spaces are stripped. MPI does not specify how to find the executable or how the working directory is determined. These rules are implementation-dependent and should be appropriate for the runtime environment.

Advice to implementors. The implementation should use a natural rule for finding executables and determining working directories. For instance, a homogeneous system with a global file system might look first in the working directory of the spawning process, or might search the directories in a PATH environment variable as do Unix

 shells. An implementation on top of PVM would use PVM's rules for finding executables (usually in \$HOME/pvm3/bin/\$PVM\_ARCH). An MPI implementation running under POE on an IBM SP would use POE's method of finding executables. An implementation should document its rules for finding executables and determining working directories, and a high-quality implementation should give the user some control over these rules. (*End of advice to implementors*.)

If the program named in command does not call MPI\_INIT, but instead forks a process that calls MPI\_INIT, the results are undefined. Implementations may allow this case to work but are not required to.

Advice to users. MPI does not say what happens if the program you start is a shell script and that shell script starts a program that calls MPI\_INIT. Though some implementations may allow you to do this, they may also have restrictions, such as requiring that arguments supplied to the shell script be supplied to the program, or requiring that certain parts of the environment not be changed. (*End of advice to users.*)

The argv argument argv is an array of strings containing arguments that are passed to the program. The first element of argv is the first argument passed to command, not, as is conventional in some contexts, the command itself. The argument list is terminated by NULL in C and C++ and an empty string in Fortran. In Fortran, leading and trailing spaces are always stripped, so that a string consisting of all spaces is considered an empty string. The constant MPI\_ARGV\_NULL may be used in C, C++ and Fortran to indicate an empty argument list. In C and C++, this constant is the same as NULL.

#### Example 10.1 Examples of argv in C and Fortran

char command[] = "ocean";

```
To run the program "ocean" with arguments "-gridfile" and "ocean1.grd" in C:
```

```
29
             char *argv[] = {"-gridfile", "ocean1.grd", NULL};
30
             MPI_Comm_spawn(command, argv, ...);
31
     or, if not everything is known at compile time:
32
33
             char *command;
34
             char **argv;
35
             command = "ocean";
36
             argv=(char **)malloc(3 * sizeof(char *));
37
             argv[0] = "-gridfile";
38
             argv[1] = "ocean1.grd";
39
             argv[2] = NULL;
40
             MPI_Comm_spawn(command, argv, ...);
41
     In Fortran:
42
43
             CHARACTER*25 command, argv(3)
44
             command = ' ocean '
45
             argv(1) = ' -gridfile '
46
             argv(2) = 'ocean1.grd'
47
             argv(3) = , ,
```

call MPI\_COMM\_SPAWN(command, argv, ...)

Arguments are supplied to the program if this is allowed by the operating system. In C, the MPI\_COMM\_SPAWN argument argv differs from the argv argument of main in two respects. First, it is shifted by one element. Specifically, argv[0] of main is provided by the implementation and conventionally contains the name of the program (given by command). argv[1] of main corresponds to argv[0] in MPI\_COMM\_SPAWN, argv[2] of main to argv[1] of MPI\_COMM\_SPAWN, etc. Second, argv of MPI\_COMM\_SPAWN must be null-terminated, so that its length can be determined. Passing an argv of MPI\_ARGV\_NULL to MPI\_COMM\_SPAWN results in main receiving argc of 1 and an argv whose element 0 is (conventionally) the name of the program.

If a Fortran implementation supplies routines that allow a program to obtain its arguments, the arguments may be available through that mechanism. In C, if the operating system does not support arguments appearing in argv of main(), the MPI implementation may add the arguments to the argv that is passed to MPI\_INIT.

The maxprocs argument MPI tries to spawn maxprocs processes. If it is unable to spawn maxprocs processes, it raises an error of class MPI\_ERR\_SPAWN.

An implementation may allow the info argument to change the default behavior, such that if the implementation is unable to spawn all maxprocs processes, it may spawn a smaller number of processes instead of raising an error. In principle, the info argument may specify an arbitrary set  $\{m_i : 0 \le m_i \le \text{maxprocs}\}$  of allowed values for the number of processes spawned. The set  $\{m_i\}$  does not necessarily include the value maxprocs. If an implementation is able to spawn one of these allowed numbers of processes,

MPI\_COMM\_SPAWN returns successfully and the number of spawned processes, m, is given by the size of the remote group of intercomm. If m is less than maxproc, reasons why the other processes were not spawned are given in array\_of\_errcodes as described below. If it is not possible to spawn one of the allowed numbers of processes, MPI\_COMM\_SPAWN raises an error of class MPI\_ERR\_SPAWN.

A spawn call with the default behavior is called *hard*. A spawn call for which fewer than maxprocs processes may be returned is called soft. See Section 10.3.4 on page 315 for more information on the soft key for info.

Advice to users. By default, requests are hard and MPI errors are fatal. This means that by default there will be a fatal error if MPI cannot spawn all the requested processes. If you want the behavior "spawn as many processes as possible, up to N," you should do a soft spawn, where the set of allowed values  $\{m_i\}$  is  $\{0...N\}$ . However, this is not completely portable, as implementations are not required to support soft spawning. (End of advice to users.)

The info argument The info argument to all of the routines in this chapter is an opaque handle of type MPI\_Info in C, MPI::Info in C++ and INTEGER in Fortran. It is a container for a number of user-specified (key,value) pairs. key and value are strings (null-terminated char\* in C, character\*(\*) in Fortran). Routines to create and manipulate the info argument are described in Section 9 on page 299.

For the SPAWN calls, info provides additional (and possibly implementation-dependent) instructions to MPI and the runtime system on how to start processes. An application may pass MPI\_INFO\_NULL in C or Fortran. Portable programs not requiring detailed control over process locations should use MPI\_INFO\_NULL.

MPI does not specify the content of the info argument, except to reserve a number of special key values (see Section 10.3.4 on page 315). The info argument is quite flexible and could even be used, for example, to specify the executable and its command-line arguments. In this case the command argument to MPI\_COMM\_SPAWN could be empty. The ability to do this follows from the fact that MPI does not specify how an executable is found, and the info argument can tell the runtime system where to "find" the executable "" (empty string). Of course a program that does this will not be portable across MPI implementations.

The root argument All arguments before the root argument are examined only on the process whose rank in comm is equal to root. The value of these arguments on other processes is ignored.

The array\_of\_errcodes argument The array\_of\_errcodes is an array of length maxprocs in which MPI reports the status of each process that MPI was requested to start. If all maxprocs processes were spawned, array\_of\_errcodes is filled in with the value MPI\_SUCCESS. If only m ( $0 \le m < \text{maxprocs}$ ) processes are spawned, m of the entries will contain MPI\_SUCCESS and the rest will contain an implementation-specific error code indicating the reason MPI could not start the process. MPI does not specify which entries correspond to failed processes. An implementation may, for instance, fill in error codes in one-to-one correspondence with a detailed specification in the info argument. These error codes all belong to the error class MPI\_ERR\_SPAWN if there was no error in the argument list. In C or Fortran, an application may pass MPI\_ERRCODES\_IGNORE if it is not interested in the error codes. In C++ this constant does not exist, and the array\_of\_errcodes argument may be omitted from the argument list.

Advice to implementors. MPI\_ERRCODES\_IGNORE in Fortran is a special type of constant, like MPI\_BOTTOM. See the discussion in Section 2.5.4 on page 14. (End of advice to implementors.)

If a process was started with MPI\_COMM\_SPAWN or MPI\_COMM\_SPAWN\_MULTIPLE, MPI\_COMM\_GET\_PARENT returns the "parent" intercommunicator of the current process. This parent intercommunicator is created implicitly inside of MPI\_INIT and is the same intercommunicator returned by SPAWN in the parents.

If the process was not spawned,  $MPI\_COMM\_GET\_PARENT$  returns  $MPI\_COMM\_NULL$ . After the parent communicator is freed or disconnected,  $MPI\_COMM\_GET\_PARENT$  returns  $MPI\_COMM\_NULL$ .

Advice to users. MPI\_COMM\_GET\_PARENT returns a handle to a single intercommunicator. Calling MPI\_COMM\_GET\_PARENT a second time returns a handle to the same intercommunicator. Freeing the handle with MPI\_COMM\_DISCONNECT or MPI\_COMM\_FREE will cause other references to the intercommunicator to become invalid (dangling). Note that calling MPI\_COMM\_FREE on the parent communicator is not useful. (End of advice to users.)

Rationale. The desire of the Forum was to create a constant MPI\_COMM\_PARENT similar to MPI\_COMM\_WORLD. Unfortunately such a constant cannot be used (syntactically) as an argument to MPI\_COMM\_DISCONNECT, which is explicitly allowed. (End of rationale.)

#### 10.3.3 Starting Multiple Executables and Establishing Communication

While MPI\_COMM\_SPAWN is sufficient for most cases, it does not allow the spawning of multiple binaries, or of the same binary with multiple sets of arguments. The following routine spawns multiple binaries or the same binary with multiple sets of arguments, establishing communication with them and placing them in the same MPI\_COMM\_WORLD.

MPI\_COMM\_SPAWN\_MULTIPLE(count, array\_of\_commands, array\_of\_argv, array\_of\_maxprocs, array\_of\_info, root, comm, intercomm, array\_of\_errcodes)

IN	count	number of commands (positive integer, significant to MPI only at root — see advice to users)
IN	array_of_commands	programs to be executed (array of strings, significant only at root)
IN	array_of_argv	arguments for commands (array of array of strings, significant only at root)
IN	array_of_maxprocs	maximum number of processes to start for each command (array of integer, significant only at root)
IN	array_of_info	info objects telling the runtime system where and how to start processes (array of handles, significant only at root)
IN	root	rank of process in which previous arguments are examined (integer)
IN	comm	intra communicator containing group of spawning processes (handle) $$
OUT	intercomm	intercommunicator between original group and newly spawned group (handle)
OUT	array_of_errcodes	one error code per process (array of integer)

 $^{46}$ 

```
1
    MPI_COMM_SPAWN_MULTIPLE(COUNT, ARRAY_OF_COMMANDS, ARRAY_OF_ARGV,
2
                   ARRAY_OF_MAXPROCS, ARRAY_OF_INFO, ROOT, COMM, INTERCOMM,
3
                   ARRAY_OF_ERRCODES, IERROR)
4
         INTEGER COUNT, ARRAY_OF_INFO(*), ARRAY_OF_MAXPROCS(*), ROOT, COMM,
5
         INTERCOMM, ARRAY_OF_ERRCODES(*), IERROR
6
         CHARACTER*(*) ARRAY_OF_COMMANDS(*), ARRAY_OF_ARGV(COUNT, *)
7
     {MPI::Intercomm MPI::Intracomm::Spawn_multiple(int count,
8
                   const char* array_of_commands[], const char** array_of_argv[],
9
                   const int array_of_maxprocs[],
10
                   const MPI::Info array_of_info[], int root,
11
                   int array_of_errcodes[]) (binding deprecated, see Section 15.2) }
12
13
     {MPI::Intercomm MPI::Intracomm::Spawn_multiple(int count,
14
                   const char* array_of_commands[], const char** array_of_argv[],
15
                   const int array_of_maxprocs[],
16
                   const MPI::Info array_of_info[], int root) (binding deprecated,
17
                   see Section 15.2) }
18
```

MPI\_COMM\_SPAWN\_MULTIPLE is identical to MPI\_COMM\_SPAWN except that there are multiple executable specifications. The first argument, count, gives the number of specifications. Each of the next four arguments are simply arrays of the corresponding arguments in MPI\_COMM\_SPAWN. For the Fortran version of array\_of\_argv, the element array\_of\_argv(i,j) is the j-th argument to command number i.

Rationale. This may seem backwards to Fortran programmers who are familiar with Fortran's column-major ordering. However, it is necessary to do it this way to allow MPI\_COMM\_SPAWN to sort out arguments. Note that the leading dimension of array\_of\_argv must be the same as count. (End of rationale.)

Advice to users. The argument count is interpreted by MPI only at the root, as is array\_of\_argv. Since the leading dimension of array\_of\_argv is count, a non-positive value of count at a non-root node could theoretically cause a runtime bounds check error, even though array\_of\_argv should be ignored by the subroutine. If this happens, you should explicitly supply a reasonable value of count on the non-root nodes. (End of advice to users.)

In any language, an application may use the constant MPI\_ARGVS\_NULL (which is likely to be (char \*\*\*)0 in C) to specify that no arguments should be passed to any commands. The effect of setting individual elements of array\_of\_argv to MPI\_ARGV\_NULL is not defined. To specify arguments for some commands but not others, the commands without arguments should have a corresponding argv whose first element is null ((char \*)0 in C and empty string in Fortran).

All of the spawned processes have the same MPI\_COMM\_WORLD. Their ranks in MPI\_COMM\_WORLD correspond directly to the order in which the commands are specified in MPI\_COMM\_SPAWN\_MULTIPLE. Assume that  $m_1$  processes are generated by the first command,  $m_2$  by the second, etc. The processes corresponding to the first command have ranks  $0, 1, \ldots, m_1 - 1$ . The processes in the second command have ranks  $m_1, m_1 + 1, \ldots, m_1 + m_2 - 1$ . The processes in the third have ranks  $m_1 + m_2 + 1, \ldots, m_1 + m_2 + m_3 - 1$ , etc.

 $\frac{44}{45}$ 

Advice to users. Calling MPI\_COMM\_SPAWN multiple times would create many sets of children with different MPI\_COMM\_WORLDs whereas

MPI\_COMM\_SPAWN\_MULTIPLE creates children with a single MPI\_COMM\_WORLD, so the two methods are not completely equivalent. There are also two performance-related reasons why, if you need to spawn multiple executables, you may want to use MPI\_COMM\_SPAWN\_MULTIPLE instead of calling MPI\_COMM\_SPAWN several times. First, spawning several things at once may be faster than spawning them sequentially. Second, in some implementations, communication between processes spawned at the same time may be faster than communication between processes spawned separately. (End of advice to users.)

The array\_of\_errcodes argument is a 1-dimensional array of size  $\sum_{i=1}^{count} n_i$ , where  $n_i$  is the *i*-th element of array\_of\_maxprocs. Command number *i* corresponds to the  $n_i$  contiguous slots in this array from element  $\sum_{j=1}^{i-1} n_j$  to  $\left[\sum_{j=1}^{i} n_j\right] - 1$ . Error codes are treated as for MPI\_COMM\_SPAWN.

#### Example 10.2 Examples of array\_of\_argv in C and Fortran

To run the program "ocean" with arguments "-gridfile" and "ocean1.grd" and the program "atmos" with argument "atmos.grd" in C:

```
char *array_of_commands[2] = {"ocean", "atmos"};
char **array_of_argv[2];
char *argv0[] = {"-gridfile", "ocean1.grd", (char *)0};
char *argv1[] = {"atmos.grd", (char *)0};
array_of_argv[0] = argv0;
array_of_argv[1] = argv1;
MPI_Comm_spawn_multiple(2, array_of_commands, array_of_argv, ...);
```

Here's how you do it in Fortran:

```
CHARACTER*25 commands(2), array_of_argv(2, 3)
commands(1) = 'ocean '
array_of_argv(1, 1) = '-gridfile '
array_of_argv(1, 2) = 'ocean1.grd'
array_of_argv(1, 3) = ''

commands(2) = 'atmos '
array_of_argv(2, 1) = 'atmos.grd '
array_of_argv(2, 2) = '''

call MPI_COMM_SPAWN_MULTIPLE(2, commands, array_of_argv, ...)
```

#### 10.3.4 Reserved Keys

The following keys are reserved. An implementation is not required to interpret these keys, but if it does interpret the key, it must provide the functionality described.

host Value is a hostname. The format of the hostname is determined by the implementation.

arch Value is an architecture name. Valid architecture names and what they mean are determined by the implementation.

```
wdir Value is the name of a directory on a machine on which the spawned process(es) execute(s). This directory is made the working directory of the executing process(es). The format of the directory name is determined by the implementation.
```

path Value is a directory or set of directories where the implementation should look for the executable. The format of path is determined by the implementation.

- file Value is the name of a file in which additional information is specified. The format of the filename and internal format of the file are determined by the implementation.
- soft Value specifies a set of numbers which are allowed values for the number of processes that MPI\_COMM\_SPAWN (et al.) may create. The format of the value is a commaseparated list of Fortran-90 triplets each of which specifies a set of integers and which together specify the set formed by the union of these sets. Negative values in this set and values greater than maxprocs are ignored. MPI will spawn the largest number of processes it can, consistent with some number in the set. The order in which triplets are given is not significant.

By Fortran-90 triplets, we mean:

- 1.  $\mathbf{a}$  means a
- 2. **a:b** means  $a, a + 1, a + 2, \dots, b$
- 3. a:b:c means  $a, a+c, a+2c, \ldots, a+ck$ , where for c>0, k is the largest integer for which  $a+ck \leq b$  and for c<0, k is the largest integer for which  $a+ck \geq b$ . If b>a then c must be positive. If b<a then c must be negative.

#### Examples:

- 1. a:b gives a range between a and b
- 2. O:N gives full "soft" functionality
- 3. 1,2,4,8,16,32,64,128,256,512,1024,2048,4096 allows power-of-two number of processes.
- 4. 2:10000:2 allows even number of processes.
- 5. 2:10:2,7 allows 2, 4, 6, 7, 8, or 10 processes.

#### 10.3.5 Spawn Example

Manager-worker Example, Using MPI\_COMM\_SPAWN.

```
38
     /* manager */
39
     #include "mpi.h"
40
     int main(int argc, char *argv[])
41
42
        int world_size, universe_size, *universe_sizep, flag;
43
        MPI_Comm everyone;
                                       /* intercommunicator */
44
        char worker_program[100];
45
46
        MPI_Init(&argc, &argv);
47
        MPI_Comm_size(MPI_COMM_WORLD, &world_size);
```

```
if (world_size != 1)
                            error("Top heavy with management");
                                                                                  2
   MPI_Comm_get_attr(MPI_COMM_WORLD, MPI_UNIVERSE_SIZE,
                     &universe_sizep, &flag);
   if (!flag) {
        printf("This MPI does not support UNIVERSE_SIZE. How many\n\
processes total?");
        scanf("%d", &universe_size);
   } else universe_size = *universe_sizep;
   if (universe_size == 1) error("No room to start workers");
   /*
                                                                                  12
    * Now spawn the workers. Note that there is a run-time determination
                                                                                  13
                                                                                  14
    * of what type of worker to spawn, and presumably this calculation must
                                                                                  15
    * be done at run time and cannot be calculated before starting
    * the program. If everything is known when the application is
    * first started, it is generally better to start them all at once
                                                                                  18
    * in a single MPI_COMM_WORLD.
                                                                                  19
    */
                                                                                  20
                                                                                  21
   choose_worker_program(worker_program);
                                                                                  22
   MPI_Comm_spawn(worker_program, MPI_ARGV_NULL, universe_size-1,
             MPI_INFO_NULL, 0, MPI_COMM_SELF, &everyone,
                                                                                  23
                                                                                  24
             MPI_ERRCODES_IGNORE);
   /*
                                                                                  26
    * Parallel code here. The communicator "everyone" can be used
    * to communicate with the spawned processes, which have ranks 0,...
                                                                                  27
    * MPI_UNIVERSE_SIZE-1 in the remote group of the intercommunicator
                                                                                  28
                                                                                  29
    * "everyone".
                                                                                  30
    */
                                                                                  31
   MPI_Finalize();
   return 0;
                                                                                  34
                                                                                  35
/* worker */
                                                                                  36
                                                                                  37
#include "mpi.h"
                                                                                  38
int main(int argc, char *argv[])
   int size;
   MPI_Comm parent;
                                                                                  42
   MPI_Init(&argc, &argv);
                                                                                  43
   MPI_Comm_get_parent(&parent);
                                                                                  44
   if (parent == MPI_COMM_NULL) error("No parent!");
                                                                                  45
   MPI_Comm_remote_size(parent, &size);
                                                                                  46
   if (size != 1) error("Something's wrong with the parent");
```

```
/*
2
         * Parallel code here.
3
         * The manager is represented as the process with rank 0 in (the remote
         * group of) the parent communicator. If the workers need to communicate
5
         * among themselves, they can use MPI_COMM_WORLD.
6
         */
8
        MPI_Finalize();
9
        return 0;
10
    }
11
```

12 13 14

15 16

17

18

19 20

21

22 23

24

25 26

27

28

29

30

31

32

33

#### 10.4 **Establishing Communication**

This section provides functions that establish communication between two sets of MPI processes that do not share a communicator.

Some situations in which these functions are useful are:

- 1. Two parts of an application that are started independently need to communicate.
- 2. A visualization tool wants to attach to a running process.
- 3. A server wants to accept connections from multiple clients. Both clients and server may be parallel programs.

In each of these situations, MPI must establish communication channels where none existed before, and there is no parent/child relationship. The routines described in this section establish communication between the two sets of processes by creating an MPI intercommunicator, where the two groups of the intercommunicator are the original sets of processes.

Establishing contact between two groups of processes that do not share an existing communicator is a collective but asymmetric process. One group of processes indicates its willingness to accept connections from other groups of processes. We will call this group the (parallel) server, even if this is not a client/server type of application. The other group connects to the server; we will call it the *client*.

34 35 36

37

38

39

Advice to users. While the names client and server are used throughout this section, MPI does not guarantee the traditional robustness of client server systems. The functionality described in this section is intended to allow two cooperating parts of the same application to communicate with one another. For instance, a client that gets a segmentation fault and dies, or one that doesn't participate in a collective operation may cause a server to crash or hang. (End of advice to users.)

41 42 43

44

45

46

47

48

#### Names, Addresses, Ports, and All That

Almost all of the complexity in MPI client/server routines addresses the question "how does the client find out how to contact the server?" The difficulty, of course, is that there is no existing communication channel between them, yet they must somehow agree on a rendezvous point where they will establish communication.

Agreeing on a rendezvous point always involves a third party. The third party may itself provide the rendezvous point or may communicate rendezvous information from server to client. Complicating matters might be the fact that a client doesn't really care what server it contacts, only that it be able to get in touch with one that can handle its request.

Ideally, MPI can accommodate a wide variety of run-time systems while retaining the ability to write simple portable code. The following should be compatible with MPI:

- The server resides at a well-known internet address host:port.
- The server prints out an address to the terminal, the user gives this address to the client program.
- The server places the address information on a nameserver, where it can be retrieved with an agreed-upon name.
- The server to which the client connects is actually a broker, acting as a middleman between the client and the real server.

MPI does not require a name server, so not all implementations will be able to support all of the above scenarios. However, MPI provides an optional name server interface, and is compatible with external name servers.

A port\_name is a *system-supplied* string that encodes a low-level network address at which a server can be contacted. Typically this is an IP address and a port number, but an implementation is free to use any protocol. The server establishes a port\_name with the MPI\_OPEN\_PORT routine. It accepts a connection to a given port with MPI\_COMM\_ACCEPT. A client uses port\_name to connect to the server.

By itself, the port\_name mechanism is completely portable, but it may be clumsy to use because of the necessity to communicate port\_name to the client. It would be more convenient if a server could specify that it be known by an *application-supplied* service\_name so that the client could connect to that service\_name without knowing the port\_name.

An MPI implementation may allow the server to publish a (port\_name, service\_name) pair with MPI\_PUBLISH\_NAME and the client to retrieve the port name from the service name with MPI\_LOOKUP\_NAME. This allows three levels of portability, with increasing levels of functionality.

- 1. Applications that do not rely on the ability to publish names are the most portable. Typically the port\_name must be transferred "by hand" from server to client.
- 2. Applications that use the MPI\_PUBLISH\_NAME mechanism are completely portable among implementations that provide this service. To be portable among all implementations, these applications should have a fall-back mechanism that can be used when names are not published.
- 3. Applications may ignore MPI's name publishing functionality and use their own mechanism (possibly system-supplied) to publish names. This allows arbitrary flexibility but is not portable.

## 10.4.2 Server Routines

A server makes itself available with two routines. First it must call MPI\_OPEN\_PORT to establish a port at which it may be contacted. Secondly it must call MPI\_COMM\_ACCEPT to accept connections from clients.

```
MPI_OPEN_PORT(info, port_name)
```

```
IN info implementation-specific information on how to establish an address (handle)
```

OUT port\_name newly established port (string)

int MPI\_Open\_port(MPI\_Info info, char \*port\_name)

MPI\_OPEN\_PORT(INFO, PORT\_NAME, IERROR)
CHARACTER\*(\*) PORT\_NAME
INTEGER INFO, IERROR

This function establishes a network address, encoded in the port\_name string, at which the server will be able to accept connections from clients. port\_name is supplied by the system, possibly using information in the info argument.

MPI copies a system-supplied port name into port\_name. port\_name identifies the newly opened port and can be used by a client to contact the server. The maximum size string that may be supplied by the system is MPI\_MAX\_PORT\_NAME.

Advice to users. The system copies the port name into port\_name. The application must pass a buffer of sufficient size to hold this value. (End of advice to users.)

port\_name is essentially a network address. It is unique within the communication universe to which it belongs (determined by the implementation), and may be used by any client within that communication universe. For instance, if it is an internet (host:port) address, it will be unique on the internet. If it is a low level switch address on an IBM SP, it will be unique to that SP.

Advice to implementors. These examples are not meant to constrain implementations. A port\_name could, for instance, contain a user name or the name of a batch job, as long as it is unique within some well-defined communication domain. The larger the communication domain, the more useful MPI's client/server functionality will be. (End of advice to implementors.)

The precise form of the address is implementation-defined. For instance, an internet address may be a host name or IP address, or anything that the implementation can decode into an IP address. A port name may be reused after it is freed with MPI\_CLOSE\_PORT and released by the system.

Advice to implementors. Since the user may type in port\_name by hand, it is useful to choose a form that is easily readable and does not have embedded spaces. (End of advice to implementors.)

info may be used to tell the implementation how to establish the address. It may, and usually will, be MPI\_INFO\_NULL in order to get the implementation defaults.

MPI\_CLOSE\_PORT(port\_name)

IN port\_name a port (string)

int MPI\_Close\_port(char \*port\_name)

MPI\_CLOSE\_PORT(PORT\_NAME, IERROR)
 CHARACTER\*(\*) PORT\_NAME
 INTEGER IERROR

This function releases the network address represented by port\_name.

#### MPI\_COMM\_ACCEPT(port\_name, info, root, comm, newcomm)

IN	port_name	port name (string, used only on root)
IN	info	implementation-dependent information (handle, used only on ${\sf root})$
IN	root	rank in comm of root node (integer)
IN	comm	intra communicator over which call is collective (handle) $$
OUT	newcomm	intercommunicator with client as remote group (handle) $$

MPI\_COMM\_ACCEPT(PORT\_NAME, INFO, ROOT, COMM, NEWCOMM, IERROR)
 CHARACTER\*(\*) PORT\_NAME
 INTEGER INFO, ROOT, COMM, NEWCOMM, IERROR

{MPI::Intercomm MPI::Intracomm::Accept(const char\* port\_name, const MPI::Info& info, int root) const (binding deprecated, see Section 15.2) }

MPI\_COMM\_ACCEPT establishes communication with a client. It is collective over the calling communicator. It returns an intercommunicator that allows communication with the client.

The port\_name must have been established through a call to MPI\_OPEN\_PORT. info is a implementation-defined string that may allow fine control over the ACCEPT call.

#### 10.4.3 Client Routines

There is only one routine on the client side.

#### MPI\_COMM\_CONNECT(port\_name, info, root, comm, newcomm)

	IN	port_name	network address (string, used only on root)
	IN	info	implementation-dependent information (handle, used only on ${\sf root})$
	IN	root	rank in comm of root node (integer)
1 2 3	IN	comm	intracommunicator over which call is collective (handle)
4	OUT	newcomm	intercommunicator with server as remote group (handle)

satisfied.

```
MPI_COMM_CONNECT(PORT_NAME, INFO, ROOT, COMM, NEWCOMM, IERROR)
CHARACTER*(*) PORT_NAME
INTEGER INFO, ROOT, COMM, NEWCOMM, IERROR
```

```
{MPI::Intercomm MPI::Intracomm::Connect(const char* port_name, const MPI::Info& info, int root) const (binding deprecated, see Section 15.2) }
```

This routine establishes communication with a server specified by port\_name. It is collective over the calling communicator and returns an intercommunicator in which the remote group participated in an MPI\_COMM\_ACCEPT.

If the named port does not exist (or has been closed), MPI\_COMM\_CONNECT raises an error of class MPI\_ERR\_PORT.

If the port exists, but does not have a pending MPI\_COMM\_ACCEPT, the connection attempt will eventually time out after an implementation-defined time, or succeed when the server calls MPI\_COMM\_ACCEPT. In the case of a time out, MPI\_COMM\_CONNECT raises an error of class MPI\_ERR\_PORT.

Advice to implementors. The time out period may be arbitrarily short or long. However, a high quality implementation will try to queue connection attempts so that a server can handle simultaneous requests from several clients. A high quality implementation may also provide a mechanism, through the info arguments to MPI\_OPEN\_PORT, MPI\_COMM\_ACCEPT and/or MPI\_COMM\_CONNECT, for the user to control timeout and queuing behavior. (End of advice to implementors.)

MPI provides no guarantee of fairness in servicing connection attempts. That is, connection attempts are not necessarily satisfied in the order they were initiated and competition from other connection attempts may prevent a particular connection attempt from being

port\_name is the address of the server. It must be the same as the name returned by MPI\_OPEN\_PORT on the server. Some freedom is allowed here. If there are equivalent

forms of port\_name, an implementation may accept them as well. For instance, if port\_name is (hostname:port), an implementation may accept (ip\_address:port) as well.

#### 10.4.4 Name Publishing

The routines in this section provide a mechanism for publishing names. A (service\_name, port\_name) pair is published by the server, and may be retrieved by a client using the service\_name only. An MPI implementation defines the *scope* of the service\_name, that is, the domain over which the service\_name can be retrieved. If the domain is the empty set, that is, if no client can retrieve the information, then we say that name publishing is not supported. Implementations should document how the scope is determined. High-quality implementations will give some control to users through the info arguments to name publishing functions. Examples are given in the descriptions of individual functions.

#### MPI\_PUBLISH\_NAME(service\_name, info, port\_name)

```
IN service_name a service name to associate with the port (string)

IN info implementation-specific information (handle)

IN port_name a port name (string)
```

```
int MPI_Publish_name(char *service_name, MPI_Info info, char *port_name)
MPI_PUBLISH_NAME(SERVICE_NAME, INFO, PORT_NAME, IERROR)
    INTEGER INFO, IERROR
    CHARACTER*(*) SERVICE_NAME, PORT_NAME
```

This routine publishes the pair (port\_name, service\_name) so that an application may retrieve a system-supplied port\_name using a well-known service\_name.

The implementation must define the *scope* of a published service name, that is, the domain over which the service name is unique, and conversely, the domain over which the (port name, service name) pair may be retrieved. For instance, a service name may be unique to a job (where job is defined by a distributed operating system or batch scheduler), unique to a machine, or unique to a Kerberos realm. The scope may depend on the info argument to MPI\_PUBLISH\_NAME.

MPI permits publishing more than one service\_name for a single port\_name. On the other hand, if service\_name has already been published within the scope determined by info, the behavior of MPI\_PUBLISH\_NAME is undefined. An MPI implementation may, through a mechanism in the info argument to MPI\_PUBLISH\_NAME, provide a way to allow multiple servers with the same service in the same scope. In this case, an implementation-defined policy will determine which of several port names is returned by MPI\_LOOKUP\_NAME.

Note that while service\_name has a limited scope, determined by the implementation, port\_name always has global scope within the communication universe used by the implementation (i.e., it is globally unique).

port\_name should be the name of a port established by MPI\_OPEN\_PORT and not yet deleted by MPI\_CLOSE\_PORT. If it is not, the result is undefined.

Advice to implementors. In some cases, an MPI implementation may use a name service that a user can also access directly. In this case, a name published by MPI could easily conflict with a name published by a user. In order to avoid such conflicts, MPI implementations should mangle service names so that they are unlikely to conflict with user code that makes use of the same service. Such name mangling will of course be completely transparent to the user.

The following situation is problematic but unavoidable, if we want to allow implementations to use nameservers. Suppose there are multiple instances of "ocean" running on a machine. If the scope of a service name is confined to a job, then multiple oceans can coexist. If an implementation provides site-wide scope, however, multiple instances are not possible as all calls to MPI\_PUBLISH\_NAME after the first may fail. There is no universal solution to this.

To handle these situations, a high-quality implementation should make it possible to limit the domain over which names are published. (*End of advice to implementors*.)

#### MPI\_UNPUBLISH\_NAME(service\_name, info, port\_name)

```
IN service_name a service name (string)
IN info implementation-specific information (handle)
IN port_name a port name (string)
```

```
int MPI_Unpublish_name(char *service_name, MPI_Info info, char *port_name)
MPI_UNPUBLISH_NAME(SERVICE_NAME, INFO, PORT_NAME, IERROR)
    INTEGER INFO, IERROR
    CHARACTER*(*) SERVICE_NAME, PORT_NAME
```

```
const char* port_name) (binding deprecated, see Section 15.2) }

This routine unpublishes a service name that has been proviously published. Attempt
```

{void MPI::Unpublish\_name(const char\* service\_name, const MPI::Info& info,

This routine unpublishes a service name that has been previously published. Attempting to unpublish a name that has not been published or has already been unpublished is erroneous and is indicated by the error class MPI\_ERR\_SERVICE.

All published names must be unpublished before the corresponding port is closed and before the publishing process exits. The behavior of MPI\_UNPUBLISH\_NAME is implementation dependent when a process tries to unpublish a name that it did not publish.

If the info argument was used with MPI\_PUBLISH\_NAME to tell the implementation how to publish names, the implementation may require that info passed to MPI\_UNPUBLISH\_NAME contain information to tell the implementation how to unpublish a name.

11 12

13

14

15

16

17

18

19

20

21

22 23

2425

26

27 28

29

30 31

33

34 35

36

37 38

39

41 42

43

44

45

46

47 48

```
MPI_LOOKUP_NAME(service_name, info, port_name)
 IN
           service_name
                                      a service name (string)
 IN
           info
                                      implementation-specific information (handle)
 OUT
           port_name
                                      a port name (string)
int MPI_Lookup_name(char *service_name, MPI_Info info, char *port_name)
MPI_LOOKUP_NAME(SERVICE_NAME, INFO, PORT_NAME, IERROR)
    CHARACTER*(*) SERVICE_NAME, PORT_NAME
    INTEGER INFO, IERROR
{void MPI::Lookup_name(const char* service_name, const MPI::Info& info,
              char* port_name) (binding deprecated, see Section 15.2) }
```

This function retrieves a port\_name published by MPI\_PUBLISH\_NAME with service\_name. If service\_name has not been published, it raises an error in the error class MPI\_ERR\_NAME. The application must supply a port\_name buffer large enough to hold the largest possible port name (see discussion above under MPI\_OPEN\_PORT).

If an implementation allows multiple entries with the same service\_name within the same scope, a particular port\_name is chosen in a way determined by the implementation.

If the info argument was used with MPI\_PUBLISH\_NAME to tell the implementation how to publish names, a similar info argument may be required for MPI\_LOOKUP\_NAME.

### 10.4.5 Reserved Key Values

The following key values are reserved. An implementation is not required to interpret these key values, but if it does interpret the key value, it must provide the functionality described.

ip\_port Value contains IP port number at which to establish a port. (Reserved for MPI\_OPEN\_PORT only).

ip\_address Value contains IP address at which to establish a port. If the address is not a valid IP address of the host on which the MPI\_OPEN\_PORT call is made, the results are undefined. (Reserved for MPI\_OPEN\_PORT only).

#### 10.4.6 Client/Server Examples

Simplest Example — Completely Portable.

The following example shows the simplest way to use the client/server interface. It does not use service names at all.

On the server side:

```
char myport[MPI_MAX_PORT_NAME];
MPI_Comm intercomm;
/* ... */
MPI_Open_port(MPI_INFO_NULL, myport);
printf("port name is: %s\n", myport);
```

```
1
          MPI_Comm_accept(myport, MPI_INFO_NULL, 0, MPI_COMM_SELF, &intercomm);
2
          /* do something with intercomm */
3
     The server prints out the port name to the terminal and the user must type it in when
     starting up the client (assuming the MPI implementation supports stdin such that this
5
     works). On the client side:
6
          MPI_Comm intercomm;
8
          char name[MPI_MAX_PORT_NAME];
9
          printf("enter port name: ");
10
          gets(name);
11
          MPI_Comm_connect(name, MPI_INFO_NULL, 0, MPI_COMM_SELF, &intercomm);
12
13
     Ocean/Atmosphere - Relies on Name Publishing
14
15
     In this example, the "ocean" application is the "server" side of a coupled ocean-atmosphere
16
     climate model. It assumes that the MPI implementation publishes names.
17
18
          MPI_Open_port(MPI_INFO_NULL, port_name);
19
          MPI_Publish_name("ocean", MPI_INFO_NULL, port_name);
20
21
          MPI_Comm_accept(port_name, MPI_INFO_NULL, 0, MPI_COMM_SELF, &intercomm);
22
          /* do something with intercomm */
23
          MPI_Unpublish_name("ocean", MPI_INFO_NULL, port_name);
24
25
26
     On the client side:
27
28
          MPI_Lookup_name("ocean", MPI_INFO_NULL, port_name);
29
          MPI_Comm_connect( port_name, MPI_INFO_NULL, 0, MPI_COMM_SELF,
30
                              &intercomm);
31
32
     Simple Client-Server Example.
33
34
     This is a simple example; the server accepts only a single connection at a time and serves
35
     that connection until the client requests to be disconnected. The server is a single process.
36
         Here is the server. It accepts a single connection and then processes data until it
37
     receives a message with tag 1. A message with tag 0 tells the server to exit.
38
     #include "mpi.h"
39
     int main( int argc, char **argv )
40
     {
41
          MPI_Comm client;
42
          MPI_Status status;
43
          char port_name[MPI_MAX_PORT_NAME];
44
          double buf[MAX_DATA];
45
                  size, again;
          int
46
47
          MPI_Init( &argc, &argv );
```

```
1
    MPI_Comm_size(MPI_COMM_WORLD, &size);
                                                                                     2
    if (size != 1) error(FATAL, "Server too big");
    MPI_Open_port(MPI_INFO_NULL, port_name);
    printf("server available at %s\n",port_name);
    while (1) {
        MPI_Comm_accept( port_name, MPI_INFO_NULL, 0, MPI_COMM_WORLD,
                          &client );
        again = 1;
        while (again) {
            MPI_Recv( buf, MAX_DATA, MPI_DOUBLE,
                                                                                    11
                       MPI_ANY_SOURCE, MPI_ANY_TAG, client, &status );
            switch (status.MPI_TAG) {
                                                                                    12
                 case 0: MPI_Comm_free( &client );
                                                                                    13
                                                                                    14
                         MPI_Close_port(port_name);
                                                                                    15
                         MPI_Finalize();
                                                                                    16
                         return 0;
                 case 1: MPI_Comm_disconnect( &client );
                                                                                    18
                         again = 0;
                                                                                    19
                         break;
                                                                                    20
                 case 2: /* do something */
                                                                                    21
                 default:
                                                                                    22
                                                                                    23
                         /* Unexpected message type */
                                                                                    24
                         MPI_Abort( MPI_COMM_WORLD, 1 );
                                                                                    25
                 }
                                                                                    26
            }
        }
                                                                                    27
}
                                                                                    28
                                                                                    29
   Here is the client.
                                                                                    30
                                                                                    31
#include "mpi.h"
int main( int argc, char **argv )
                                                                                    33
                                                                                    34
    MPI_Comm server;
                                                                                    35
    double buf[MAX_DATA];
                                                                                    36
    char port_name[MPI_MAX_PORT_NAME];
                                                                                    37
                                                                                    38
    MPI_Init( &argc, &argv );
    strcpy(port_name, argv[1] );/* assume server's name is cmd-line arg */
    MPI_Comm_connect( port_name, MPI_INFO_NULL, 0, MPI_COMM_WORLD,
                                                                                    42
                       &server );
                                                                                    43
                                                                                    44
    while (!done) {
                                                                                    45
        tag = 2; /* Action to perform */
                                                                                    46
        MPI_Send( buf, n, MPI_DOUBLE, 0, tag, server );
                                                                                    47
        /* etc */
```

## 10.5 Other Functionality

#### 10.5.1 Universe Size

Many "dynamic" MPI applications are expected to exist in a static runtime environment, in which resources have been allocated before the application is run. When a user (or possibly a batch system) runs one of these quasi-static applications, she will usually specify a number of processes to start and a total number of processes that are expected. An application simply needs to know how many slots there are, i.e., how many processes it should spawn.

MPI provides an attribute on MPI\_COMM\_WORLD, MPI\_UNIVERSE\_SIZE, that allows the application to obtain this information in a portable manner. This attribute indicates the total number of processes that are expected. In Fortran, the attribute is the integer value. In C, the attribute is a pointer to the integer value. An application typically subtracts the size of MPI\_COMM\_WORLD from MPI\_UNIVERSE\_SIZE to find out how many processes it should spawn. MPI\_UNIVERSE\_SIZE is initialized in MPI\_INIT and is not changed by MPI. If defined, it has the same value on all processes of MPI\_COMM\_WORLD. MPI\_UNIVERSE\_SIZE is determined by the application startup mechanism in a way not specified by MPI. (The size of MPI\_COMM\_WORLD is another example of such a parameter.)

Possibilities for how MPI\_UNIVERSE\_SIZE might be set include

- A -universe\_size argument to a program that starts MPI processes.
- Automatic interaction with a batch scheduler to figure out how many processors have been allocated to an application.
- An environment variable set by the user.
- Extra information passed to MPI\_COMM\_SPAWN through the info argument.

An implementation must document how MPI\_UNIVERSE\_SIZE is set. An implementation may not support the ability to set MPI\_UNIVERSE\_SIZE, in which case the attribute MPI\_UNIVERSE\_SIZE is not set.

MPI\_UNIVERSE\_SIZE is a recommendation, not necessarily a hard limit. For instance, some implementations may allow an application to spawn 50 processes per processor, if they are requested. However, it is likely that the user only wants to spawn one process per processor.

MPI\_UNIVERSE\_SIZE is assumed to have been specified when an application was started, and is in essence a portable mechanism to allow the user to pass to the application (through the MPI process startup mechanism, such as mpiexec) a piece of critical runtime information. Note that no interaction with the runtime environment is required. If the runtime environment changes size while an application is running, MPI\_UNIVERSE\_SIZE is not updated, and the application must find out about the change through direct communication with the runtime system.

#### 10.5.2 Singleton MPI\_INIT

A high-quality implementation will allow any process (including those not started with a "parallel application" mechanism) to become an MPI process by calling MPI\_INIT. Such a process can then connect to other MPI processes using the MPI\_COMM\_ACCEPT and MPI\_COMM\_CONNECT routines, or spawn other MPI processes. MPI does not mandate this behavior, but strongly encourages it where technically feasible.

Advice to implementors. To start MPI processes belonging to the same MPI\_COMM\_WORLD requires some special coordination. The processes must be started at the "same" time, they must have a mechanism to establish communication, etc. Either the user or the operating system must take special steps beyond simply starting processes.

When an application enters MPI\_INIT, clearly it must be able to determine if these special steps were taken. If a process enters MPI\_INIT and determines that no special steps were taken (i.e., it has not been given the information to form an MPI\_COMM\_WORLD with other processes) it succeeds and forms a singleton MPI program, that is, one in which MPI\_COMM\_WORLD has size 1.

In some implementations, MPI may not be able to function without an "MPI environment." For example, MPI may require that daemons be running or MPI may not be able to work at all on the front-end of an MPP. In this case, an MPI implementation may either

- 1. Create the environment (e.g., start a daemon) or
- 2. Raise an error if it cannot create the environment and the environment has not been started independently.

A high-quality implementation will try to create a singleton MPI process and not raise an error.

(End of advice to implementors.)

#### 10.5.3 MPI APPNUM

There is a predefined attribute MPI\_APPNUM of MPI\_COMM\_WORLD. In Fortran, the attribute is an integer value. In C, the attribute is a pointer to an integer value. If a process was spawned with MPI\_COMM\_SPAWN\_MULTIPLE, MPI\_APPNUM is the command number that generated the current process. Numbering starts from zero. If a process was spawned with MPI\_COMM\_SPAWN, it will have MPI\_APPNUM equal to zero.

Additionally, if the process was not started by a spawn call, but by an implementation-specific startup mechanism that can handle multiple process specifications, MPI\_APPNUM should be set to the number of the corresponding process specification. In particular, if it is started with

```
mpiexec spec0 [: spec1 : spec2 : ...]
```

MPI\_APPNUM should be set to the number of the corresponding specification.

If an application was not spawned with MPI\_COMM\_SPAWN or MPI\_COMM\_SPAWN\_MULTIPLE, and MPI\_APPNUM doesn't make sense in the context of the implementation-specific startup mechanism, MPI\_APPNUM is not set.

MPI implementations may optionally provide a mechanism to override the value of MPI\_APPNUM through the info argument. MPI reserves the following key for all SPAWN calls.

appnum Value contains an integer that overrides the default value for MPI\_APPNUM in the child.

Rationale. When a single application is started, it is able to figure out how many processes there are by looking at the size of MPI\_COMM\_WORLD. An application consisting of multiple SPMD sub-applications has no way to find out how many sub-applications there are and to which sub-application the process belongs. While there are ways to figure it out in special cases, there is no general mechanism. MPI\_APPNUM provides such a general mechanism. (End of rationale.)

#### 10.5.4 Releasing Connections

Before a client and server connect, they are independent MPI applications. An error in one does not affect the other. After establishing a connection with MPI\_COMM\_CONNECT and MPI\_COMM\_ACCEPT, an error in one may affect the other. It is desirable for a client and server to be able to disconnect, so that an error in one will not affect the other. Similarly, it might be desirable for a parent and child to disconnect, so that errors in the child do not affect the parent, or vice-versa.

- Two processes are **connected** if there is a communication path (direct or indirect) between them. More precisely:
  - 1. Two processes are connected if
    - (a) they both belong to the same communicator (inter- or intra-, including MPI\_COMM\_WORLD) or
    - (b) they have previously belonged to a communicator that was freed with MPI\_COMM\_FREE instead of MPI\_COMM\_DISCONNECT or
    - (c) they both belong to the group of the same window or filehandle.
  - 2. If A is connected to B and B to C, then A is connected to C.
- Two processes are **disconnected** (also **independent**) if they are not connected.
- By the above definitions, connectivity is a transitive property, and divides the universe of MPI processes into disconnected (independent) sets (equivalence classes) of processes.
- Processes which are connected, but don't share the same MPI\_COMM\_WORLD may become disconnected (independent) if the communication path between them is broken by using MPI\_COMM\_DISCONNECT.

The following additional rules apply to MPI routines in other chapters:

- MPI\_FINALIZE is collective over a set of connected processes.
- MPI\_ABORT does not abort independent processes. It may abort all processes in the caller's MPI\_COMM\_WORLD (ignoring its comm argument). Additionally, it may abort connected processes as well, though it makes a "best attempt" to abort only the processes in comm.

• If a process terminates without calling MPI\_FINALIZE, independent processes are not affected but the effect on connected processes is not defined.

This function waits for all pending communication on comm to complete internally, deallocates the communicator object, and sets the handle to MPI\_COMM\_NULL. It is a collective operation.

It may not be called with the communicator MPI\_COMM\_WORLD or MPI\_COMM\_SELF. MPI\_COMM\_DISCONNECT may be called only if all communication is complete and matched, so that buffered data can be delivered to its destination. This requirement is the same as for MPI\_FINALIZE.

MPI\_COMM\_DISCONNECT has the same action as MPI\_COMM\_FREE, except that it waits for pending communication to finish internally and enables the guarantee about the behavior of disconnected processes.

Advice to users. To disconnect two processes you may need to call MPI\_COMM\_DISCONNECT, MPI\_WIN\_FREE and MPI\_FILE\_CLOSE to remove all communication paths between the two processes. Notes that it may be necessary to disconnect several communicators (or to free several windows or files) before two processes are completely independent. (End of advice to users.)

Rationale. It would be nice to be able to use MPI\_COMM\_FREE instead, but that function explicitly does not wait for pending communication to complete. (*End of rationale*.)

#### 10.5.5 Another Way to Establish MPI Communication

MPI\_COMM\_JOIN is intended for MPI implementations that exist in an environment supporting the Berkeley Socket interface [33, 37]. Implementations that exist in an environment not supporting Berkeley Sockets should provide the entry point for MPI\_COMM\_JOIN and should return MPI\_COMM\_NULL.

This call creates an intercommunicator from the union of two MPI processes which are connected by a socket. MPI\_COMM\_JOIN should normally succeed if the local and remote processes have access to the same implementation-defined MPI communication universe.

7 8 9

10 11

12

1

2

3

4

5

6

An MPI implementation may require a specific communication Advice to users. medium for MPI communication, such as a shared memory segment or a special switch. In this case, it may not be possible for two processes to successfully join even if there is a socket connecting them and they are using the same MPI implementation. (End of advice to users.)

13 14 15

16

17

18

Advice to implementors. A high-quality implementation will attempt to establish communication over a slow medium if its preferred one is not available. If implementations do not do this, they must document why they cannot do MPI communication over the medium used by the socket (especially if the socket is a TCP connection). (End of advice to implementors.)

19 20 21

22

23

24

25

26

27

28

29

30

31

32

33

34

35

36

37

38

39

40

41

42

fd is a file descriptor representing a socket of type SOCK\_STREAM (a two-way reliable byte-stream connection). Nonblocking I/O and asynchronous notification via SIGIO must not be enabled for the socket. The socket must be in a connected state. The socket must be quiescent when MPI\_COMM\_JOIN is called (see below). It is the responsibility of the application to create the socket using standard socket API calls.

MPI\_COMM\_JOIN must be called by the process at each end of the socket. It does not return until both processes have called MPI\_COMM\_JOIN. The two processes are referred to as the local and remote processes.

MPI uses the socket to bootstrap creation of the intercommunicator, and for nothing else. Upon return from MPI\_COMM\_JOIN, the file descriptor will be open and quiescent (see below).

If MPI is unable to create an intercommunicator, but is able to leave the socket in its original state, with no pending communication, it succeeds and sets intercomm to MPI\_COMM\_NULL.

The socket must be quiescent before MPI\_COMM\_JOIN is called and after MPI\_COMM\_JOIN returns. More specifically, on entry to MPI\_COMM\_JOIN, a read on the socket will not read any data that was written to the socket before the remote process called MPI\_COMM\_JOIN. On exit from MPI\_COMM\_JOIN, a read will not read any data that was written to the socket before the remote process returned from MPI\_COMM\_JOIN. It is the responsibility of the application to ensure the first condition, and the responsibility of the MPI implementation to ensure the second. In a multithreaded application, the application must ensure that one thread does not access the socket while another is calling MPI\_COMM\_JOIN, or call MPI\_COMM\_JOIN concurrently.

43 44 45

MPI is free to use any available communication path(s) Advice to implementors. for MPI messages in the new communicator; the socket is only used for the initial handshaking. (End of advice to implementors.)

46 47

48

MPI\_COMM\_JOIN uses non-MPI communication to do its work. The interaction of non-MPI communication with pending MPI communication is not defined. Therefore, the result of calling MPI\_COMM\_JOIN on two connected processes (see Section 10.5.4 on page 330 for the definition of connected) is undefined.

The returned communicator may be used to establish MPI communication with additional processes, through the usual MPI communicator creation mechanisms.

## Chapter 11

# **One-Sided Communications**

#### 11.1 Introduction

Remote Memory Access (RMA) extends the communication mechanisms of MPI by allowing one process to specify all communication parameters, both for the sending side and for the receiving side. This mode of communication facilitates the coding of some applications with dynamically changing data access patterns where the data distribution is fixed or slowly changing. In such a case, each process can compute what data it needs to access or update at other processes. However, processes may not know which data in their own memory need to be accessed or updated by remote processes, and may not even know the identity of these processes. Thus, the transfer parameters are all available only on one side. Regular send/receive communication requires matching operations by sender and receiver. In order to issue the matching operations, an application needs to distribute the transfer parameters. This may require all processes to participate in a time consuming global computation, or to periodically poll for potential communication requests to receive and act upon. The use of RMA communication mechanisms avoids the need for global computations or explicit polling. A generic example of this nature is the execution of an assignment of the form A =B(map), where map is a permutation vector, and A, B and map are distributed in the same manner.

11 12 13

15 16

17

18

19

20

21

22

23

24

26

27

28

29

30

31

33

34

35

36

37

38

42

43

44

45

46

47

Message-passing communication achieves two effects: communication of data from sender to receiver; and synchronization of sender with receiver. The RMA design separates these two functions. Three communication calls are provided: MPI\_PUT (remote write), MPI\_GET (remote read) and MPI\_ACCUMULATE (remote update). A larger number of synchronization calls are provided that support different synchronization styles. The design is similar to that of weakly coherent memory systems: correct ordering of memory accesses has to be imposed by the user, using synchronization calls; the implementation can delay communication operations until the synchronization calls occur, for efficiency.

The design of the RMA functions allows implementors to take advantage, in many cases, of fast communication mechanisms provided by various platforms, such as coherent or noncoherent shared memory, DMA engines, hardware-supported put/get operations, communication coprocessors, etc. The most frequently used RMA communication mechanisms can be layered on top of message-passing. However, support for asynchronous communication agents (handlers, threads, etc.) is needed, for certain RMA functions, in a distributed memory environment.

We shall denote by **origin** the process that performs the call, and by **target** the

process in which the memory is accessed. Thus, in a put operation, source=origin and destination=target; in a get operation, source=target and destination=origin.

## 11.2 Initialization

#### 11.2.1 Window Creation

The initialization operation allows each process in an intracommunicator group to specify, in a collective operation, a "window" in its memory that is made accessible to accesses by remote processes. The call returns an opaque object that represents the group of processes that own and access the set of windows, and the attributes of each window, as specified by the initialization call.

#### MPI\_WIN\_CREATE(base, size, disp\_unit, info, comm, win)

```
IN
           base
                                           initial address of window (choice)
IN
           size
                                            size of window in bytes (non-negative integer)
IN
           disp_unit
                                           local unit size for displacements, in bytes (positive in-
                                            teger)
IN
           info
                                           info argument (handle)
IN
                                           communicator (handle)
           comm
OUT
                                            window object returned by the call (handle)
           win
```

This is a collective call executed by all processes in the group of comm. It returns a window object that can be used by these processes to perform RMA operations. Each process specifies a window of existing memory that it exposes to RMA accesses by the processes in the group of comm. The window consists of size bytes, starting at address base. A process may elect to expose no memory by specifying size = 0.

The displacement unit argument is provided to facilitate address arithmetic in RMA operations: the target displacement argument of an RMA operation is scaled by the factor disp\_unit specified by the target process, at window creation.

Rationale. The window size is specified using an address sized integer, so as to allow windows that span more than 4 GB of address space. (Even if the physical memory size is less than 4 GB, the address range may be larger than 4 GB, if addresses are not contiguous.) (End of rationale.)

Advice to users. Common choices for disp\_unit are 1 (no scaling), and (in C syntax) sizeof(type), for a window that consists of an array of elements of type type. The later choice will allow one to use array indices in RMA calls, and have those scaled correctly to byte displacements, even in a heterogeneous environment. (End of advice to users.)

The info argument provides optimization hints to the runtime about the expected usage pattern of the window. The following info key is predefined:

no\_locks — if set to true, then the implementation may assume that the local window is never locked (by a call to MPI\_WIN\_LOCK). This implies that this window is not used for 3-party communication, and RMA can be implemented with no (less) asynchronous agent activity at this process.

The various processes in the group of comm may specify completely different target windows, in location, size, displacement units and info arguments. As long as all the get, put and accumulate accesses to a particular process fit their specific target window this should pose no problem. The same area in memory may appear in multiple windows, each associated with a different window object. However, concurrent communications to distinct, overlapping windows may lead to erroneous results.

Advice to users. A window can be created in any part of the process memory. However, on some systems, the performance of windows in memory allocated by MPI\_ALLOC\_MEM (Section 8.2, page 274) will be better. Also, on some systems, performance is improved when window boundaries are aligned at "natural" boundaries (word, double-word, cache line, page frame, etc.). (End of advice to users.)

Advice to implementors. In cases where RMA operations use different mechanisms in different memory areas (e.g., load/store in a shared memory segment, and an asynchronous handler in private memory), the MPI\_WIN\_CREATE call needs to figure out which type of memory is used for the window. To do so, MPI maintains, internally, the list of memory segments allocated by MPI\_ALLOC\_MEM, or by other, implementation specific, mechanisms, together with information on the type of memory segment allocated. When a call to MPI\_WIN\_CREATE occurs, then MPI checks which segment contains each window, and decides, accordingly, which mechanism to use for RMA operations.

Vendors may provide additional, implementation-specific mechanisms to allocate or to specify memory regions that are preferable for use in one-sided communication. In particular, such mechanisms can be used to place static variables into such preferred regions.

Implementors should document any performance impact of window alignment. (End of advice to implementors.)

MPI\_WIN\_FREE(win)

INOUT win

window object (handle)

Frees the window object win and returns a null handle (equal to MPI\_WIN\_NULL). This is a collective call executed by all processes in the group associated with win. MPI\_WIN\_FREE(win) can be invoked by a process only after it has completed its involvement in RMA communications on window win: i.e., the process has called MPI\_WIN\_FENCE, or called MPI\_WIN\_WAIT to match a previous call to MPI\_WIN\_POST or called MPI\_WIN\_COMPLETE to match a previous call to MPI\_WIN\_START or called MPI\_WIN\_UNLOCK to match a previous call to MPI\_WIN\_LOCK. When the call returns, the window memory can be freed.

Advice to implementors. MPI\_WIN\_FREE requires a barrier synchronization: no process can return from free until all processes in the group of win called free. This, to ensure that no process will attempt to access a remote window (e.g., with lock/unlock) after it was freed. (End of advice to implementors.)

#### 11.2.2 Window Attributes

The following three attributes are cached with a window, when the window is created.

MPI\_WIN\_BASE window base address.

MPI\_WIN\_SIZE window size, in bytes.

MPI\_WIN\_DISP\_UNIT displacement unit associated with the window.

In C, calls to MPI\_Win\_get\_attr(win, MPI\_WIN\_BASE, &base, &flag),

MPI\_Win\_get\_attr(win, MPI\_WIN\_SIZE, &size, &flag) and

MPI\_Win\_get\_attr(win, MPI\_WIN\_DISP\_UNIT, &disp\_unit, &flag) will return in

base a pointer to the start of the window win, and will return in size and disp\_unit pointers to the size and displacement unit of the window, respectively. And similarly, in C++.

In Fortran, calls to MPI\_WIN\_GET\_ATTR(win, MPI\_WIN\_BASE, base, flag, ierror), MPI\_WIN\_GET\_ATTR(win, MPI\_WIN\_SIZE, size, flag, ierror) and

MPI\_WIN\_GET\_ATTR(win, MPI\_WIN\_DISP\_UNIT, disp\_unit, flag, ierror) will return in base, size and disp\_unit the (integer representation of) the base address, the size and the displacement unit of the window win, respectively. (The window attribute access functions are defined in Section 6.7.3, page 230.)

The other "window attribute," namely the group of processes attached to the window, can be retrieved using the call below.

#### MPI\_WIN\_GET\_GROUP(win, group)

```
IN win window object (handle)

OUT group group group of processes which share access to the window (handle)
```

int MPI\_Win\_get\_group(MPI\_Win win, MPI\_Group \*group)

```
MPI_WIN_GET_GROUP(WIN, GROUP, IERROR)
INTEGER WIN, GROUP, IERROR
```

{MPI::Group MPI::Win::Get\_group() const (binding deprecated, see Section 15.2)}

MPI\_WIN\_GET\_GROUP returns a duplicate of the group of the communicator used to create the window. associated with win. The group is returned in group.

## 11.3 Communication Calls

MPI supports three RMA communication calls: MPI\_PUT transfers data from the caller memory (origin) to the target memory; MPI\_GET transfers data from the target memory to the caller memory; and MPI\_ACCUMULATE updates locations in the target memory, e.g. by adding to these locations values sent from the caller memory. These operations are *nonblocking*: the call initiates the transfer, but the transfer may continue after the call returns. The transfer is completed, both at the origin and at the target, when a subsequent *synchronization* call is issued by the caller on the involved window object. These synchronization calls are described in Section 11.4, page 347.

The local communication buffer of an RMA call should not be updated, and the local communication buffer of a get call should not be accessed after the RMA call, until the subsequent synchronization call completes.

It is erroneous to have concurrent conflicting accesses to the same memory location in a window; if a location is updated by a put or accumulate operation, then this location cannot be accessed by a load or another RMA operation until the updating operation has completed at the target. There is one exception to this rule; namely, the same location can be updated by several concurrent accumulate calls, the outcome being as if these updates occurred in some order. In addition, a window cannot concurrently be updated by a put or accumulate operation and by a local store operation. This, even if these two updates access different locations in the window. The last restriction enables more efficient implementations of RMA operations on many systems. These restrictions are described in more detail in Section 11.7, page 363.

The calls use general datatype arguments to specify communication buffers at the origin and at the target. Thus, a transfer operation may also gather data at the source and scatter it at the destination. However, all arguments specifying both communication buffers are provided by the caller.

For all three calls, the target process may be identical with the origin process; i.e., a process may use an RMA operation to move data in its memory.

Rationale. The choice of supporting "self-communication" is the same as for message-passing. It simplifies some coding, and is very useful with accumulate operations, to allow atomic updates of local variables. (*End of rationale.*)

MPI\_PROC\_NULL is a valid target rank in the MPI RMA calls MPI\_ACCUMULATE, MPI\_GET, and MPI\_PUT. The effect is the same as for MPI\_PROC\_NULL in MPI point-to-point communication. After any RMA operation with rank MPI\_PROC\_NULL, it is still necessary to finish the RMA epoch with the synchronization method that started the epoch.

# 11.3.1 Put

The execution of a put operation is similar to the execution of a send by the origin process and a matching receive by the target process. The obvious difference is that all arguments are provided by one call — the call executed by the origin process.

MPI\_PUT(origin\_addr, origin\_count, origin\_datatype, target\_rank, target\_disp, target\_count, target\_datatype, win)

IN	origin_addr	initial address of origin buffer (choice)
IN	origin_count	number of entries in origin buffer (non-negative integer) $$
IN	origin_datatype	data type of each entry in origin buffer (handle)
IN	target_rank	rank of target (non-negative integer)
IN	target_disp	displacement from start of window to target buffer (non-negative integer)
IN	target_count	number of entries in target buffer (non-negative integer) $$
IN	target_datatype	datatype of each entry in target buffer (handle)
IN	win	window object used for communication (handle)

```
MPI_PUT(ORIGIN_ADDR, ORIGIN_COUNT, ORIGIN_DATATYPE, TARGET_RANK,

TARGET_DISP, TARGET_COUNT, TARGET_DATATYPE, WIN, IERROR)

<type> ORIGIN_ADDR(*)

INTEGER(KIND=MPI_ADDRESS_KIND) TARGET_DISP

INTEGER ORIGIN_COUNT, ORIGIN_DATATYPE, TARGET_RANK, TARGET_COUNT,

TARGET_DATATYPE, WIN, IERROR
```

Transfers origin\_count successive entries of the type specified by the origin\_datatype, starting at address origin\_addr on the origin node to the target node specified by the win, target\_rank pair. The data are written in the target buffer at address target\_addr = window\_base + target\_disp×disp\_unit, where window\_base and disp\_unit are the base address and window displacement unit specified at window initialization, by the target process.

The target buffer is specified by the arguments target\_count and target\_datatype.

The data transfer is the same as that which would occur if the origin process executed a send operation with arguments origin\_addr, origin\_count, origin\_datatype, target\_rank, tag, comm, and the target process executed a receive operation with arguments target\_addr,

target\_count, target\_datatype, source, tag, comm, where target\_addr is the target buffer address computed as explained above, and comm is a communicator for the group of win.

The communication must satisfy the same constraints as for a similar message-passing communication. The target\_datatype may not specify overlapping entries in the target buffer. The message sent must fit, without truncation, in the target buffer. Furthermore, the target buffer must fit in the target window.

The target\_datatype argument is a handle to a datatype object defined at the origin process. However, this object is interpreted at the target process: the outcome is as if the target datatype object was defined at the target process, by the same sequence of calls used to define it at the origin process. The target datatype must contain only relative displacements, not absolute addresses. The same holds for get and accumulate.

Advice to users. The target\_datatype argument is a handle to a datatype object that is defined at the origin process, even though it defines a data layout in the target process memory. This causes no problems in a homogeneous environment, or in a heterogeneous environment, if only portable datatypes are used (portable datatypes are defined in Section 2.4, page 11).

The performance of a put transfer can be significantly affected, on some systems, from the choice of window location and the shape and location of the origin and target buffer: transfers to a target window in memory allocated by MPI\_ALLOC\_MEM may be much faster on shared memory systems; transfers from contiguous buffers will be faster on most, if not all, systems; the alignment of the communication buffers may also impact performance. (*End of advice to users*.)

Advice to implementors. A high-quality implementation will attempt to prevent remote accesses to memory outside the window that was exposed by the process. This, both for debugging purposes, and for protection with client-server codes that use RMA. I.e., a high-quality implementation will check, if possible, window bounds on each RMA call, and raise an MPI exception at the origin call if an out-of-bound situation occurred. Note that the condition can be checked at the origin. Of course, the added safety achieved by such checks has to be weighed against the added cost of such checks. (End of advice to implementors.)

#### 11.3.2 Get

2 3 4

5

6

20 21

22 23

24

25

26

27

28

29

30 31

32

33

34

35

36

37

38

39 40

41 42

43

44

45

1

```
MPI_GET(origin_addr, origin_count, origin_datatype, target_rank, target_disp, target_count,
target_datatype, win)
```

7	OUT	origin_addr	initial address of origin buffer (choice)
8 9	IN	origin_count	number of entries in origin buffer (non-negative integer) $$
10 11	IN	origin_datatype	datatype of each entry in origin buffer (handle)
12	IN	target_rank	rank of target (non-negative integer)
13 14	IN	target_disp	displacement from window start to the beginning of the target buffer (non-negative integer)
15 16	IN	target_count	number of entries in target buffer (non-negative integer) $$
17 18	IN	target_datatype	datatype of each entry in target buffer (handle)
19	IN	win	window object used for communication (handle)

```
int MPI_Get(void *origin_addr, int origin_count, MPI_Datatype
             origin_datatype, int target_rank, MPI_Aint target_disp, int
             target_count, MPI_Datatype target_datatype, MPI_Win win)
```

```
MPI_GET(ORIGIN_ADDR, ORIGIN_COUNT, ORIGIN_DATATYPE, TARGET_RANK,
             TARGET_DISP, TARGET_COUNT, TARGET_DATATYPE, WIN, IERROR)
    <type> ORIGIN_ADDR(*)
   INTEGER(KIND=MPI_ADDRESS_KIND) TARGET_DISP
   INTEGER ORIGIN_COUNT, ORIGIN_DATATYPE, TARGET_RANK, TARGET_COUNT,
   TARGET_DATATYPE, WIN, IERROR
```

```
{void MPI::Win::Get(void *origin_addr, int origin_count, const
             MPI::Datatype& origin_datatype, int target_rank, MPI::Aint
             target_disp, int target_count, const MPI::Datatype&
             target_datatype) const (binding deprecated, see Section 15.2) }
```

Similar to MPI\_PUT, except that the direction of data transfer is reversed. Data are copied from the target memory to the origin. The origin\_datatype may not specify overlapping entries in the origin buffer. The target buffer must be contained within the target window, and the copied data must fit, without truncation, in the origin buffer.

#### 11.3.3 Examples

Example 11.1 We show how to implement the generic indirect assignment A = B(map), where A, B and map have the same distribution, and map is a permutation. To simplify, we assume a block distribution with equal size blocks.

```
46
     SUBROUTINE MAPVALS(A, B, map, m, comm, p)
47
     USE MPI
48
     INTEGER m, map(m), comm, p
```

```
1
REAL A(m), B(m)
                                                                                   2
INTEGER otype(p), oindex(m), & ! used to construct origin datatypes
     ttype(p), tindex(m), &! used to construct target datatypes
     count(p), total(p),
     win, ierr
INTEGER (KIND=MPI_ADDRESS_KIND) lowerbound, sizeofreal
! This part does the work that depends on the locations of B.
! Can be reused while this does not change
                                                                                   11
CALL MPI_TYPE_GET_EXTENT(MPI_REAL, lowerbound, sizeofreal, ierr)
                                                                                   12
CALL MPI_WIN_CREATE(B, m*sizeofreal, sizeofreal, MPI_INFO_NULL,
                                                                                   13
                                                                     &
                      comm, win, ierr)
                                                                                   14
                                                                                   15
                                                                                   16
! This part does the work that depends on the value of map and
! the locations of the arrays.
                                                                                   18
! Can be reused while these do not change
                                                                                   19
                                                                                   20
! Compute number of entries to be received from each process
                                                                                   21
                                                                                   22
DO i=1,p
                                                                                   23
  count(i) = 0
                                                                                   24
END DO
DO i=1,m
  j = map(i)/m+1
  count(j) = count(j)+1
                                                                                   27
END DO
                                                                                   28
                                                                                   29
                                                                                   30
total(1) = 0
DO i=2,p
  total(i) = total(i-1) + count(i-1)
END DO
                                                                                   34
DO i=1,p
                                                                                   35
  count(i) = 0
                                                                                   36
                                                                                   37
END DO
! compute origin and target indices of entries.
! entry i at current process is received from location
! k at process (j-1), where map(i) = (j-1)*m + (k-1),
                                                                                   42
! j = 1..p and k = 1..m
                                                                                   43
                                                                                   44
DO i=1, m
                                                                                   45
  j = map(i)/m+1
                                                                                   46
  k = MOD(map(i), m) + 1
  count(j) = count(j)+1
  oindex(total(j) + count(j)) = i
```

```
1
       tindex(total(j) + count(j)) = k
2
     END DO
3
4
     ! create origin and target datatypes for each get operation
5
     DO i=1,p
6
       CALL MPI_TYPE_CREATE_INDEXED_BLOCK(count(i), 1, oindex(total(i)+1),
                                                                                   &
7
                                             MPI_REAL, otype(i), ierr)
       CALL MPI_TYPE_COMMIT(otype(i), ierr)
8
9
       CALL MPI_TYPE_CREATE_INDEXED_BLOCK(count(i), 1, tindex(total(i)+1),
10
                                             MPI_REAL, ttype(i), ierr)
11
       CALL MPI_TYPE_COMMIT(ttype(i), ierr)
12
     END DO
13
14
     ! this part does the assignment itself
15
     CALL MPI_WIN_FENCE(0, win, ierr)
16
     D0 i=1,p
17
       CALL MPI_GET(A, 1, otype(i), i-1, 0, 1, ttype(i), win, ierr)
18
     END DO
19
     CALL MPI_WIN_FENCE(0, win, ierr)
20
21
     CALL MPI_WIN_FREE(win, ierr)
^{22}
     DO i=1,p
23
       CALL MPI_TYPE_FREE(otype(i), ierr)
^{24}
       CALL MPI_TYPE_FREE(ttype(i), ierr)
     END DO
26
     RETURN
27
     END
28
     Example 11.2 A simpler version can be written that does not require that a datatype
29
     be built for the target buffer. But, one then needs a separate get call for each entry, as
30
     illustrated below. This code is much simpler, but usually much less efficient, for large arrays.
31
32
     SUBROUTINE MAPVALS(A, B, map, m, comm, p)
33
     USE MPI
34
     INTEGER m, map(m), comm, p
35
     REAL A(m), B(m)
36
     INTEGER win, ierr
37
     INTEGER (KIND=MPI_ADDRESS_KIND) lowerbound, sizeofreal
38
39
     CALL MPI_TYPE_GET_EXTENT(MPI_REAL, lowerbound, sizeofreal, ierr)
40
     CALL MPI_WIN_CREATE(B, m*sizeofreal, sizeofreal, MPI_INFO_NULL, &
41
                           comm, win, ierr)
42
43
     CALL MPI_WIN_FENCE(0, win, ierr)
44
     DO i=1,m
45
       j = map(i)/m
46
       k = MOD(map(i), m)
47
       CALL MPI_GET(A(i), 1, MPI_REAL, j, k, 1, MPI_REAL, win, ierr)
```

12

13 14 15

16

17

18

19 20

21

22

23

24

26

27

28

29

30

31 32

33

34

35

36

37

38 39

41

42

43

44

45

46

47

```
END DO
CALL MPI_WIN_FENCE(0, win, ierr)
CALL MPI_WIN_FREE(win, ierr)
RETURN
END
```

#### 11.3.4 Accumulate Functions

It is often useful in a put operation to combine the data moved to the target process with the data that resides at that process, rather then replacing the data there. This will allow, for example, the accumulation of a sum by having all involved processes add their contribution to the sum variable in the memory of one process.

MPI\_ACCUMULATE(origin\_addr, origin\_count, origin\_datatype, target\_rank, target\_disp, target\_count, target\_datatype, op, win)

```
origin_addr
                                           initial address of buffer (choice)
IN
IN
           origin_count
                                           number of entries in buffer (non-negative integer)
IN
           origin_datatype
                                           datatype of each buffer entry (handle)
           target_rank
IN
                                           rank of target (non-negative integer)
IN
           target_disp
                                            displacement from start of window to beginning of tar-
                                            get buffer (non-negative integer)
IN
           target_count
                                            number of entries in target buffer (non-negative inte-
                                           ger)
IN
           target_datatype
                                           datatype of each entry in target buffer (handle)
IN
                                           reduce operation (handle)
           op
IN
           win
                                            window object (handle)
```

MPI\_ACCUMULATE(ORIGIN\_ADDR, ORIGIN\_COUNT, ORIGIN\_DATATYPE, TARGET\_RANK,

TARGET\_DISP, TARGET\_COUNT, TARGET\_DATATYPE, OP, WIN, IERROR)

<type> ORIGIN\_ADDR(\*)

INTEGER(KIND=MPI\_ADDRESS\_KIND) TARGET\_DISP

INTEGER ORIGIN\_COUNT, ORIGIN\_DATATYPE, TARGET\_RANK, TARGET\_COUNT, TARGET\_DATATYPE, OP, WIN, IERROR

 Accumulate the contents of the origin buffer (as defined by origin\_addr, origin\_count and origin\_datatype) to the buffer specified by arguments target\_count and target\_datatype, at offset target\_disp, in the target window specified by target\_rank and win, using the operation op. This is like MPI\_PUT except that data is combined into the target area instead of overwriting it.

Any of the predefined operations for MPI\_REDUCE can be used. User-defined functions cannot be used. For example, if op is MPI\_SUM, each element of the origin buffer is added to the corresponding element in the target, replacing the former value in the target.

Each datatype argument must be a predefined datatype or a derived datatype, where all basic components are of the same predefined datatype. Both datatype arguments must be constructed from the same predefined datatype. The operation op applies to elements of that predefined type. target\_datatype must not specify overlapping entries, and the target buffer must fit in the target window.

A new predefined operation, MPI\_REPLACE, is defined. It corresponds to the associative function f(a,b) = b; i.e., the current value in the target memory is replaced by the value supplied by the origin.

MPI\_REPLACE can be used only in MPI\_ACCUMULATE, not in collective reduction operations, such as MPI\_REDUCE and others.

Advice to users. MPI\_PUT is a special case of MPI\_ACCUMULATE, with the operation MPI\_REPLACE. Note, however, that MPI\_PUT and MPI\_ACCUMULATE have different constraints on concurrent updates. (End of advice to users.)

**Example 11.3** We want to compute  $B(j) = \sum_{map(i)=j} A(i)$ . The arrays A, B and map are distributed in the same manner. We write the simple version.

```
SUBROUTINE SUM(A, B, map, m, comm, p)
27
     USE MPI
28
     INTEGER m, map(m), comm, p, win, ierr
29
     REAL A(m), B(m)
30
     INTEGER (KIND=MPI_ADDRESS_KIND) lowerbound, sizeofreal
31
32
     CALL MPI_TYPE_GET_EXTENT(MPI_REAL, lowerbound, sizeofreal, ierr)
33
     CALL MPI_WIN_CREATE(B, m*sizeofreal, sizeofreal, MPI_INFO_NULL,
34
                          comm, win, ierr)
35
36
     CALL MPI_WIN_FENCE(0, win, ierr)
37
    DO i=1,m
38
       j = map(i)/m
39
       k = MOD(map(i), m)
40
       CALL MPI_ACCUMULATE(A(i), 1, MPI_REAL, j, k, 1, MPI_REAL,
41
                            MPI_SUM, win, ierr)
42
     END DO
43
     CALL MPI_WIN_FENCE(0, win, ierr)
44
45
     CALL MPI_WIN_FREE(win, ierr)
46
     RETURN
47
     END
48
```

This code is identical to the code in Example 11.2, page 344, except that a call to get has been replaced by a call to accumulate. (Note that, if map is one-to-one, then the code computes  $B = A(map^{-1})$ , which is the reverse assignment to the one computed in that previous example.) In a similar manner, we can replace in Example 11.1, page 342, the call to get by a call to accumulate, thus performing the computation with only one communication between any two processes.

# 11.4 Synchronization Calls

RMA communications fall in two categories:

- active target communication, where data is moved from the memory of one process to the memory of another, and both are explicitly involved in the communication. This communication pattern is similar to message passing, except that all the data transfer arguments are provided by one process, and the second process only participates in the synchronization.
- passive target communication, where data is moved from the memory of one process to the memory of another, and only the origin process is explicitly involved in the transfer. Thus, two origin processes may communicate by accessing the same location in a target window. The process that owns the target window may be distinct from the two communicating processes, in which case it does not participate explicitly in the communication. This communication paradigm is closest to a shared memory model, where shared data can be accessed by all processes, irrespective of location.

RMA communication calls with argument win must occur at a process only within an **access epoch** for win. Such an epoch starts with an RMA synchronization call on win; it proceeds with zero or more RMA communication calls (MPI\_PUT,

MPI\_GET or MPI\_ACCUMULATE) on win; it completes with another synchronization call on win. This allows users to amortize one synchronization with multiple data transfers and provide implementors more flexibility in the implementation of RMA operations.

Distinct access epochs for win at the same process must be disjoint. On the other hand, epochs pertaining to different win arguments may overlap. Local operations or other MPI calls may also occur during an epoch.

In active target communication, a target window can be accessed by RMA operations only within an **exposure epoch**. Such an epoch is started and completed by RMA synchronization calls executed by the target process. Distinct exposure epochs at a process on the same window must be disjoint, but such an exposure epoch may overlap with exposure epochs on other windows or with access epochs for the same or other win arguments. There is a one-to-one matching between access epochs at origin processes and exposure epochs on target processes: RMA operations issued by an origin process for a target window will access that target window during the same exposure epoch if and only if they were issued during the same access epoch.

In passive target communication the target process does not execute RMA synchronization calls, and there is no concept of an exposure epoch.

MPI provides three synchronization mechanisms:

1. The MPI\_WIN\_FENCE collective synchronization call supports a simple synchronization pattern that is often used in parallel computations: namely a loosely-synchronous

 model, where global computation phases alternate with global communication phases. This mechanism is most useful for loosely synchronous algorithms where the graph of communicating processes changes very frequently, or where each process communicates with many others.

This call is used for active target communication. An access epoch at an origin process or an exposure epoch at a target process are started and completed by calls to MPI\_WIN\_FENCE. A process can access windows at all processes in the group of win during such an access epoch, and the local window can be accessed by all processes in the group of win during such an exposure epoch.

2. The four functions MPI\_WIN\_START, MPI\_WIN\_COMPLETE, MPI\_WIN\_POST and MPI\_WIN\_WAIT can be used to restrict synchronization to the minimum: only pairs of communicating processes synchronize, and they do so only when a synchronization is needed to order correctly RMA accesses to a window with respect to local accesses to that same window. This mechanism may be more efficient when each process communicates with few (logical) neighbors, and the communication graph is fixed or changes infrequently.

These calls are used for active target communication. An access epoch is started at the origin process by a call to MPI\_WIN\_START and is terminated by a call to MPI\_WIN\_COMPLETE. The start call has a group argument that specifies the group of target processes for that epoch. An exposure epoch is started at the target process by a call to MPI\_WIN\_POST and is completed by a call to MPI\_WIN\_WAIT. The post call has a group argument that specifies the set of origin processes for that epoch.

3. Finally, shared and exclusive locks are provided by the two functions MPI\_WIN\_LOCK and MPI\_WIN\_UNLOCK. Lock synchronization is useful for MPI applications that emulate a shared memory model via MPI calls; e.g., in a "billboard" model, where processes can, at random times, access or update different parts of the billboard.

These two calls provide passive target communication. An access epoch is started by a call to MPI\_WIN\_LOCK and terminated by a call to MPI\_WIN\_UNLOCK. Only one target window can be accessed during that epoch with win.

Figure 11.1 illustrates the general synchronization pattern for active target communication. The synchronization between post and start ensures that the put call of the origin process does not start until the target process exposes the window (with the post call); the target process will expose the window only after preceding local accesses to the window have completed. The synchronization between complete and wait ensures that the put call of the origin process completes before the window is unexposed (with the wait call). The target process will execute following local accesses to the target window only after the wait returned.

Figure 11.1 shows operations occurring in the natural temporal order implied by the synchronizations: the post occurs before the matching start, and complete occurs before the matching wait. However, such strong synchronization is more than needed for correct ordering of window accesses. The semantics of MPI calls allow weak synchronization, as illustrated in Figure 11.2. The access to the target window is delayed until the window is exposed, after the post. However the start may complete earlier; the put and complete may also terminate earlier, if put data is buffered by the implementation. The synchronization

 $^{24}$ 

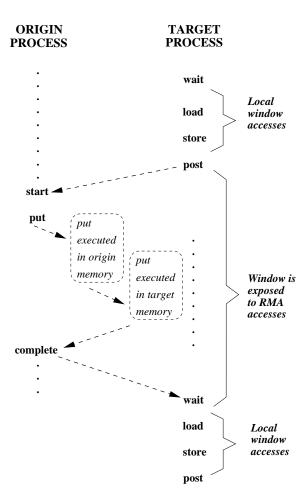


Figure 11.1: Active target communication. Dashed arrows represent synchronizations (ordering of events).

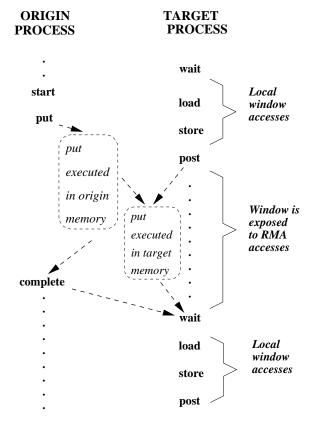


Figure 11.2: Active target communication, with weak synchronization. Dashed arrows represent synchronizations (ordering of events)

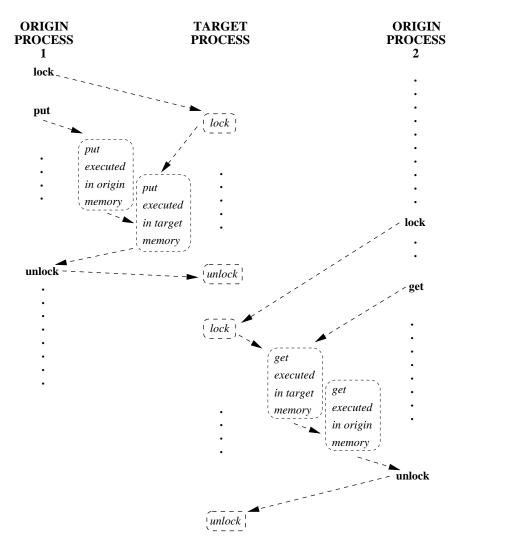


Figure 11.3: Passive target communication. Dashed arrows represent synchronizations (ordering of events).

calls order correctly window accesses, but do not necessarily synchronize other operations. This weaker synchronization semantic allows for more efficient implementations.

Figure 11.3 illustrates the general synchronization pattern for passive target communication. The first origin process communicates data to the second origin process, through the memory of the target process; the target process is not explicitly involved in the communication. The lock and unlock calls ensure that the two RMA accesses do not occur concurrently. However, they do *not* ensure that the put by origin 1 will precede the get by origin 2.

15

16

17

18

19

20

21

22

23

24

25

26

27

28

29

30

31

32

33

34

35 36

37

38

```
11.4.1
             Fence
2
3
4
     MPI_WIN_FENCE(assert, win)
5
       IN
                 assert
                                             program assertion (integer)
6
       IN
7
                 win
                                              window object (handle)
8
9
     int MPI_Win_fence(int assert, MPI_Win win)
10
     MPI_WIN_FENCE(ASSERT, WIN, IERROR)
11
          INTEGER ASSERT, WIN, IERROR
12
13
     {void MPI::Win::Fence(int assert) const (binding deprecated, see Section 15.2)}
14
```

The MPI call MPI\_WIN\_FENCE(assert, win) synchronizes RMA calls on win. The call is collective on the group of win. All RMA operations on win originating at a given process and started before the fence call will complete at that process before the fence call returns. They will be completed at their target before the fence call returns at the target. RMA operations on win started by a process after the fence call returns will access their target window only after MPI\_WIN\_FENCE has been called by the target process.

The call completes an RMA access epoch if it was preceded by another fence call and the local process issued RMA communication calls on win between these two calls. The call completes an RMA exposure epoch if it was preceded by another fence call and the local window was the target of RMA accesses between these two calls. The call starts an RMA access epoch if it is followed by another fence call and by RMA communication calls issued between these two fence calls. The call starts an exposure epoch if it is followed by another fence call and the local window is the target of RMA accesses between these two fence calls. Thus, the fence call is equivalent to calls to a subset of post, start, complete, wait.

A fence call usually entails a barrier synchronization: a process completes a call to MPI\_WIN\_FENCE only after all other processes in the group entered their matching call. However, a call to MPI\_WIN\_FENCE that is known not to end any epoch (in particular, a call with assert = MPI\_MODE\_NOPRECEDE) does not necessarily act as a barrier.

The assert argument is used to provide assertions on the context of the call that may be used for various optimizations. This is described in Section 11.4.4. A value of assert =0 is always valid.

Calls to MPI\_WIN\_FENCE should both precede and follow calls Advice to users. to put, get or accumulate that are synchronized with fence calls. (End of advice to users.)

### 11.4.2 General Active Target Synchronization

INTEGER GROUP, ASSERT, WIN, IERROR

```
MPI_WIN_START(group, assert, win)

IN group group of target processes (handle)

IN assert program assertion (integer)

IN win window object (handle)
```

```
int MPI_Win_start(MPI_Group group, int assert, MPI_Win win)
MPI_WIN_START(GROUP, ASSERT, WIN, IERROR)
```

Starts an RMA access epoch for win. RMA calls issued on win during this epoch must access only windows at processes in group. Each process in group must issue a matching call to MPI\_WIN\_POST. RMA accesses to each target window will be delayed, if necessary, until the target process executed the matching call to MPI\_WIN\_POST. MPI\_WIN\_START is allowed to block until the corresponding MPI\_WIN\_POST calls are executed, but is not required to.

The assert argument is used to provide assertions on the context of the call that may be used for various optimizations. This is described in Section 11.4.4. A value of assert = 0 is always valid.

```
MPI_WIN_COMPLETE(win)

IN win window object (handle)

int MPI_Win_complete(MPI_Win win)

MPI_WIN_COMPLETE(WIN, IERROR)
    INTEGER WIN, IERROR

{void MPI::Win::Complete() const (binding deprecated, see Section 15.2) }
```

Completes an RMA access epoch on win started by a call to MPI\_WIN\_START. All RMA communication calls issued on win during this epoch will have completed at the origin when the call returns.

MPI\_WIN\_COMPLETE enforces completion of preceding RMA calls at the origin, but not at the target. A put or accumulate call may not have completed at the target when it has completed at the origin.

Consider the sequence of calls in the example below.

```
Example 11.4 MPI_Win_start(group, flag, win);
MPI_Put(...,win);
MPI_Win_complete(win);
```

The call to MPI\_WIN\_COMPLETE does not return until the put call has completed at the origin; and the target window will be accessed by the put operation only after the call to MPI\_WIN\_START has matched a call to MPI\_WIN\_POST by the target process. This still leaves much choice to implementors. The call to MPI\_WIN\_START can block until the matching call to MPI\_WIN\_POST occurs at all target processes. One can also have implementations where the call to MPI\_WIN\_START is nonblocking, but the call to MPI\_PUT blocks until the matching call to MPI\_WIN\_POST occurred; or implementations where the first two calls are nonblocking, but the call to MPI\_WIN\_COMPLETE blocks until the call to MPI\_WIN\_POST occurred; or even implementations where all three calls can complete before any target process called MPI\_WIN\_POST — the data put must be buffered, in this last case, so as to allow the put to complete at the origin ahead of its completion at the target. However, once the call to MPI\_WIN\_POST is issued, the sequence above must complete, without further dependencies.

```
MPI_WIN_POST(group, assert, win)
```

```
INgroupgroup of origin processes (handle)INassertprogram assertion (integer)INwinwindow object (handle)
```

```
int MPI_Win_post(MPI_Group group, int assert, MPI_Win win)
MPI_WIN_POST(GROUP, ASSERT, WIN, IERROR)
    INTEGER GROUP, ASSERT, WIN, IERROR
```

Starts an RMA exposure epoch for the local window associated with win. Only processes in group should access the window with RMA calls on win during this epoch. Each process in group must issue a matching call to MPI\_WIN\_START. MPI\_WIN\_POST does not block.

Completes an RMA exposure epoch started by a call to MPI\_WIN\_POST on win. This call matches calls to MPI\_WIN\_COMPLETE(win) issued by each of the origin processes that were granted access to the window during this epoch. The call to MPI\_WIN\_WAIT will block until all matching calls to MPI\_WIN\_COMPLETE have occurred. This guarantees that all these origin processes have completed their RMA accesses to the local window. When the call returns, all these RMA accesses will have completed at the target window.

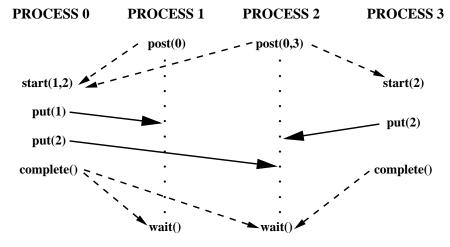


Figure 11.4: Active target communication. Dashed arrows represent synchronizations and solid arrows represent data transfer.

Figure 11.4 illustrates the use of these four functions. Process 0 puts data in the windows of processes 1 and 2 and process 3 puts data in the window of process 2. Each start call lists the ranks of the processes whose windows will be accessed; each post call lists the ranks of the processes that access the local window. The figure illustrates a possible timing for the events, assuming strong synchronization; in a weak synchronization, the start, put or complete calls may occur ahead of the matching post calls.

```
MPI_WIN_TEST(win, flag)
IN win window object (handle)
OUT flag success flag (logical)

int MPI_Win_test(MPI_Win win, int *flag)

MPI_WIN_TEST(WIN, FLAG, IERROR)
    INTEGER WIN, IERROR
    LOGICAL FLAG

{bool MPI::Win::Test() const (binding deprecated, see Section 15.2) }
```

This is the nonblocking version of MPI\_WIN\_WAIT. It returns flag = true if all accesses to the local window by the group to which it was exposed by the corresponding MPI\_WIN\_POST call have been completed as signalled by matching MPI\_WIN\_COMPLETE calls, and flag = false otherwise. In the former case MPI\_WIN\_WAIT would have returned immediately. The effect of return of MPI\_WIN\_TEST with flag = true is the same as the effect of a return of MPI\_WIN\_WAIT. If flag = false is returned, then the call has no visible effect.

MPI\_WIN\_TEST should be invoked only where MPI\_WIN\_WAIT can be invoked. Once the call has returned flag = true, it must not be invoked anew, until the window is posted anew.

Assume that window win is associated with a "hidden" communicator wincomm, used for communication by the processes of win. The rules for matching of post and start calls

and for matching complete and wait call can be derived from the rules for matching sends and receives, by considering the following (partial) model implementation.

MPI\_WIN\_POST(group,0,win) initiate a nonblocking send with tag tag0 to each process in group, using wincomm. No need to wait for the completion of these sends.

MPI\_WIN\_START(group,0,win) initiate a nonblocking receive with tag tag0 from each process in group, using wincomm. An RMA access to a window in target process i is delayed until the receive from i is completed.

MPI\_WIN\_COMPLETE(win) initiate a nonblocking send with tag tag1 to each process in the group of the preceding start call. No need to wait for the completion of these sends.

MPI\_WIN\_WAIT(win) initiate a nonblocking receive with tag tag1 from each process in the group of the preceding post call. Wait for the completion of all receives.

No races can occur in a correct program: each of the sends matches a unique receive, and vice-versa.

Rationale. The design for general active target synchronization requires the user to provide complete information on the communication pattern, at each end of a communication link: each origin specifies a list of targets, and each target specifies a list of origins. This provides maximum flexibility (hence, efficiency) for the implementor: each synchronization can be initiated by either side, since each "knows" the identity of the other. This also provides maximum protection from possible races. On the other hand, the design requires more information than RMA needs, in general: in general, it is sufficient for the origin to know the rank of the target, but not vice versa. Users that want more "anonymous" communication will be required to use the fence or lock mechanisms. (End of rationale.)

Advice to users. Assume a communication pattern that is represented by a directed graph  $G=\langle V,E\rangle$ , where  $V=\{0,\ldots,n-1\}$  and  $ij\in E$  if origin process i accesses the window at target process j. Then each process i issues a call to MPI\_WIN\_POST( $ingroup_i,\ldots$ ), followed by a call to

 $\begin{aligned} & \mathsf{MPI\_WIN\_START}(outgroup_i,\dots), \text{ where } outgroup_i = \{j : ij \in E\} \text{ and } ingroup_i = \\ & \{j : ji \in E\}. \text{ A call is a noop, and can be skipped, if the group argument is empty.} \end{aligned}$  After the communications calls, each process that issued a start will issue a complete. Finally, each process that issued a post will issue a wait.}

 Note that each process may call with a group argument that has different members.  $(End\ of\ advice\ to\ users.)$ 

#### 11.4.3 Lock

MPI\_WIN\_LOCK(lock\_type, rank, assert, win)

IN	lock_type	either MPI_LOCK_EXCLUSIVE or MPI_LOCK_SHARED (state)
IN	rank	rank of locked window (non-negative integer)
IN	assert	program assertion (integer)
IN	win	window object (handle)

int MPI\_Win\_lock(int lock\_type, int rank, int assert, MPI\_Win win)

```
MPI_WIN_LOCK(LOCK_TYPE, RANK, ASSERT, WIN, IERROR)
INTEGER LOCK_TYPE, RANK, ASSERT, WIN, IERROR
```

Starts an RMA access epoch. Only the window at the process with rank rank can be accessed by RMA operations on win during that epoch.

## MPI\_WIN\_UNLOCK(rank, win)

```
IN rank rank of window (non-negative integer)
IN win window object (handle)
```

int MPI\_Win\_unlock(int rank, MPI\_Win win)

```
MPI_WIN_UNLOCK(RANK, WIN, IERROR)
INTEGER RANK, WIN, IERROR
```

```
{void MPI::Win::Unlock(int rank) const (binding deprecated, see Section 15.2) }
```

Completes an RMA access epoch started by a call to MPI\_WIN\_LOCK(...,win). RMA operations issued during this period will have completed both at the origin and at the target when the call returns.

Locks are used to protect accesses to the locked target window effected by RMA calls issued between the lock and unlock call, and to protect local load/store accesses to a locked local window executed between the lock and unlock call. Accesses that are protected by an exclusive lock will not be concurrent at the window site with other accesses to the same window that are lock protected. Accesses that are protected by a shared lock will not be concurrent at the window site with accesses protected by an exclusive lock to the same window.

It is erroneous to have a window locked and exposed (in an exposure epoch) concurrently. I.e., a process may not call MPI\_WIN\_LOCK to lock a target window if the target process has called MPI\_WIN\_POST and has not yet called MPI\_WIN\_WAIT; it is erroneous to call MPI\_WIN\_POST while the local window is locked.

Rationale. An alternative is to require MPI to enforce mutual exclusion between exposure epochs and locking periods. But this would entail additional overheads when locks or active target synchronization do not interact in support of those rare interactions between the two mechanisms. The programming style that we encourage here is that a set of windows is used with only one synchronization mechanism at a time, with shifts from one mechanism to another being rare and involving global synchronization. (End of rationale.)

Advice to users. Users need to use explicit synchronization code in order to enforce mutual exclusion between locking periods and exposure epochs on a window. (End of advice to users.)

Implementors may restrict the use of RMA communication that is synchronized by lock calls to windows in memory allocated by MPI\_ALLOC\_MEM (Section 8.2, page 274). Locks can be used portably only in such memory.

Rationale. The implementation of passive target communication when memory is not shared requires an asynchronous agent. Such an agent can be implemented more easily, and can achieve better performance, if restricted to specially allocated memory. It can be avoided altogether if shared memory is used. It seems natural to impose restrictions that allows one to use shared memory for 3-rd party communication in shared memory machines.

The downside of this decision is that passive target communication cannot be used without taking advantage of nonstandard Fortran features: namely, the availability of C-like pointers; these are not supported by some Fortran compilers (g77 and Windows/NT compilers, at the time of writing). Also, passive target communication cannot be portably targeted to COMMON blocks, or other statically declared Fortran arrays. (*End of rationale*.)

Consider the sequence of calls in the example below.

## Example 11.5

```
MPI_Win_lock(MPI_LOCK_EXCLUSIVE, rank, assert, win)
MPI_Put(..., rank, ..., win)
MPI_Win_unlock(rank, win)
```

The call to MPI\_WIN\_UNLOCK will not return until the put transfer has completed at the origin and at the target. This still leaves much freedom to implementors. The call to MPI\_WIN\_LOCK may block until an exclusive lock on the window is acquired; or, the call MPI\_WIN\_LOCK may not block, while the call to MPI\_PUT blocks until a lock is acquired; or, the first two calls may not block, while MPI\_WIN\_UNLOCK blocks until a lock is acquired — the update of the target window is then postponed until the call to MPI\_WIN\_UNLOCK occurs. However, if the call to MPI\_WIN\_LOCK is used to lock a local window, then the call must block until the lock is acquired, since the lock may protect local load/store accesses to the window issued after the lock call returns.

#### 11.4.4 Assertions

The assert argument in the calls MPI\_WIN\_POST, MPI\_WIN\_START, MPI\_WIN\_FENCE and MPI\_WIN\_LOCK is used to provide assertions on the context of the call that may be used to optimize performance. The assert argument does not change program semantics if it provides correct information on the program — it is erroneous to provides incorrect information. Users may always provide assert = 0 to indicate a general case, where no guarantees are made.

Advice to users. Many implementations may not take advantage of the information in assert; some of the information is relevant only for noncoherent, shared memory machines. Users should consult their implementation manual to find which information is useful on each system. On the other hand, applications that provide correct assertions whenever applicable are portable and will take advantage of assertion specific optimizations, whenever available. (End of advice to users.)

Advice to implementors. Implementations can always ignore the assert argument. Implementors should document which assert values are significant on their implementation. (End of advice to implementors.)

assert is the bit-vector OR of zero or more of the following integer constants: MPI\_MODE\_NOCHECK, MPI\_MODE\_NOSTORE, MPI\_MODE\_NOPUT, MPI\_MODE\_NOPRECEDE and MPI\_MODE\_NOSUCCEED. The significant options are listed below, for each call.

Advice to users. C/C++ users can use bit vector or (|) to combine these constants; Fortran 90 users can use the bit-vector IOR intrinsic. Fortran 77 users can use (non-portably) bit vector IOR on systems that support it. Alternatively, Fortran users can portably use integer addition to OR the constants (each constant should appear at most once in the addition!). (End of advice to users.)

## MPI\_WIN\_START:

MPI\_MODE\_NOCHECK — the matching calls to MPI\_WIN\_POST have already completed on all target processes when the call to MPI\_WIN\_START is made. The nocheck option can be specified in a start call if and only if it is specified in each matching post call. This is similar to the optimization of "ready-send" that may save a handshake when the handshake is implicit in the code. (However, ready-send is matched by a regular receive, whereas both start and post must specify the nocheck option.)

### MPI\_WIN\_POST:

- MPI\_MODE\_NOCHECK the matching calls to MPI\_WIN\_START have not yet occurred on any origin processes when the call to MPI\_WIN\_POST is made. The nocheck option can be specified by a post call if and only if it is specified by each matching start call.
- MPI\_MODE\_NOSTORE the local window was not updated by local stores (or local get or receive calls) since last synchronization. This may avoid the need for cache synchronization at the post call.

1

5

6 7

9 10 11

12 13

15 16

14

17 18

20 21

19

22 23 24

26

27

28 29

30

31 32

33 34 35

36 37

39 40 41

38

42 43

44

45 46

47

MPI\_MODE\_NOPUT — the local window will not be updated by put or accumulate

calls after the post call, until the ensuing (wait) synchronization. This may avoid the need for cache synchronization at the wait call.

# MPI\_WIN\_FENCE:

- MPI\_MODE\_NOSTORE the local window was not updated by local stores (or local get or receive calls) since last synchronization.
- MPI\_MODE\_NOPUT the local window will not be updated by put or accumulate calls after the fence call, until the ensuing (fence) synchronization.
- MPI\_MODE\_NOPRECEDE the fence does not complete any sequence of locally issued RMA calls. If this assertion is given by any process in the window group, then it must be given by all processes in the group.
- MPI\_MODE\_NOSUCCEED the fence does not start any sequence of locally issued RMA calls. If the assertion is given by any process in the window group, then it must be given by all processes in the group.

# MPI\_WIN\_LOCK:

MPI\_MODE\_NOCHECK — no other process holds, or will attempt to acquire a conflicting lock, while the caller holds the window lock. This is useful when mutual exclusion is achieved by other means, but the coherence operations that may be attached to the lock and unlock calls are still required.

Advice to users. Note that the nostore and noprecede flags provide information on what happened before the call; the noput and nosucceed flags provide information on what will happen after the call. (End of advice to users.)

#### Miscellaneous Clarifications 11.4.5

Once an RMA routine completes, it is safe to free any opaque objects passed as argument to that routine. For example, the datatype argument of a MPI\_PUT call can be freed as soon as the call returns, even though the communication may not be complete.

As in message-passing, datatypes must be committed before they can be used in RMA communication.

#### **Examples** 11.5

**Example 11.6** The following example shows a generic loosely synchronous, iterative code, using fence synchronization. The window at each process consists of array A, which contains the origin and target buffers of the put calls.

```
while(!converged(A)){
 update(A);
 MPI_Win_fence(MPI_MODE_NOPRECEDE, win);
 for(i=0; i < toneighbors; i++)</pre>
    MPI_Put(&frombuf[i], 1, fromtype[i], toneighbor[i],
                          todisp[i], 1, totype[i], win);
```

11.5. EXAMPLES 361

```
MPI_Win_fence((MPI_MODE_NOSTORE | MPI_MODE_NOSUCCEED), win);
}
```

The same code could be written with get, rather than put. Note that, during the communication phase, each window is concurrently read (as origin buffer of puts) and written (as target buffer of puts). This is OK, provided that there is no overlap between the target buffer of a put and another communication buffer.

**Example 11.7** Same generic example, with more computation/communication overlap. We assume that the update phase is broken in two subphases: the first, where the "boundary," which is involved in communication, is updated, and the second, where the "core," which neither use nor provide communicated data, is updated.

The get communication can be concurrent with the core update, since they do not access the same locations, and the local update of the origin buffer by the get call can be concurrent with the local update of the core by the update\_core call. In order to get similar overlap with put communication we would need to use separate windows for the core and for the boundary. This is required because we do not allow local stores to be concurrent with puts on the same, or on overlapping, windows.

**Example 11.8** Same code as in Example 11.6, rewritten using post-start-complete-wait.

while(!converged(A)){
 update\_boundary(A);

2

3

5

6

7

8

9 10

11

12

13

14 15 16

17

18

19

20

21

22

23

24

25

26

27

28

29

30

31

32

33 34

35

36

37

38

39

41

42

43

44

45

46

47

```
MPI_Win_post(togroup, MPI_MODE_NOPUT, win);
  MPI_Win_start(fromgroup, 0, win);
  for(i=0; i < fromneighbors; i++)</pre>
    MPI_Get(&tobuf[i], 1, totype[i], fromneighbor[i],
                    fromdisp[i], 1, fromtype[i], win);
  update_core(A);
  MPI_Win_complete(win);
  MPI_Win_wait(win);
Example 11.10 A checkerboard, or double buffer communication pattern, that allows
more computation/communication overlap. Array A0 is updated using values of array A1,
and vice versa. We assume that communication is symmetric: if process A gets data from
process B, then process B gets data from process A. Window wini consists of array Ai.
if (!converged(AO,A1))
  MPI_Win_post(neighbors, (MPI_MODE_NOCHECK | MPI_MODE_NOPUT), win0);
MPI_Barrier(comm0);
/* the barrier is needed because the start call inside the
loop uses the nocheck option */
while(!converged(AO, A1)){
  /* communication on AO and computation on A1 */
  update2(A1, A0); /* local update of A1 that depends on A0 (and A1) */
  MPI_Win_start(neighbors, MPI_MODE_NOCHECK, win0);
  for(i=0; i < neighbors; i++)</pre>
    MPI_Get(&tobuf0[i], 1, totype0[i], neighbor[i],
               fromdisp0[i], 1, fromtype0[i], win0);
  update1(A1); /* local update of A1 that is
                  concurrent with communication that updates AO */
  MPI_Win_post(neighbors, (MPI_MODE_NOCHECK | MPI_MODE_NOPUT), win1);
  MPI_Win_complete(win0);
  MPI_Win_wait(win0);
  /* communication on A1 and computation on A0 */
  update2(AO, A1); /* local update of AO that depends on A1 (and AO)*/
  MPI_Win_start(neighbors, MPI_MODE_NOCHECK, win1);
  for(i=0; i < neighbors; i++)</pre>
    MPI_Get(&tobuf1[i], 1, totype1[i], neighbor[i],
                fromdisp1[i], 1, fromtype1[i], win1);
  update1(A0); /* local update of A0 that depends on A0 only,
                 concurrent with communication that updates A1 */
  if (!converged(A0,A1))
    MPI_Win_post(neighbors, (MPI_MODE_NOCHECK | MPI_MODE_NOPUT), win0);
  MPI_Win_complete(win1);
  MPI_Win_wait(win1);
  }
```

A process posts the local window associated with win0 before it completes RMA accesses

4

5

6

11

12 13

14

15

16

17

18

19

20

21 22

23 24

25 26

27

28

29

30

31

33

34 35

36 37 38

39

41

42

43

44

45

46

47

to the remote windows associated with win1. When the wait(win1) call returns, then all neighbors of the calling process have posted the windows associated with win0. Conversely, when the wait(win0) call returns, then all neighbors of the calling process have posted the windows associated with win1. Therefore, the nocheck option can be used with the calls to MPI\_WIN\_START.

Put calls can be used, instead of get calls, if the area of array AO (resp. A1) used by the update(A1, AO) (resp. update(AO, A1)) call is disjoint from the area modified by the RMA communication. On some systems, a put call may be more efficient than a get call, as it requires information exchange only in one direction.

# 11.6 Error Handling

#### 11.6.1 Error Handlers

Errors occurring during calls to MPI\_WIN\_CREATE(...,comm,...) cause the error handler currently associated with comm to be invoked. All other RMA calls have an input win argument. When an error occurs during such a call, the error handler currently associated with win is invoked.

The default error handler associated with win is MPI\_ERRORS\_ARE\_FATAL. Users may change this default by explicitly associating a new error handler with win (see Section 8.3, page 276).

#### 11.6.2 Error Classes

The following error classes for one-sided communication are defined

invalid win argument MPI\_ERR\_WIN MPI\_ERR\_BASE invalid base argument MPI\_ERR\_SIZE invalid size argument invalid disp argument MPI\_ERR\_DISP MPI\_ERR\_LOCKTYPE invalid locktype argument MPI\_ERR\_ASSERT invalid assert argument MPI\_ERR\_RMA\_CONFLICT conflicting accesses to window MPI\_ERR\_RMA\_SYNC wrong synchronization of RMA calls

Table 11.1: Error classes in one-sided communication routines

# 11.7 Semantics and Correctness

The semantics of RMA operations is best understood by assuming that the system maintains a separate *public* copy of each window, in addition to the original location in process memory (the *private* window copy). There is only one instance of each variable in process memory, but a distinct *public* copy of the variable for each window that contains it. A load accesses the instance in process memory (this includes MPI sends). A store accesses and updates the instance in process memory (this includes MPI receives), but the update may affect other public copies of the same locations. A get on a window accesses the public copy of that window. A put or accumulate on a window accesses and updates the public copy of

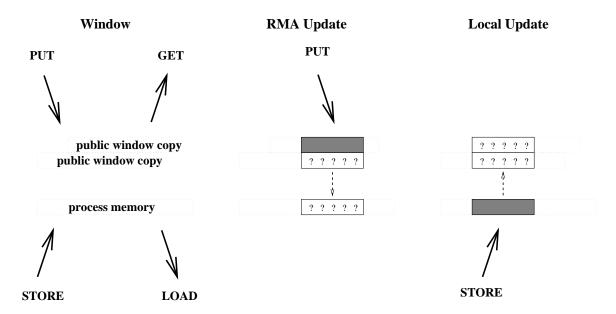


Figure 11.5: Schematic description of window

that window, but the update may affect the private copy of the same locations in process memory, and public copies of other overlapping windows. This is illustrated in Figure 11.5.

The following rules specify the latest time at which an operation must complete at the origin or the target. The update performed by a get call in the origin process memory is visible when the get operation is complete at the origin (or earlier); the update performed by a put or accumulate call in the public copy of the target window is visible when the put or accumulate has completed at the target (or earlier). The rules also specify the latest time at which an update of one window copy becomes visible in another overlapping copy.

- 1. An RMA operation is completed at the origin by the ensuing call to MPI\_WIN\_COMPLETE, MPI\_WIN\_FENCE or MPI\_WIN\_UNLOCK that synchronizes this access at the origin.
- 2. If an RMA operation is completed at the origin by a call to MPI\_WIN\_FENCE then the operation is completed at the target by the matching call to MPI\_WIN\_FENCE by the target process.
- 3. If an RMA operation is completed at the origin by a call to MPI\_WIN\_COMPLETE then the operation is completed at the target by the matching call to MPI\_WIN\_WAIT by the target process.
- 4. If an RMA operation is completed at the origin by a call to MPI\_WIN\_UNLOCK then the operation is completed at the target by that same call to MPI\_WIN\_UNLOCK.
- 5. An update of a location in a private window copy in process memory becomes visible in the public window copy at latest when an ensuing call to MPI\_WIN\_POST, MPI\_WIN\_FENCE, or MPI\_WIN\_UNLOCK is executed on that window by the window owner.

6. An update by a put or accumulate call to a public window copy becomes visible in the private copy in process memory at latest when an ensuing call to MPI\_WIN\_WAIT, MPI\_WIN\_FENCE, or MPI\_WIN\_LOCK is executed on that window by the window owner.

The MPI\_WIN\_FENCE or MPI\_WIN\_WAIT call that completes the transfer from public copy to private copy (6) is the same call that completes the put or accumulate operation in the window copy (2, 3). If a put or accumulate access was synchronized with a lock, then the update of the public window copy is complete as soon as the updating process executed MPI\_WIN\_UNLOCK. On the other hand, the update of private copy in the process memory may be delayed until the target process executes a synchronization call on that window (6). Thus, updates to process memory can always be delayed until the process executes a suitable synchronization call. Updates to a public window copy can also be delayed until the window owner executes a synchronization call, if fences or post-start-complete-wait synchronization is used. Only when lock synchronization is used does it becomes necessary to update the public window copy, even if the window owner does not execute any related synchronization call.

The rules above also define, by implication, when an update to a public window copy becomes visible in another overlapping public window copy. Consider, for example, two overlapping windows, win1 and win2. A call to MPI\_WIN\_FENCE(0, win1) by the window owner makes visible in the process memory previous updates to window win1 by remote processes. A subsequent call to MPI\_WIN\_FENCE(0, win2) makes these updates visible in the public copy of win2.

A correct program must obey the following rules.

- 1. A location in a window must not be accessed locally once an update to that location has started, until the update becomes visible in the private window copy in process memory.
- 2. A location in a window must not be accessed as a target of an RMA operation once an update to that location has started, until the update becomes visible in the public window copy. There is one exception to this rule, in the case where the same variable is updated by two concurrent accumulates that use the same operation, with the same predefined datatype, on the same window.
- 3. A put or accumulate must not access a target window once a local update or a put or accumulate update to another (overlapping) target window have started on a location in the target window, until the update becomes visible in the public copy of the window. Conversely, a local update in process memory to a location in a window must not start once a put or accumulate update to that target window has started, until the put or accumulate update becomes visible in process memory. In both cases, the restriction applies to operations even if they access disjoint locations in the window.

A program is erroneous if it violates these rules.

Rationale. The last constraint on correct RMA accesses may seem unduly restrictive, as it forbids concurrent accesses to nonoverlapping locations in a window. The reason for this constraint is that, on some architectures, explicit coherence restoring

 **Example 11.11** Rule 5:

operations may be needed at synchronization points. A different operation may be needed for locations that were locally updated by stores and for locations that were remotely updated by put or accumulate operations. Without this constraint, the MPI library will have to track precisely which locations in a window were updated by a put or accumulate call. The additional overhead of maintaining such information is considered prohibitive. (*End of rationale*.)

Advice to users. A user can write correct programs by following the following rules:

- fence: During each period between fence calls, each window is either updated by put or accumulate calls, or updated by local stores, but not both. Locations updated by put or accumulate calls should not be accessed during the same period (with the exception of concurrent updates to the same location by accumulate calls). Locations accessed by get calls should not be updated during the same period.
- post-start-complete-wait: A window should not be updated locally while being posted, if it is being updated by put or accumulate calls. Locations updated by put or accumulate calls should not be accessed while the window is posted (with the exception of concurrent updates to the same location by accumulate calls). Locations accessed by get calls should not be updated while the window is posted.

With the post-start synchronization, the target process can tell the origin process that its window is now ready for RMA access; with the complete-wait synchronization, the origin process can tell the target process that it has finished its RMA accesses to the window.

- **lock:** Updates to the window are protected by exclusive locks if they may conflict. Nonconflicting accesses (such as read-only accesses or accumulate accesses) are protected by shared locks, both for local accesses and for RMA accesses.
- changing window or synchronization mode: One can change synchronization mode, or change the window used to access a location that belongs to two overlapping windows, when the process memory and the window copy are guaranteed to have the same values. This is true after a local call to MPI\_WIN\_FENCE, if RMA accesses to the window are synchronized with fences; after a local call to MPI\_WIN\_WAIT, if the accesses are synchronized with post-start-complete-wait; after the call at the origin (local or remote) to MPI\_WIN\_UNLOCK if the accesses are synchronized with locks.

In addition, a process should not access the local buffer of a get operation until the operation is complete, and should not update the local buffer of a put or accumulate operation until that operation is complete.

The RMA synchronization operations define when updates are guaranteed to become visible in public and private windows. Updates may become visible earlier, but such behavior is implementation dependent. (*End of advice to users.*)

The semantics are illustrated by the following examples:

**Example 11.14** In the following sequence

```
Process A:
                             Process B:
                                                                                       2
                              window location X
                             MPI_Win_lock(EXCLUSIVE,B)
                              store X /* local update to private copy of B */
                             MPI_Win_unlock(B)
                              /* now visible in public window copy */
MPI_Barrier
                             MPI_Barrier
                                                                                       11
MPI_Win_lock(EXCLUSIVE,B)
MPI_Get(X) /* ok, read from public window */
                                                                                       12
MPI_Win_unlock(B)
                                                                                       13
                                                                                       14
Example 11.12 Rule 6:
                                                                                       15
                                                                                       16
Process A:
                             Process B:
                              window location X
                                                                                       18
                                                                                       19
MPI_Win_lock(EXCLUSIVE,B)
                                                                                       20
MPI_Put(X) /* update to public window */
                                                                                       21
MPI_Win_unlock(B)
                                                                                       22
                                                                                       23
MPI_Barrier
                             MPI_Barrier
                             MPI_Win_lock(EXCLUSIVE,B)
                                                                                       26
                              /* now visible in private copy of B */
                                                                                       27
                              load X
                                                                                       28
                             MPI_Win_unlock(B)
                                                                                       29
Note that the private copy of X has not necessarily been updated after the barrier, so
                                                                                       30
omitting the lock-unlock at process B may lead to the load returning an obsolete value.
                                                                                       31
Example 11.13 The rules do not guarantee that process A in the following sequence will
see the value of X as updated by the local store by B before the lock.
                                                                                       34
                                                                                       35
Process A:
                             Process B:
                                                                                       36
                              window location X
                                                                                       37
                                                                                       38
                              store X /* update to private copy of B */
                                                                                       39
                              MPI_Win_lock(SHARED,B)
MPI_Barrier
                             MPI_Barrier
                                                                                       42
MPI_Win_lock(SHARED,B)
                                                                                       43
MPI_Get(X) /* X may not be in public window copy */
                                                                                       44
MPI_Win_unlock(B)
                                                                                       45
                             MPI_Win_unlock(B)
                                                                                       46
                              /* update on X now visible in public window */
                                                                                       47
```

23

24

25

27

28

29

30

31 32

33 34

```
1
     Process A:
                                  Process B:
2
     window location X
3
     window location Y
4
5
     store Y
6
     MPI_Win_post(A,B) /* Y visible in public window */
7
     MPI_Win_start(A)
                                  MPI_Win_start(A)
8
9
     store X /* update to private window */
10
11
     MPI_Win_complete
                                  MPI_Win_complete
12
     MPI_Win_wait
13
     /* update on X may not yet visible in public window */
14
15
     MPI_Barrier
                                  MPI_Barrier
16
17
                                  MPI_Win_lock(EXCLUSIVE,A)
18
                                  MPI\_Get(X) /* may return an obsolete value */
19
                                  MPI_Get(Y)
20
                                  MPI_Win_unlock(A)
21
```

it is *not* guaranteed that process B reads the value of X as per the local update by process A, because neither MPI\_WIN\_WAIT nor MPI\_WIN\_COMPLETE calls by process A ensure visibility in the public window copy. To allow B to read the value of X stored by A the local store must be replaced by a local MPI\_PUT that updates the public window copy. Note that by this replacement X may become visible in the private copy in process memory of A only after the MPI\_WIN\_WAIT call in process A. The update on Y made before the MPI\_WIN\_POST call is visible in the public window after the MPI\_WIN\_POST call and therefore correctly gotten by process B. The MPI\_GET(Y) call could be moved to the epoch started by the MPI\_WIN\_START operation, and process B would still get the value stored by A.

Example 11.15 Finally, in the following sequence

```
Process A:
                                  Process B:
35
                                  window location X
36
37
     MPI_Win_lock(EXCLUSIVE,B)
38
     MPI_Put(X) /* update to public window */
39
     MPI_Win_unlock(B)
40
41
     MPI_Barrier
                                  MPI_Barrier
42
43
                                  MPI_Win_post(B)
44
                                  MPI_Win_start(B)
45
46
                                  load X /* access to private window */
47
                                          /* may return an obsolete value */
```

MPI\_Win\_complete
MPI\_Win\_wait

rules (5,6) do *not* guarantee that the private copy of X at B has been updated before the load takes place. To ensure that the value put by process A is read, the local load must be replaced with a local MPI\_GET operation, or must be placed after the call to MPI\_WIN\_WAIT.

### 11.7.1 Atomicity

The outcome of concurrent accumulates to the same location, with the same operation and predefined datatype, is as if the accumulates where done at that location in some serial order. On the other hand, if two locations are both updated by two accumulate calls, then the updates may occur in reverse order at the two locations. Thus, there is no guarantee that the entire call to MPI\_ACCUMULATE is executed atomically. The effect of this lack of atomicity is limited: The previous correctness conditions imply that a location updated by a call to MPI\_ACCUMULATE, cannot be accessed by load or an RMA call other than accumulate, until the MPI\_ACCUMULATE call has completed (at the target). Different interleavings can lead to different results only to the extent that computer arithmetics are not truly associative or commutative.

### 11.7.2 Progress

One-sided communication has the same progress requirements as point-to-point communication: once a communication is enabled, then it is guaranteed to complete. RMA calls must have local semantics, except when required for synchronization with other RMA calls.

There is some fuzziness in the definition of the time when a RMA communication becomes enabled. This fuzziness provides to the implementor more flexibility than with point-to-point communication. Access to a target window becomes enabled once the corresponding synchronization (such as MPI\_WIN\_FENCE or MPI\_WIN\_POST) has executed. On the origin process, an RMA communication may become enabled as soon as the corresponding put, get or accumulate call has executed, or as late as when the ensuing synchronization call is issued. Once the communication is enabled both at the origin and at the target, the communication must complete.

Consider the code fragment in Example 11.4, on page 353. Some of the calls may block if the target window is not posted. However, if the target window is posted, then the code fragment must complete. The data transfer may start as soon as the put call occur, but may be delayed until the ensuing complete call occurs.

Consider the code fragment in Example 11.5, on page 358. Some of the calls may block if another process holds a conflicting lock. However, if no conflicting lock is held, then the code fragment must complete.

Consider the code illustrated in Figure 11.6. Each process updates the window of the other process using a put operation, then accesses its own window. The post calls are nonblocking, and should complete. Once the post calls occur, RMA access to the windows is enabled, so that each process should complete the sequence of calls start-put-complete. Once these are done, the wait calls should complete at both processes. Thus, this communication should not deadlock, irrespective of the amount of data transferred.

post(1) post(0)
start(1) start(0)
put(1) put(0)
complete complete
wait wait
load load

Figure 11.6: Symmetric communication

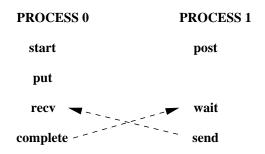


Figure 11.7: Deadlock situation

Assume, in the last example, that the order of the post and start calls is reversed, at each process. Then, the code may deadlock, as each process may block on the start call, waiting for the matching post to occur. Similarly, the program will deadlock, if the order of the complete and wait calls is reversed, at each process.

The following two examples illustrate the fact that the synchronization between complete and wait is not symmetric: the wait call blocks until the complete executes, but not vice-versa. Consider the code illustrated in Figure 11.7. This code will deadlock: the wait of process 1 blocks until process 0 calls complete, and the receive of process 0 blocks until process 1 calls send. Consider, on the other hand, the code illustrated in Figure 11.8. This code will not deadlock. Once process 1 calls post, then the sequence start, put, complete on process 0 can proceed to completion. Process 0 will reach the send call, allowing the

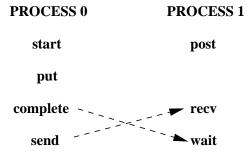


Figure 11.8: No deadlock

9

10

11

12

13

14

15

16

17

18

19

20

21

22 23

24

25 26

27

28

29 30

31

34

42 43 44

45 46

47

receive call of process 1 to complete.

Rationale. MPI implementations must guarantee that a process makes progress on all enabled communications it participates in, while blocked on an MPI call. This is true for send-receive communication and applies to RMA communication as well. Thus, in the example in Figure 11.8, the put and complete calls of process 0 should complete while process 1 is blocked on the receive call. This may require the involvement of process 1, e.g., to transfer the data put, while it is blocked on the receive call.

A similar issue is whether such progress must occur while a process is busy computing, or blocked in a non-MPI call. Suppose that in the last example the send-receive pair is replaced by a write-to-socket/read-from-socket pair. Then MPI does not specify whether deadlock is avoided. Suppose that the blocking receive of process 1 is replaced by a very long compute loop. Then, according to one interpretation of the MPI standard, process 0 must return from the complete call after a bounded delay, even if process 1 does not reach any MPI call in this period of time. According to another interpretation, the complete call may block until process 1 reaches the wait call, or reaches another MPI call. The qualitative behavior is the same, under both interpretations, unless a process is caught in an infinite compute loop, in which case the difference may not matter. However, the quantitative expectations are different. Different MPI implementations reflect these different interpretations. While this ambiguity is unfortunate, it does not seem to affect many real codes. The MPI forum decided not to decide which interpretation of the standard is the correct one, since the issue is very contentious, and a decision would have much impact on implementors but less impact on users. (End of rationale.)

# 11.7.3 Registers and Compiler Optimizations

Advice to users. All the material in this section is an advice to users. (End of advice to users.)

A coherence problem exists between variables kept in registers and the memory value of these variables. An RMA call may access a variable in memory (or cache), while the up-to-date value of this variable is in register. A get will not return the latest variable value, and a put may be overwritten when the register is stored back in memory.

The problem is illustrated by the following code:

Source of Process 1	Source of Process 2	Executed in Process 2
bbbb = 777	buff = 999	reg_A:=999
call MPI_WIN_FENCE	call MPI_WIN_FENCE	
call MPI_PUT(bbbb		stop appl.thread
into buff of process 2)		buff:=777 in PUT handler
		continue appl.thread
call MPI_WIN_FENCE	call MPI_WIN_FENCE	
	ccc = buff	ccc:=reg_A

In this example, variable buff is allocated in the register reg\_A and therefore ccc will have the old value of buff and not the new value 777.

This problem, which also afflicts in some cases send/receive communication, is discussed more at length in Section 16.2.2.

MPI implementations will avoid this problem for standard conforming C programs. Many Fortran compilers will avoid this problem, without disabling compiler optimizations. However, in order to avoid register coherence problems in a completely portable manner, users should restrict their use of RMA windows to variables stored in COMMON blocks, or to variables that were declared VOLATILE (while VOLATILE is not a standard Fortran declaration, it is supported by many Fortran compilers). Details and an additional solution are discussed in Section 16.2.2, "A Problem with Register Optimization," on page 485. See also, "Problems Due to Data Copying and Sequence Association," on page 482, for additional Fortran problems.

# Chapter 12

# External Interfaces

#### 12.1 Introduction

This chapter begins with calls used to create **generalized requests**, which allow users to create new nonblocking operations with an interface similar to what is present in MPI. This can be used to layer new functionality on top of MPI. Next, Section 12.3 deals with setting the information found in **status**. This is needed for generalized requests.

The chapter continues, in Section 12.4, with a discussion of how threads are to be handled in MPI. Although thread compliance is not required, the standard specifies how threads are to work if they are provided.

# 12.2 Generalized Requests

The goal of generalized requests is to allow users to define new nonblocking operations. Such an outstanding nonblocking operation is represented by a (generalized) request. A fundamental property of nonblocking operations is that progress toward the completion of this operation occurs asynchronously, i.e., concurrently with normal program execution. Typically, this requires execution of code concurrently with the execution of the user code, e.g., in a separate thread or in a signal handler. Operating systems provide a variety of mechanisms in support of concurrent execution. MPI does not attempt to standardize or replace these mechanisms: it is assumed programmers who wish to define new asynchronous operations will use the mechanisms provided by the underlying operating system. Thus, the calls in this section only provide a means for defining the effect of MPI calls such as MPI\_WAIT or MPI\_CANCEL when they apply to generalized requests, and for signaling to MPI the completion of a generalized operation.

Rationale. It is tempting to also define an MPI standard mechanism for achieving concurrent execution of user-defined nonblocking operations. However, it is very difficult to define such a mechanism without consideration of the specific mechanisms used in the operating system. The Forum feels that concurrency mechanisms are a proper part of the underlying operating system and should not be standardized by MPI; the MPI standard should only deal with the interaction of such mechanisms with MPI. (End of rationale.)

For a regular request, the operation associated with the request is performed by the MPI implementation, and the operation completes without intervention by the application.

For a generalized request, the operation associated with the request is performed by the application; therefore, the application must notify MPI when the operation completes. This is done by making a call to MPI\_GREQUEST\_COMPLETE. MPI maintains the "completion" status of generalized requests. Any other request state has to be maintained by the user.

A new generalized request is started with

5 6 7

35 36

37

38

39

40 41

42

43

44 45

46

47

48

1

2

3

4

#### MPI\_GREQUEST\_START(query\_fn, free\_fn, cancel\_fn, extra\_state, request)

```
8
9
       IN
                 query_fn
                                             callback function invoked when request status is queried
10
                                             (function)
11
                 free_fn
       IN
                                             callback function invoked when request is freed (func-
12
                                             tion)
13
       IN
                 cancel_fn
                                             callback function invoked when request is cancelled
14
                                             (function)
15
16
       IN
                 extra_state
                                             extra state
17
       OUT
                                             generalized request (handle)
                 request
18
19
     int MPI_Grequest_start(MPI_Grequest_query_function *query_fn,
20
                    MPI_Grequest_free_function *free_fn,
21
                    MPI_Grequest_cancel_function *cancel_fn, void *extra_state,
22
                    MPI_Request *request)
23
24
     MPI_GREQUEST_START(QUERY_FN, FREE_FN, CANCEL_FN, EXTRA_STATE, REQUEST,
25
                     IERROR)
26
          INTEGER REQUEST, IERROR
27
          EXTERNAL QUERY_FN, FREE_FN, CANCEL_FN
28
          INTEGER (KIND=MPI_ADDRESS_KIND) EXTRA_STATE
29
     {static MPI::Grequest
30
                    MPI::Grequest::Start(const MPI::Grequest::Query_function*
31
                    query_fn, const MPI::Grequest::Free_function* free_fn,
32
                     const MPI::Grequest::Cancel_function* cancel_fn,
33
                     void *extra_state) (binding deprecated, see Section 15.2) }
34
```

Advice to users. Note that a generalized request belongs, in C++, to the class MPI::Grequest, which is a derived class of MPI::Request. It is of the same type as regular requests, in C and Fortran. (End of advice to users.)

The call starts a generalized request and returns a handle to it in request.

The syntax and meaning of the callback functions are listed below. All callback functions are passed the extra\_state argument that was associated with the request by the starting call MPI\_GREQUEST\_START. This can be used to maintain user-defined state for the request.

In C, the query function is

```
typedef int MPI_Grequest_query_function(void *extra_state,
             MPI_Status *status);
```

query\_fn function computes the status that should be returned for the generalized request. The status also includes information about successful/unsuccessful cancellation of the request (result to be returned by MPI\_TEST\_CANCELLED).

query\_fn callback is invoked by the MPI\_{WAIT|TEST}\_{ANY|SOME|ALL} call that completed the generalized request associated with this callback. The callback function is also invoked by calls to MPI\_REQUEST\_GET\_STATUS, if the request is complete when the call occurs. In both cases, the callback is passed a reference to the corresponding status variable passed by the user to the MPI call; the status set by the callback function is returned by the MPI call. If the user provided MPI\_STATUS\_IGNORE or MPI\_STATUSES\_IGNORE to the MPI function that causes query\_fn to be called, then MPI will pass a valid status object to query\_fn, and this status will be ignored upon return of the callback function. Note that query\_fn is invoked only after MPI\_GREQUEST\_COMPLETE is called on the request; it may be invoked several times for the same generalized request, e.g., if the user calls MPI\_REQUEST\_GET\_STATUS several times for this request. Note also that a call to MPI\_{WAIT|TEST}\_SOME|ALL} may cause multiple invocations of query\_fn

callback functions, one for each generalized request that is completed by the MPI call. The

In C, the free function is

order of these invocations is not specified by MPI.

free\_fn function is invoked to clean up user-allocated resources when the generalized request is freed.

free\_fn callback is invoked by the MPI\_{WAIT|TEST}{ANY|SOME|ALL} call that completed the generalized request associated with this callback. free\_fn is invoked after the call to query\_fn for the same request. However, if the MPI call completed multiple generalized requests, the order in which free\_fn callback functions are invoked is not specified by MPI.

free\_fn callback is also invoked for generalized requests that are freed by a call to MPI\_REQUEST\_FREE (no call to WAIT\_{WAIT|TEST}\_{ANY|SOME|ALL}) will occur for such a request). In this case, the callback function will be called either in the MPI call MPI\_REQUEST\_FREE(request), or in the MPI call MPI\_GREQUEST\_COMPLETE(request),

whichever happens last, i.e., in this case the actual freeing code is executed as soon as both calls MPI\_REQUEST\_FREE and MPI\_GREQUEST\_COMPLETE have occurred. The request is not deallocated until after free\_fn completes. Note that free\_fn will be invoked only once per request by a correct program.

Advice to users. Calling MPI\_REQUEST\_FREE(request) will cause the request handle to be set to MPI\_REQUEST\_NULL. This handle to the generalized request is no longer valid. However, user copies of this handle are valid until after free\_fn completes since MPI does not deallocate the object until then. Since free\_fn is not called until after MPI\_GREQUEST\_COMPLETE, the user copy of the handle can be used to make this call. Users should note that MPI will deallocate the object after free\_fn executes. At this point, user copies of the request handle no longer point to a valid request. MPI will not set user copies to MPI\_REQUEST\_NULL in this case, so it is up to the user to avoid accessing this stale handle. This is a special case where MPI defers deallocating the object until a later time that is known by the user. (End of advice to users.)

cancel\_fn function is invoked to start the cancelation of a generalized request. It is called by MPI\_CANCEL(request). MPI passes to the callback function complete=true if MPI\_GREQUEST\_COMPLETE was already called on the request, and complete=false otherwise.

All callback functions return an error code. The code is passed back and dealt with as appropriate for the error code by the MPI function that invoked the callback function. For example, if error codes are returned then the error code returned by the callback function will be returned by the MPI function that invoked the callback function. In the case of an MPI\_{WAIT|TEST}{ANY} call that invokes both query\_fn and free\_fn, the MPI call will return the error code returned by the last callback, namely free\_fn. If one or more of the requests in a call to MPI\_{WAIT|TEST}{SOME|ALL} failed, then the MPI call will return MPI\_ERR\_IN\_STATUS. In such a case, if the MPI call was passed an array of statuses, then MPI will return in each of the statuses that correspond to a completed generalized request the error code returned by the corresponding invocation of its free\_fn callback function. However, if the MPI function was passed MPI\_STATUSES\_IGNORE, then the individual error codes returned by each callback functions will be lost.

Advice to users. query\_fn must **not** set the error field of status since query\_fn may be called by MPI\_WAIT or MPI\_TEST, in which case the error field of status should

not change. The MPI library knows the "context" in which query\_fn is invoked and can decide correctly when to put in the error field of status the returned error code. (*End of advice to users*.)

```
MPI_GREQUEST_COMPLETE(request)
INOUT request generalized request (handle)

int MPI_Grequest_complete(MPI_Request request)

MPI_GREQUEST_COMPLETE(REQUEST, IERROR)
    INTEGER REQUEST, IERROR

{void MPI::Grequest::Complete() (binding deprecated, see Section 15.2) }
```

The call informs MPI that the operations represented by the generalized request request are complete (see definitions in Section 2.4). A call to MPI\_WAIT(request, status) will return and a call to MPI\_TEST(request, flag, status) will return flag=true only after a call to MPI\_GREQUEST\_COMPLETE has declared that these operations are complete.

MPI imposes no restrictions on the code executed by the callback functions. However, new nonblocking operations should be defined so that the general semantic rules about MPI calls such as MPI\_TEST, MPI\_REQUEST\_FREE, or MPI\_CANCEL still hold. For example, all these calls are supposed to be local and nonblocking. Therefore, the callback functions query\_fn, free\_fn, or cancel\_fn should invoke blocking MPI communication calls only if the context is such that these calls are guaranteed to return in finite time. Once MPI\_CANCEL is invoked, the cancelled operation should complete in finite time, irrespective of the state of other processes (the operation has acquired "local" semantics). It should either succeed, or fail without side-effects. The user should guarantee these same properties for newly defined operations.

Advice to implementors. A call to MPI\_GREQUEST\_COMPLETE may unblock a blocked user process/thread. The MPI library should ensure that the blocked user computation will resume. (*End of advice to implementors.*)

#### 12.2.1 Examples

**Example 12.1** This example shows the code for a user-defined reduce operation on an int using a binary tree: each non-root node receives two messages, sums them, and sends them up. We assume that no status is returned and that the operation cannot be cancelled.

```
typedef struct {
   MPI_Comm comm;
   int tag;
   int root;
   int valin;
   int *valout;
   MPI_Request request;
} ARGS;
```

```
1
2
     int myreduce(MPI_Comm comm, int tag, int root,
3
                    int valin, int *valout, MPI_Request *request)
4
     {
5
        ARGS *args;
6
        pthread_t thread;
        /* start request */
        MPI_Grequest_start(query_fn, free_fn, cancel_fn, NULL, request);
10
11
        args = (ARGS*)malloc(sizeof(ARGS));
12
        args->comm = comm;
13
        args->tag = tag;
14
        args->root = root;
15
        args->valin = valin;
        args->valout = valout;
        args->request = *request;
18
19
        /* spawn thread to handle request */
20
        /* The availability of the pthread_create call is system dependent */
21
        pthread_create(&thread, NULL, reduce_thread, args);
22
23
        return MPI_SUCCESS;
^{24}
     }
26
     /* thread code */
27
     void* reduce_thread(void *ptr)
28
29
        int lchild, rchild, parent, lval, rval, val;
30
        MPI_Request req[2];
31
        ARGS *args;
33
        args = (ARGS*)ptr;
34
35
        /* compute left, right child and parent in tree; set
           to MPI_PROC_NULL if does not exist */
37
        /* code not shown */
        . . .
        MPI_Irecv(&lval, 1, MPI_INT, lchild, args->tag, args->comm, &req[0]);
41
        MPI_Irecv(&rval, 1, MPI_INT, rchild, args->tag, args->comm, &req[1]);
42
        MPI_Waitall(2, req, MPI_STATUSES_IGNORE);
43
        val = lval + args->valin + rval;
44
        MPI_Send( &val, 1, MPI_INT, parent, args->tag, args->comm );
45
        if (parent == MPI_PROC_NULL) *(args->valout) = val;
        MPI_Grequest_complete((args->request));
47
        free(ptr);
        return(NULL);
```

12 13

14

15 16

18

19

20 21

22

23

26

27

28 29

30

33

34

35

36 37

42

43

44

45

46

47

```
}
int query_fn(void *extra_state, MPI_Status *status)
   /* always send just one int */
  MPI_Status_set_elements(status, MPI_INT, 1);
   /* can never cancel so always true */
  MPI_Status_set_cancelled(status, 0);
   /* choose not to return a value for this */
   status->MPI_SOURCE = MPI_UNDEFINED;
   /* tag has no meaning for this generalized request */
   status->MPI_TAG = MPI_UNDEFINED;
   /* this generalized request never fails */
  return MPI_SUCCESS;
}
int free_fn(void *extra_state)
   /* this generalized request does not need to do any freeing */
   /* as a result it never fails here */
  return MPI_SUCCESS;
}
int cancel_fn(void *extra_state, int complete)
{
   /* This generalized request does not support cancelling.
      Abort if not already done. If done then treat as if cancel failed.*/
   if (!complete) {
     fprintf(stderr,
             "Cannot cancel generalized request - aborting program\n");
    MPI_Abort(MPI_COMM_WORLD, 99);
  return MPI_SUCCESS;
}
```

# 12.3 Associating Information with Status

MPI supports several different types of requests besides those for point-to-point operations. These range from MPI calls for I/O to generalized requests. It is desirable to allow these calls use the same request mechanism. This allows one to wait or test on different types of requests. However, MPI\_{TEST|WAIT}\_{ANY|SOME|ALL} returns a status with information about the request. With the generalization of requests, one needs to define what information will be returned in the status object.

Each MPI call fills in the appropriate fields in the status object. Any unused fields will have undefined values. A call to  $MPI_{TEST|WAIT}_{ANY|SOME|ALL}$  can modify any of

the fields in the status object. Specifically, it can modify fields that are undefined. The fields with meaningful value for a given request are defined in the sections with the new request.

Generalized requests raise additional considerations. Here, the user provides the functions to deal with the request. Unlike other MPI calls, the user needs to provide the information to be returned in status. The status argument is provided directly to the callback function where the status needs to be set. Users can directly set the values in 3 of the 5 status values. The count and cancel fields are opaque. To overcome this, these calls are provided:

# MPI\_STATUS\_SET\_ELEMENTS(status, datatype, count)

```
INOUT status status with which to associate count (Status)

IN datatype datatype associated with count (handle)

IN count number of elements to associate with status (integer)
```

```
MPI_STATUS_SET_ELEMENTS(STATUS, DATATYPE, COUNT, IERROR)
INTEGER STATUS(MPI_STATUS_SIZE), DATATYPE, COUNT, IERROR
```

This call modifies the opaque part of status so that a call to MPI\_GET\_ELEMENTS will return count. MPI\_GET\_COUNT will return a compatible value.

Rationale. The number of elements is set instead of the count because the former can deal with a nonintegral number of datatypes. (End of rationale.)

A subsequent call to MPI\_GET\_COUNT(status, datatype, count) or to MPI\_GET\_ELEMENTS(status, datatype, count) must use a datatype argument that has the same type signature as the datatype argument that was used in the call to MPI\_STATUS\_SET\_ELEMENTS.

Rationale. This is similar to the restriction that holds when count is set by a receive operation: in that case, the calls to MPI\_GET\_COUNT and MPI\_GET\_ELEMENTS must use a datatype with the same signature as the datatype used in the receive call. (End of rationale.)

#### MPI\_STATUS\_SET\_CANCELLED(status, flag)

```
INOUT status status with which to associate cancel flag (Status)

IN flag if true indicates request was cancelled (logical)
```

```
int MPI_Status_set_cancelled(MPI_Status *status, int flag)
```

```
MPI_STATUS_SET_CANCELLED(STATUS, FLAG, IERROR)
INTEGER STATUS(MPI_STATUS_SIZE), IERROR
LOGICAL FLAG
```

```
{void MPI::Status::Set_cancelled(bool flag) (binding deprecated, see Section 15.2)
}
```

If flag is set to true then a subsequent call to MPI\_TEST\_CANCELLED(status, flag) will also return flag = true, otherwise it will return false.

Advice to users. Users are advised not to reuse the status fields for values other than those for which they were intended. Doing so may lead to unexpected results when using the status object. For example, calling MPI\_GET\_ELEMENTS may cause an error if the value is out of range or it may be impossible to detect such an error. The extra\_state argument provided with a generalized request can be used to return information that does not logically belong in status. Furthermore, modifying the values in a status set internally by MPI, e.g., MPI\_RECV, may lead to unpredictable results and is strongly discouraged. (End of advice to users.)

#### 12.4 MPI and Threads

This section specifies the interaction between MPI calls and threads. The section lists minimal requirements for **thread compliant** MPI implementations and defines functions that can be used for initializing the thread environment. MPI may be implemented in environments where threads are not supported or perform poorly. Therefore, it is not required that all MPI implementations fulfill all the requirements specified in this section.

This section generally assumes a thread package similar to POSIX threads [29], but the syntax and semantics of thread calls are not specified here — these are beyond the scope of this document.

#### 12.4.1 General

In a thread-compliant implementation, an MPI process is a process that may be multithreaded. Each thread can issue MPI calls; however, threads are not separately addressable: a rank in a send or receive call identifies a process, not a thread. A message sent to a process can be received by any thread in this process.

Rationale. This model corresponds to the POSIX model of interprocess communication: the fact that a process is multi-threaded, rather than single-threaded, does not affect the external interface of this process. MPI implementations where MPI 'processes' are POSIX threads inside a single POSIX process are not thread-compliant by this definition (indeed, their "processes" are single-threaded). (End of rationale.)

Advice to users. It is the user's responsibility to prevent races when threads within the same application post conflicting communication calls. The user can make sure that two threads in the same process will not issue conflicting communication calls by using distinct communicators at each thread. (End of advice to users.)

The two main requirements for a thread-compliant implementation are listed below.

- 1. All MPI calls are *thread-safe*, i.e., two concurrently running threads may make MPI calls and the outcome will be as if the calls executed in some order, even if their execution is interleaved.
- 2. Blocking MPI calls will block the calling thread only, allowing another thread to execute, if available. The calling thread will be blocked until the event on which it is waiting occurs. Once the blocked communication is enabled and can proceed, then the call will complete and the thread will be marked runnable, within a finite time. A blocked thread will not prevent progress of other runnable threads on the same process, and will not prevent them from executing MPI calls.

Example 12.2 Process 0 consists of two threads. The first thread executes a blocking send call MPI\_Send(buff1, count, type, 0, 0, comm), whereas the second thread executes a blocking receive call MPI\_Recv(buff2, count, type, 0, 0, comm, &status), i.e., the first thread sends a message that is received by the second thread. This communication should always succeed. According to the first requirement, the execution will correspond to some interleaving of the two calls. According to the second requirement, a call can only block the calling thread and cannot prevent progress of the other thread. If the send call went ahead of the receive call, then the sending thread may block, but this will not prevent the receiving thread from executing. Thus, the receive call will occur. Once both calls occur, the communication is enabled and both calls will complete. On the other hand, a single-threaded process that posts a send, followed by a matching receive, may deadlock. The progress requirement for multithreaded implementations is stronger, as a blocked call cannot prevent progress in other threads.

Advice to implementors. MPI calls can be made thread-safe by executing only one at a time, e.g., by protecting MPI code with one process-global lock. However, blocked operations cannot hold the lock, as this would prevent progress of other threads in the process. The lock is held only for the duration of an atomic, locally-completing suboperation such as posting a send or completing a send, and is released in between. Finer locks can provide more concurrency, at the expense of higher locking overheads. Concurrency can also be achieved by having some of the MPI protocol executed by separate server threads. (End of advice to implementors.)

#### 12.4.2 Clarifications

Initialization and Completion The call to MPI\_FINALIZE should occur on the same thread that initialized MPI. We call this thread the  $\mathbf{main}$  thread. The call should occur only after all the process threads have completed their MPI calls, and have no pending communications or I/O operations.

Rationale. This constraint simplifies implementation. (End of rationale.)

Multiple threads completing the same request. A program where two threads block, waiting on the same request, is erroneous. Similarly, the same request cannot appear in the array of requests of two concurrent MPI\_{WAIT|TEST}\_{ANY|SOME|ALL} calls. In MPI, a request can only be completed once. Any combination of wait or test which violates this rule is erroneous.

Rationale. This is consistent with the view that a multithreaded execution corresponds to an interleaving of the MPI calls. In a single threaded implementation, once a wait is posted on a request the request handle will be nullified before it is possible to post a second wait on the same handle. With threads, an MPI\_WAIT{ANY|SOME|ALL} may be blocked without having nullified its request(s) so it becomes the user's responsibility to avoid using the same request in an MPI\_WAIT on another thread. This constraint also simplifies implementation, as only one thread will be blocked on any communication or I/O event. (End of rationale.)

Probe A receive call that uses source and tag values returned by a preceding call to MPI\_PROBE or MPI\_IPROBE will receive the message matched by the probe call only if there was no other matching receive after the probe and before that receive. In a multi-threaded environment, it is up to the user to enforce this condition using suitable mutual exclusion logic. This can be enforced by making sure that each communicator is used by only one thread on each process.

Collective calls Matching of collective calls on a communicator, window, or file handle is done according to the order in which the calls are issued at each process. If concurrent threads issue such calls on the same communicator, window or file handle, it is up to the user to make sure the calls are correctly ordered, using interthread synchronization.

Advice to users. With three concurrent threads in each MPI process of a communicator comm, it is allowed that thread A in each MPI process calls a collective operation on comm, thread B calls a file operation on an existing filehandle that was formerly opened on comm, and thread C invokes one-sided operations on an existing window handle that was also formerly created on comm. (End of advice to users.)

Rationale. As already specified in MPI\_FILE\_OPEN and MPI\_WIN\_CREATE, a file handle and a window handle inherit only the group of processes of the underlying communicator, but not the communicator itself. Accesses to communicators, window handles and file handles cannot affect one another. (*End of rationale*.)

Advice to implementors. Advice to implementors. If the implementation of file or window operations internally uses MPI communication then a duplicated communicator may be cached on the file or window object. (End of advice to implementors.)

Exception handlers An exception handler does not necessarily execute in the context of the thread that made the exception-raising MPI call; the exception handler may be executed by a thread that is distinct from the thread that will return the error code.

Rationale. The MPI implementation may be multithreaded, so that part of the communication protocol may execute on a thread that is distinct from the thread that made the MPI call. The design allows the exception handler to be executed on the thread where the exception occurred. (End of rationale.)

Interaction with signals and cancellations The outcome is undefined if a thread that executes an MPI call is cancelled (by another thread), or if a thread catches a signal while executing an MPI call. However, a thread of an MPI process may terminate, and may catch signals or be cancelled by another thread when not executing MPI calls.

Rationale. Few C library functions are signal safe, and many have cancellation points — points where the thread executing them may be cancelled. The above restriction simplifies implementation (no need for the MPI library to be "async-cancel-safe" or "async-signal-safe." (End of rationale.)

Advice to users. Users can catch signals in separate, non-MPI threads (e.g., by masking signals on MPI calling threads, and unmasking them in one or more non-MPI threads). A good programming practice is to have a distinct thread blocked in a call to signal to each user expected signal that may occur. Users must not catch signals used by the MPI implementation; as each MPI implementation is required to document the signals used internally, users can avoid these signals. (End of advice to users.)

Advice to implementors. The MPI library should not invoke library calls that are not thread safe, if multiple threads execute. (End of advice to implementors.)

#### 12.4.3 Initialization

The following function may be used to initialize MPI, and initialize the MPI thread environment, instead of MPI\_INIT.

## MPI\_INIT\_THREAD(required, provided)

```
IN required desired level of thread support (integer)OUT provided provided level of thread support (integer)
```

```
MPI_INIT_THREAD(REQUIRED, PROVIDED, IERROR)
INTEGER REQUIRED, PROVIDED, IERROR
```

```
{int MPI::Init_thread(int& argc, char**& argv, int required) (binding deprecated, see\ Section\ 15.2) }
```

```
{int MPI::Init_thread(int required) (binding deprecated, see Section 15.2)}
```

Advice to users. In C and C++, the passing of argc and argv is optional. In C, this is accomplished by passing the appropriate null pointer. In C++, this is accomplished with two separate bindings to cover these two cases. This is as with MPI\_INIT as discussed in Section 8.7. (End of advice to users.)

This call initializes MPI in the same way that a call to MPI\_INIT would. In addition, it initializes the thread environment. The argument required is used to specify the desired level of thread support. The possible values are listed in increasing order of thread support.

MPI\_THREAD\_SINGLE Only one thread will execute.

MPI\_THREAD\_FUNNELED The process may be multi-threaded, but the application must ensure that only the main thread makes MPI calls (for the definition of main thread, see MPI\_IS\_THREAD\_MAIN on page 386).

MPI\_THREAD\_SERIALIZED The process may be multi-threaded, and multiple threads may make MPI calls, but only one at a time: MPI calls are not made concurrently from two distinct threads (all MPI calls are "serialized").

MPI\_THREAD\_MULTIPLE Multiple threads may call MPI, with no restrictions.

These values are monotonic; i.e.,  $MPI\_THREAD\_SINGLE < MPI\_THREAD\_FUNNELED < MPI\_THREAD\_SERIALIZED < MPI\_THREAD\_MULTIPLE.$ 

Different processes in MPI\_COMM\_WORLD may require different levels of thread support.

The call returns in **provided** information about the actual level of thread support that will be provided by MPI. It can be one of the four values listed above.

The level(s) of thread support that can be provided by MPI\_INIT\_THREAD will depend on the implementation, and may depend on information provided by the user before the program started to execute (e.g., with arguments to mpiexec). If possible, the call will return provided = required. Failing this, the call will return the least supported level such that provided > required (thus providing a stronger level of support than required by the user). Finally, if the user requirement cannot be satisfied, then the call will return in provided the highest supported level.

A thread compliant MPI implementation will be able to return provided

- = MPI\_THREAD\_MULTIPLE. Such an implementation may always return provided
- = MPI\_THREAD\_MULTIPLE, irrespective of the value of required. At the other extreme, an MPI library that is not thread compliant may always return provided = MPI\_THREAD\_SINGLE, irrespective of the value of required.

A call to MPI\_INIT has the same effect as a call to MPI\_INIT\_THREAD with a required = MPI\_THREAD\_SINGLE.

Vendors may provide (implementation dependent) means to specify the level(s) of thread support available when the MPI program is started, e.g., with arguments to mpiexec. This will affect the outcome of calls to MPI\_INIT and MPI\_INIT\_THREAD. Suppose, for example, that an MPI program has been started so that only MPI\_THREAD\_MULTIPLE is available. Then MPI\_INIT\_THREAD will return provided = MPI\_THREAD\_MULTIPLE, irrespective of the value of required; a call to MPI\_INIT will also initialize the MPI thread support level to MPI\_THREAD\_MULTIPLE. Suppose, on the other hand, that an MPI program has been started so that all four levels of thread support are available. Then, a call to MPI\_INIT\_THREAD will return provided = required; on the other hand, a call to MPI\_INIT will initialize the MPI thread support level to MPI\_THREAD\_SINGLE.

Rationale. Various optimizations are possible when MPI code is executed single-threaded, or is executed on multiple threads, but not concurrently: mutual exclusion code may be omitted. Furthermore, if only one thread executes, then the MPI library can use library functions that are not thread safe, without risking conflicts with user threads. Also, the model of one communication thread, multiple computation threads fits many applications well, e.g., if the process code is a sequential Fortran/C/C++ program with MPI calls that has been parallelized by a compiler for execution on an SMP node, in a cluster of SMPs, then the process computation is multi-threaded, but MPI calls will likely execute on a single thread.

The design accommodates a static specification of the thread support level, for environments that require static binding of libraries, and for compatibility for current multi-threaded MPI codes. (*End of rationale.*)

 Advice to implementors. If provided is not MPI\_THREAD\_SINGLE then the MPI library should not invoke C/C++/Fortran library calls that are not thread safe, e.g., in an environment where malloc is not thread safe, then malloc should not be used by the MPI library.

Some implementors may want to use different MPI libraries for different levels of thread support. They can do so using dynamic linking and selecting which library will be linked when MPI\_INIT\_THREAD is invoked. If this is not possible, then optimizations for lower levels of thread support will occur only when the level of thread support required is specified at link time. (*End of advice to implementors.*)

The following function can be used to query the current level of thread support.

```
MPI_QUERY_THREAD(provided)
OUT provided provided level of thread support (integer)
int MPI_Query_thread(int *provided)
MPI_QUERY_THREAD(PROVIDED, IERROR)
    INTEGER PROVIDED, IERROR
{int MPI::Query_thread() (binding deprecated, see Section 15.2) }
```

The call returns in provided the current level of thread support. This will be the value returned in provided by MPI\_INIT\_THREAD, if MPI was initialized by a call to MPI\_INIT\_THREAD().

```
MPI_IS_THREAD_MAIN(flag)

OUT flag true if calling thread is main thread, false otherwise (logical)
```

```
int MPI_Is_thread_main(int *flag)

MPI_IS_THREAD_MAIN(FLAG, IERROR)
    LOGICAL FLAG
    INTEGER IERROR

{bool MPI::Is_thread_main() (binding deprecated, see Section 15.2)}
```

This function can be called by a thread to find out whether it is the main thread (the thread that called MPI\_INIT\_or MPI\_INIT\_THREAD).

All routines listed in this section must be supported by all MPI implementations.

Rationale. MPI libraries are required to provide these calls even if they do not support threads, so that portable code that contains invocations to these functions be able to link correctly. MPI\_INIT continues to be supported so as to provide compatibility with current MPI codes. (End of rationale.)

Advice to users. It is possible to spawn threads before MPI is initialized, but no MPI call other than MPI\_INITIALIZED should be executed by these threads, until

MPI\_INIT\_THREAD is invoked by one thread (which, thereby, becomes the main thread). In particular, it is possible to enter the MPI execution with a multi-threaded process.

The level of thread support provided is a global property of the MPI process that can be specified only once, when MPI is initialized on that process (or before). Portable third party libraries have to be written so as to accommodate any provided level of thread support. Otherwise, their usage will be restricted to specific level(s) of thread support. If such a library can run only with specific level(s) of thread support, e.g., only with MPI\_THREAD\_MULTIPLE, then MPI\_QUERY\_THREAD can be used to check whether the user initialized MPI to the correct level of thread support and, if not, raise an exception. (*End of advice to users*.)

# Chapter 13

# I/O

#### 13.1 Introduction

POSIX provides a model of a widely portable file system, but the portability and optimization needed for parallel I/O cannot be achieved with the POSIX interface.

The significant optimizations required for efficiency (e.g., grouping [35], collective buffering [6, 13, 36, 39, 46], and disk-directed I/O [31]) can only be implemented if the parallel I/O system provides a high-level interface supporting partitioning of file data among processes and a collective interface supporting complete transfers of global data structures between process memories and files. In addition, further efficiencies can be gained via support for asynchronous I/O, strided accesses, and control over physical file layout on storage devices (disks). The I/O environment described in this chapter provides these facilities.

Instead of defining I/O access modes to express the common patterns for accessing a shared file (broadcast, reduction, scatter, gather), we chose another approach in which data partitioning is expressed using derived datatypes. Compared to a limited set of predefined access patterns, this approach has the advantage of added flexibility and expressiveness.

## 13.1.1 Definitions

file An MPI file is an ordered collection of typed data items. MPI supports random or sequential access to any integral set of these items. A file is opened collectively by a group of processes. All collective I/O calls on a file are collective over this group.

**displacement** A file *displacement* is an absolute byte position relative to the beginning of a file. The displacement defines the location where a *view* begins. Note that a "file displacement" is distinct from a "typemap displacement."

etype An etype (elementary datatype) is the unit of data access and positioning. It can be any MPI predefined or derived datatype. Derived etypes can be constructed using any of the MPI datatype constructor routines, provided all resulting typemap displacements are non-negative and monotonically nondecreasing. Data access is performed in etype units, reading or writing whole data items of type etype. Offsets are expressed as a count of etypes; file pointers point to the beginning of etypes. Depending on context, the term "etype" is used to describe one of three aspects of an elementary datatype: a particular MPI type, a data item of that type, or the extent of that type.

filetype A filetype is the basis for partitioning a file among processes and defines a template for accessing the file. A filetype is either a single etype or a derived MPI datatype constructed from multiple instances of the same etype. In addition, the extent of any hole in the filetype must be a multiple of the etype's extent. The displacements in the typemap of the filetype are not required to be distinct, but they must be non-negative and monotonically nondecreasing.

view A view defines the current set of data visible and accessible from an open file as an ordered set of etypes. Each process has its own view of the file, defined by three quantities: a displacement, an etype, and a filetype. The pattern described by a filetype is repeated, beginning at the displacement, to define the view. The pattern of repetition is defined to be the same pattern that MPI\_TYPE\_CONTIGUOUS would produce if it were passed the filetype and an arbitrarily large count. Figure 13.1 shows how the tiling works; note that the filetype in this example must have explicit lower and upper bounds set in order for the initial and final holes to be repeated in the view. Views can be changed by the user during program execution. The default view is a linear byte stream (displacement is zero, etype and filetype equal to MPI\_BYTE).

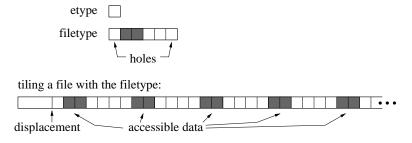


Figure 13.1: Etypes and filetypes

A group of processes can use complementary views to achieve a global data distribution such as a scatter/gather pattern (see Figure 13.2).




Figure 13.2: Partitioning a file among parallel processes

offset An offset is a position in the file relative to the current view, expressed as a count of etypes. Holes in the view's filetype are skipped when calculating this position. Offset 0 is the location of the first etype visible in the view (after skipping the displacement and any initial holes in the view). For example, an offset of 2 for process 1 in Figure 13.2 is the position of the 8th etype in the file after the displacement. An "explicit offset" is an offset that is used as a formal parameter in explicit data access routines.

file size and end of file The *size* of an MPI file is measured in bytes from the beginning of the file. A newly created file has a size of zero bytes. Using the size as an absolute displacement gives the position of the byte immediately following the last byte in the file. For any given view, the *end of file* is the offset of the first etype accessible in the current view starting after the last byte in the file.

file pointer A file pointer is an implicit offset maintained by MPI. "Individual file pointers" are file pointers that are local to each process that opened the file. A "shared file pointer" is a file pointer that is shared by the group of processes that opened the file.

file handle A file handle is an opaque object created by MPI\_FILE\_OPEN and freed by MPI\_FILE\_CLOSE. All operations on an open file reference the file through the file handle.

# 13.2 File Manipulation

# 13.2.1 Opening a File

#### MPI\_FILE\_OPEN(comm, filename, amode, info, fh)

```
INcommcommunicator (handle)INfilenamename of file to open (string)INamodefile access mode (integer)INinfoinfo object (handle)OUTfhnew file handle (handle)
```

```
MPI_FILE_OPEN(COMM, FILENAME, AMODE, INFO, FH, IERROR)
CHARACTER*(*) FILENAME
INTEGER COMM, AMODE, INFO, FH, IERROR
```

```
{static MPI::File MPI::File::Open(const MPI::Intracomm& comm, const char* filename, int amode, const MPI::Info& info) (binding deprecated, see Section 15.2) }
```

MPI\_FILE\_OPEN opens the file identified by the file name filename on all processes in the comm communicator group. MPI\_FILE\_OPEN is a collective routine: all processes must provide the same value for amode, and all processes must provide filenames that reference the same file. (Values for info may vary.) comm must be an intracommunicator; it is erroneous to pass an intercommunicator to MPI\_FILE\_OPEN. Errors in MPI\_FILE\_OPEN are raised using the default file error handler (see Section 13.7, page 447). A process can open a file independently of other processes by using the MPI\_COMM\_SELF communicator. The file handle returned, fh, can be subsequently used to access the file until the file is closed using MPI\_FILE\_CLOSE. Before calling MPI\_FINALIZE, the user is required to close (via MPI\_FILE\_CLOSE) all files that were opened with MPI\_FILE\_OPEN. Note that the

communicator comm is unaffected by MPI\_FILE\_OPEN and continues to be usable in all MPI routines (e.g., MPI\_SEND). Furthermore, the use of comm will not interfere with I/O behavior.

The format for specifying the file name in the filename argument is implementation dependent and must be documented by the implementation.

Advice to implementors. An implementation may require that filename include a string or strings specifying additional information about the file. Examples include the type of filesystem (e.g., a prefix of ufs:), a remote hostname (e.g., a prefix of machine.univ.edu:), or a file password (e.g., a suffix of /PASSWORD=SECRET). (End of advice to implementors.)

Advice to users. On some implementations of MPI, the file namespace may not be identical from all processes of all applications. For example, "/tmp/foo" may denote different files on different processes, or a single file may have many names, dependent on process location. The user is responsible for ensuring that a single file is referenced by the filename argument, as it may be impossible for an implementation to detect this type of namespace error. (End of advice to users.)

Initially, all processes view the file as a linear byte stream, and each process views data in its own native representation (no data representation conversion is performed). (POSIX files are linear byte streams in the native representation.) The file view can be changed via the MPI\_FILE\_SET\_VIEW routine.

The following access modes are supported (specified in amode, a bit vector OR of the following integer constants):

- MPI\_MODE\_RDONLY read only,
- MPI\_MODE\_RDWR reading and writing,
- MPI\_MODE\_WRONLY write only,
- MPI\_MODE\_CREATE create the file if it does not exist,
- MPI\_MODE\_EXCL error if creating file that already exists,
- MPI\_MODE\_DELETE\_ON\_CLOSE delete file on close,
- MPI\_MODE\_UNIQUE\_OPEN file will not be concurrently opened elsewhere,
- MPI\_MODE\_SEQUENTIAL file will only be accessed sequentially,
- MPI\_MODE\_APPEND set initial position of all file pointers to end of file.

Advice to users. C/C++ users can use bit vector OR (|) to combine these constants; Fortran 90 users can use the bit vector IOR intrinsic. Fortran 77 users can use (non-portably) bit vector IOR on systems that support it. Alternatively, Fortran users can portably use integer addition to OR the constants (each constant should appear at most once in the addition.). (End of advice to users.)

Advice to implementors. The values of these constants must be defined such that the bitwise OR and the sum of any distinct set of these constants is equivalent. (End of advice to implementors.)

The modes MPI\_MODE\_RDONLY, MPI\_MODE\_RDWR, MPI\_MODE\_WRONLY, MPI\_MODE\_CREATE, and MPI\_MODE\_EXCL have identical semantics to their POSIX counterparts [29]. Exactly one of MPI\_MODE\_RDONLY, MPI\_MODE\_RDWR, or MPI\_MODE\_WRONLY, must be specified. It is erroneous to specify MPI\_MODE\_CREATE or MPI\_MODE\_EXCL in conjunction with MPI\_MODE\_RDONLY; it is erroneous to specify MPI\_MODE\_SEQUENTIAL together with MPI\_MODE\_RDWR.

The MPI\_MODE\_DELETE\_ON\_CLOSE mode causes the file to be deleted (equivalent to performing an MPI\_FILE\_DELETE) when the file is closed.

The MPI\_MODE\_UNIQUE\_OPEN mode allows an implementation to optimize access by eliminating the overhead of file locking. It is erroneous to open a file in this mode unless the file will not be concurrently opened elsewhere.

Advice to users. For MPI\_MODE\_UNIQUE\_OPEN, not opened elsewhere includes both inside and outside the MPI environment. In particular, one needs to be aware of potential external events which may open files (e.g., automated backup facilities). When MPI\_MODE\_UNIQUE\_OPEN is specified, the user is responsible for ensuring that no such external events take place. (End of advice to users.)

The MPI\_MODE\_SEQUENTIAL mode allows an implementation to optimize access to some sequential devices (tapes and network streams). It is erroneous to attempt nonsequential access to a file that has been opened in this mode.

Specifying MPI\_MODE\_APPEND only guarantees that all shared and individual file pointers are positioned at the initial end of file when MPI\_FILE\_OPEN returns. Subsequent positioning of file pointers is application dependent. In particular, the implementation does not ensure that all writes are appended.

Errors related to the access mode are raised in the class MPI\_ERR\_AMODE.

The info argument is used to provide information regarding file access patterns and file system specifics (see Section 13.2.8, page 398). The constant MPI\_INFO\_NULL can be used when no info needs to be specified.

Advice to users. Some file attributes are inherently implementation dependent (e.g., file permissions). These attributes must be set using either the info argument or facilities outside the scope of MPI. (End of advice to users.)

Files are opened by default using nonatomic mode file consistency semantics (see Section 13.6.1, page 437). The more stringent atomic mode consistency semantics, required for atomicity of conflicting accesses, can be set using MPI\_FILE\_SET\_ATOMICITY.

#### 13.2.2 Closing a File

MPI\_FILE\_CLOSE(FH, IERROR)
INTEGER FH, IERROR

{void MPI::File::Close() (binding deprecated, see Section 15.2)}

MPI\_FILE\_CLOSE first synchronizes file state (equivalent to performing an MPI\_FILE\_SYNC), then closes the file associated with fh. The file is deleted if it was opened with access mode MPI\_MODE\_DELETE\_ON\_CLOSE (equivalent to performing an MPI\_FILE\_DELETE). MPI\_FILE\_CLOSE is a collective routine.

Advice to users. If the file is deleted on close, and there are other processes currently accessing the file, the status of the file and the behavior of future accesses by these processes are implementation dependent. (End of advice to users.)

The user is responsible for ensuring that all outstanding nonblocking requests and split collective operations associated with fh made by a process have completed before that process calls MPI\_FILE\_CLOSE.

The MPI\_FILE\_CLOSE routine deallocates the file handle object and sets fh to MPI\_FILE\_NULL.

#### 13.2.3 Deleting a File

# MPI\_FILE\_DELETE(filename, info)

IN filename name of file to delete (string)
IN info info object (handle)

int MPI\_File\_delete(char \*filename, MPI\_Info info)

MPI\_FILE\_DELETE(FILENAME, INFO, IERROR)
 CHARACTER\*(\*) FILENAME
 INTEGER INFO, IERROR

{static void MPI::File::Delete(const char\* filename, const MPI::Info& info) (binding deprecated, see Section 15.2) }

MPI\_FILE\_DELETE deletes the file identified by the file name filename. If the file does not exist, MPI\_FILE\_DELETE raises an error in the class MPI\_ERR\_NO\_SUCH\_FILE.

The info argument can be used to provide information regarding file system specifics (see Section 13.2.8, page 398). The constant MPI\_INFO\_NULL refers to the null info, and can be used when no info needs to be specified.

If a process currently has the file open, the behavior of any access to the file (as well as the behavior of any outstanding accesses) is implementation dependent. In addition, whether an open file is deleted or not is also implementation dependent. If the file is not deleted, an error in the class MPI\_ERR\_FILE\_IN\_USE or MPI\_ERR\_ACCESS will be raised. Errors are raised using the default error handler (see Section 13.7, page 447).

#### 13.2.4 Resizing a File

```
MPI_FILE_SET_SIZE(fh, size)

INOUT fh file handle (handle)

IN size size to truncate or expand file (integer)

int MPI_File_set_size(MPI_File fh, MPI_Offset size)

MPI_FILE_SET_SIZE(FH, SIZE, IERROR)

INTEGER FH, IERROR

INTEGER(KIND=MPI_OFFSET_KIND) SIZE

{void MPI::File::Set_size(MPI::Offset size) (binding deprecated, see Section 15.2)

}

MPI_FILE_SET_SIZE regizes the file associated with the file handle fb. size is measured.
```

MPI\_FILE\_SET\_SIZE resizes the file associated with the file handle fh. size is measured in bytes from the beginning of the file. MPI\_FILE\_SET\_SIZE is collective; all processes in the group must pass identical values for size.

If size is smaller than the current file size, the file is truncated at the position defined by size. The implementation is free to deallocate file blocks located beyond this position.

If size is larger than the current file size, the file size becomes size. Regions of the file that have been previously written are unaffected. The values of data in the new regions in the file (those locations with displacements between old file size and size) are undefined. It is implementation dependent whether the MPI\_FILE\_SET\_SIZE routine allocates file space—use MPI\_FILE\_PREALLOCATE to force file space to be reserved.

MPI\_FILE\_SET\_SIZE does not affect the individual file pointers or the shared file pointer. If MPI\_MODE\_SEQUENTIAL mode was specified when the file was opened, it is erroneous to call this routine.

Advice to users. It is possible for the file pointers to point beyond the end of file after a MPI\_FILE\_SET\_SIZE operation truncates a file. This is legal, and equivalent to seeking beyond the current end of file. (End of advice to users.)

All nonblocking requests and split collective operations on fh must be completed before calling MPI\_FILE\_SET\_SIZE. Otherwise, calling MPI\_FILE\_SET\_SIZE is erroneous. As far as consistency semantics are concerned, MPI\_FILE\_SET\_SIZE is a write operation that conflicts with operations that access bytes at displacements between the old and new file sizes (see Section 13.6.1, page 437).

# 13.2.5 Preallocating Space for a File

```
MPI_FILE_PREALLOCATE(fh, size)

INOUT fh file handle (handle)

IN size size to preallocate file (integer)
```

```
int MPI_File_preallocate(MPI_File fh, MPI_Offset size)

MPI_FILE_PREALLOCATE(FH, SIZE, IERROR)
INTEGER FH, IERROR
INTEGER(KIND=MPI_OFFSET_KIND) SIZE

void MPI::File::Preallocate(MPI::Offset size) (binding deprecated, see Section 15.2) }
```

MPI\_FILE\_PREALLOCATE ensures that storage space is allocated for the first size bytes of the file associated with fh. MPI\_FILE\_PREALLOCATE is collective; all processes in the group must pass identical values for size. Regions of the file that have previously been written are unaffected. For newly allocated regions of the file, MPI\_FILE\_PREALLOCATE has the same effect as writing undefined data. If size is larger than the current file size, the file size increases to size. If size is less than or equal to the current file size, the file size is unchanged.

The treatment of file pointers, pending nonblocking accesses, and file consistency is the same as with MPI\_FILE\_SET\_SIZE. If MPI\_MODE\_SEQUENTIAL mode was specified when the file was opened, it is erroneous to call this routine.

Advice to users. In some implementations, file preallocation may be expensive. (End of advice to users.)

#### 13.2.6 Querying the Size of a File

```
MPI_FILE_GET_SIZE(fh, size)

IN fh file handle (handle)

OUT size size of the file in bytes (integer)

int MPI_File_get_size(MPI_File fh, MPI_Offset *size)

MPI_FILE_GET_SIZE(FH, SIZE, IERROR)

INTEGER FH, IERROR

INTEGER(KIND=MPI_OFFSET_KIND) SIZE

{MPI::Offset MPI::File::Get_size() const (binding deprecated, see Section 15.2) }

MPI_FILE_GET_SIZE returns in size the current size in bytes of the file associated with the current size in bytes of the file associated with the current size in bytes of the file associated with the current size in bytes of the file associated with the current size in bytes of the file associated with the current size in bytes of the file associated with the current size in bytes of the file associated with the current size in bytes of the file associated with the current size in bytes of the file associated with the current size in bytes of the file associated with the current size in bytes of the file associated with the current size in bytes of the file associated with the current size in bytes of the file associated with the current size in bytes of the file associated with the current size in bytes of the file associated with the current size in bytes of the file associated with the current size in bytes of the file associated with the current size in bytes of the file associated with the current size in bytes of the file associated with the current size in bytes of the file associated with the current size in bytes of the file associated with the current size in bytes of the file associated with the current size in bytes of the file associated with the current size in bytes of the file associated with the current size in bytes of the file associated with the current size in bytes of the file associated with the current size in bytes of the file associated with the current size in bytes of the file associated with the current size in bytes of the file associated with the current size in bytes of the file associated with the current size in bytes of the file associated with the c
```

MPI\_FILE\_GET\_SIZE returns, in size, the current size in bytes of the file associated with the file handle fh. As far as consistency semantics are concerned, MPI\_FILE\_GET\_SIZE is a data access operation (see Section 13.6.1, page 437).

17 18 19

24

26

44

45

47

```
13.2.7 Querying File Parameters
MPI_FILE_GET_GROUP(fh, group)
  IN
           fh
                                       file handle (handle)
  OUT
           group
                                       group which opened the file (handle)
int MPI_File_get_group(MPI_File fh, MPI_Group *group)
MPI_FILE_GET_GROUP(FH, GROUP, IERROR)
    INTEGER FH, GROUP, IERROR
                                                                                         12
                                                                                         13
{MPI::Group MPI::File::Get_group() const (binding deprecated, see Section 15.2)}
                                                                                         14
    MPI_FILE_GET_GROUP returns a duplicate of the group of the communicator used to
                                                                                         15
open the file associated with fh. The group is returned in group. The user is responsible for
                                                                                         16
freeing group.
MPI_FILE_GET_AMODE(fh, amode)
                                                                                         20
  IN
           fh
                                       file handle (handle)
                                                                                         21
  OUT
                                                                                         22
           amode
                                       file access mode used to open the file (integer)
                                                                                         23
int MPI_File_get_amode(MPI_File fh, int *amode)
MPI_FILE_GET_AMODE(FH, AMODE, IERROR)
    INTEGER FH, AMODE, IERROR
                                                                                         27
                                                                                         28
{int MPI::File::Get_amode() const (binding deprecated, see Section 15.2) }
                                                                                         29
    MPI_FILE_GET_AMODE returns, in amode, the access mode of the file associated with
                                                                                         30
fh.
                                                                                         31
                                                                                         32
Example 13.1 In Fortran 77, decoding an amode bit vector will require a routine such as
                                                                                         33
the following:
                                                                                         34
                                                                                         35
      SUBROUTINE BIT_QUERY(TEST_BIT, MAX_BIT, AMODE, BIT_FOUND)
                                                                                         36
!
                                                                                         37
!
    TEST IF THE INPUT TEST_BIT IS SET IN THE INPUT AMODE
                                                                                         38
    IF SET, RETURN 1 IN BIT_FOUND, O OTHERWISE
                                                                                         39
      INTEGER TEST_BIT, AMODE, BIT_FOUND, CP_AMODE, HIFOUND
                                                                                         41
      BIT_FOUND = 0
                                                                                         42
      CP\_AMODE = AMODE
                                                                                         43
 100 CONTINUE
      LBIT = 0
      HIFOUND = 0
                                                                                         46
      DO 20 L = MAX_BIT, 0, -1
          MATCHER = 2**L
```

This routine could be called successively to decode amode, one bit at a time. For example, the following code fragment would check for MPI\_MODE\_RDONLY.

```
CALL BIT_QUERY(MPI_MODE_RDONLY, 30, AMODE, BIT_FOUND)

IF (BIT_FOUND .EQ. 1) THEN

PRINT *, 'FOUND READ-ONLY BIT IN AMODE=', AMODE

ELSE

PRINT *, 'READ-ONLY BIT NOT FOUND IN AMODE=', AMODE

END IF
```

#### 13.2.8 File Info

Hints specified via info (see Section 9, page 299) allow a user to provide information such as file access patterns and file system specifics to direct optimization. Providing hints may enable an implementation to deliver increased I/O performance or minimize the use of system resources. However, hints do not change the semantics of any of the I/O interfaces. In other words, an implementation is free to ignore all hints. Hints are specified on a per file basis, in MPI\_FILE\_OPEN, MPI\_FILE\_DELETE, MPI\_FILE\_SET\_VIEW, and MPI\_FILE\_SET\_INFO, via the opaque info object. When an info object that specifies a subset of valid hints is passed to MPI\_FILE\_SET\_VIEW or MPI\_FILE\_SET\_INFO, there will be no effect on previously set or defaulted hints that the info does not specify.

Advice to implementors. It may happen that a program is coded with hints for one system, and later executes on another system that does not support these hints. In general, unsupported hints should simply be ignored. Needless to say, no hint can be mandatory. However, for each hint used by a specific implementation, a default value must be provided when the user does not specify a value for this hint. (End of advice to implementors.)

```
MPI_FILE_SET_INFO(fh, info)

INOUT fh file handle (handle)

IN info info object (handle)

int MPI_File_set_info(MPI_File fh, MPI_Info info)

MPI_FILE_SET_INFO(FH, INFO, IERROR)
```

```
INTEGER FH, INFO, IERROR
```

INTEGER FH, INFO\_USED, IERROR

MPI\_FILE\_SET\_INFO sets new values for the hints of the file associated with fh. MPI\_FILE\_SET\_INFO is a collective routine. The info object may be different on each process, but any info entries that an implementation requires to be the same on all processes must appear with the same value in each process's info object.

Advice to users. Many info items that an implementation can use when it creates or opens a file cannot easily be changed once the file has been created or opened. Thus, an implementation may ignore hints issued in this call that it would have accepted in an open call. (End of advice to users.)

```
MPI_FILE_GET_INFO(fh, info_used)

IN fh file handle (handle)

OUT info_used new info object (handle)

int MPI_File_get_info(MPI_File fh, MPI_Info *info_used)

MPI_FILE_GET_INFO(FH, INFO_USED, IERROR)
```

```
{MPI::Info MPI::File::Get_info() const (binding deprecated, see Section 15.2)}
```

MPI\_FILE\_GET\_INFO returns a new info object containing the hints of the file associated with fh. The current setting of all hints actually used by the system related to this open file is returned in info\_used. If no such hints exist, a handle to a newly created info object is returned that contains no key/value pair. The user is responsible for freeing info\_used via MPI\_INFO\_FREE.

Advice to users. The info object returned in info\_used will contain all hints currently active for this file. This set of hints may be greater or smaller than the set of hints passed in to MPI\_FILE\_OPEN, MPI\_FILE\_SET\_VIEW, and MPI\_FILE\_SET\_INFO, as the system may not recognize some hints set by the user, and may recognize other hints that the user has not set. (End of advice to users.)

#### Reserved File Hints

Some potentially useful hints (info key values) are outlined below. The following key values are reserved. An implementation is not required to interpret these key values, but if it does interpret the key value, it must provide the functionality described. (For more details on "info," see Section 9, page 299.)

These hints mainly affect access patterns and the layout of data on parallel I/O devices. For each hint name introduced, we describe the purpose of the hint, and the type of the hint value. The "[SAME]" annotation specifies that the hint values provided by all participating processes must be identical; otherwise the program is erroneous. In addition, some hints are

context dependent, and are only used by an implementation at specific times (e.g., file\_perm is only useful during file creation).

access\_style (comma separated list of strings): This hint specifies the manner in which the file will be accessed until the file is closed or until the access\_style key value is altered. The hint value is a comma separated list of the following: read\_once, write\_once, read\_mostly, write\_mostly, sequential, reverse\_sequential, and random.

collective\_buffering (boolean) [SAME]: This hint specifies whether the application may benefit from collective buffering. Collective buffering is an optimization performed on collective accesses. Accesses to the file are performed on behalf of all processes in the group by a number of target nodes. These target nodes coalesce small requests into large disk accesses. Legal values for this key are true and false. Collective buffering parameters are further directed via additional hints: cb\_block\_size, cb\_buffer\_size, and cb\_nodes.

cb\_block\_size (integer) [SAME]: This hint specifies the block size to be used for collective buffering file access. *Target nodes* access data in chunks of this size. The chunks are distributed among target nodes in a round-robin (CYCLIC) pattern.

cb\_buffer\_size (integer) [SAME]: This hint specifies the total buffer space that can be used for collective buffering on each target node, usually a multiple of cb\_block\_size.

cb\_nodes (integer) [SAME]: This hint specifies the number of target nodes to be used for collective buffering.

chunked (comma separated list of integers) [SAME]: This hint specifies that the file consists of a multidimentional array that is often accessed by subarrays. The value for this hint is a comma separated list of array dimensions, starting from the most significant one (for an array stored in row-major order, as in C, the most significant dimension is the first one; for an array stored in column-major order, as in Fortran, the most significant dimension is the last one, and array dimensions should be reversed).

chunked\_item (comma separated list of integers) [SAME]: This hint specifies the size of each array entry, in bytes.

chunked\_size (comma separated list of integers) [SAME]: This hint specifies the dimensions of the subarrays. This is a comma separated list of array dimensions, starting from the most significant one.

filename (string): This hint specifies the file name used when the file was opened. If the implementation is capable of returning the file name of an open file, it will be returned using this key by MPI\_FILE\_GET\_INFO. This key is ignored when passed to MPI\_FILE\_OPEN, MPI\_FILE\_SET\_VIEW, MPI\_FILE\_SET\_INFO, and MPI\_FILE\_DELETE.

file\_perm (string) [SAME]: This hint specifies the file permissions to use for file creation. Setting this hint is only useful when passed to MPI\_FILE\_OPEN with an amode that includes MPI\_MODE\_CREATE. The set of legal values for this key is implementation dependent.

 13.3. FILE VIEWS 401

io\_node\_list (comma separated list of strings) [SAME]: This hint specifies the list of I/O devices that should be used to store the file. This hint is most relevant when the file is created.

nb\_proc (integer) [SAME]: This hint specifies the number of parallel processes that will typically be assigned to run programs that access this file. This hint is most relevant when the file is created.

num\_io\_nodes (integer) [SAME]: This hint specifies the number of I/O devices in the system. This hint is most relevant when the file is created.

striping\_factor (integer) [SAME]: This hint specifies the number of I/O devices that the file should be striped across, and is relevant only when the file is created.

striping\_unit (integer) [SAME]: This hint specifies the suggested striping unit to be used for this file. The striping unit is the amount of consecutive data assigned to one I/O device before progressing to the next device, when striping across a number of devices. It is expressed in bytes. This hint is relevant only when the file is created.

# 13.3 File Views

MPI\_FILE\_SET\_VIEW(fh, disp, etype, filetype, datarep, info)

INOUT	fh	file handle (handle)
IN	disp	displacement (integer)
IN	etype	elementary datatype (handle)
IN	filetype	filetype (handle)
IN	datarep	data representation (string)
IN	info	info object (handle)

```
MPI_FILE_SET_VIEW(FH, DISP, ETYPE, FILETYPE, DATAREP, INFO, IERROR)
INTEGER FH, ETYPE, FILETYPE, INFO, IERROR
CHARACTER*(*) DATAREP
INTEGER(KIND=MPI_OFFSET_KIND) DISP
```

The MPI\_FILE\_SET\_VIEW routine changes the process's view of the data in the file. The start of the view is set to disp; the type of data is set to etype; the distribution of data to processes is set to filetype; and the representation of data in the file is set to datarep. In addition, MPI\_FILE\_SET\_VIEW resets the individual file pointers and the shared file pointer to zero. MPI\_FILE\_SET\_VIEW is collective; the values for datarep and the extents

of etype in the file data representation must be identical on all processes in the group; values for disp, filetype, and info may vary. The datatypes passed in etype and filetype must be committed.

The etype always specifies the data layout in the file. If etype is a portable datatype (see Section 2.4, page 11), the extent of etype is computed by scaling any displacements in the datatype to match the file data representation. If etype is not a portable datatype, no scaling is done when computing the extent of etype. The user must be careful when using nonportable etypes in heterogeneous environments; see Section 13.5.1, page 430 for further details.

If MPI\_MODE\_SEQUENTIAL mode was specified when the file was opened, the special displacement MPI\_DISPLACEMENT\_CURRENT must be passed in disp. This sets the displacement to the current position of the shared file pointer. MPI\_DISPLACEMENT\_CURRENT is invalid unless the amode for the file has MPI\_MODE\_SEQUENTIAL set.

Rationale. For some sequential files, such as those corresponding to magnetic tapes or streaming network connections, the *displacement* may not be meaningful. MPI\_DISPLACEMENT\_CURRENT allows the view to be changed for these types of files. (*End of rationale*.)

Advice to implementors. It is expected that a call to MPI\_FILE\_SET\_VIEW will immediately follow MPI\_FILE\_OPEN in numerous instances. A high-quality implementation will ensure that this behavior is efficient. (End of advice to implementors.)

The disp displacement argument specifies the position (absolute offset in bytes from the beginning of the file) where the view begins.

Advice to users. disp can be used to skip headers or when the file includes a sequence of data segments that are to be accessed in different patterns (see Figure 13.3). Separate views, each using a different displacement and filetype, can be used to access each segment.

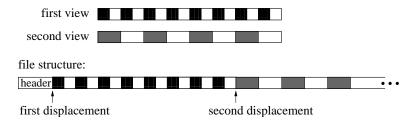


Figure 13.3: Displacements

(End of advice to users.)

An etype (elementary datatype) is the unit of data access and positioning. It can be any MPI predefined or derived datatype. Derived etypes can be constructed by using any of the MPI datatype constructor routines, provided all resulting typemap displacements are non-negative and monotonically nondecreasing. Data access is performed in etype units, reading or writing whole data items of type etype. Offsets are expressed as a count of etypes; file pointers point to the beginning of etypes.

13.3. FILE VIEWS 403

Advice to users. In order to ensure interoperability in a heterogeneous environment, additional restrictions must be observed when constructing the etype (see Section 13.5, page 428). (End of advice to users.)

A filetype is either a single etype or a derived MPI datatype constructed from multiple instances of the same etype. In addition, the extent of any hole in the filetype must be a multiple of the etype's extent. These displacements are not required to be distinct, but they cannot be negative, and they must be monotonically nondecreasing.

If the file is opened for writing, neither the etype nor the filetype is permitted to contain overlapping regions. This restriction is equivalent to the "datatype used in a receive cannot specify overlapping regions" restriction for communication. Note that filetypes from different processes may still overlap each other.

If filetype has holes in it, then the data in the holes is inaccessible to the calling process. However, the disp, etype and filetype arguments can be changed via future calls to MPI\_FILE\_SET\_VIEW to access a different part of the file.

It is erroneous to use absolute addresses in the construction of the etype and filetype.

The info argument is used to provide information regarding file access patterns and file system specifics to direct optimization (see Section 13.2.8, page 398). The constant MPI\_INFO\_NULL refers to the null info and can be used when no info needs to be specified.

The datarep argument is a string that specifies the representation of data in the file. See the file interoperability section (Section 13.5, page 428) for details and a discussion of valid values.

The user is responsible for ensuring that all nonblocking requests and split collective operations on fh have been completed before calling MPI\_FILE\_SET\_VIEW—otherwise, the call to MPI\_FILE\_SET\_VIEW is erroneous.

## MPI\_FILE\_GET\_VIEW(fh, disp, etype, filetype, datarep)

```
IN fh file handle (handle)

OUT disp displacement (integer)

OUT etype elementary datatype (handle)

OUT filetype filetype (handle)

OUT datarep data representation (string)
```

```
MPI_FILE_GET_VIEW(FH, DISP, ETYPE, FILETYPE, DATAREP, IERROR)
INTEGER FH, ETYPE, FILETYPE, IERROR
CHARACTER*(*) DATAREP
INTEGER(KIND=MPI_OFFSET_KIND) DISP
```

MPI\_FILE\_GET\_VIEW returns the process's view of the data in the file. The current value of the displacement is returned in disp. The etype and filetype are new datatypes with

typemaps equal to the typemaps of the current etype and filetype, respectively.

The data representation is returned in datarep. The user is responsible for ensuring that datarep is large enough to hold the returned data representation string. The length of a data representation string is limited to the value of MPI\_MAX\_DATAREP\_STRING.

In addition, if a portable datatype was used to set the current view, then the corresponding datatype returned by MPI\_FILE\_GET\_VIEW is also a portable datatype. If etype or filetype are derived datatypes, the user is responsible for freeing them. The etype and filetype returned are both in a committed state.

# 13.4 Data Access

#### 13.4.1 Data Access Routines

Data is moved between files and processes by issuing read and write calls. There are three orthogonal aspects to data access: positioning (explicit offset vs. implicit file pointer), synchronism (blocking vs. nonblocking and split collective), and coordination (noncollective vs. collective). The following combinations of these data access routines, including two types of file pointers (individual and shared) are provided in Table 13.1.

positioning	synchronism	coordination	
		noncollective	collective
explicit	blocking	MPI_FILE_READ_AT	MPI_FILE_READ_AT_ALL
offsets		MPI_FILE_WRITE_AT	MPI_FILE_WRITE_AT_ALL
	nonblocking &	MPI_FILE_IREAD_AT	MPI_FILE_READ_AT_ALL_BEGIN
	split collective		MPI_FILE_READ_AT_ALL_END
		MPI_FILE_IWRITE_AT	MPI_FILE_WRITE_AT_ALL_BEGIN
			MPI_FILE_WRITE_AT_ALL_END
individual	blocking	MPI_FILE_READ	MPI_FILE_READ_ALL
file pointers		MPI_FILE_WRITE	MPI_FILE_WRITE_ALL
	nonblocking &	MPI_FILE_IREAD	MPI_FILE_READ_ALL_BEGIN
	split collective		MPI_FILE_READ_ALL_END
		MPI_FILE_IWRITE	MPI_FILE_WRITE_ALL_BEGIN
			MPI_FILE_WRITE_ALL_END
shared	blocking	MPI_FILE_READ_SHARED	MPI_FILE_READ_ORDERED
file pointer		MPI_FILE_WRITE_SHARED	MPI_FILE_WRITE_ORDERED
	nonblocking &	MPI_FILE_IREAD_SHARED	MPI_FILE_READ_ORDERED_BEGIN
	split collective		MPI_FILE_READ_ORDERED_END
		MPI_FILE_IWRITE_SHARED	MPI_FILE_WRITE_ORDERED_BEGIN
			MPI_FILE_WRITE_ORDERED_END

Table 13.1: Data access routines

POSIX read()/fread() and write()/fwrite() are blocking, noncollective operations and use individual file pointers. The MPI equivalents are MPI\_FILE\_READ and MPI\_FILE\_WRITE.

Implementations of data access routines may buffer data to improve performance. This does not affect reads, as the data is always available in the user's buffer after a read operation completes. For writes, however, the MPI\_FILE\_SYNC routine provides the only guarantee that data has been transferred to the storage device.

#### Positioning

MPI provides three types of positioning for data access routines: explicit offsets, individual file pointers, and shared file pointers. The different positioning methods may be mixed within the same program and do not affect each other.

The data access routines that accept explicit offsets contain \_AT in their name (e.g., MPI\_FILE\_WRITE\_AT). Explicit offset operations perform data access at the file position given directly as an argument—no file pointer is used nor updated. Note that this is not equivalent to an atomic seek-and-read or seek-and-write operation, as no "seek" is issued. Operations with explicit offsets are described in Section 13.4.2, page 407.

The names of the individual file pointer routines contain no positional qualifier (e.g., MPI\_FILE\_WRITE). Operations with individual file pointers are described in Section 13.4.3, page 410. The data access routines that use shared file pointers contain \_SHARED or \_ORDERED in their name (e.g., MPI\_FILE\_WRITE\_SHARED). Operations with shared file pointers are described in Section 13.4.4, page 416.

The main semantic issues with MPI-maintained file pointers are how and when they are updated by I/O operations. In general, each I/O operation leaves the file pointer pointing to the next data item after the last one that is accessed by the operation. In a nonblocking or split collective operation, the pointer is updated by the call that initiates the I/O, possibly before the access completes.

More formally,

$$new\_file\_offset = old\_file\_offset + \frac{elements(datatype)}{elements(etype)} \times count$$

where count is the number of datatype items to be accessed, elements(X) is the number of predefined datatypes in the typemap of X, and  $old\_file\_offset$  is the value of the implicit offset before the call. The file position,  $new\_file\_offset$ , is in terms of a count of etypes relative to the current view.

#### Synchronism

MPI supports blocking and nonblocking I/O routines.

A blocking I/O call will not return until the I/O request is completed.

A nonblocking I/O call initiates an I/O operation, but does not wait for it to complete. Given suitable hardware, this allows the transfer of data out/in the user's buffer to proceed concurrently with computation. A separate request complete call (MPI\_WAIT, MPI\_TEST, or any of their variants) is needed to complete the I/O request, i.e., to confirm that the data has been read or written and that it is safe for the user to reuse the buffer. The nonblocking versions of the routines are named MPI\_FILE\_IXXX, where the I stands for immediate.

It is erroneous to access the local buffer of a nonblocking data access operation, or to use that buffer as the source or target of other communications, between the initiation and completion of the operation.

The split collective routines support a restricted form of "nonblocking" operations for collective data access (see Section 13.4.5, page 421).

#### Coordination

Every noncollective data access routine MPI\_FILE\_XXX has a collective counterpart. For most routines, this counterpart is MPI\_FILE\_XXX\_ALL or a pair of MPI\_FILE\_XXX\_BEGIN

and MPI\_FILE\_XXX\_END. The counterparts to the MPI\_FILE\_XXX\_SHARED routines are MPI\_FILE\_XXX\_ORDERED.

The completion of a noncollective call only depends on the activity of the calling process. However, the completion of a collective call (which must be called by all members of the process group) may depend on the activity of the other processes participating in the collective call. See Section 13.6.4, page 441, for rules on semantics of collective calls.

Collective operations may perform much better than their noncollective counterparts, as global data accesses have significant potential for automatic optimization.

#### Data Access Conventions

Data is moved between files and processes by calling read and write routines. Read routines move data from a file into memory. Write routines move data from memory into a file. The file is designated by a file handle, fh. The location of the file data is specified by an offset into the current view. The data in memory is specified by a triple: buf, count, and datatype. Upon completion, the amount of data accessed by the calling process is returned in a status.

An offset designates the starting position in the file for an access. The offset is always in etype units relative to the current view. Explicit offset routines pass offset as an argument (negative values are erroneous). The file pointer routines use implicit offsets maintained by MPI.

A data access routine attempts to transfer (read or write) count data items of type datatype between the user's buffer buf and the file. The datatype passed to the routine must be a committed datatype. The layout of data in memory corresponding to buf, count, datatype is interpreted the same way as in MPI communication functions; see Section 3.2.2 on page 27 and Section 4.1.11 on page 101. The data is accessed from those parts of the file specified by the current view (Section 13.3, page 401). The type signature of datatype must match the type signature of some number of contiguous copies of the etype of the current view. As in a receive, it is erroneous to specify a datatype for reading that contains overlapping regions (areas of memory which would be stored into more than once).

The nonblocking data access routines indicate that MPI can start a data access and associate a request handle, request, with the I/O operation. Nonblocking operations are completed via MPI\_TEST, MPI\_WAIT, or any of their variants.

Data access operations, when completed, return the amount of data accessed in status.

Advice to users. To prevent problems with the argument copying and register optimization done by Fortran compilers, please note the hints in subsections "Problems Due to Data Copying and Sequence Association," and "A Problem with Register Optimization" in Section 16.2.2, pages 482 and 485. (End of advice to users.)

For blocking routines, status is returned directly. For nonblocking routines and split collective routines, status is returned when the operation is completed. The number of datatype entries and predefined elements accessed by the calling process can be extracted from status by using MPI\_GET\_COUNT and MPI\_GET\_ELEMENTS, respectively. The interpretation of the MPI\_ERROR field is the same as for other operations — normally undefined, but meaningful if an MPI routine returns MPI\_ERR\_IN\_STATUS. The user can pass (in C and Fortran) MPI\_STATUS\_IGNORE in the status argument if the return value of this argument is not needed. In C++, the status argument is optional. The status can be passed to MPI\_TEST\_CANCELLED to determine if the operation was cancelled. All other fields of status are undefined.

13.4. DATA ACCESS 407

When reading, a program can detect the end of file by noting that the amount of data read is less than the amount requested. Writing past the end of file increases the file size. The amount of data accessed will be the amount requested, unless an error is raised (or a read reaches the end of file).

#### 13.4.2 Data Access with Explicit Offsets

If MPI\_MODE\_SEQUENTIAL mode was specified when the file was opened, it is erroneous to call the routines in this section.

# MPI\_FILE\_READ\_AT(fh, offset, buf, count, datatype, status)

IN	fh	file handle (handle)
IN	offset	file offset (integer)
OUT	buf	initial address of buffer (choice)
IN	count	number of elements in buffer (integer)
IN	datatype	datatype of each buffer element (handle)
OUT	status	status object (Status)

```
MPI_FILE_READ_AT(FH, OFFSET, BUF, COUNT, DATATYPE, STATUS, IERROR)
<type> BUF(*)
```

INTEGER FH, COUNT, DATATYPE, STATUS(MPI\_STATUS\_SIZE), IERROR INTEGER(KIND=MPI\_OFFSET\_KIND) OFFSET

MPI\_FILE\_READ\_AT reads a file beginning at the position specified by offset.

#### MPI\_FILE\_READ\_AT\_ALL(fh, offset, buf, count, datatype, status)

IN	fh	file handle (handle)
IN	offset	file offset (integer)
OUT	buf	initial address of buffer (choice)
IN	count	number of elements in buffer (integer)
IN	datatype	datatype of each buffer element (handle)
OUT	status	status object (Status)

```
1
     int MPI_File_read_at_all(MPI_File fh, MPI_Offset offset, void *buf,
2
                    int count, MPI_Datatype datatype, MPI_Status *status)
3
     MPI_FILE_READ_AT_ALL(FH, OFFSET, BUF, COUNT, DATATYPE, STATUS, IERROR)
4
          <type> BUF(*)
5
         INTEGER FH, COUNT, DATATYPE, STATUS(MPI_STATUS_SIZE), IERROR
6
         INTEGER(KIND=MPI_OFFSET_KIND) OFFSET
7
     {void MPI::File::Read_at_all(MPI::Offset offset, void* buf, int count,
9
                    const MPI::Datatype& datatype, MPI::Status& status) (binding
10
                    deprecated, see Section 15.2) }
11
     {void MPI::File::Read_at_all(MPI::Offset offset, void* buf, int count,
12
                    const MPI::Datatype& datatype) (binding deprecated, see
13
                    Section 15.2) }
14
15
         MPI_FILE_READ_AT_ALL is a collective version of the blocking MPI_FILE_READ_AT
16
     interface.
17
18
     MPI_FILE_WRITE_AT(fh, offset, buf, count, datatype, status)
19
20
       INOUT
                                            file handle (handle)
                fh
21
                offset
       IN
                                            file offset (integer)
22
       IN
                buf
                                            initial address of buffer (choice)
23
24
       IN
                count
                                            number of elements in buffer (integer)
                                            datatype of each buffer element (handle)
       IN
                datatype
26
       OUT
                status
                                            status object (Status)
27
28
29
     int MPI_File_write_at(MPI_File fh, MPI_Offset offset, void *buf, int count,
30
                    MPI_Datatype datatype, MPI_Status *status)
31
     MPI_FILE_WRITE_AT(FH, OFFSET, BUF, COUNT, DATATYPE, STATUS, IERROR)
32
          <type> BUF(*)
33
         INTEGER FH, COUNT, DATATYPE, STATUS(MPI_STATUS_SIZE), IERROR
34
         INTEGER(KIND=MPI_OFFSET_KIND) OFFSET
35
36
     {void MPI::File::Write_at(MPI::Offset offset, const void* buf, int count,
37
                    const MPI::Datatype& datatype, MPI::Status& status) (binding
38
                    deprecated, see Section 15.2) }
39
     {void MPI::File::Write_at(MPI::Offset offset, const void* buf, int count,
40
                    const MPI::Datatype& datatype) (binding deprecated, see
41
                    Section 15.2) }
42
43
         MPI_FILE_WRITE_AT writes a file beginning at the position specified by offset.
44
```

MDI EUE	NA/DITE AT ALL/G. G	<b>.</b>	1
	WRITE_AT_ALL(fh, offset, bu	,	1 2
INOUT	fh	file handle (handle)	3
IN	offset	file offset (integer)	4
IN	buf	initial address of buffer (choice)	5
IN	count	number of elements in buffer (integer)	6
IN	datatype	datatype of each buffer element (handle)	7 8
OUT	status	status object (Status)	9
		3 ( )	10
int MPI_F	ile_write_at_all(MPI_File	fh, MPI_Offset offset, void *buf,	11
	int count, MPI_Dataty	pe datatype, MPI_Status *status)	12
	WRITE_AT_ALL(FH, OFFSET, > BUF(*)	BUF, COUNT, DATATYPE, STATUS, IERROR)	13 14
0 1		TATUS(MPI_STATUS_SIZE), IERROR	15 16
	ER(KIND=MPI_OFFSET_KIND)	•	17
∫woid MPT	··File··Write at all(MPT·	:Offset offset, const void* buf,	18
(VOIG III I		::Datatype& datatype, MPI::Status& status)	19
	(binding deprecated, see	* = * =	20
{void MPT	::File::Write at all(MPT:	:Offset offset, const void* buf,	21 22
(		::Datatype& datatype) (binding deprecated, see	23
	$Section \ 15.2) \ \}$		24
MPI_F	TLE_WRITE_AT_ALL is a col	lective version of the blocking	25
	WRITE_AT interface.		26
			27 28
MPI_FILE_	IREAD_AT(fh, offset, buf, cou	nt, datatype, request)	29
IN	fh	file handle (handle)	30
IN	offset	file offset (integer)	31
OUT	buf	initial address of buffer (choice)	32 33
IN	count	number of elements in buffer (integer)	34
		( 0 )	35
IN	datatype	datatype of each buffer element (handle)	36
OUT	request	request object (handle)	37
int MPI_F	•	<pre>MPI_Offset offset, void *buf, int count, e, MPI_Request *request)</pre>	38 39 40
		-	41
		COUNT, DATATYPE, REQUEST, IERROR)	42
v -	> BUF(*) ER FH, COUNT, DATATYPE, R	EQUEST. IERROR	43
	ER(KIND=MPI_OFFSET_KIND)		44
_			45 46
fir I redi		MPI::Offset offset, void* buf, int count, datatype) (binding deprecated, see	47
	Section 15.2) }		48
	, ,		

2 3

4 5

7

8 9

11

21

24

25 26

27 28

29

30

31

32

33

34

35

36 37

38

39

40

41

MPI\_FILE\_IREAD\_AT is a nonblocking version of the MPI\_FILE\_READ\_AT interface. MPI\_FILE\_IWRITE\_AT(fh, offset, buf, count, datatype, request) INOUT fh file handle (handle) 6 IN offset file offset (integer) buf IN initial address of buffer (choice) IN count number of elements in buffer (integer) 10 IN datatype datatype of each buffer element (handle) OUT request object (handle) request 12 13 14int MPI\_File\_iwrite\_at(MPI\_File fh, MPI\_Offset offset, void \*buf, int count, MPI\_Datatype datatype, MPI\_Request \*request) 1516 MPI\_FILE\_IWRITE\_AT(FH, OFFSET, BUF, COUNT, DATATYPE, REQUEST, IERROR) 17 <type> BUF(\*) 18 INTEGER FH, COUNT, DATATYPE, REQUEST, IERROR 19 INTEGER(KIND=MPI\_OFFSET\_KIND) OFFSET 20 {MPI::Request MPI::File::Iwrite\_at(MPI::Offset offset, const void\* buf, 22 int count, const MPI::Datatype& datatype) (binding deprecated, see 23 *Section 15.2)* }

MPI\_FILE\_IWRITE\_AT is a nonblocking version of the MPI\_FILE\_WRITE\_AT interface.

#### Data Access with Individual File Pointers

MPI maintains one individual file pointer per process per file handle. The current value of this pointer implicitly specifies the offset in the data access routines described in this section. These routines only use and update the individual file pointers maintained by MPI. The shared file pointer is not used nor updated.

The individual file pointer routines have the same semantics as the data access with explicit offset routines described in Section 13.4.2, page 407, with the following modification:

• the offset is defined to be the current value of the MPI-maintained individual file pointer.

After an individual file pointer operation is initiated, the individual file pointer is updated to point to the next etype after the last one that will be accessed. The file pointer is updated relative to the current view of the file.

If MPI\_MODE\_SEQUENTIAL mode was specified when the file was opened, it is erroneous to call the routines in this section, with the exception of MPI\_FILE\_GET\_BYTE\_OFFSET.

```
MPI_FILE_READ(fh, buf, count, datatype, status)
                                                                                       2
 INOUT
                                      file handle (handle)
 OUT
           buf
                                      initial address of buffer (choice)
 IN
           count
                                      number of elements in buffer (integer)
 IN
                                      datatype of each buffer element (handle)
           datatype
 OUT
           status
                                      status object (Status)
int MPI_File_read(MPI_File fh, void *buf, int count, MPI_Datatype datatype,
              MPI_Status *status)
                                                                                       12
MPI_FILE_READ(FH, BUF, COUNT, DATATYPE, STATUS, IERROR)
                                                                                       13
    <type> BUF(*)
                                                                                      14
    INTEGER FH, COUNT, DATATYPE, STATUS(MPI_STATUS_SIZE), IERROR
                                                                                       15
{void MPI::File::Read(void* buf, int count, const MPI::Datatype& datatype,
                                                                                       16
              MPI::Status& status) (binding deprecated, see Section 15.2) }
                                                                                       17
                                                                                       18
{void MPI::File::Read(void* buf, int count, const MPI::Datatype& datatype)
                                                                                       19
              (binding deprecated, see Section 15.2) }
                                                                                      20
    MPI_FILE_READ reads a file using the individual file pointer.
                                                                                      21
                                                                                      22
Example 13.2 The following Fortran code fragment is an example of reading a file until
                                                                                      23
the end of file is reached:
                                                                                       24
    Read a preexisting input file until all data has been read.
                                                                                       26
    Call routine "process_input" if all requested data is read.
                                                                                      27
    The Fortran 90 "exit" statement exits the loop.
                                                                                      28
                                                                                      29
                 bufsize, numread, totprocessed, status(MPI_STATUS_SIZE)
      integer
                                                                                      30
      parameter (bufsize=100)
                                                                                       31
      real
                 localbuffer(bufsize)
                                                                                       33
      call MPI_FILE_OPEN( MPI_COMM_WORLD, 'myoldfile', &
                                                                                      34
                            MPI_MODE_RDONLY, MPI_INFO_NULL, myfh, ierr )
                                                                                      35
      call MPI_FILE_SET_VIEW( myfh, 0, MPI_REAL, MPI_REAL, 'native', &
                                                                                      36
                            MPI_INFO_NULL, ierr )
                                                                                      37
      totprocessed = 0
                                                                                       38
      do
                                                                                       39
         call MPI_FILE_READ( myfh, localbuffer, bufsize, MPI_REAL, &
                                status, ierr )
                                                                                       41
         call MPI_GET_COUNT( status, MPI_REAL, numread, ierr )
                                                                                      42
         call process_input( localbuffer, numread )
                                                                                       43
         totprocessed = totprocessed + numread
                                                                                       44
         if ( numread < bufsize ) exit
                                                                                       45
      enddo
                                                                                       46
      write(6,1001) numread, bufsize, totprocessed
```

```
1
            format( "No more data: read", I3, "and expected", I3, &
2
                      "Processed total of", I6, "before terminating job.")
3
4
            call MPI_FILE_CLOSE( myfh, ierr )
5
6
     MPI_FILE_READ_ALL(fh, buf, count, datatype, status)
8
9
       INOUT
                                             file handle (handle)
10
       OUT
                 buf
                                             initial address of buffer (choice)
11
       IN
                 count
                                             number of elements in buffer (integer)
12
       IN
                                             datatype of each buffer element (handle)
13
                 datatype
14
       OUT
                                             status object (Status)
                 status
15
16
     int MPI_File_read_all(MPI_File fh, void *buf, int count,
17
                    MPI_Datatype datatype, MPI_Status *status)
18
19
     MPI_FILE_READ_ALL(FH, BUF, COUNT, DATATYPE, STATUS, IERROR)
20
          <tvpe> BUF(*)
21
          INTEGER FH, COUNT, DATATYPE, STATUS(MPI_STATUS_SIZE), IERROR
22
     {void MPI::File::Read_all(void* buf, int count,
23
                     const MPI::Datatype& datatype, MPI::Status& status) (binding
24
                     deprecated, see Section 15.2) }
25
26
     {void MPI::File::Read_all(void* buf, int count,
27
                     const MPI::Datatype& datatype) (binding deprecated, see
28
                     Section 15.2) }
29
          MPI_FILE_READ_ALL is a collective version of the blocking MPI_FILE_READ interface.
30
31
32
     MPI_FILE_WRITE(fh, buf, count, datatype, status)
33
       INOUT
                 fh
                                             file handle (handle)
34
35
       IN
                 buf
                                             initial address of buffer (choice)
36
       IN
                 count
                                             number of elements in buffer (integer)
37
       IN
                 datatype
                                             datatype of each buffer element (handle)
38
39
       OUT
                 status
                                             status object (Status)
40
41
     int MPI_File_write(MPI_File fh, void *buf, int count,
42
                    MPI_Datatype datatype, MPI_Status *status)
43
     MPI_FILE_WRITE(FH, BUF, COUNT, DATATYPE, STATUS, IERROR)
44
          <type> BUF(*)
45
          INTEGER FH, COUNT, DATATYPE, STATUS(MPI_STATUS_SIZE), IERROR
46
47
```

```
{void MPI::File::Write(const void* buf, int count,
               const MPI::Datatype& datatype, MPI::Status& status) (binding
               deprecated, see Section 15.2) }
{void MPI::File::Write(const void* buf, int count,
               const MPI::Datatype& datatype) (binding deprecated, see
               Section 15.2) \}
    MPI_FILE_WRITE writes a file using the individual file pointer.
MPI_FILE_WRITE_ALL(fh, buf, count, datatype, status)
                                                                                           11
  INOUT
                                                                                           12
                                        file handle (handle)
                                                                                           13
  IN
           buf
                                        initial address of buffer (choice)
                                                                                           14
  IN
           count
                                        number of elements in buffer (integer)
                                                                                           15
                                                                                           16
  IN
           datatype
                                        datatype of each buffer element (handle)
                                                                                           17
  OUT
           status
                                        status object (Status)
                                                                                           18
                                                                                           19
int MPI_File_write_all(MPI_File fh, void *buf, int count,
                                                                                           20
               MPI_Datatype datatype, MPI_Status *status)
                                                                                           21
                                                                                           22
MPI_FILE_WRITE_ALL(FH, BUF, COUNT, DATATYPE, STATUS, IERROR)
                                                                                           23
    <type> BUF(*)
                                                                                           24
    INTEGER FH, COUNT, DATATYPE, STATUS(MPI_STATUS_SIZE), IERROR
{void MPI::File::Write_all(const void* buf, int count,
                                                                                           26
               const MPI::Datatype& datatype, MPI::Status& status) (binding
                                                                                           27
               deprecated, see Section 15.2) }
                                                                                           28
                                                                                           29
{void MPI::File::Write_all(const void* buf, int count,
                                                                                           30
               const MPI::Datatype& datatype) (binding deprecated, see
                                                                                           31
               Section 15.2)
    MPI_FILE_WRITE_ALL is a collective version of the blocking MPI_FILE_WRITE inter-
face.
                                                                                           34
                                                                                           35
                                                                                           36
MPI_FILE_IREAD(fh, buf, count, datatype, request)
                                                                                           37
  INOUT
           fh
                                        file handle (handle)
                                                                                           38
                                                                                           39
  OUT
           buf
                                        initial address of buffer (choice)
  IN
                                        number of elements in buffer (integer)
           count
                                                                                           41
  IN
           datatype
                                        datatype of each buffer element (handle)
                                                                                           42
                                                                                           43
  OUT
           request
                                        request object (handle)
                                                                                           44
                                                                                           45
int MPI_File_iread(MPI_File fh, void *buf, int count,
                                                                                           46
               MPI_Datatype datatype, MPI_Request *request)
                                                                                           47
MPI_FILE_IREAD(FH, BUF, COUNT, DATATYPE, REQUEST, IERROR)
```

```
1
         <type> BUF(*)
2
         INTEGER FH, COUNT, DATATYPE, REQUEST, IERROR
     {MPI::Request MPI::File::Iread(void* buf, int count,
                    const MPI::Datatype& datatype) (binding deprecated, see
5
                    Section 15.2) }
6
7
         MPI_FILE_IREAD is a nonblocking version of the MPI_FILE_READ interface.
8
9
     Example 13.3 The following Fortran code fragment illustrates file pointer update seman-
10
     tics:
11
         Read the first twenty real words in a file into two local
12
         buffers. Note that when the first MPI_FILE_IREAD returns,
13
         the file pointer has been updated to point to the
14
         eleventh real word in the file.
15
16
            integer
                       bufsize, req1, req2
17
            integer, dimension(MPI_STATUS_SIZE) :: status1, status2
            parameter (bufsize=10)
19
           real
                       buf1(bufsize), buf2(bufsize)
20
21
            call MPI_FILE_OPEN( MPI_COMM_WORLD, 'myoldfile', &
22
                                  MPI_MODE_RDONLY, MPI_INFO_NULL, myfh, ierr )
23
            call MPI_FILE_SET_VIEW( myfh, 0, MPI_REAL, MPI_REAL, 'native', &
24
                                 MPI_INFO_NULL, ierr )
            call MPI_FILE_IREAD( myfh, buf1, bufsize, MPI_REAL, &
26
                                   req1, ierr )
27
            call MPI_FILE_IREAD( myfh, buf2, bufsize, MPI_REAL, &
28
                                   req2, ierr )
29
30
            call MPI_WAIT( req1, status1, ierr )
31
            call MPI_WAIT( req2, status2, ierr )
33
34
            call MPI_FILE_CLOSE( myfh, ierr )
35
36
37
     MPI_FILE_IWRITE(fh, buf, count, datatype, request)
38
       INOUT
                fh
                                            file handle (handle)
39
       IN
                buf
                                            initial address of buffer (choice)
41
       IN
                count
                                            number of elements in buffer (integer)
42
       IN
                datatype
                                            datatype of each buffer element (handle)
43
44
       OUT
                request
                                            request object (handle)
45
46
     int MPI_File_iwrite(MPI_File fh, void *buf, int count,
47
                    MPI_Datatype datatype, MPI_Request *request)
```

```
MPI_FILE_IWRITE(FH, BUF, COUNT, DATATYPE, REQUEST, IERROR)
                                                                                            2
     <type> BUF(*)
    INTEGER FH, COUNT, DATATYPE, REQUEST, IERROR
{MPI::Request MPI::File::Iwrite(const void* buf, int count,
               const MPI::Datatype& datatype) (binding deprecated, see
               Section 15.2)
    MPI_FILE_IWRITE is a nonblocking version of the MPI_FILE_WRITE interface.
MPI_FILE_SEEK(fh, offset, whence)
                                                                                           11
  INOUT
                                                                                           12
            fh
                                        file handle (handle)
                                                                                           13
  IN
            offset
                                        file offset (integer)
                                                                                           14
  IN
           whence
                                        update mode (state)
                                                                                           15
                                                                                           16
int MPI_File_seek(MPI_File fh, MPI_Offset offset, int whence)
                                                                                           18
MPI_FILE_SEEK(FH, OFFSET, WHENCE, IERROR)
                                                                                           19
    INTEGER FH, WHENCE, IERROR
                                                                                           20
    INTEGER(KIND=MPI_OFFSET_KIND) OFFSET
                                                                                           21
{void MPI::File::Seek(MPI::Offset offset, int whence) (binding deprecated, see
                                                                                           22
                                                                                           23
               Section 15.2) }
                                                                                           24
    MPI_FILE_SEEK updates the individual file pointer according to whence, which has the
                                                                                           25
following possible values:
                                                                                           26
                                                                                           27
   • MPI_SEEK_SET: the pointer is set to offset
                                                                                           28
   • MPI_SEEK_CUR: the pointer is set to the current pointer position plus offset
                                                                                           29
                                                                                           30
   • MPI_SEEK_END: the pointer is set to the end of file plus offset
                                                                                           31
    The offset can be negative, which allows seeking backwards. It is erroneous to seek to
                                                                                           33
a negative position in the view.
                                                                                           34
                                                                                           35
MPI_FILE_GET_POSITION(fh, offset)
                                                                                           36
                                                                                           37
  IN
            fh
                                        file handle (handle)
                                                                                           38
  OUT
           offset
                                        offset of individual pointer (integer)
                                                                                           39
int MPI_File_get_position(MPI_File fh, MPI_Offset *offset)
                                                                                           41
                                                                                           42
MPI_FILE_GET_POSITION(FH, OFFSET, IERROR)
                                                                                           43
     INTEGER FH, IERROR
                                                                                           44
     INTEGER(KIND=MPI_OFFSET_KIND) OFFSET
                                                                                           45
{MPI::Offset MPI::File::Get_position() const (binding deprecated, see
                                                                                           46
               Section 15.2) }
                                                                                           47
```

MPI\_FILE\_GET\_POSITION returns, in offset, the current position of the individual file pointer in etype units relative to the current view.

.

Advice to users. The offset can be used in a future call to MPI\_FILE\_SEEK using whence = MPI\_SEEK\_SET to return to the current position. To set the displacement to the current file pointer position, first convert offset into an absolute byte position using MPI\_FILE\_GET\_BYTE\_OFFSET, then call MPI\_FILE\_SET\_VIEW with the resulting displacement. (End of advice to users.)

# MPI\_FILE\_GET\_BYTE\_OFFSET(fh, offset, disp)

```
IN fh file handle (handle)
IN offset offset (integer)
OUT disp absolute byte position of offset (integer)
```

```
MPI_FILE_GET_BYTE_OFFSET(FH, OFFSET, DISP, IERROR)

INTEGER FH, IERROR

INTEGER(KIND=MPI_OFFSET_KIND) OFFSET, DISP
```

MPI\_FILE\_GET\_BYTE\_OFFSET converts a view-relative offset into an absolute byte position. The absolute byte position (from the beginning of the file) of offset relative to the current view of fh is returned in disp.

### 13.4.4 Data Access with Shared File Pointers

MPI maintains exactly one shared file pointer per collective MPI\_FILE\_OPEN (shared among processes in the communicator group). The current value of this pointer implicitly specifies the offset in the data access routines described in this section. These routines only use and update the shared file pointer maintained by MPI. The individual file pointers are not used nor updated.

The shared file pointer routines have the same semantics as the data access with explicit offset routines described in Section 13.4.2, page 407, with the following modifications:

- the offset is defined to be the current value of the MPI-maintained shared file pointer,
- the effect of multiple calls to shared file pointer routines is defined to behave as if the calls were serialized, and
- the use of shared file pointer routines is erroneous unless all processes use the same file view.

For the noncollective shared file pointer routines, the serialization ordering is not deterministic. The user needs to use other synchronization means to enforce a specific order.

After a shared file pointer operation is initiated, the shared file pointer is updated to point to the next etype after the last one that will be accessed. The file pointer is updated relative to the current view of the file.

Noncollective Operations

```
MPI_FILE_READ_SHARED(fh, buf, count, datatype, status)
```

INOUT	fh	file handle (handle)
OUT	buf	initial address of buffer (choice)
IN	count	number of elements in buffer (integer)
IN	datatype	datatype of each buffer element (handle)
OUT	status	status object (Status)

INTEGER FH, COUNT, DATATYPE, STATUS(MPI\_STATUS\_SIZE), IERROR

MPI\_FILE\_READ\_SHARED reads a file using the shared file pointer.

## MPI\_FILE\_WRITE\_SHARED(fh, buf, count, datatype, status)

INOUT	fh	file handle (handle)
IN	buf	initial address of buffer (choice)
IN	count	number of elements in buffer (integer)
IN	datatype	datatype of each buffer element (handle)
OUT	status	status object (Status)

```
1
     {void MPI::File::Write_shared(const void* buf, int count,
2
                     const MPI::Datatype& datatype, MPI::Status& status) (binding
3
                     deprecated, see Section 15.2) }
4
     {void MPI::File::Write_shared(const void* buf, int count,
5
                     const MPI::Datatype& datatype) (binding deprecated, see
6
                     Section 15.2) }
7
8
          MPI_FILE_WRITE_SHARED writes a file using the shared file pointer.
9
10
     MPI_FILE_IREAD_SHARED(fh, buf, count, datatype, request)
11
12
       INOUT
                 fh
                                             file handle (handle)
13
       OUT
                 buf
                                             initial address of buffer (choice)
14
       IN
                 count
                                             number of elements in buffer (integer)
15
16
                                             datatype of each buffer element (handle)
       IN
                 datatype
17
       OUT
                 request
                                             request object (handle)
18
19
     int MPI_File_iread_shared(MPI_File fh, void *buf, int count,
20
                    MPI_Datatype datatype, MPI_Request *request)
21
22
     MPI_FILE_IREAD_SHARED(FH, BUF, COUNT, DATATYPE, REQUEST, IERROR)
23
          <type> BUF(*)
24
          INTEGER FH, COUNT, DATATYPE, REQUEST, IERROR
25
     {MPI::Request MPI::File::Iread_shared(void* buf, int count,
26
                     const MPI::Datatype& datatype) (binding deprecated, see
27
                     Section 15.2) }
28
29
          MPI_FILE_IREAD_SHARED is a nonblocking version of the MPI_FILE_READ_SHARED
30
     interface.
31
32
     MPI_FILE_IWRITE_SHARED(fh, buf, count, datatype, request)
33
34
       INOUT
                                             file handle (handle)
                 fh
35
       IN
                 buf
                                             initial address of buffer (choice)
36
37
       IN
                 count
                                             number of elements in buffer (integer)
38
       IN
                 datatype
                                             datatype of each buffer element (handle)
39
       OUT
                 request
                                             request object (handle)
40
41
     int MPI_File_iwrite_shared(MPI_File fh, void *buf, int count,
42
                    MPI_Datatype datatype, MPI_Request *request)
43
44
     MPI_FILE_IWRITE_SHARED(FH, BUF, COUNT, DATATYPE, REQUEST, IERROR)
45
          <type> BUF(*)
46
          INTEGER FH, COUNT, DATATYPE, REQUEST, IERROR
47
```

MPI\_FILE\_IWRITE\_SHARED is a nonblocking version of the MPI\_FILE\_WRITE\_SHARED interface.

## Collective Operations

The semantics of a collective access using a shared file pointer is that the accesses to the file will be in the order determined by the ranks of the processes within the group. For each process, the location in the file at which data is accessed is the position at which the shared file pointer would be after all processes whose ranks within the group less than that of this process had accessed their data. In addition, in order to prevent subsequent shared offset accesses by the same processes from interfering with this collective access, the call might return only after all the processes within the group have initiated their accesses. When the call returns, the shared file pointer points to the next etype accessible, according to the file view used by all processes, after the last etype requested.

Advice to users. There may be some programs in which all processes in the group need to access the file using the shared file pointer, but the program may not require that data be accessed in order of process rank. In such programs, using the shared ordered routines (e.g., MPI\_FILE\_WRITE\_ORDERED rather than MPI\_FILE\_WRITE\_SHARED) may enable an implementation to optimize access, improving performance. (End of advice to users.)

Advice to implementors. Accesses to the data requested by all processes do not have to be serialized. Once all processes have issued their requests, locations within the file for all accesses can be computed, and accesses can proceed independently from each other, possibly in parallel. (End of advice to implementors.)

#### MPI\_FILE\_READ\_ORDERED(fh, buf, count, datatype, status)

```
INOUT fh file handle (handle)

OUT buf initial address of buffer (choice)

IN count number of elements in buffer (integer)

IN datatype datatype of each buffer element (handle)

OUT status status object (Status)
```

```
1
     {void MPI::File::Read_ordered(void* buf, int count,
2
                     const MPI::Datatype& datatype, MPI::Status& status) (binding
3
                     deprecated, see Section 15.2) }
4
     {void MPI::File::Read_ordered(void* buf, int count,
5
                     const MPI::Datatype& datatype) (binding deprecated, see
6
                    Section 15.2) }
7
8
          MPI_FILE_READ_ORDERED is a collective version of the MPI_FILE_READ_SHARED
9
     interface.
10
11
     MPI_FILE_WRITE_ORDERED(fh, buf, count, datatype, status)
12
13
       INOUT
                 fh
                                             file handle (handle)
14
       IN
                 buf
                                             initial address of buffer (choice)
15
       IN
                 count
                                             number of elements in buffer (integer)
16
17
       IN
                 datatype
                                             datatype of each buffer element (handle)
18
       OUT
                                             status object (Status)
                 status
19
20
     int MPI_File_write_ordered(MPI_File fh, void *buf, int count,
21
                    MPI_Datatype datatype, MPI_Status *status)
22
     MPI_FILE_WRITE_ORDERED(FH, BUF, COUNT, DATATYPE, STATUS, IERROR)
23
24
          <type> BUF(*)
          INTEGER FH, COUNT, DATATYPE, STATUS(MPI_STATUS_SIZE), IERROR
25
26
     {void MPI::File::Write_ordered(const void* buf, int count,
27
                    const MPI::Datatype& datatype, MPI::Status& status) (binding
28
                    deprecated, see Section 15.2) }
29
     {void MPI::File::Write_ordered(const void* buf, int count,
30
31
                     const MPI::Datatype& datatype) (binding deprecated, see
32
                     Section 15.2) }
33
          MPI_FILE_WRITE_ORDERED is a collective version of the MPI_FILE_WRITE_SHARED
34
     interface.
35
36
     Seek
37
38
     If MPI_MODE_SEQUENTIAL mode was specified when the file was opened, it is erroneous
39
     to call the following two routines (MPI_FILE_SEEK_SHARED and
40
     MPI_FILE_GET_POSITION_SHARED).
41
42
     MPI_FILE_SEEK_SHARED(fh, offset, whence)
43
44
       INOUT
                 fh
                                             file handle (handle)
45
       IN
                 offset
                                             file offset (integer)
46
       IN
                 whence
                                             update mode (state)
47
```

int MPI\_File\_seek\_shared(MPI\_File fh, MPI\_Offset offset, int whence)
MPI\_FILE\_SEEK\_SHARED(FH, OFFSET, WHENCE, IERROR)
 INTEGER FH, WHENCE, IERROR
 INTEGER(KIND=MPI\_OFFSET\_KIND) OFFSET
{void MPI::File::Seek\_shared(MPI::Offset offset, int whence) (binding)}

MPI\_FILE\_SEEK\_SHARED updates the shared file pointer according to whence, which has the following possible values:

• MPI\_SEEK\_SET: the pointer is set to offset

deprecated, see Section 15.2) }

- MPI\_SEEK\_CUR: the pointer is set to the current pointer position plus offset
- MPI\_SEEK\_END: the pointer is set to the end of file plus offset

MPI\_FILE\_SEEK\_SHARED is collective; all the processes in the communicator group associated with the file handle fh must call MPI\_FILE\_SEEK\_SHARED with the same values for offset and whence.

The offset can be negative, which allows seeking backwards. It is erroneous to seek to a negative position in the view.

## MPI\_FILE\_GET\_POSITION\_SHARED(fh, offset)

```
IN fh file handle (handle)OUT offset of shared pointer (integer)
```

int MPI\_File\_get\_position\_shared(MPI\_File fh, MPI\_Offset \*offset)

```
MPI_FILE_GET_POSITION_SHARED(FH, OFFSET, IERROR)
INTEGER FH, IERROR
INTEGER(KIND=MPI_OFFSET_KIND) OFFSET
```

```
{MPI::Offset MPI::File::Get_position_shared() const (binding deprecated, see Section 15.2) }
```

MPI\_FILE\_GET\_POSITION\_SHARED returns, in offset, the current position of the shared file pointer in etype units relative to the current view.

Advice to users. The offset can be used in a future call to MPI\_FILE\_SEEK\_SHARED using whence = MPI\_SEEK\_SET to return to the current position. To set the displacement to the current file pointer position, first convert offset into an absolute byte position using MPI\_FILE\_GET\_BYTE\_OFFSET, then call MPI\_FILE\_SET\_VIEW with the resulting displacement. (End of advice to users.)

### 13.4.5 Split Collective Data Access Routines

MPI provides a restricted form of "nonblocking collective" I/O operations for all data accesses using split collective data access routines. These routines are referred to as "split" collective routines because a single collective operation is split in two: a begin routine and

an end routine. The begin routine begins the operation, much like a nonblocking data access (e.g., MPI\_FILE\_IREAD). The end routine completes the operation, much like the matching test or wait (e.g., MPI\_WAIT). As with nonblocking data access operations, the user must not use the buffer passed to a begin routine while the routine is outstanding; the operation must be completed with an end routine before it is safe to free buffers, etc.

Split collective data access operations on a file handle fh are subject to the semantic rules given below.

- On any MPI process, each file handle may have at most one active split collective operation at any time.
- Begin calls are collective over the group of processes that participated in the collective open and follow the ordering rules for collective calls.
- End calls are collective over the group of processes that participated in the collective open and follow the ordering rules for collective calls. Each end call matches the preceding begin call for the same collective operation. When an "end" call is made, exactly one unmatched "begin" call for the same operation must precede it.
- An implementation is free to implement any split collective data access routine using
  the corresponding blocking collective routine when either the begin call (e.g.,
  MPI\_FILE\_READ\_ALL\_BEGIN) or the end call (e.g., MPI\_FILE\_READ\_ALL\_END) is
  issued. The begin and end calls are provided to allow the user and MPI implementation
  to optimize the collective operation.
- Split collective operations do not match the corresponding regular collective operation. For example, in a single collective read operation, an MPI\_FILE\_READ\_ALL on one process does not match an MPI\_FILE\_READ\_ALL\_BEGIN/MPI\_FILE\_READ\_ALL\_END pair on another process.
- Split collective routines must specify a buffer in both the begin and end routines. By specifying the buffer that receives data in the end routine, we can avoid many (though not all) of the problems described in "A Problem with Register Optimization," Section 16.2.2, page 485.
- No collective I/O operations are permitted on a file handle concurrently with a split collective access on that file handle (i.e., between the begin and end of the access). That is

```
MPI_File_read_all_begin(fh, ...);
...
MPI_File_read_all(fh, ...);
...
MPI_File_read_all_end(fh, ...);
```

is erroneous.

• In a multithreaded implementation, any split collective begin and end operation called by a process must be called from the same thread. This restriction is made to simplify the implementation in the multithreaded case. (Note that we have already disallowed having two threads begin a split collective operation on the same file handle since only one split collective operation can be active on a file handle at any time.)

The arguments for these routines have the same meaning as for the equivalent collective versions (e.g., the argument definitions for MPI\_FILE\_READ\_ALL\_BEGIN and MPI\_FILE\_READ\_ALL\_END are equivalent to the arguments for MPI\_FILE\_READ\_ALL). The begin routine (e.g., MPI\_FILE\_READ\_ALL\_BEGIN) begins a split collective operation that, when completed with the matching end routine (i.e., MPI\_FILE\_READ\_ALL\_END) produces the result as defined for the equivalent collective routine (i.e., MPI\_FILE\_READ\_ALL).

For the purpose of consistency semantics (Section 13.6.1, page 437), a matched pair of split collective data access operations (e.g., MPI\_FILE\_READ\_ALL\_BEGIN and MPI\_FILE\_READ\_ALL\_END) compose a single data access.

```
MPI_FILE_READ_AT_ALL_BEGIN(fh, offset, buf, count, datatype)
```

```
    IN fh file handle (handle)
    IN offset file offset (integer)
    OUT buf initial address of buffer (choice)
    IN count number of elements in buffer (integer)
    IN datatype datatype of each buffer element (handle)
```

#### MPI\_FILE\_READ\_AT\_ALL\_END(fh, buf, status)

```
IN fh file handle (handle)

OUT buf initial address of buffer (choice)

OUT status status object (Status)
```

int MPI\_File\_read\_at\_all\_end(MPI\_File fh, void \*buf, MPI\_Status \*status)

```
1
     {void MPI::File::Read_at_all_end(void* buf) (binding deprecated, see Section 15.2)
2
                     }
3
4
5
     MPI_FILE_WRITE_AT_ALL_BEGIN(fh, offset, buf, count, datatype)
6
       INOUT
                 fh
                                             file handle (handle)
7
       IN
                 offset
8
                                             file offset (integer)
9
       IN
                 buf
                                             initial address of buffer (choice)
10
       IN
                 count
                                             number of elements in buffer (integer)
11
12
       IN
                                             datatype of each buffer element (handle)
                 datatype
13
14
     int MPI_File_write_at_all_begin(MPI_File fh, MPI_Offset offset, void *buf,
15
                    int count, MPI_Datatype datatype)
16
     MPI_FILE_WRITE_AT_ALL_BEGIN(FH, OFFSET, BUF, COUNT, DATATYPE, IERROR)
17
          <type> BUF(*)
18
          INTEGER FH, COUNT, DATATYPE, IERROR
19
          INTEGER(KIND=MPI_OFFSET_KIND) OFFSET
20
21
     {void MPI::File::Write_at_all_begin(MPI::Offset offset, const void* buf,
22
                     int count, const MPI::Datatype& datatype) (binding deprecated, see
23
                     Section 15.2)
24
25
26
     MPI_FILE_WRITE_AT_ALL_END(fh, buf, status)
27
       INOUT
                 fh
                                             file handle (handle)
28
29
       IN
                 buf
                                             initial address of buffer (choice)
30
       OUT
                                             status object (Status)
                 status
31
32
     int MPI_File_write_at_all_end(MPI_File fh, void *buf, MPI_Status *status)
33
34
     MPI_FILE_WRITE_AT_ALL_END(FH, BUF, STATUS, IERROR)
35
          <type> BUF(*)
36
          INTEGER FH, STATUS(MPI_STATUS_SIZE), IERROR
37
     {void MPI::File::Write_at_all_end(const void* buf, MPI::Status& status)
38
                     (binding deprecated, see Section 15.2) }
39
40
     {void MPI::File::Write_at_all_end(const void* buf) (binding deprecated, see
41
                     Section 15.2)
42
43
44
```

```
MPI_FILE_READ_ALL_BEGIN(fh, buf, count, datatype)
                                                                                           2
  INOUT
           fh
                                        file handle (handle)
  OUT
           buf
                                        initial address of buffer (choice)
  IN
           count
                                        number of elements in buffer (integer)
  IN
                                        datatype of each buffer element (handle)
           datatype
int MPI_File_read_all_begin(MPI_File fh, void *buf, int count,
               MPI_Datatype datatype)
                                                                                           11
MPI_FILE_READ_ALL_BEGIN(FH, BUF, COUNT, DATATYPE, IERROR)
                                                                                           12
    <type> BUF(*)
                                                                                           13
    INTEGER FH, COUNT, DATATYPE, IERROR
                                                                                           14
{void MPI::File::Read_all_begin(void* buf, int count,
                                                                                           15
               const MPI::Datatype& datatype) (binding deprecated, see
                                                                                           16
               Section 15.2) }
                                                                                           18
                                                                                           19
MPI_FILE_READ_ALL_END(fh, buf, status)
                                                                                           20
                                                                                           21
  INOUT
           fh
                                        file handle (handle)
                                                                                           22
  OUT
           buf
                                        initial address of buffer (choice)
                                                                                           23
  OUT
           status
                                        status object (Status)
                                                                                           24
                                                                                           26
int MPI_File_read_all_end(MPI_File fh, void *buf, MPI_Status *status)
                                                                                           27
MPI_FILE_READ_ALL_END(FH, BUF, STATUS, IERROR)
                                                                                           28
    <type> BUF(*)
                                                                                           29
    INTEGER FH, STATUS (MPI_STATUS_SIZE), IERROR
                                                                                           30
                                                                                           31
{void MPI::File::Read_all_end(void* buf, MPI::Status& status) (binding
               deprecated, see Section 15.2) }
{void MPI::File::Read_all_end(void* buf) (binding deprecated, see Section 15.2) }
                                                                                           34
                                                                                           35
                                                                                           36
MPI_FILE_WRITE_ALL_BEGIN(fh, buf, count, datatype)
                                                                                           37
                                                                                           38
  INOUT
           fh
                                        file handle (handle)
                                                                                           39
  IN
           buf
                                        initial address of buffer (choice)
  IN
                                        number of elements in buffer (integer)
                                                                                           41
           count
                                                                                           42
  IN
           datatype
                                        datatype of each buffer element (handle)
                                                                                           43
                                                                                           44
int MPI_File_write_all_begin(MPI_File fh, void *buf, int count,
                                                                                           45
               MPI_Datatype datatype)
                                                                                           46
MPI_FILE_WRITE_ALL_BEGIN(FH, BUF, COUNT, DATATYPE, IERROR)
    <type> BUF(*)
```

```
1
          INTEGER FH, COUNT, DATATYPE, IERROR
2
     {void MPI::File::Write_all_begin(const void* buf, int count,
3
                    const MPI::Datatype& datatype) (binding deprecated, see
4
                    Section 15.2) }
5
6
7
     MPI_FILE_WRITE_ALL_END(fh, buf, status)
8
9
       INOUT
                                             file handle (handle)
                 fh
10
       IN
                 buf
                                             initial address of buffer (choice)
11
       OUT
                                             status object (Status)
                 status
12
13
14
     int MPI_File_write_all_end(MPI_File fh, void *buf, MPI_Status *status)
15
     MPI_FILE_WRITE_ALL_END(FH, BUF, STATUS, IERROR)
16
          <type> BUF(*)
17
          INTEGER FH, STATUS(MPI_STATUS_SIZE), IERROR
18
19
     {void MPI::File::Write_all_end(const void* buf, MPI::Status& status)
20
                     (binding deprecated, see Section 15.2) }
21
     {void MPI::File::Write_all_end(const void* buf) (binding deprecated, see
22
                    Section 15.2) }
23
24
25
     MPI_FILE_READ_ORDERED_BEGIN(fh, buf, count, datatype)
26
27
       INOUT
                 fh
                                             file handle (handle)
28
       OUT
                 buf
                                             initial address of buffer (choice)
29
       IN
                 count
                                             number of elements in buffer (integer)
30
31
       IN
                 datatype
                                             datatype of each buffer element (handle)
32
33
     int MPI_File_read_ordered_begin(MPI_File fh, void *buf, int count,
34
                    MPI_Datatype datatype)
35
     MPI_FILE_READ_ORDERED_BEGIN(FH, BUF, COUNT, DATATYPE, IERROR)
36
          <type> BUF(*)
37
          INTEGER FH, COUNT, DATATYPE, IERROR
38
39
     {void MPI::File::Read_ordered_begin(void* buf, int count,
40
                    const MPI::Datatype& datatype) (binding deprecated, see
41
                    Section 15.2) }
42
43
```

```
MPI_FILE_READ_ORDERED_END(fh, buf, status)
  INOUT
           fh
                                       file handle (handle)
  OUT
           buf
                                       initial address of buffer (choice)
  OUT
                                       status object (Status)
           status
int MPI_File_read_ordered_end(MPI_File fh, void *buf, MPI_Status *status)
MPI_FILE_READ_ORDERED_END(FH, BUF, STATUS, IERROR)
    <type> BUF(*)
    INTEGER FH, STATUS (MPI_STATUS_SIZE), IERROR
                                                                                          11
                                                                                         12
{void MPI::File::Read_ordered_end(void* buf, MPI::Status& status) (binding
                                                                                         13
               deprecated, see Section 15.2) }
                                                                                         14
{void MPI::File::Read_ordered_end(void* buf) (binding deprecated, see
                                                                                          15
               Section 15.2) }
                                                                                          16
                                                                                          18
MPI_FILE_WRITE_ORDERED_BEGIN(fh, buf, count, datatype)
                                                                                          19
                                                                                         20
  INOUT
           fh
                                       file handle (handle)
                                                                                         21
  IN
           buf
                                       initial address of buffer (choice)
                                                                                         22
                                                                                         23
  IN
           count
                                       number of elements in buffer (integer)
                                                                                         24
                                       datatype of each buffer element (handle)
  IN
           datatype
                                                                                         25
                                                                                          26
int MPI_File_write_ordered_begin(MPI_File fh, void *buf, int count,
                                                                                         27
               MPI_Datatype datatype)
                                                                                         28
                                                                                         29
MPI_FILE_WRITE_ORDERED_BEGIN(FH, BUF, COUNT, DATATYPE, IERROR)
                                                                                         30
    <type> BUF(*)
                                                                                          31
    INTEGER FH, COUNT, DATATYPE, IERROR
{void MPI::File::Write_ordered_begin(const void* buf, int count,
                                                                                         33
               const MPI::Datatype& datatype) (binding deprecated, see
                                                                                         34
               Section 15.2) }
                                                                                         35
                                                                                         36
                                                                                         37
MPI_FILE_WRITE_ORDERED_END(fh, buf, status)
                                                                                         38
  INOUT
           fh
                                       file handle (handle)
  IN
           buf
                                       initial address of buffer (choice)
                                                                                         41
  OUT
                                       status object (Status)
                                                                                         42
           status
                                                                                         43
                                                                                         44
int MPI_File_write_ordered_end(MPI_File fh, void *buf, MPI_Status *status)
                                                                                         45
MPI_FILE_WRITE_ORDERED_END(FH, BUF, STATUS, IERROR)
                                                                                         46
    <type> BUF(*)
                                                                                          47
    INTEGER FH, STATUS(MPI_STATUS_SIZE), IERROR
```

# 13.5 File Interoperability

At the most basic level, file interoperability is the ability to read the information previously written to a file—not just the bits of data, but the actual information the bits represent. MPI guarantees full interoperability within a single MPI environment, and supports increased interoperability outside that environment through the external data representation (Section 13.5.2, page 431) as well as the data conversion functions (Section 13.5.3, page 432).

Interoperability within a single MPI environment (which could be considered "operability") ensures that file data written by one MPI process can be read by any other MPI process, subject to the consistency constraints (see Section 13.6.1, page 437), provided that it would have been possible to start the two processes simultaneously and have them reside in a single MPI\_COMM\_WORLD. Furthermore, both processes must see the same data values at every absolute byte offset in the file for which data was written.

This single environment file interoperability implies that file data is accessible regardless of the number of processes.

There are three aspects to file interoperability:

- transferring the bits,
- converting between different file structures, and
- converting between different machine representations.

The first two aspects of file interoperability are beyond the scope of this standard, as both are highly machine dependent. However, transferring the bits of a file into and out of the MPI environment (e.g., by writing a file to tape) is required to be supported by all MPI implementations. In particular, an implementation must specify how familiar operations similar to POSIX cp, rm, and mv can be performed on the file. Furthermore, it is expected that the facility provided maintains the correspondence between absolute byte offsets (e.g., after possible file structure conversion, the data bits at byte offset 102 in the MPI environment are at byte offset 102 outside the MPI environment). As an example, a simple off-line conversion utility that transfers and converts files between the native file system and the MPI environment would suffice, provided it maintained the offset coherence mentioned above. In a high-quality implementation of MPI, users will be able to manipulate MPI files using the same or similar tools that the native file system offers for manipulating its files.

The remaining aspect of file interoperability, converting between different machine representations, is supported by the typing information specified in the etype and filetype. This facility allows the information in files to be shared between any two applications, regardless of whether they use MPI, and regardless of the machine architectures on which they run.

MPI supports multiple data representations: "native," "internal," and "external32." An implementation may support additional data representations. MPI also supports user-defined data representations (see Section 13.5.3, page 432). The "native" and "internal"

data representations are implementation dependent, while the "external32" representation is common to all MPI implementations and facilitates file interoperability. The data representation is specified in the *datarep* argument to MPI\_FILE\_SET\_VIEW.

Advice to users. MPI is not guaranteed to retain knowledge of what data representation was used when a file is written. Therefore, to correctly retrieve file data, an MPI application is responsible for specifying the same data representation as was used to create the file. (End of advice to users.)

"native" Data in this representation is stored in a file exactly as it is in memory. The advantage of this data representation is that data precision and I/O performance are not lost in type conversions with a purely homogeneous environment. The disadvantage is the loss of transparent interoperability within a heterogeneous MPI environment.

Advice to users. This data representation should only be used in a homogeneous MPI environment, or when the MPI application is capable of performing the data type conversions itself. (*End of advice to users*.)

Advice to implementors. When implementing read and write operations on top of MPI message-passing, the message data should be typed as MPI\_BYTE to ensure that the message routines do not perform any type conversions on the data. (End of advice to implementors.)

"internal" This data representation can be used for I/O operations in a homogeneous or heterogeneous environment; the implementation will perform type conversions if necessary. The implementation is free to store data in any format of its choice, with the restriction that it will maintain constant extents for all predefined datatypes in any one file. The environment in which the resulting file can be reused is implementation-defined and must be documented by the implementation.

Rationale. This data representation allows the implementation to perform I/O efficiently in a heterogeneous environment, though with implementation-defined restrictions on how the file can be reused. (*End of rationale*.)

Advice to implementors. Since "external32" is a superset of the functionality provided by "internal," an implementation may choose to implement "internal" as "external32." (End of advice to implementors.)

"external32" This data representation states that read and write operations convert all data from and to the "external32" representation defined in Section 13.5.2, page 431. The data conversion rules for communication also apply to these conversions (see Section 3.3.2, page 25-27, of the MPI-1 document). The data on the storage medium is always in this canonical representation, and the data in memory is always in the local process's native representation.

This data representation has several advantages. First, all processes reading the file in a heterogeneous MPI environment will automatically have the data converted to their respective native representations. Second, the file can be exported from one MPI environment and imported into any other MPI environment with the guarantee that the second environment will be able to read all the data in the file.

The disadvantage of this data representation is that data precision and I/O performance may be lost in data type conversions.

Advice to implementors. When implementing read and write operations on top of MPI message-passing, the message data should be converted to and from the "external32" representation in the client, and sent as type MPI\_BYTE. This will avoid possible double data type conversions and the associated further loss of precision and performance. (End of advice to implementors.)

## 13.5.1 Datatypes for File Interoperability

If the file data representation is other than "native," care must be taken in constructing etypes and filetypes. Any of the datatype constructor functions may be used; however, for those functions that accept displacements in bytes, the displacements must be specified in terms of their values in the file for the file data representation being used. MPI will interpret these byte displacements as is; no scaling will be done. The function

MPI\_FILE\_GET\_TYPE\_EXTENT can be used to calculate the extents of datatypes in the file. For etypes and filetypes that are portable datatypes (see Section 2.4, page 11), MPI will scale any displacements in the datatypes to match the file data representation. Datatypes passed as arguments to read/write routines specify the data layout in memory; therefore, they must always be constructed using displacements corresponding to displacements in memory.

Advice to users. One can logically think of the file as if it were stored in the memory of a file server. The etype and filetype are interpreted as if they were defined at this file server, by the same sequence of calls used to define them at the calling process. If the data representation is "native", then this logical file server runs on the same architecture as the calling process, so that these types define the same data layout on the file as they would define in the memory of the calling process. If the etype and filetype are portable datatypes, then the data layout defined in the file is the same as would be defined in the calling process memory, up to a scaling factor. The routine MPI\_FILE\_GET\_FILE\_EXTENT can be used to calculate this scaling factor. Thus, two equivalent, portable datatypes will define the same data layout in the file, even in a heterogeneous environment with "internal", "external32", or user defined data representations. Otherwise, the etype and filetype must be constructed so that their typemap and extent are the same on any architecture. This can be achieved if they have an explicit upper bound and lower bound (defined either using MPI\_LB and MPI\_UB markers, or using MPI\_TYPE\_CREATE\_RESIZED). This condition must also be fulfilled by any datatype that is used in the construction of the etype and filetype, if this datatype is replicated contiguously, either explicitly, by a call to

MPI\_TYPE\_CONTIGUOUS, or implictly, by a blocklength argument that is greater than one. If an etype or filetype is not portable, and has a typemap or extent that is architecture dependent, then the data layout specified by it on a file is implementation dependent.

File data representations other than "native" may be different from corresponding data representations in memory. Therefore, for these file data representations, it is important not to use hardwired byte offsets for file positioning, including the initial displacement that specifies the view. When a portable datatype (see Section 2.4,

page 11) is used in a data access operation, any holes in the datatype are scaled to match the data representation. However, note that this technique only works when all the processes that created the file view build their etypes from the same predefined datatypes. For example, if one process uses an etype built from MPI\_INT and another uses an etype built from MPI\_FLOAT, the resulting views may be nonportable because the relative sizes of these types may differ from one data representation to another. (End of advice to users.)

## MPI\_FILE\_GET\_TYPE\_EXTENT(fh, datatype, extent)

```
IN fh file handle (handle)IN datatype datatype (handle)OUT extent datatype extent (integer)
```

```
MPI_FILE_GET_TYPE_EXTENT(FH, DATATYPE, EXTENT, IERROR)
INTEGER FH, DATATYPE, IERROR
INTEGER(KIND=MPI_ADDRESS_KIND) EXTENT
```

```
{MPI::Aint MPI::File::Get_type_extent(const MPI::Datatype& datatype) const (binding deprecated, see Section 15.2) }
```

Returns the extent of datatype in the file fh. This extent will be the same for all processes accessing the file fh. If the current view uses a user-defined data representation (see Section 13.5.3, page 432), MPI uses the dtype\_file\_extent\_fn callback to calculate the extent.

Advice to implementors. In the case of user-defined data representations, the extent of a derived datatype can be calculated by first determining the extents of the predefined datatypes in this derived datatype using dtype\_file\_extent\_fn (see Section 13.5.3, page 432). (End of advice to implementors.)

## 13.5.2 External Data Representation: "external32"

All MPI implementations are required to support the data representation defined in this section. Support of optional datatypes (e.g., MPI\_INTEGER2) is not required.

All floating point values are in big-endian IEEE format [27] of the appropriate size. Floating point values are represented by one of three IEEE formats. These are the IEEE "Single," "Double," and "Double Extended" formats, requiring 4, 8 and 16 bytes of storage, respectively. For the IEEE "Double Extended" formats, MPI specifies a Format Width of 16 bytes, with 15 exponent bits, bias = +16383, 112 fraction bits, and an encoding analogous to the "Double" format. All integral values are in two's complement big-endian format. Big-endian means most significant byte at lowest address byte. For C \_Bool, Fortran LOGICAL and C++ bool, 0 implies false and nonzero implies true. C float \_Complex, double \_Complex and long double \_Complex as well as Fortran COMPLEX and DOUBLE COMPLEX are represented by a pair of floating point format values for the real and imaginary components.

Characters are in ISO 8859-1 format [28]. Wide characters (of type MPI\_WCHAR) are in Unicode format [47].

All signed numerals (e.g., MPI\_INT, MPI\_REAL) have the sign bit at the most significant bit. MPI\_COMPLEX and MPI\_DOUBLE\_COMPLEX have the sign bit of the real and imaginary parts at the most significant bit of each part.

According to IEEE specifications [27], the "NaN" (not a number) is system dependent. It should not be interpreted within MPI as anything other than "NaN."

Advice to implementors. The MPI treatment of "NaN" is similar to the approach used in XDR (see ftp://ds.internic.net/rfc/rfc1832.txt). (End of advice to implementors.)

All data is byte aligned, regardless of type. All data items are stored contiguously in the file (if the file view is contiguous).

Advice to implementors. All bytes of LOGICAL and bool must be checked to determine the value. (End of advice to implementors.)

Advice to users. The type MPI\_PACKED is treated as bytes and is not converted. The user should be aware that MPI\_PACK has the option of placing a header in the beginning of the pack buffer. (*End of advice to users*.)

The size of the predefined datatypes returned from MPI\_TYPE\_CREATE\_F90\_REAL, MPI\_TYPE\_CREATE\_F90\_COMPLEX, and MPI\_TYPE\_CREATE\_F90\_INTEGER are defined in Section 16.2.5, page 493.

Advice to implementors. When converting a larger size integer to a smaller size integer, only the less significant bytes are moved. Care must be taken to preserve the sign bit value. This allows no conversion errors if the data range is within the range of the smaller size integer. (End of advice to implementors.)

Table 13.2 specifies the sizes of predefined datatypes in "external32" format.

### 13.5.3 User-Defined Data Representations

There are two situations that cannot be handled by the required representations:

- 1. a user wants to write a file in a representation unknown to the implementation, and
- 2. a user wants to read a file written in a representation unknown to the implementation.

User-defined data representations allow the user to insert a third party converter into the I/O stream to do the data representation conversion.

ype	Length	Optional Type	Length
PI_PACKED	1	MPI_INTEGER1	1
PI_BYTE	1	MPI_INTEGER2	2
PI_CHAR	1	MPI_INTEGER4	4
PI_UNSIGNED_CHAR	1	MPI_INTEGER8	8
PI_SIGNED_CHAR	1	MPI_INTEGER16	16
PI_WCHAR	2		
PI_SHORT	2	MPI_REAL2	2
PI_UNSIGNED_SHORT	2	MPI_REAL4	4
PI_INT	4	MPI_REAL8	8
PI_UNSIGNED	4	MPI_REAL16	16
PI_LONG	4		
PI_UNSIGNED_LONG	4	MPI_COMPLEX4	2*2
PI_LONG_LONG_INT	8	MPI_COMPLEX8	2*4
PI_UNSIGNED_LONG_LONG	8	MPI_COMPLEX16	2*8
PI_FLOAT	4	MPI_COMPLEX32	2*16
PI_DOUBLE	8		
PI_LONG_DOUBLE	16		
		[Publisher's comment: See MPI-2.	2 errata, ]
PI_C_BOOL	4	[because the value on this line may	y be wrong.]
PI_INT8_T	1		
PI_INT16_T	2		
PI_INT32_T	4		
PI_INT64_T	8		
PI_UINT8_T	1		
PI_UINT16_T	2		
PI_UINT32_T	4		
PI_UINT64_T	8		
PI_AINT	8		
PI_OFFSET	8		
PI_C_COMPLEX	2*4		
PI_C_FLOAT_COMPLEX	2*4		
PI_C_DOUBLE_COMPLEX	2*8		
PI_C_LONG_DOUBLE_COMPLEX	2*16		
PI_CHARACTER	1		
PI_LOGICAL	4		
PI_INTEGER	4		
PI_REAL	4		
<del>-</del>	8		
PI_DUUBLE_PRECISIUN			
PI_DOUBLE_PRECISION PI_COMPLEX	2*4		

Table 13.2: "external32" sizes of predefined datatypes

CHAPTER 13. I/O

```
1
     MPI_REGISTER_DATAREP(datarep, read_conversion_fn, write_conversion_fn,
2
     dtype_file_extent_fn, extra_state)
3
       IN
                 datarep
                                             data representation identifier (string)
4
       IN
                 read_conversion_fn
                                             function invoked to convert from file representation to
5
                                             native representation (function)
6
7
       IN
                 write_conversion_fn
                                             function invoked to convert from native representation
                                             to file representation (function)
9
       IN
                 dtype_file_extent_fn
                                             function invoked to get the extent of a datatype as
10
                                             represented in the file (function)
11
       IN
                 extra_state
                                             extra state
12
13
14
     int MPI_Register_datarep(char *datarep,
                    MPI_Datarep_conversion_function *read_conversion_fn,
15
16
                    MPI_Datarep_conversion_function *write_conversion_fn,
                    MPI_Datarep_extent_function *dtype_file_extent_fn,
17
18
                    void *extra_state)
19
     MPI_REGISTER_DATAREP(DATAREP, READ_CONVERSION_FN, WRITE_CONVERSION_FN,
20
                    DTYPE_FILE_EXTENT_FN, EXTRA_STATE, IERROR)
21
          CHARACTER*(*) DATAREP
22
          EXTERNAL READ_CONVERSION_FN, WRITE_CONVERSION_FN, DTYPE_FILE_EXTENT_FN
23
          INTEGER(KIND=MPI_ADDRESS_KIND) EXTRA_STATE
24
          INTEGER IERROR
25
26
     {void MPI::Register_datarep(const char* datarep,
27
                    MPI::Datarep_conversion_function* read_conversion_fn,
28
                    MPI::Datarep_conversion_function* write_conversion_fn,
29
                    MPI::Datarep_extent_function* dtype_file_extent_fn,
30
                     void* extra_state) (binding deprecated, see Section 15.2) }
31
```

The call associates read\_conversion\_fn, write\_conversion\_fn, and dtype\_file\_extent\_fn with the data representation identifier datarep. datarep can then be used as an argument to MPI\_FILE\_SET\_VIEW, causing subsequent data access operations to call the conversion functions to convert all data items accessed between file data representation and native representation. MPI\_REGISTER\_DATAREP is a local operation and only registers the data representation for the calling MPI process. If datarep is already defined, an error in the error class MPI\_ERR\_DUP\_DATAREP is raised using the default file error handler (see Section 13.7, page 447). The length of a data representation string is limited to the value of MPI\_MAX\_DATAREP\_STRING. MPI\_MAX\_DATAREP\_STRING must have a value of at least 64. No routines are provided to delete data representations and free the associated resources; it is not expected that an application will generate them in significant numbers.

#### Extent Callback

32

33

34

35

36

37

38

39

40

41

42

44 45

46

47

48

```
INTEGER DATATYPE, IERROR
INTEGER(KIND=MPI_ADDRESS_KIND) EXTENT, EXTRA_STATE
```

The function dtype\_file\_extent\_fn must return, in file\_extent, the number of bytes required to store datatype in the file representation. The function is passed, in extra\_state, the argument that was passed to the MPI\_REGISTER\_DATAREP call. MPI will only call this routine with predefined datatypes employed by the user.

## **Datarep Conversion Functions**

SUBROUTINE DATAREP\_CONVERSION\_FUNCTION(USERBUF, DATATYPE, COUNT, FILEBUF, POSITION, EXTRA\_STATE, IERROR)

```
<TYPE> USERBUF(*), FILEBUF(*)
INTEGER COUNT, DATATYPE, IERROR
INTEGER(KIND=MPI_OFFSET_KIND) POSITION
INTEGER(KIND=MPI_ADDRESS_KIND) EXTRA_STATE
```

The function read\_conversion\_fn must convert from file data representation to native representation. Before calling this routine, MPI allocates and fills filebuf with count contiguous data items. The type of each data item matches the corresponding entry for the predefined datatype in the type signature of datatype. The function is passed, in extra\_state, the argument that was passed to the MPI\_REGISTER\_DATAREP call. The function must copy all count data items from filebuf to userbuf in the distribution described by datatype, converting each data item from file representation to native representation. datatype will be equivalent to the datatype that the user passed to the read function. If the size of datatype is less than the size of the count data items, the conversion function must treat datatype as being contiguously tiled over the userbuf. The conversion function must begin storing converted data at the location in userbuf specified by position into the (tiled) datatype.

Advice to users. Although the conversion functions have similarities to MPI\_PACK and MPI\_UNPACK, one should note the differences in the use of the arguments count and position. In the conversion functions, count is a count of data items (i.e., count of typemap entries of datatype), and position is an index into this typemap. In MPI\_PACK, incount refers to the number of whole datatypes, and position is a number of bytes. (End of advice to users.)

Advice to implementors. A converted read operation could be implemented as follows:

1. Get file extent of all data items

- 2. Allocate a filebuf large enough to hold all count data items
- 3. Read data from file into filebuf
- 4. Call read\_conversion\_fn to convert data and place it into userbuf
- 5. Deallocate filebuf

(End of advice to implementors.)

If MPI cannot allocate a buffer large enough to hold all the data to be converted from a read operation, it may call the conversion function repeatedly using the same datatype and userbuf, and reading successive chunks of data to be converted in filebuf. For the first call (and in the case when all the data to be converted fits into filebuf), MPI will call the function with position set to zero. Data converted during this call will be stored in the userbuf according to the first count data items in datatype. Then in subsequent calls to the conversion function, MPI will increment the value in position by the count of items converted in the previous call, and the userbuf pointer will be unchanged.

Rationale. Passing the conversion function a position and one datatype for the transfer allows the conversion function to decode the datatype only once and cache an internal representation of it on the datatype. Then on subsequent calls, the conversion function can use the position to quickly find its place in the datatype and continue storing converted data where it left off at the end of the previous call. (End of rationale.)

Advice to users. Although the conversion function may usefully cache an internal representation on the datatype, it should not cache any state information specific to an ongoing conversion operation, since it is possible for the same datatype to be used concurrently in multiple conversion operations. (End of advice to users.)

The function write\_conversion\_fn must convert from native representation to file data representation. Before calling this routine, MPI allocates filebuf of a size large enough to hold count contiguous data items. The type of each data item matches the corresponding entry for the predefined datatype in the type signature of datatype. The function must copy count data items from userbuf in the distribution described by datatype, to a contiguous distribution in filebuf, converting each data item from native representation to file representation. If the size of datatype is less than the size of count data items, the conversion function must treat datatype as being contiguously tiled over the userbuf.

The function must begin copying at the location in userbuf specified by position into the (tiled) datatype. datatype will be equivalent to the datatype that the user passed to the write function. The function is passed, in extra\_state, the argument that was passed to the MPI\_REGISTER\_DATAREP call.

The predefined constant MPI\_CONVERSION\_FN\_NULL may be used as either write\_conversion\_fn or read\_conversion\_fn. In that case, MPI will not attempt to invoke write\_conversion\_fn or read\_conversion\_fn, respectively, but will perform the requested data access using the native data representation.

An MPI implementation must ensure that all data accessed is converted, either by using a filebuf large enough to hold all the requested data items or else by making repeated

calls to the conversion function with the same datatype argument and appropriate values for position.

An implementation will only invoke the callback routines in this section (read\_conversion\_fn, write\_conversion\_fn, and dtype\_file\_extent\_fn) when one of the read or write routines in Section 13.4, page 404, or MPI\_FILE\_GET\_TYPE\_EXTENT is called by the user. dtype\_file\_extent\_fn will only be passed predefined datatypes employed by the user. The conversion functions will only be passed datatypes equivalent to those that the user has passed to one of the routines noted above.

The conversion functions must be reentrant. User defined data representations are restricted to use byte alignment for all types. Furthermore, it is erroneous for the conversion functions to call any collective routines or to free datatype.

The conversion functions should return an error code. If the returned error code has a value other than MPI\_SUCCESS, the implementation will raise an error in the class MPI\_ERR\_CONVERSION.

## 13.5.4 Matching Data Representations

It is the user's responsibility to ensure that the data representation used to read data from a file is *compatible* with the data representation that was used to write that data to the file.

In general, using the same data representation name when writing and reading a file does not guarantee that the representation is compatible. Similarly, using different representation names on two different implementations may yield compatible representations.

Compatibility can be obtained when "external32" representation is used, although precision may be lost and the performance may be less than when "native" representation is used. Compatibility is guaranteed using "external32" provided at least one of the following conditions is met.

- The data access routines directly use types enumerated in Section 13.5.2, page 431, that are supported by all implementations participating in the I/O. The predefined type used to write a data item must also be used to read a data item.
- In the case of Fortran 90 programs, the programs participating in the data accesses obtain compatible datatypes using MPI routines that specify precision and/or range (Section 16.2.5, page 489).
- For any given data item, the programs participating in the data accesses use compatible predefined types to write and read the data item.

User-defined data representations may be used to provide an implementation compatiblity with another implementation's "native" or "internal" representation.

Advice to users. Section 16.2.5, page 489, defines routines that support the use of matching datatypes in heterogeneous environments and contains examples illustrating their use. (*End of advice to users.*)

# 13.6 Consistency and Semantics

### 13.6.1 File Consistency

Consistency semantics define the outcome of multiple accesses to a single file. All file accesses in MPI are relative to a specific file handle created from a collective open. MPI

provides three levels of consistency: sequential consistency among all accesses using a single file handle, sequential consistency among all accesses using file handles created from a single collective open with atomic mode enabled, and user-imposed consistency among accesses other than the above. Sequential consistency means the behavior of a set of operations will be as if the operations were performed in some serial order consistent with program order; each access appears atomic, although the exact ordering of accesses is unspecified. User-imposed consistency may be obtained using program order and calls to MPI\_FILE\_SYNC.

Let  $FH_1$  be the set of file handles created from one particular collective open of the file FOO, and  $FH_2$  be the set of file handles created from a different collective open of FOO. Note that nothing restrictive is said about  $FH_1$  and  $FH_2$ : the sizes of  $FH_1$  and  $FH_2$  may be different, the groups of processes used for each open may or may not intersect, the file handles in  $FH_1$  may be destroyed before those in  $FH_2$  are created, etc. Consider the following three cases: a single file handle (e.g.,  $fh_1 \in FH_1$ ), two file handles created from a single collective open (e.g.,  $fh_{1a} \in FH_1$  and  $fh_{1b} \in FH_1$ ), and two file handles from different collective opens (e.g.,  $fh_1 \in FH_1$  and  $fh_2 \in FH_2$ ).

For the purpose of consistency semantics, a matched pair (Section 13.4.5, page 421) of split collective data access operations (e.g., MPI\_FILE\_READ\_ALL\_BEGIN and MPI\_FILE\_READ\_ALL\_END) compose a single data access operation. Similarly, a non-blocking data access routine (e.g., MPI\_FILE\_IREAD) and the routine which completes the request (e.g., MPI\_WAIT) also compose a single data access operation. For all cases below, these data access operations are subject to the same constraints as blocking data access operations.

Advice to users. For an MPI\_FILE\_IREAD and MPI\_WAIT pair, the operation begins when MPI\_FILE\_IREAD is called and ends when MPI\_WAIT returns. (End of advice to users.)

Assume that  $A_1$  and  $A_2$  are two data access operations. Let  $D_1$  ( $D_2$ ) be the set of absolute byte displacements of every byte accessed in  $A_1$  ( $A_2$ ). The two data accesses overlap if  $D_1 \cap D_2 \neq \emptyset$ . The two data accesses conflict if they overlap and at least one is a write access.

Let  $SEQ_{fh}$  be a sequence of file operations on a single file handle, bracketed by MPI\_FILE\_SYNCs on that file handle. (Both opening and closing a file implicitly perform an MPI\_FILE\_SYNC.)  $SEQ_{fh}$  is a "write sequence" if any of the data access operations in the sequence are writes or if any of the file manipulation operations in the sequence change the state of the file (e.g., MPI\_FILE\_SET\_SIZE or MPI\_FILE\_PREALLOCATE). Given two sequences,  $SEQ_1$  and  $SEQ_2$ , we say they are not concurrent if one sequence is guaranteed to completely precede the other (temporally).

The requirements for guaranteeing sequential consistency among all accesses to a particular file are divided into the three cases given below. If any of these requirements are not met, then the value of all data in that file is implementation dependent.

Case 1:  $fh_1 \in FH_1$  All operations on  $fh_1$  are sequentially consistent if atomic mode is set. If nonatomic mode is set, then all operations on  $fh_1$  are sequentially consistent if they are either nonconcurrent, nonconflicting, or both.

Case 2:  $fh_{1a} \in FH_1$  and  $fh_{1b} \in FH_1$  Assume  $A_1$  is a data access operation using  $fh_{1a}$ , and  $A_2$  is a data access operation using  $fh_{1b}$ . If for any access  $A_1$ , there is no access  $A_2$  that conflicts with  $A_1$ , then MPI guarantees sequential consistency.

However, unlike POSIX semantics, the default MPI semantics for conflicting accesses do not guarantee sequential consistency. If  $A_1$  and  $A_2$  conflict, sequential consistency can be guaranteed by either enabling atomic mode via the MPI\_FILE\_SET\_ATOMICITY routine, or meeting the condition described in Case 3 below.

Case 3:  $fh_1 \in FH_1$  and  $fh_2 \in FH_2$  Consider access to a single file using file handles from distinct collective opens. In order to guarantee sequential consistency, MPI\_FILE\_SYNC must be used (both opening and closing a file implicitly perform an MPI\_FILE\_SYNC).

Sequential consistency is guaranteed among accesses to a single file if for any write sequence  $SEQ_1$  to the file, there is no sequence  $SEQ_2$  to the file which is *concurrent* with  $SEQ_1$ . To guarantee sequential consistency when there are write sequences,

MPI\_FILE\_SYNC must be used together with a mechanism that guarantees nonconcurrency of the sequences.

See the examples in Section 13.6.10, page 443, for further clarification of some of these consistency semantics.

## MPI\_FILE\_SET\_ATOMICITY(fh, flag)

INOUT fh file handle (handle)

IN flag true to set atomic mode, false to set nonatomic mode (logical)

int MPI\_File\_set\_atomicity(MPI\_File fh, int flag)

MPI\_FILE\_SET\_ATOMICITY(FH, FLAG, IERROR)
INTEGER FH, IERROR
LOGICAL FLAG

{void MPI::File::Set\_atomicity(bool flag) (binding deprecated, see Section 15.2)}

Let FH be the set of file handles created by one collective open. The consistency semantics for data access operations using FH is set by collectively calling MPI\_FILE\_SET\_ATOMICITY on FH. MPI\_FILE\_SET\_ATOMICITY is collective; all pro-

cesses in the group must pass identical values for fh and flag. If flag is true, atomic mode is set; if flag is false, nonatomic mode is set.

Changing the consistency semantics for an open file only affects new data accesses. All completed data accesses are guaranteed to abide by the consistency semantics in effect during their execution. Nonblocking data accesses and split collective operations that have not completed (e.g., via MPI\_WAIT) are only guaranteed to abide by nonatomic mode consistency semantics.

Advice to implementors. Since the semantics guaranteed by atomic mode are stronger than those guaranteed by nonatomic mode, an implementation is free to adhere to the more stringent atomic mode semantics for outstanding requests. (*End of advice to implementors.*)

2

3

4 5

7

8

9

21

25 26

27

28

29

30

31

32

33

34

35 36

37 38

39

40

41

42

43

44

45

46 47

48

```
MPI_FILE_GET_ATOMICITY(fh, flag)
       IN
                                              file handle (handle)
       OUT
                 flag
                                              true if atomic mode, false if nonatomic mode (logical)
6
     int MPI_File_get_atomicity(MPI_File fh, int *flag)
     MPI_FILE_GET_ATOMICITY(FH, FLAG, IERROR)
          INTEGER FH, IERROR
          LOGICAL FLAG
10
11
     {bool MPI::File::Get_atomicity() const (binding deprecated, see Section 15.2) }
12
          MPI_FILE_GET_ATOMICITY returns the current consistency semantics for data access
13
     operations on the set of file handles created by one collective open. If flag is true, atomic
14
     mode is enabled; if flag is false, nonatomic mode is enabled.
15
16
17
     MPI_FILE_SYNC(fh)
18
       INOUT
                 fh
                                              file handle (handle)
19
20
     int MPI_File_sync(MPI_File fh)
22
     MPI_FILE_SYNC(FH, IERROR)
23
          INTEGER FH, IERROR
24
```

Calling MPI\_FILE\_SYNC with fh causes all previous writes to fh by the calling process to be transferred to the storage device. If other processes have made updates to the storage device, then all such updates become visible to subsequent reads of fh by the calling process. MPI\_FILE\_SYNC may be necessary to ensure sequential consistency in certain cases (see above).

MPI\_FILE\_SYNC is a collective operation.

{void MPI::File::Sync() (binding deprecated, see Section 15.2) }

The user is responsible for ensuring that all nonblocking requests and split collective operations on fh have been completed before calling MPI\_FILE\_SYNC—otherwise, the call to MPI\_FILE\_SYNC is erroneous.

#### Random Access vs. Sequential Files 13.6.2

MPI distinguishes ordinary random access files from sequential stream files, such as pipes and tape files. Sequential stream files must be opened with the MPI\_MODE\_SEQUENTIAL flag set in the amode. For these files, the only permitted data access operations are shared file pointer reads and writes. Filetypes and etypes with holes are erroneous. In addition, the notion of file pointer is not meaningful; therefore, calls to MPI\_FILE\_SEEK\_SHARED and MPI\_FILE\_GET\_POSITION\_SHARED are erroneous, and the pointer update rules specified for the data access routines do not apply. The amount of data accessed by a data access operation will be the amount requested unless the end of file is reached or an error is raised.

This implies that reading on a pipe will always wait until the requested amount of data is available or until the process writing to the pipe has issued an end of file. (End of rationale.)

Finally, for some sequential files, such as those corresponding to magnetic tapes or streaming network connections, writes to the file may be destructive. In other words, a write may act as a truncate (a MPI\_FILE\_SET\_SIZE with size set to the current position) followed by the write.

## 13.6.3 Progress

The progress rules of MPI are both a promise to users and a set of constraints on implementors. In cases where the progress rules restrict possible implementation choices more than the interface specification alone, the progress rules take precedence.

All blocking routines must complete in finite time unless an exceptional condition (such as resource exhaustion) causes an error.

Nonblocking data access routines inherit the following progress rule from nonblocking point to point communication: a nonblocking write is equivalent to a nonblocking send for which a receive is eventually posted, and a nonblocking read is equivalent to a nonblocking receive for which a send is eventually posted.

Finally, an implementation is free to delay progress of collective routines until all processes in the group associated with the collective call have invoked the routine. Once all processes in the group have invoked the routine, the progress rule of the equivalent noncollective routine must be followed.

## 13.6.4 Collective File Operations

Collective file operations are subject to the same restrictions as collective communication operations. For a complete discussion, please refer to the semantics set forth in Section 5.12 on page 183.

Collective file operations are collective over a dup of the communicator used to open the file—this duplicate communicator is implicitly specified via the file handle argument. Different processes can pass different values for other arguments of a collective routine unless specified otherwise.

### 13.6.5 Type Matching

The type matching rules for I/O mimic the type matching rules for communication with one exception: if etype is MPI\_BYTE, then this matches any datatype in a data access operation. In general, the etype of data items written must match the etype used to read the items, and for each data access operation, the current etype must also match the type declaration of the data access buffer.

Advice to users. In most cases, use of MPI\_BYTE as a wild card will defeat the file interoperability features of MPI. File interoperability can only perform automatic conversion between heterogeneous data representations when the exact datatypes accessed are explicitly specified. (End of advice to users.)

#### 13.6.6 Miscellaneous Clarifications

Once an I/O routine completes, it is safe to free any opaque objects passed as arguments to that routine. For example, the comm and info used in an MPI\_FILE\_OPEN, or the etype

 and filetype used in an MPI\_FILE\_SET\_VIEW, can be freed without affecting access to the file. Note that for nonblocking routines and split collective operations, the operation must be completed before it is safe to reuse data buffers passed as arguments.

As in communication, datatypes must be committed before they can be used in file manipulation or data access operations. For example, the etype and filetype must be committed before calling MPI\_FILE\_SET\_VIEW, and the datatype must be committed before calling MPI\_FILE\_READ or MPI\_FILE\_WRITE.

## 13.6.7 MPI\_Offset Type

MPI\_Offset is an integer type of size sufficient to represent the size (in bytes) of the largest file supported by MPI. Displacements and offsets are always specified as values of type MPI\_Offset.

In Fortran, the corresponding integer is an integer of kind MPI\_OFFSET\_KIND, defined in mpif.h and the mpi module.

In Fortran 77 environments that do not support KIND parameters, MPI\_Offset arguments should be declared as an INTEGER of suitable size. The language interoperability implications for MPI\_Offset are similar to those for addresses (see Section 16.3, page 497).

# 13.6.8 Logical vs. Physical File Layout

MPI specifies how the data should be laid out in a virtual file structure (the view), not how that file structure is to be stored on one or more disks. Specification of the physical file structure was avoided because it is expected that the mapping of files to disks will be system specific, and any specific control over file layout would therefore restrict program portability. However, there are still cases where some information may be necessary to optimize file layout. This information can be provided as *hints* specified via *info* when a file is created (see Section 13.2.8, page 398).

# 13.6.9 File Size

The size of a file may be increased by writing to the file after the current end of file. The size may also be changed by calling MPI *size changing* routines, such as MPI\_FILE\_SET\_SIZE. A call to a size changing routine does not necessarily change the file size. For example, calling MPI\_FILE\_PREALLOCATE with a size less than the current size does not change the size.

Consider a set of bytes that has been written to a file since the most recent call to a size changing routine, or since MPI\_FILE\_OPEN if no such routine has been called. Let the high byte be the byte in that set with the largest displacement. The file size is the larger of

- One plus the displacement of the high byte.
- The size immediately after the size changing routine, or MPI\_FILE\_OPEN, returned.

When applying consistency semantics, calls to MPI\_FILE\_SET\_SIZE and MPI\_FILE\_PREALLOCATE are considered writes to the file (which conflict with operations that access bytes at displacements between the old and new file sizes), and MPI\_FILE\_GET\_SIZE is considered a read of the file (which overlaps with all accesses to the file).

5

6

7

10

11

12

13

14 15

16

17

18 19

20

21 22

23

24

25

26

27

28

29 30

31

33

34

35

36

37

38

39

41

42

43

44

45 46

47

Advice to users. Any sequence of operations containing the collective routines MPI\_FILE\_SET\_SIZE and MPI\_FILE\_PREALLOCATE is a write sequence. As such, sequential consistency in nonatomic mode is not guaranteed unless the conditions in Section 13.6.1, page 437, are satisfied. (End of advice to users.)

File pointer update semantics (i.e., file pointers are updated by the amount accessed) are only guaranteed if file size changes are sequentially consistent.

Advice to users. Consider the following example. Given two operations made by separate processes to a file containing 100 bytes: an MPI\_FILE\_READ of 10 bytes and an MPI\_FILE\_SET\_SIZE to 0 bytes. If the user does not enforce sequential consistency between these two operations, the file pointer may be updated by the amount requested (10 bytes) even if the amount accessed is zero bytes. (End of advice to users.)

## 13.6.10 Examples

The examples in this section illustrate the application of the MPI consistency and semantics guarantees. These address

- conflicting accesses on file handles obtained from a single collective open, and
- all accesses on file handles obtained from two separate collective opens.

The simplest way to achieve consistency for conflicting accesses is to obtain sequential consistency by setting atomic mode. For the code below, process 1 will read either 0 or 10 integers. If the latter, every element of b will be 5. If nonatomic mode is set, the results of the read are undefined.

```
/* Process 0 */
int i, a[10];
    TRUE = 1;
int
for (i=0;i<10;i++)
   a[i] = 5;
MPI_File_open( MPI_COMM_WORLD, "workfile",
               MPI_MODE_RDWR | MPI_MODE_CREATE, MPI_INFO_NULL, &fh0 );
MPI_File_set_view( fh0, 0, MPI_INT, MPI_INT, "native", MPI_INFO_NULL ) ;
MPI_File_set_atomicity( fh0, TRUE ) ;
MPI_File_write_at(fh0, 0, a, 10, MPI_INT, &status) ;
/* MPI_Barrier( MPI_COMM_WORLD ) ; */
/* Process 1 */
int b[10]:
int TRUE = 1;
MPI_File_open( MPI_COMM_WORLD, "workfile",
               MPI_MODE_RDWR | MPI_MODE_CREATE, MPI_INFO_NULL, &fh1 );
MPI_File_set_view( fh1, 0, MPI_INT, MPI_INT, "native", MPI_INFO_NULL ) ;
MPI_File_set_atomicity( fh1, TRUE ) ;
/* MPI_Barrier( MPI_COMM_WORLD ) ; */
MPI_File_read_at(fh1, 0, b, 10, MPI_INT, &status) ;
```

2

3

4

5

6 7

8

32 33

34 35

36

37

38

39 40

41

42 43

44

45

46

47

A user may guarantee that the write on process 0 precedes the read on process 1 by imposing temporal order with, for example, calls to MPI\_BARRIER.

Advice to users. Routines other than MPI\_BARRIER may be used to impose temporal order. In the example above, process 0 could use MPI\_SEND to send a 0 byte message, received by process 1 using MPI\_RECV. (End of advice to users.)

Alternatively, a user can impose consistency with nonatomic mode set:

```
9
     /* Process 0 */
10
     int i, a[10];
11
     for ( i=0;i<10;i++)
12
        a[i] = 5;
13
14
     MPI_File_open( MPI_COMM_WORLD, "workfile",
15
                     MPI_MODE_RDWR | MPI_MODE_CREATE, MPI_INFO_NULL, &fh0 );
16
     MPI_File_set_view( fh0, 0, MPI_INT, MPI_INT, "native", MPI_INFO_NULL ) ;
17
     MPI_File_write_at(fh0, 0, a, 10, MPI_INT, &status );
18
     MPI_File_sync( fh0 ) ;
19
     MPI_Barrier( MPI_COMM_WORLD ) ;
20
     MPI_File_sync( fh0 ) ;
21
22
     /* Process 1 */
23
     int b[10];
^{24}
     MPI_File_open( MPI_COMM_WORLD, "workfile",
25
                     MPI_MODE_RDWR | MPI_MODE_CREATE, MPI_INFO_NULL, &fh1 );
26
    MPI_File_set_view( fh1, 0, MPI_INT, MPI_INT, "native", MPI_INFO_NULL ) ;
27
     MPI_File_sync( fh1 ) ;
^{28}
     MPI_Barrier( MPI_COMM_WORLD ) ;
^{29}
    MPI_File_sync( fh1 ) ;
30
     MPI_File_read_at(fh1, 0, b, 10, MPI_INT, &status );
31
```

The "sync-barrier-sync" construct is required because:

- The barrier ensures that the write on process 0 occurs before the read on process 1.
- The first sync guarantees that the data written by all processes is transferred to the storage device.
- The second sync guarantees that all data which has been transferred to the storage device is visible to all processes. (This does not affect process 0 in this example.)

The following program represents an erroneous attempt to achieve consistency by eliminating the apparently superfluous second "sync" call for each process.

```
/* ----- THIS EXAMPLE IS ERRONEOUS ----- */
/* Process 0 */
int i, a[10];
for ( i=0;i<10;i++)
   a[i] = 5;
```

The above program also violates the MPI rule against out-of-order collective operations and will deadlock for implementations in which MPI\_FILE\_SYNC blocks.

Advice to users. Some implementations may choose to implement MPI\_FILE\_SYNC as a temporally synchronizing function. When using such an implementation, the "sync-barrier-sync" construct above can be replaced by a single "sync." The results of using such code with an implementation for which MPI\_FILE\_SYNC is not temporally synchronizing is undefined. (*End of advice to users*.)

#### Asynchronous I/O

The behavior of asynchronous I/O operations is determined by applying the rules specified above for synchronous I/O operations.

The following examples all access a preexisting file "myfile." Word 10 in myfile initially contains the integer 2. Each example writes and reads word 10.

First consider the following code fragment:

For asynchronous data access operations, MPI specifies that the access occurs at any time between the call to the asynchronous data access routine and the return from the corresponding request complete routine. Thus, executing either the read before the write, or the write before the read is consistent with program order. If atomic mode is set, then MPI guarantees sequential consistency, and the program will read either 2 or 4 into b. If atomic

2

3

4

34

35

36 37

38

39 40

41

47

48

Since

mode is not set, then sequential consistency is not guaranteed and the program may read something other than 2 or 4 due to the conflicting data access.

Similarly, the following code fragment does not order file accesses:

```
int a = 4, b;
5
    MPI_File_open( MPI_COMM_WORLD, "myfile",
6
                     MPI_MODE_RDWR, MPI_INFO_NULL, &fh );
    MPI_File_set_view( fh, 0, MPI_INT, MPI_INT, "native", MPI_INFO_NULL ) ;
     /* MPI_File_set_atomicity( fh, TRUE ) ; Use this to set atomic mode. */
9
    MPI_File_iwrite_at(fh, 10, &a, 1, MPI_INT, &reqs[0]);
10
    MPI_File_iread_at(fh, 10, &b, 1, MPI_INT, &reqs[1]);
11
    MPI_Wait(&reqs[0], &status) ;
12
    MPI_Wait(&reqs[1], &status);
13
14
     If atomic mode is set, either 2 or 4 will be read into b. Again, MPI does not guarantee
15
     sequential consistency in nonatomic mode.
16
         On the other hand, the following code fragment:
17
     int a = 4, b;
18
    MPI_File_open( MPI_COMM_WORLD, "myfile",
19
                     MPI_MODE_RDWR, MPI_INFO_NULL, &fh );
20
    MPI_File_set_view( fh, 0, MPI_INT, MPI_INT, "native", MPI_INFO_NULL ) ;
21
     MPI_File_iwrite_at(fh, 10, &a, 1, MPI_INT, &reqs[0]);
22
    MPI_Wait(&reqs[0], &status);
23
    MPI_File_iread_at(fh, 10, &b, 1, MPI_INT, &reqs[1]);
24
     MPI_Wait(&reqs[1], &status) ;
25
26
     defines the same ordering as:
27
     int a = 4, b;
28
     MPI_File_open( MPI_COMM_WORLD, "myfile",
29
                     MPI_MODE_RDWR, MPI_INFO_NULL, &fh );
30
    MPI_File_set_view( fh, 0, MPI_INT, MPI_INT, "native", MPI_INFO_NULL ) ;
31
     MPI_File_write_at(fh, 10, &a, 1, MPI_INT, &status );
32
    MPI_File_read_at(fh, 10, &b, 1, MPI_INT, &status );
33
```

- nonconcurrent operations on a single file handle are sequentially consistent, and
- the program fragments specify an order for the operations,

MPI guarantees that both program fragments will read the value 4 into b. There is no need to set atomic mode for this example.

Similar considerations apply to conflicting accesses of the form:

```
MPI_File_write_all_begin(fh,...);
MPI_File_iread(fh,...);
MPI_Wait(fh,...);
MPI_File_write_all_end(fh,...);
```

Recall that constraints governing consistency and semantics are not relevant to the following:

```
MPI_File_write_all_begin(fh,...);
MPI_File_read_all_begin(fh,...);
MPI_File_read_all_end(fh,...);
MPI_File_write_all_end(fh,...);
```

since split collective operations on the same file handle may not overlap (see Section 13.4.5, page 421).

## 13.7 I/O Error Handling

By default, communication errors are fatal—MPI\_ERRORS\_ARE\_FATAL is the default error handler associated with MPI\_COMM\_WORLD. I/O errors are usually less catastrophic (e.g., "file not found") than communication errors, and common practice is to catch these errors and continue executing. For this reason, MPI provides additional error facilities for I/O.

Advice to users. MPI does not specify the state of a computation after an erroneous MPI call has occurred. A high-quality implementation will support the I/O error handling facilities, allowing users to write programs using common practice for I/O. (End of advice to users.)

Like communicators, each file handle has an error handler associated with it. The MPI I/O error handling routines are defined in Section 8.3, page 276.

When MPI calls a user-defined error handler resulting from an error on a particular file handle, the first two arguments passed to the file error handler are the file handle and the error code. For I/O errors that are not associated with a valid file handle (e.g., in MPI\_FILE\_OPEN or MPI\_FILE\_DELETE), the first argument passed to the error handler is MPI\_FILE\_NULL.

I/O error handling differs from communication error handling in another important aspect. By default, the predefined error handler for file handles is MPI\_ERRORS\_RETURN. The default file error handler has two purposes: when a new file handle is created (by MPI\_FILE\_OPEN), the error handler for the new file handle is initially set to the default error handler, and I/O routines that have no valid file handle on which to raise an error (e.g., MPI\_FILE\_OPEN or MPI\_FILE\_DELETE) use the default file error handler. The default file error handler can be changed by specifying MPI\_FILE\_NULL as the fh argument to MPI\_FILE\_SET\_ERRHANDLER. The current value of the default file error handler can be determined by passing MPI\_FILE\_NULL as the fh argument to

Rationale. For communication, the default error handler is inherited from MPI\_COMM\_WORLD. In I/O, there is no analogous "root" file handle from which default properties can be inherited. Rather than invent a new global file handle, the default file error handler is manipulated as if it were attached to MPI\_FILE\_NULL. (End of rationale.)

## 13.8 I/O Error Classes

MPI\_FILE\_GET\_ERRHANDLER.

The implementation dependent error codes returned by the I/O routines can be converted into the error classes defined in Table 13.3.

1 In addition, calls to routines in this chapter may raise errors in other MPI classes, such 2 as MPI\_ERR\_TYPE. 3 Invalid file handle MPI\_ERR\_FILE MPI\_ERR\_NOT\_SAME Collective argument not identical on all processes, or collective routines called in 6 a different order by different processes MPI\_ERR\_AMODE Error related to the amode passed to MPI\_FILE\_OPEN 9 Unsupported datarep passed to MPI\_ERR\_UNSUPPORTED\_DATAREP 10 MPI\_FILE\_SET\_VIEW 11 Unsupported operation, such as seeking on MPI\_ERR\_UNSUPPORTED\_OPERATION 12 a file which supports sequential access only 13 MPI\_ERR\_NO\_SUCH\_FILE File does not exist 14 MPI\_ERR\_FILE\_EXISTS File exists 15 MPI\_ERR\_BAD\_FILE Invalid file name (e.g., path name too long) 16 Permission denied MPI\_ERR\_ACCESS 17 Not enough space MPI\_ERR\_NO\_SPACE Quota exceeded MPI\_ERR\_QUOTA 19 Read-only file or file system MPI\_ERR\_READ\_ONLY 20 MPI\_ERR\_FILE\_IN\_USE File operation could not be completed, as 21 the file is currently open by some process 22 Conversion functions could not be regis-MPI\_ERR\_DUP\_DATAREP 23 tered because a data representation identi-24 fier that was already defined was passed to 25 MPI\_REGISTER\_DATAREP 26 MPI\_ERR\_CONVERSION An error occurred in a user supplied data 27 conversion function. 28 MPI\_ERR\_IO Other I/O error 29

Table 13.3: I/O Error Classes

32 33

34 35

36 37

38

39

30

31

### 13.9 Examples

#### 13.9.1 Double Buffering with Split Collective I/O

This example shows how to overlap computation and output. The computation is performed by the function compute\_buffer().

```
40
41
42
        Function:
                                double_buffer
43
44
        Synopsis:
45
              void double_buffer(
46
                       MPI_File fh,
                                                                     ** IN
47
                       MPI_Datatype buftype,
                                                                       IN
                       int bufcount
                                                                     ** IN
```

13.9. EXAMPLES 449

```
)
* Description:
       Performs the steps to overlap computation with a collective write
       by using a double-buffering technique.
* Parameters:
                         previously opened MPI file handle
       fh
       buftype
                         MPI datatype for memory layout
                          (Assumes a compatible view has been set on fh)
       bufcount
                         # buftype elements to transfer
 *----*/
                                                                            12
                                                                            13
                                                                            14
/* this macro switches which buffer "x" is pointing to */
                                                                            15
#define TOGGLE_PTR(x) (((x)==(buffer1)) ? (x=buffer2) : (x=buffer1))
void double_buffer( MPI_File fh, MPI_Datatype buftype, int bufcount)
                                                                            19
  MPI_Status status;
                            /* status for MPI calls */
                                                                            20
  float *buffer1, *buffer2; /* buffers to hold results */
                                                                            21
  float *compute_buf_ptr;
                           /* destination buffer */
                                                                            22
                            /* for computing */
                                                                            23
                                                                            24
                           /* source for writing */
  float *write_buf_ptr;
  int done;
                           /* determines when to quit */
  /* buffer initialization */
                                                                            27
  buffer1 = (float *)
                                                                            28
                                                                            29
                    malloc(bufcount*sizeof(float));
  buffer2 = (float *)
                    malloc(bufcount*sizeof(float));
  compute_buf_ptr = buffer1 ; /* initially point to buffer1 */
  write_buf_ptr = buffer1 ; /* initially point to buffer1 */
                                                                            34
                                                                            35
  /* DOUBLE-BUFFER prolog:
                                                                            36
                                                                            37
       compute buffer1; then initiate writing buffer1 to disk
   */
  compute_buffer(compute_buf_ptr, bufcount, &done);
  MPI_File_write_all_begin(fh, write_buf_ptr, bufcount, buftype);
  /* DOUBLE-BUFFER steady state:
   * Overlap writing old results from buffer pointed to by write_buf_ptr
                                                                            43
   * with computing new results into buffer pointed to by compute_buf_ptr.
                                                                            45
   * There is always one write-buffer and one compute-buffer in use
                                                                            47
      during steady state.
   */
```

```
1
        while (!done) {
2
           TOGGLE_PTR(compute_buf_ptr);
3
           compute_buffer(compute_buf_ptr, bufcount, &done);
           MPI_File_write_all_end(fh, write_buf_ptr, &status);
5
           TOGGLE_PTR(write_buf_ptr);
6
           MPI_File_write_all_begin(fh, write_buf_ptr, bufcount, buftype);
7
        }
9
        /* DOUBLE-BUFFER epilog:
10
             wait for final write to complete.
11
         */
12
        MPI_File_write_all_end(fh, write_buf_ptr, &status);
13
14
15
        /* buffer cleanup */
16
        free(buffer1);
17
        free(buffer2);
18
     }
19
20
```

#### 13.9.2 Subarray Filetype Constructor

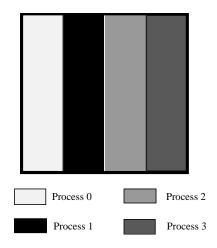


Figure 13.4: Example array file layout

Assume we are writing out a 100x100 2D array of double precision floating point numbers that is distributed among 4 processes such that each process has a block of 25 columns (e.g., process 0 has columns 0-24, process 1 has columns 25-49, etc.; see Figure 13.4). To create the filetypes for each process one could use the following C program (see Section 4.1.3 on page 87):

```
double subarray[100][25];
MPI_Datatype filetype;
int sizes[2], subsizes[2], starts[2];
int rank;
```

13.9. EXAMPLES 451

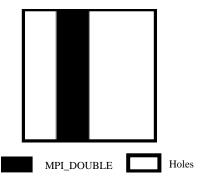


Figure 13.5: Example local array filetype for process 1

11 12 13

14

15

16

18

19

20 21

22 23

24

25

26 27

28

29

30

31

33

34 35

36

37

38 39

40

```
MPI_Comm_rank(MPI_COMM_WORLD, &rank);
sizes[0]=100; sizes[1]=100;
subsizes[0]=100; subsizes[1]=25;
starts[0]=0; starts[1]=rank*subsizes[1];
MPI_Type_create_subarray(2, sizes, subsizes, starts, MPI_ORDER_C,
                         MPI_DOUBLE, &filetype);
 Or, equivalently in Fortran:
    double precision subarray(100,25)
    integer filetype, rank, ierror
    integer sizes(2), subsizes(2), starts(2)
    call MPI_COMM_RANK(MPI_COMM_WORLD, rank, ierror)
    sizes(1)=100
    sizes(2)=100
    subsizes(1)=100
    subsizes(2)=25
    starts(1)=0
    starts(2)=rank*subsizes(2)
    call MPI_TYPE_CREATE_SUBARRAY(2, sizes, subsizes, starts, &
               MPI_ORDER_FORTRAN, MPI_DOUBLE_PRECISION,
                                                                &
               filetype, ierror)
```

The generated filetype will then describe the portion of the file contained within the process's subarray with holes for the space taken by the other processes. Figure 13.5 shows the filetype created for process 1.

## Chapter 14

# **Profiling Interface**

### 14.1 Requirements

To meet the MPI profiling interface, an implementation of the MPI functions must

1. provide a mechanism through which all of the MPI defined functions except those allowed as macros (See Section 2.6.5). This requires, in C and Fortran, an alternate entry point name, with the prefix PMPI\_ for each MPI function. The profiling interface in C++ is described in Section 16.1.10. For routines implemented as macros, it is still required that the PMPI\_ version be supplied and work as expected, but it is not possible to replace at link time the MPI\_ version with a user-defined version.

- 2. ensure that those MPI functions that are not replaced may still be linked into an executable image without causing name clashes.
- 3. document the implementation of different language bindings of the MPI interface if they are layered on top of each other, so that the profiler developer knows whether she must implement the profile interface for each binding, or can economise by implementing it only for the lowest level routines.
- 4. where the implementation of different language bindings is done through a layered approach (e.g. the Fortran binding is a set of "wrapper" functions that call the C implementation), ensure that these wrapper functions are separable from the rest of the library.
  - This separability is necessary to allow a separate profiling library to be correctly implemented, since (at least with Unix linker semantics) the profiling library must contain these wrapper functions if it is to perform as expected. This requirement allows the person who builds the profiling library to extract these functions from the original MPI library and add them into the profiling library without bringing along any other unnecessary code.
- 5. provide a no-op routine MPI\_PCONTROL in the MPI library.

#### 14.2 Discussion

The objective of the MPI profiling interface is to ensure that it is relatively easy for authors of profiling (and other similar) tools to interface their codes to MPI implementations on

 different machines.

Since MPI is a machine independent standard with many different implementations, it is unreasonable to expect that the authors of profiling tools for MPI will have access to the source code that implements MPI on any particular machine. It is therefore necessary to provide a mechanism by which the implementors of such tools can collect whatever performance information they wish without access to the underlying implementation.

We believe that having such an interface is important if MPI is to be attractive to end users, since the availability of many different tools will be a significant factor in attracting users to the MPI standard.

The profiling interface is just that, an interface. It says *nothing* about the way in which it is used. There is therefore no attempt to lay down what information is collected through the interface, or how the collected information is saved, filtered, or displayed.

While the initial impetus for the development of this interface arose from the desire to permit the implementation of profiling tools, it is clear that an interface like that specified may also prove useful for other purposes, such as "internetworking" multiple MPI implementations. Since all that is defined is an interface, there is no objection to its being used wherever it is useful.

As the issues being addressed here are intimately tied up with the way in which executable images are built, which may differ greatly on different machines, the examples given below should be treated solely as one way of implementing the objective of the MPI profiling interface. The actual requirements made of an implementation are those detailed in the Requirements section above, the whole of the rest of this chapter is only present as justification and discussion of the logic for those requirements.

The examples below show one way in which an implementation could be constructed to meet the requirements on a Unix system (there are doubtless others that would be equally valid).

## 14.3 Logic of the Design

Provided that an MPI implementation meets the requirements above, it is possible for the implementor of the profiling system to intercept all of the MPI calls that are made by the user program. She can then collect whatever information she requires before calling the underlying MPI implementation (through its name shifted entry points) to achieve the desired effects.

#### 14.3.1 Miscellaneous Control of Profiling

There is a clear requirement for the user code to be able to control the profiler dynamically at run time. This is normally used for (at least) the purposes of

- Enabling and disabling profiling depending on the state of the calculation.
- Flushing trace buffers at non-critical points in the calculation
- Adding user events to a trace file.

These requirements are met by use of the MPI\_PCONTROL.

14.4. EXAMPLES 455

```
MPI_PCONTROL(level, ...)
IN level Profiling level

int MPI_Pcontrol(const int level, ...)
MPI_PCONTROL(LEVEL)
    INTEGER LEVEL

{void MPI::Pcontrol(const int level, ...) (binding deprecated, see Section 15.2)
    }
```

MPI libraries themselves make no use of this routine, and simply return immediately to the user code. However the presence of calls to this routine allows a profiling package to be explicitly called by the user.

Since MPI has no control of the implementation of the profiling code, we are unable to specify precisely the semantics that will be provided by calls to MPI\_PCONTROL. This vagueness extends to the number of arguments to the function, and their datatypes.

However to provide some level of portability of user codes to different profiling libraries, we request the following meanings for certain values of level.

- level==0 Profiling is disabled.
- level==1 Profiling is enabled at a normal default level of detail.
- level==2 Profile buffers are flushed. (This may be a no-op in some profilers).
- All other values of level have profile library defined effects and additional arguments.

We also request that the default state after MPI\_INIT has been called is for profiling to be enabled at the normal default level. (i.e. as if MPI\_PCONTROL had just been called with the argument 1). This allows users to link with a profiling library and obtain profile output without having to modify their source code at all.

The provision of MPI\_PCONTROL as a no-op in the standard MPI library allows them to modify their source code to obtain more detailed profiling information, but still be able to link exactly the same code against the standard MPI library.

## 14.4 Examples

#### 14.4.1 Profiler Implementation

Suppose that the profiler wishes to accumulate the total amount of data sent by the MPI\_SEND function, along with the total elapsed time spent in the function. This could trivially be achieved thus

```
1
        int extent;
2
                      = PMPI_Send(buffer,count,datatype,dest,tag,comm);
        int result
3
4
        MPI_Type_size(datatype, &extent); /* Compute size */
5
        totalBytes += count*extent;
6
7
        totalTime += MPI_Wtime() - tstart;
                                                      /* and time
                                                                             */
8
9
        return result;
10
     }
11
```

#### 14.4.2 MPI Library Implementation

On a Unix system, in which the MPI library is implemented in C, then there are various possible options, of which two of the most obvious are presented here. Which is better depends on whether the linker and compiler support weak symbols.

#### Systems with Weak Symbols

If the compiler and linker support weak external symbols (e.g. Solaris 2.x, other system V.4 machines), then only a single library is required through the use of #pragma weak thus

```
#pragma weak MPI_Example = PMPI_Example
int PMPI_Example(/* appropriate args */)
{
    /* Useful content */
}
```

The effect of this #pragma is to define the external symbol MPI\_Example as a weak definition. This means that the linker will not complain if there is another definition of the symbol (for instance in the profiling library), however if no other definition exists, then the linker will use the weak definition.

#### Systems Without Weak Symbols

In the absence of weak symbols then one possible solution would be to use the C macro pre-processor thus

```
39
     #ifdef PROFILELIB
40
     #
           ifdef __STDC__
41
     #
               define FUNCTION(name) P##name
42
     #
           else
43
               define FUNCTION(name) P/**/name
44
           endif
45
     #else
46
           define FUNCTION(name) name
47
     #endif
```

14.4. EXAMPLES 457

Each of the user visible functions in the library would then be declared thus

```
int FUNCTION(MPI_Example)(/* appropriate args */)
{
    /* Useful content */
}
```

The same source file can then be compiled to produce both versions of the library, depending on the state of the PROFILELIB macro symbol.

It is required that the standard MPI library be built in such a way that the inclusion of MPI functions can be achieved one at a time. This is a somewhat unpleasant requirement, since it may mean that each external function has to be compiled from a separate file. However this is necessary so that the author of the profiling library need only define those MPI functions that she wishes to intercept, references to any others being fulfilled by the normal MPI library. Therefore the link step can look something like this

```
% cc ... -lmyprof -lpmpi -lmpi
```

Here libmyprof.a contains the profiler functions that intercept some of the MPI functions. libpmpi.a contains the "name shifted" MPI functions, and libmpi.a contains the normal definitions of the MPI functions.

#### 14.4.3 Complications

#### Multiple Counting

Since parts of the MPI library may themselves be implemented using more basic MPI functions (e.g. a portable implementation of the collective operations implemented using point to point communications), there is potential for profiling functions to be called from within an MPI function that was called from a profiling function. This could lead to "double counting" of the time spent in the inner routine. Since this effect could actually be useful under some circumstances (e.g. it might allow one to answer the question "How much time is spent in the point to point routines when they're called from collective functions?"), we have decided not to enforce any restrictions on the author of the MPI library that would overcome this. Therefore the author of the profiling library should be aware of this problem, and guard against it herself. In a single threaded world this is easily achieved through use of a static variable in the profiling code that remembers if you are already inside a profiling routine. It becomes more complex in a multi-threaded environment (as does the meaning of the times recorded!)

#### Linker Oddities

The Unix linker traditionally operates in one pass: the effect of this is that functions from libraries are only included in the image if they are needed at the time the library is scanned. When combined with weak symbols, or multiple definitions of the same function, this can cause odd (and unexpected) effects.

Consider, for instance, an implementation of MPI in which the Fortran binding is achieved by using wrapper functions on top of the C implementation. The author of the profile library then assumes that it is reasonable only to provide profile functions for the C binding, since Fortran will eventually call these, and the cost of the wrappers is assumed

to be small. However, if the wrapper functions are not in the profiling library, then none of the profiled entry points will be undefined when the profiling library is called. Therefore none of the profiling code will be included in the image. When the standard MPI library is scanned, the Fortran wrappers will be resolved, and will also pull in the base versions of the MPI functions. The overall effect is that the code will link successfully, but will not be profiled.

To overcome this we must ensure that the Fortran wrapper functions are included in the profiling version of the library. We ensure that this is possible by requiring that these be separable from the rest of the base MPI library. This allows them to be ared out of the base library and into the profiling one.

### 14.5 Multiple Levels of Interception

The scheme given here does not directly support the nesting of profiling functions, since it provides only a single alternative name for each MPI function. Consideration was given to an implementation that would allow multiple levels of call interception, however we were unable to construct an implementation of this that did not have the following disadvantages

- assuming a particular implementation language.
- imposing a run time cost even when no profiling was taking place.

Since one of the objectives of MPI is to permit efficient, low latency implementations, and it is not the business of a standard to require a particular implementation language, we decided to accept the scheme outlined above.

Note, however, that it is possible to use the scheme above to implement a multi-level system, since the function called by the user may call many different profiling functions before calling the underlying MPI function.

Unfortunately such an implementation may require more cooperation between the different profiling libraries than is required for the single level implementation detailed above.

## Chapter 15

## Deprecated Functions

### 15.1 Deprecated since MPI-2.0

The following function is deprecated and is superseded by MPI\_TYPE\_CREATE\_HVECTOR in MPI-2.0. The language independent definition and the C binding of the deprecated function is the same as of the new function, except of the function name. Only the Fortran language binding is different.

#### MPI\_TYPE\_HVECTOR( count, blocklength, stride, oldtype, newtype)

IN	count	number of blocks (non-negative integer)
IN	blocklength	number of elements in each block (non-negative integer) $$
IN	stride	number of bytes between start of each block (integer)
IN	oldtype	old datatype (handle)
OUT	newtype	new datatype (handle)

MPI\_TYPE\_HVECTOR(COUNT, BLOCKLENGTH, STRIDE, OLDTYPE, NEWTYPE, IERROR)
INTEGER COUNT, BLOCKLENGTH, STRIDE, OLDTYPE, NEWTYPE, IERROR

The following function is deprecated and is superseded by MPI\_TYPE\_CREATE\_HINDEXED in MPI-2.0. The language independent definition and the C binding of the deprecated function is the same as of the new function, except of the function name. Only the Fortran language binding is different.

```
1
      MPI_TYPE_HINDEXED( count, array_of_blocklengths, array_of_displacements, oldtype, new-
2
      type)
3
       IN
                                              number of blocks - also number of entries in
                 count
4
                                              array_of_displacements and array_of_blocklengths (non-
5
                                              negative integer)
6
       IN
                 array_of_blocklengths
                                              number of elements in each block (array of non-negative
                                              integers)
9
       IN
                 array_of_displacements
                                              byte displacement of each block (array of integer)
10
       IN
                 oldtype
                                              old datatype (handle)
11
       OUT
                 newtype
                                              new datatype (handle)
12
13
      int MPI_Type_hindexed(int count, int *array_of_blocklengths,
14
                     MPI_Aint *array_of_displacements, MPI_Datatype oldtype,
15
16
                     MPI_Datatype *newtype)
17
     MPI_TYPE_HINDEXED(COUNT, ARRAY_OF_BLOCKLENGTHS, ARRAY_OF_DISPLACEMENTS,
18
                     OLDTYPE, NEWTYPE, IERROR)
19
          INTEGER COUNT, ARRAY_OF_BLOCKLENGTHS(*), ARRAY_OF_DISPLACEMENTS(*),
20
          OLDTYPE, NEWTYPE, IERROR
21
          The following function is deprecated and is superseded by
22
23
      MPI_TYPE_CREATE_STRUCT in MPI-2.0. The language independent definition and the C
24
      binding of the deprecated function is the same as of the new function, except of the function
25
      name. Only the Fortran language binding is different.
26
27
      MPI_TYPE_STRUCT(count, array_of_blocklengths, array_of_displacements, array_of_types,
28
      newtype)
29
30
       IN
                                              number of blocks (integer) (non-negative integer) -
                 count
31
                                              also number of entries in arrays array_of_types,
32
                                              array_of_displacements and array_of_blocklengths
33
       IN
                 array_of_blocklength
                                              number of elements in each block (array of non-negative
34
                                              integer)
35
       IN
                 array_of_displacements
                                              byte displacement of each block (array of integer)
36
37
       IN
                 array_of_types
                                              type of elements in each block (array of handles to
38
                                              datatype objects)
39
        OUT
                  newtype
                                              new datatype (handle)
40
41
      int MPI_Type_struct(int count, int *array_of_blocklengths,
42
                     MPI_Aint *array_of_displacements,
43
                     MPI_Datatype *array_of_types, MPI_Datatype *newtype)
44
45
     MPI_TYPE_STRUCT(COUNT, ARRAY_OF_BLOCKLENGTHS, ARRAY_OF_DISPLACEMENTS,
46
                     ARRAY_OF_TYPES, NEWTYPE, IERROR)
47
          INTEGER COUNT, ARRAY_OF_BLOCKLENGTHS(*), ARRAY_OF_DISPLACEMENTS(*),
          ARRAY_OF_TYPES(*), NEWTYPE, IERROR
```

5

11

12 13

14

15

16

18 19 20

21

22

23

2425

26

27

28 29

30

31

33

34 35

36

37

38 39

41

42

The following function is deprecated and is superseded by MPI\_GET\_ADDRESS in MPI-2.0. The language independent definition and the C binding of the deprecated function is the same as of the new function, except of the function name. Only the Fortran language binding is different. MPI\_ADDRESS(location, address) location IN location in caller memory (choice) OUT address address of location (integer) int MPI\_Address(void\* location, MPI\_Aint \*address) MPI\_ADDRESS(LOCATION, ADDRESS, IERROR) <type> LOCATION(\*) INTEGER ADDRESS, IERROR The following functions are deprecated and are superseded by MPI\_TYPE\_GET\_EXTENT in MPI-2.0. MPI\_TYPE\_EXTENT(datatype, extent)

IN datatype (handle)

OUT extent datatype extent (integer)

int MPI\_Type\_extent(MPI\_Datatype datatype, MPI\_Aint \*extent)

MPI\_TYPE\_EXTENT(DATATYPE, EXTENT, IERROR)
INTEGER DATATYPE, EXTENT, IERROR

Returns the extent of a datatype, where extent is as defined on page 96.

The two functions below can be used for finding the lower bound and the upper bound of a datatype.

MPI\_TYPE\_LB( datatype, displacement)

IN datatype (handle)

OUT displacement displacement of lower bound from origin, in bytes (integer)

int MPI\_Type\_lb(MPI\_Datatype datatype, MPI\_Aint\* displacement)

MPI\_TYPE\_LB( DATATYPE, DISPLACEMENT, IERROR)
INTEGER DATATYPE, DISPLACEMENT, IERROR

```
1
     MPI_TYPE_UB( datatype, displacement)
2
       IN
                 datatype
                                             datatype (handle)
3
       OUT
                 displacement
                                             displacement of upper bound from origin, in bytes (in-
4
                                             teger)
5
6
7
     int MPI_Type_ub(MPI_Datatype datatype, MPI_Aint* displacement)
8
     MPI_TYPE_UB( DATATYPE, DISPLACEMENT, IERROR)
9
          INTEGER DATATYPE, DISPLACEMENT, IERROR
10
11
         The following function is deprecated and is superseded by
     MPI_COMM_CREATE_KEYVAL in MPI-2.0. The language independent definition of the
12
13
     deprecated function is the same as that of the new function, except for the function name
14
     and a different behavior in the C/Fortran language interoperability, see Section 16.3.7 on
15
     page 505. The language bindings are modified.
16
17
     MPI_KEYVAL_CREATE(copy_fn, delete_fn, keyval, extra_state)
18
19
       IN
                 copy_fn
                                             Copy callback function for keyval
20
       IN
                 delete_fn
                                             Delete callback function for keyval
21
       OUT
                 keyval
                                             key value for future access (integer)
22
23
       IN
                                             Extra state for callback functions
                 extra_state
24
25
     int MPI_Keyval_create(MPI_Copy_function *copy_fn, MPI_Delete_function
26
                    *delete_fn, int *keyval, void* extra_state)
27
     MPI_KEYVAL_CREATE(COPY_FN, DELETE_FN, KEYVAL, EXTRA_STATE, IERROR)
28
          EXTERNAL COPY_FN, DELETE_FN
29
          INTEGER KEYVAL, EXTRA_STATE, IERROR
30
31
         The copy fn function is invoked when a communicator is duplicated by
32
     MPI_COMM_DUP. copy_fn should be of type MPI_Copy_function, which is defined as follows:
33
34
     typedef int MPI_Copy_function(MPI_Comm oldcomm, int keyval,
35
                                       void *extra_state, void *attribute_val_in,
36
37
                                       void *attribute_val_out, int *flag)
38
          A Fortran declaration for such a function is as follows:
39
     SUBROUTINE COPY_FUNCTION(OLDCOMM, KEYVAL, EXTRA_STATE, ATTRIBUTE_VAL_IN,
40
                    ATTRIBUTE_VAL_OUT, FLAG, IERR)
41
          INTEGER OLDCOMM, KEYVAL, EXTRA_STATE, ATTRIBUTE_VAL_IN,
42
          ATTRIBUTE_VAL_OUT, IERR
43
          LOGICAL FLAG
44
45
          copy_fn may be specified as MPI_NULL_COPY_FN or MPI_DUP_FN from either C or
46
     FORTRAN; MPI_NULL_COPY_FN is a function that does nothing other than returning
```

flag = 0 and MPI\_SUCCESS. MPI\_DUP\_FN is a simple-minded copy function that sets flag = 0

1, returns the value of attribute\_val\_in in attribute\_val\_out, and returns MPI\_SUCCESS. Note that MPI\_NULL\_COPY\_FN and MPI\_DUP\_FN are also deprecated.

Analogous to copy\_fn is a callback deletion function, defined as follows. The delete\_fn function is invoked when a communicator is deleted by MPI\_COMM\_FREE or when a call is made explicitly to MPI\_ATTR\_DELETE. delete\_fn should be of type MPI\_Delete\_function, which is defined as follows:

```
typedef int MPI_Delete_function(MPI_Comm comm, int keyval,
void *attribute_val, void *extra_state);
```

A Fortran declaration for such a function is as follows:

SUBROUTINE DELETE\_FUNCTION(COMM, KEYVAL, ATTRIBUTE\_VAL, EXTRA\_STATE, IERR)
INTEGER COMM, KEYVAL, ATTRIBUTE\_VAL, EXTRA\_STATE, IERR

delete\_fn may be specified as MPI\_NULL\_DELETE\_FN from either C or FORTRAN; MPI\_NULL\_DELETE\_FN is a function that does nothing, other than returning MPI\_SUCCESS. Note that MPI\_NULL\_DELETE\_FN is also deprecated.

The following function is deprecated and is superseded by MPI\_COMM\_FREE\_KEYVAL in MPI-2.0. The language independent definition of the deprecated function is the same as of the new function, except of the function name. The language bindings are modified.

```
MPI_KEYVAL_FREE(keyval)
```

INOUT keyval Frees the integer key value (integer)

int MPI\_Keyval\_free(int \*keyval)

MPI\_KEYVAL\_FREE(KEYVAL, IERROR)
INTEGER KEYVAL, IERROR

The following function is deprecated and is superseded by MPI\_COMM\_SET\_ATTR in MPI-2.0. The language independent definition of the deprecated function is the same as of the new function, except of the function name. The language bindings are modified.

#### MPI\_ATTR\_PUT(comm, keyval, attribute\_val)

INOUT	comm	communicator to which attribute will be attached (handle)
IN	keyval	key value, as returned by MPI_KEYVAL_CREATE (integer)
IN	attribute_val	attribute value

int MPI\_Attr\_put(MPI\_Comm comm, int keyval, void\* attribute\_val)

```
MPI_ATTR_PUT(COMM, KEYVAL, ATTRIBUTE_VAL, IERROR)
INTEGER COMM, KEYVAL, ATTRIBUTE_VAL, IERROR
```

The following function is deprecated and is superseded by MPI\_COMM\_GET\_ATTR in MPI-2.0. The language independent definition of the deprecated function is the same as of the new function, except of the function name. The language bindings are modified.

which is defined as:

48

```
1
     MPI_ATTR_GET(comm, keyval, attribute_val, flag)
2
       IN
                 comm
                                              communicator to which attribute is attached (handle)
3
       IN
                 keyval
                                              key value (integer)
4
5
       OUT
                 attribute_val
                                              attribute value, unless flag = false
6
       OUT
                 flag
                                              true if an attribute value was extracted; false if no
7
                                              attribute is associated with the key
8
9
     int MPI_Attr_get(MPI_Comm comm, int keyval, void *attribute_val, int *flag)
10
11
     MPI_ATTR_GET(COMM, KEYVAL, ATTRIBUTE_VAL, FLAG, IERROR)
12
          INTEGER COMM, KEYVAL, ATTRIBUTE_VAL, IERROR
13
          LOGICAL FLAG
14
          The following function is deprecated and is superseded by MPI_COMM_DELETE_ATTR
15
     in MPI-2.0. The language independent definition of the deprecated function is the same as
16
     of the new function, except of the function name. The language bindings are modified.
17
18
19
     MPI_ATTR_DELETE(comm, keyval)
20
       INOUT
                                              communicator to which attribute is attached (handle)
                 comm
21
22
       IN
                 keyval
                                              The key value of the deleted attribute (integer)
23
24
     int MPI_Attr_delete(MPI_Comm comm, int keyval)
25
     MPI_ATTR_DELETE(COMM, KEYVAL, IERROR)
26
          INTEGER COMM, KEYVAL, IERROR
27
28
          The following function is deprecated and is superseded by
29
     MPI_COMM_CREATE_ERRHANDLER in MPI-2.0. The language independent definition
30
     of the deprecated function is the same as of the new function, except of the function name.
31
     The language bindings are modified.
32
33
34
     MPI_ERRHANDLER_CREATE( function, errhandler )
35
       IN
                 function
                                              user defined error handling procedure
36
       OUT
                 errhandler
                                              MPI error handler (handle)
37
38
39
     int MPI_Errhandler_create(MPI_Handler_function *function,
                     MPI_Errhandler *errhandler)
40
41
     MPI_ERRHANDLER_CREATE(FUNCTION, ERRHANDLER, IERROR)
42
          EXTERNAL FUNCTION
43
          INTEGER ERRHANDLER, IERROR
44
          Register the user routine function for use as an MPI exception handler. Returns in
45
46
     errhandler a handle to the registered exception handler.
47
          In the C language, the user routine should be a C function of type MPI_Handler_function,
```

```
typedef void (MPI_Handler_function)(MPI_Comm *, int *, ...);
```

The first argument is the communicator in use, the second is the error code to be returned.

In the Fortran language, the user routine should be of the form:

```
SUBROUTINE HANDLER_FUNCTION(COMM, ERROR_CODE)
INTEGER COMM, ERROR_CODE
```

The following function is deprecated and is superseded by MPI\_COMM\_SET\_ERRHANDLER in MPI-2.0. The language independent definition of the deprecated function is the same as of the new function, except of the function name. The language bindings are modified.

#### MPI\_ERRHANDLER\_SET( comm, errhandler )

```
INOUT comm communicator to set the error handler for (handle)

IN errhandler new MPI error handler for communicator (handle)
```

int MPI\_Errhandler\_set(MPI\_Comm comm, MPI\_Errhandler errhandler)

```
MPI_ERRHANDLER_SET(COMM, ERRHANDLER, IERROR)
INTEGER COMM, ERRHANDLER, IERROR
```

Associates the new error handler errorhandler with communicator comm at the calling process. Note that an error handler is always associated with the communicator.

The following function is deprecated and is superseded by MPI\_COMM\_GET\_ERRHANDLER in MPI-2.0. The language independent definition of the deprecated function is the same as of the new function, except of the function name. The language bindings are modified.

#### MPI\_ERRHANDLER\_GET( comm, errhandler )

```
OUT comm communicator to get the error handler from (handle)

MPI error handler currently associated with communicator (handle)
```

```
int MPI_Errhandler_get(MPI_Comm comm, MPI_Errhandler *errhandler)
```

```
MPI_ERRHANDLER_GET(COMM, ERRHANDLER, IERROR)
INTEGER COMM, ERRHANDLER, IERROR
```

Returns in errhandler (a handle to) the error handler that is currently associated with communicator comm.

## 15.2 Deprecated since MPI-2.2

The entire set of C++ language bindings have been deprecated.

 Rationale. The C++ bindings add minimal functionality over the C bindings while incurring a significant amount of maintenance to the MPI specification. Since the C++ bindings are effectively a one-to-one mapping of the C bindings, it should be relatively easy to convert existing C++ MPI applications to use the MPI C bindings. Additionally, there are third party packages available that provide C++ class library functionality (i.e., C++-specific functionality layered on top of the MPI C bindings) that are likely more expressive and/or natural to C++ programmers and are not suitable for standardization in this specification. (End of rationale.)

The following function typedefs have been deprecated and are superseded by new names. Other than the typedef names, the function signatures are exactly the same; the names were updated to match conventions of other function typedef names.

Deprecated Name	New Name
MPI_Comm_errhandler_fn	MPI_Comm_errhandler_function
<pre>MPI::Comm::Errhandler_fn</pre>	MPI::Comm::Errhandler_function
MPI_File_errhandler_fn	MPI_File_errhandler_function
<pre>MPI::File::Errhandler_fn</pre>	<pre>MPI::File::Errhandler_function</pre>
MPI_Win_errhandler_fn	MPI_Win_errhandler_function
MPI::Win::Errhandler_fn	<pre>MPI::Win:::Errhandler_function</pre>

## Chapter 16

# Language Bindings

### 16.1 C++

#### 16.1.1 Overview

The C++ language bindings have been deprecated.

There are some issues specific to C++ that must be considered in the design of an interface that go beyond the simple description of language bindings. In particular, in C++, we must be concerned with the design of objects and their interfaces, rather than just the design of a language-specific functional interface to MPI. Fortunately, the design of MPI was based on the notion of objects, so a natural set of classes is already part of MPI.

MPI-2 includes C++ bindings as part of its function specifications. In some cases, MPI-2 provides new names for the C bindings of MPI-1 functions. In this case, the C++ binding matches the new C name — there is no binding for the deprecated name.

#### 16.1.2 Design

The C++ language interface for MPI is designed according to the following criteria:

- 1. The C++ language interface consists of a small set of classes with a lightweight functional interface to MPI. The classes are based upon the fundamental MPI object types (e.g., communicator, group, etc.).
- 2. The MPI C++ language bindings provide a semantically correct interface to MPI.
- 3. To the greatest extent possible, the C++ bindings for MPI functions are member functions of MPI classes.

Rationale. Providing a lightweight set of MPI objects that correspond to the basic MPI types is the best fit to MPI's implicit object-based design; methods can be supplied for these objects to realize MPI functionality. The existing C bindings can be used in C++ programs, but much of the expressive power of the C++ language is forfeited. On the other hand, while a comprehensive class library would make user programming more elegant, such a library it is not suitable as a language binding for MPI since a binding must provide a direct and unambiguous mapping to the specified functionality of MPI. (End of rationale.)

2

3

5

6

9

10

11

12

13

14

15

16

17

18

19

20

21

22

23

24

25

26

27

28

29 30

31

32 33

34 35

36

37

38

39

40

41

42

43

44 45

46

47

#### 16.1.3 C++ Classes for MPI

All MPI classes, constants, and functions are declared within the scope of an MPI namespace. Thus, instead of the MPI\_ prefix that is used in C and Fortran, MPI functions essentially have an MPI:: prefix.

The members of the MPI namespace are those classes corresponding to objects implicitly used by MPI. An abbreviated definition of the MPI namespace and its member classes is as follows:

```
namespace MPI {
  class Comm
                                          {...};
  class Intracomm : public Comm
                                          {...}:
  class Graphcomm : public Intracomm
                                          {...};
  class Distgraphcomm : public Intracomm {...};
  class Cartcomm : public Intracomm
                                          {...};
  class Intercomm : public Comm
                                          {...};
  class Datatype
                                          {...};
                                          {...};
  class Errhandler
                                          {...};
  class Exception
  class File
                                          {...};
                                          {...};
  class Group
  class Info
                                          {...};
  class Op
                                          {...};
  class Request
                                          {...};
                                          {...};
  class Prequest
                  : public Request
  class Grequest
                 : public Request
                                          {...};
  class Status
                                          {...};
  class Win
                                           {...};
};
```

Note that there are a small number of derived classes, and that virtual inheritance is not used.

#### 16.1.4 Class Member Functions for MPI

Besides the member functions which constitute the C++ language bindings for MPI, the C++ language interface has additional functions (as required by the C++ language). In particular, the C++ language interface must provide a constructor and destructor, an assignment operator, and comparison operators.

The complete set of C++ language bindings for MPI is presented in Annex A.4. The bindings take advantage of some important C++ features, such as references and const. Declarations (which apply to all MPI member classes) for construction, destruction, copying, assignment, comparison, and mixed-language operability are also provided.

Except where indicated, all non-static member functions (except for constructors and the assignment operator) of MPI member classes are virtual functions.

Rationale. Providing virtual member functions is an important part of design for inheritance. Virtual functions can be bound at run-time, which allows users of libraries to re-define the behavior of objects already contained in a library. There is a small

16.1. C++

performance penalty that must be paid (the virtual function must be looked up before it can be called). However, users concerned about this performance penalty can force compile-time function binding. (*End of rationale*.)

#### **Example 16.1** Example showing a derived MPI class.

Advice to implementors. Implementors must be careful to avoid unintended side effects from class libraries that use inheritance, especially in layered implementations. For example, if MPI\_BCAST is implemented by repeated calls to MPI\_SEND or MPI\_RECV, the behavior of MPI\_BCAST cannot be changed by derived communicator classes that might redefine MPI\_SEND or MPI\_RECV. The implementation of MPI\_BCAST must explicitly use the MPI\_SEND (or MPI\_RECV) of the base MPI::Comm class. (End of advice to implementors.)

#### 16.1.5 Semantics

The semantics of the member functions constituting the C++ language binding for MPI are specified by the MPI function description itself. Here, we specify the semantics for those portions of the C++ language interface that are not part of the language binding. In this subsection, functions are prototyped using the type MPI:: $\langle CLASS \rangle$  rather than listing each function for every MPI class; the word  $\langle CLASS \rangle$  can be replaced with any valid MPI class name (e.g., Group), except as noted.

 ${\bf Construction}\ /\ {\bf Destruction}\ /\ {\bf$ 

```
{ MPI::<CLASS>() (binding deprecated, see Section 15.2) }
{ ~MPI::<CLASS>() (binding deprecated, see Section 15.2) }
```

In terms of construction and destruction, opaque MPI user level objects behave like handles. Default constructors for all MPI objects except MPI::Status create corresponding MPI::\*\_NULL handles. That is, when an MPI object is instantiated, comparing it with its corresponding MPI::\*\_NULL object will return true. The default constructors do not create new MPI opaque objects. Some classes have a member function Create() for this purpose.

Example 16.2 In the following code fragment, the test will return true and the message will be sent to cout.

```
void foo()

void foo()

MPI::Intracomm bar;

if (bar == MPI::COMM_NULL)

cout << "bar is MPI::COMM_NULL" << endl;

}
</pre>
```

The destructor for each MPI user level object does *not* invoke the corresponding MPI\_\*\_FREE function (if it exists).

Rationale. MPI\_\*\_FREE functions are not automatically invoked for the following reasons:

- 1. Automatic destruction contradicts the shallow-copy semantics of the MPI classes.
- 2. The model put forth in MPI makes memory allocation and deallocation the responsibility of the user, not the implementation.
- 3. Calling MPI\_\*\_FREE upon destruction could have unintended side effects, including triggering collective operations (this also affects the copy, assignment, and construction semantics). In the following example, we would want neither foo\_comm nor bar\_comm to automatically invoke MPI\_\*\_FREE upon exit from the function.

```
void example_function()
{
    MPI::Intracomm foo_comm(MPI::COMM_WORLD), bar_comm;
    bar_comm = MPI::COMM_WORLD.Dup();
    // rest of function
}
(End of rationale.)
```

Copy / Assignment The copy constructor and assignment operator are prototyped as follows:

```
{ MPI::<CLASS>(const MPI::<CLASS>& data) (binding deprecated, see Section 15.2) }
{ MPI::<CLASS>& MPI::<CLASS>::operator=(const MPI::<CLASS>& data) (binding deprecated, see Section 15.2) }
```

In terms of copying and assignment, opaque MPI user level objects behave like handles. Copy constructors perform handle-based (shallow) copies. MPI::Status objects are exceptions to this rule. These objects perform deep copies for assignment and copy construction.

Advice to implementors. Each MPI user level object is likely to contain, by value or by reference, implementation-dependent state information. The assignment and copying of MPI object handles may simply copy this value (or reference). (End of advice to implementors.)

16.1. C++

**Example 16.3** Example using assignment operator. In this example,

MPI::Intracomm::Dup() is *not* called for foo\_comm. The object foo\_comm is simply an alias for MPI::COMM\_WORLD. But bar\_comm is created with a call to

MPI::Intracomm::Dup() and is therefore a different communicator than foo\_comm (and thus different from MPI::COMM\_WORLD). baz\_comm becomes an alias for bar\_comm. If one of bar\_comm or baz\_comm is freed with MPI\_COMM\_FREE it will be set to MPI::COMM\_NULL. The state of the other handle will be undefined — it will be invalid, but not necessarily set to MPI::COMM\_NULL.

```
MPI::Intracomm foo_comm, bar_comm; baz_comm;
```

```
foo_comm = MPI::COMM_WORLD;
bar_comm = MPI::COMM_WORLD.Dup();
baz_comm = bar_comm;
```

Comparison The comparison operators are prototyped as follows:

```
{bool MPI::<CLASS>::operator==(const MPI::<CLASS>& data) const (binding deprecated, see Section 15.2) }
```

```
{bool MPI::<CLASS>::operator!=(const MPI::<CLASS>& data) const (binding deprecated, see Section 15.2) }
```

The member function operator==() returns true only when the handles reference the same internal MPI object, false otherwise. operator!=() returns the boolean complement of operator==(). However, since the Status class is not a handle to an underlying MPI object, it does not make sense to compare Status instances. Therefore, the operator==() and operator!=() functions are not defined on the Status class.

Constants Constants are singleton objects and are declared const. Note that not all globally defined MPI objects are constant. For example, MPI::COMM\_WORLD and MPI::COMM\_SELF are not const.

#### 16.1.6 C++ Datatypes

Table 16.1 lists all of the C++ predefined MPI datatypes and their corresponding C and C++ datatypes, Table 16.2 lists all of the Fortran predefined MPI datatypes and their corresponding Fortran 77 datatypes. Table 16.3 lists the C++ names for all other MPI datatypes.

MPI::BYTE and MPI::PACKED conform to the same restrictions as MPI\_BYTE and MPI\_PACKED, listed in Sections 3.2.2 on page 27 and Sections 4.2 on page 121, respectively. The following table defines groups of MPI predefined datatypes:

```
C integer:

MPI::INT, MPI::LONG, MPI::SHORT,

MPI::UNSIGNED_SHORT, MPI::UNSIGNED,

MPI::UNSIGNED_LONG,

MPI::LONG_LONG, MPI::UNSIGNED_LONG_LONG,

MPI::SIGNED_CHAR, MPI::UNSIGNED_CHAR

Fortran integer:

MPI::INTEGER

and handles returned from

48
```

1	
2	

2	
3	
4	
5	
6	
7	
8	
9	
10	
11	
12	
13	
14	
15	
16	
17	
18	
19	
20	
21	
22	
23	

MPI datatype	C datatype	C++ datatype
MPI::CHAR	char	char
MPI::SHORT	signed short	signed short
MPI::INT	signed int	signed int
MPI::LONG	signed long	signed long
MPI::LONG_LONG	signed long long	signed long long
MPI::SIGNED_CHAR	signed char	signed char
MPI::UNSIGNED_CHAR	unsigned char	unsigned char
MPI::UNSIGNED_SHORT	unsigned short	unsigned short
MPI::UNSIGNED	unsigned int	unsigned int
MPI::UNSIGNED_LONG	unsigned long	unsigned long int
MPI::UNSIGNED_LONG_LONG	unsigned long long	unsigned long long
MPI::FLOAT	float	float
MPI::DOUBLE	double	double
MPI::LONG_DOUBLE	long double	long double
MPI::BOOL		bool
MPI::COMPLEX		Complex <float></float>
MPI::DOUBLE_COMPLEX		Complex <double></double>
MPI::LONG_DOUBLE_COMPLEX		Complex <long double=""></long>
MPI::WCHAR	wchar_t	wchar_t
MPI::BYTE		
MPI::PACKED		

Table 16.1: C++ names for the MPI C and C++ predefined datatypes, and their corresponding C/C++ datatypes.

MPI datatype	Fortran datatype
MPI::INTEGER	INTEGER
MPI::REAL	REAL
MPI::DOUBLE_PRECISION	DOUBLE PRECISION
MPI::F_COMPLEX	COMPLEX
MPI::LOGICAL	LOGICAL
MPI::CHARACTER	CHARACTER(1)
MPI::BYTE	
MPI::PACKED	

Table 16.2: C++ names for the MPI Fortran predefined datatypes, and their corresponding Fortran 77 datatypes.

16.1. C++

MPI datatype	Description
MPI::FLOAT_INT	C/C++ reduction type
MPI::DOUBLE_INT	C/C++ reduction type
MPI::LONG_INT	C/C++ reduction type
MPI::TWOINT	C/C++ reduction type
MPI::SHORT_INT	C/C++ reduction type
MPI::LONG_DOUBLE_INT	C/C++ reduction type
MPI::TWOREAL	Fortran reduction type
MPI::TWODOUBLE_PRECISION	Fortran reduction type
MPI::TWOINTEGER	Fortran reduction type
MPI::F_DOUBLE_COMPLEX	Optional Fortran type
MPI::INTEGER1	Explicit size type
MPI::INTEGER2	Explicit size type
MPI::INTEGER4	Explicit size type
MPI::INTEGER8	Explicit size type
MPI::INTEGER16	Explicit size type
MPI::REAL2	Explicit size type
MPI::REAL4	Explicit size type
MPI::REAL8	Explicit size type
MPI::REAL16	Explicit size type
MPI::F_COMPLEX4	Explicit size type
MPI::F_COMPLEX8	Explicit size type
MPI::F_COMPLEX16	Explicit size type
MPI::F_COMPLEX32	Explicit size type

Table 16.3: C++ names for other MPI data types. Implementations may also define other optional types (e.g., MPI::INTEGER8).

1		MPI::Datatype::Create_f90_integer,
2		and if available: MPI::INTEGER1,
3		MPI::INTEGER2, MPI::INTEGER4,
4		MPI::INTEGER8, MPI::INTEGER16
5	Floating point:	MPI::FLOAT, MPI::DOUBLE, MPI::REAL,
6		MPI::DOUBLE_PRECISION,
7		MPI::LONG_DOUBLE
8		and handles returned from
9		MPI::Datatype::Create_f90_real,
10		and if available: MPI::REAL2,
11		MPI::REAL4, MPI::REAL8, MPI::REAL16
12	Logical:	MPI::LOGICAL, MPI::BOOL
13	Complex:	MPI::F_COMPLEX, MPI::COMPLEX,
14	·	MPI::F_DOUBLE_COMPLEX,
15		MPI::DOUBLE_COMPLEX,
		MPI::LONG_DOUBLE_COMPLEX
16		and handles returned from
17		MPI::Datatype::Create_f90_complex,
18		and if available: MPI::F_DOUBLE_COMPLEX,
19		MPI::F_COMPLEX4, MPI::F_COMPLEX8,
20		MPI::F_COMPLEX16, MPI::F_COMPLEX32
21	Byte:	MPI::BYTE
22	•	

Valid datatypes for each reduction operation are specified below in terms of the groups defined above.

#### Op Allowed Types

MPI::MAX, MPI::MIN

C integer, Fortran integer, Floating point

MPI::SUM, MPI::PROD

C integer, Fortran integer, Floating point, Complex C integer, Logical

MPI::LAND, MPI::LOR, MPI::LXOR MPI::BAND, MPI::BOR, MPI::BXOR

C integer, Fortran integer, Byte

MPI::MINLOC and MPI::MAXLOC perform just as their C and Fortran counterparts; see Section 5.9.4 on page 167.

#### 16.1.7 Communicators

The MPI::Comm class hierarchy makes explicit the different kinds of communicators implicitly defined by MPI and allows them to be strongly typed. Since the original design of MPI defined only one type of handle for all types of communicators, the following clarifications are provided for the C++ design.

Types of communicators There are six different types of communicators:

MPI::Comm, MPI::Intercomm, MPI::Intracomm, MPI::Cartcomm, MPI::Graphcomm, and MPI::Distgraphcomm. MPI::Comm is the abstract base communicator class, encapsulating

the functionality common to all MPI communicators. MPI::Intercomm and

MPI::Intracomm are derived from MPI::Comm. MPI::Cartcomm, MPI::Graphcomm, and

MPI::Distgraphcomm are derived from MPI::Intracomm.

16.1. C++

Advice to users. Initializing a derived class with an instance of a base class is not legal in C++. For instance, it is not legal to initialize a Cartcomm from an Intracomm. Moreover, because MPI::Comm is an abstract base class, it is non-instantiable, so that it is not possible to have an object of class MPI::Comm. However, it is possible to have a reference or a pointer to an MPI::Comm.

**Example 16.4** The following code is erroneous.

```
Intracomm intra = MPI::COMM_WORLD.Dup();
Cartcomm cart(intra);  // This is erroneous
(End of advice to users.)
```

MPI::COMM\_NULL The specific type of MPI::COMM\_NULL is implementation dependent. MPI::COMM\_NULL must be able to be used in comparisons and initializations with all types of communicators. MPI::COMM\_NULL must also be able to be passed to a function that expects a communicator argument in the parameter list (provided that MPI::COMM\_NULL is an allowed value for the communicator argument).

Rationale. There are several possibilities for implementation of MPI::COMM\_NULL. Specifying its required behavior, rather than its realization, provides maximum flexibility to implementors. (*End of rationale*.)

**Example 16.5** The following example demonstrates the behavior of assignment and comparison using MPI::COMM\_NULL.

Dup() is not defined as a member function of MPI::Comm, but it is defined for the derived classes of MPI::Comm. Dup() is not virtual and it returns its OUT parameter by value.

MPI::Comm::Clone() The C++ language interface for MPI includes a new function Clone(). MPI::Comm::Clone() is a pure virtual function. For the derived communicator classes, Clone() behaves like Dup() except that it returns a new object by reference. The Clone() functions are prototyped as follows:

```
Comm& Comm::Clone() const = 0

Intracomm& Intracomm::Clone() const

Intercomm& Intercomm::Clone() const

Cartcomm& Cartcomm::Clone() const
```

```
Graphcomm& Graphcomm::Clone() const
Distgraphcomm& Distgraphcomm::Clone() const
```

Rationale. Clone() provides the "virtual dup" functionality that is expected by C++ programmers and library writers. Since Clone() returns a new object by reference, users are responsible for eventually deleting the object. A new name is introduced rather than changing the functionality of Dup(). (End of rationale.)

Advice to implementors. Within their class declarations, prototypes for Clone() and Dup() would look like the following:

```
namespace MPI {
  class Comm {
     virtual Comm& Clone() const = 0;
  };
  class Intracomm : public Comm {
     Intracomm Dup() const { ... };
     virtual Intracomm& Clone() const { ... };
  };
  class Intercomm : public Comm {
     Intercomm Dup() const { ... };
     virtual Intercomm& Clone() const { ... };
  };
  // Cartcomm, Graphcomm,
  // and Distgraphcomm are similarly defined
};
(End of advice to implementors.)
```

#### 16.1.8 Exceptions

The C++ language interface for MPI includes the predefined error handler

MPI::ERRORS\_THROW\_EXCEPTIONS for use with the Set\_errhandler() member functions. MPI::ERRORS\_THROW\_EXCEPTIONS can only be set or retrieved by C++ functions. If a non-C++ program causes an error that invokes the MPI::ERRORS\_THROW\_EXCEPTIONS error handler, the exception will pass up the calling stack until C++ code can catch it. If there is no C++ code to catch it, the behavior is undefined. In a multi-threaded environment or if a nonblocking MPI call throws an exception while making progress in the background, the behavior is implementation dependent.

The error handler MPI::ERRORS\_THROW\_EXCEPTIONS causes an MPI::Exception to be thrown for any MPI result code other than MPI::SUCCESS. The public interface to MPI::Exception class is defined as follows:

```
namespace MPI {
  class Exception {
  public:
    Exception(int error_code);
```

16.1. C++

```
int Get_error_code() const;
int Get_error_class() const;
const char *Get_error_string() const;
};
};
```

Advice to implementors.

The exception will be thrown within the body of MPI::ERRORS\_THROW\_EXCEPTIONS. It is expected that control will be returned to the user when the exception is thrown. Some MPI functions specify certain return information in their parameters in the case of an error and MPI\_ERRORS\_RETURN is specified. The same type of return information must be provided when exceptions are thrown.

For example, MPI\_WAITALL puts an error code for each request in the corresponding entry in the status array and returns MPI\_ERR\_IN\_STATUS. When using

MPI::ERRORS\_THROW\_EXCEPTIONS, it is expected that the error codes in the status array will be set appropriately before the exception is thrown.

(End of advice to implementors.)

#### 16.1.9 Mixed-Language Operability

The C++ language interface provides functions listed below for mixed-language operability. These functions provide for a seamless transition between C and C++. For the case where the C++ class corresponding to <CLASS> has derived classes, functions are also provided for converting between the derived classes and the C MPI\_<CLASS>.

```
MPI::<CLASS>& MPI::<CLASS>::operator=(const MPI_<CLASS>& data)
MPI::<CLASS>(const MPI_<CLASS>& data)
MPI::<CLASS>::operator MPI_<CLASS>() const
```

These functions are discussed in Section 16.3.4.

#### 16.1.10 Profiling

This section specifies the requirements of a C++ profiling interface to MPI.

Advice to implementors. Since the main goal of profiling is to intercept function calls from user code, it is the implementor's decision how to layer the underlying implementation to allow function calls to be intercepted and profiled. If an implementation of the MPI C++ bindings is layered on top of MPI bindings in another language (such as C), or if the C++ bindings are layered on top of a profiling interface in another language, no extra profiling interface is necessary because the underlying MPI implementation already meets the MPI profiling interface requirements.

Native C++ MPI implementations that do not have access to other profiling interfaces must implement an interface that meets the requirements outlined in this section.

High-quality implementations can implement the interface outlined in this section in order to promote portable C++ profiling libraries. Implementors may wish to provide

that are already layered on top of bindings in another language or another profiling interface will have to insert a third layer to implement the C++ profiling interface. (End of advice to implementors.)

To meet the requirements of the C++ MPI profiling interface, an implementation of the MPI functions must:

an option whether to build the C++ profiling interface or not; C++ implementations

1. Provide a mechanism through which all of the MPI defined functions may be accessed with a name shift. Thus all of the MPI functions (which normally start with the prefix "MPI::") should also be accessible with the prefix "PMPI::"

2. Ensure that those MPI functions which are not replaced may still be linked into an executable image without causing name clashes.

3. Document the implementation of different language bindings of the MPI interface if they are layered on top of each other, so that profiler developer knows whether they must implement the profile interface for each binding, or can economize by implementing it only for the lowest level routines.

4. Where the implementation of different language bindings is done through a layered approach (e.g., the C++ binding is a set of "wrapper" functions which call the C implementation), ensure that these wrapper functions are separable from the rest of the library.

This is necessary to allow a separate profiling library to be correctly implemented, since (at least with Unix linker semantics) the profiling library must contain these wrapper functions if it is to perform as expected. This requirement allows the author of the profiling library to extract these functions from the original MPI library and add them into the profiling library without bringing along any other unnecessary code.

5. Provide a no-op routine MPI::Pcontrol in the MPI library.

Advice to implementors. There are (at least) two apparent options for implementing the C++ profiling interface: inheritance or caching. An inheritance-based approach may not be attractive because it may require a virtual inheritance implementation of the communicator classes. Thus, it is most likely that implementors will cache PMPI objects on their corresponding MPI objects. The caching scheme is outlined below.

The "real" entry points to each routine can be provided within a namespace PMPI. The non-profiling version can then be provided within a namespace MPI.

Caching instances of PMPI objects in the MPI handles provides the "has a" relationship that is necessary to implement the profiling scheme.

Each instance of an MPI object simply "wraps up" an instance of a PMPI object. MPI objects can then perform profiling actions before invoking the corresponding function in their internal PMPI object.

The key to making the profiling work by simply re-linking programs is by having a header file that *declares* all the MPI functions. The functions must be *defined* elsewhere, and compiled into a library. MPI constants should be declared extern in the MPI namespace. For example, the following is an excerpt from a sample mpi.h file:

 16.1. C++

2

11

12

13 14

15

16

18

19

20

21 22

23

24

27

28

29

30

31 32

33 34

35 36

37

38 39

41 42

43 44 45

46 47

```
Example 16.6 Sample mpi.h file.
```

```
namespace PMPI {
  class Comm {
 public:
    int Get_size() const;
  };
  // etc.
};
namespace MPI {
public:
  class Comm {
 public:
    int Get_size() const;
 private:
    PMPI::Comm pmpi_comm;
  };
};
```

Note that all constructors, the assignment operator, and the destructor in the MPI class will need to initialize/destroy the internal PMPI object as appropriate.

The definitions of the functions must be in separate object files; the PMPI class member functions and the non-profiling versions of the MPI class member functions can be compiled into libmpi.a, while the profiling versions can be compiled into libmpi.a. Note that the PMPI class member functions and the MPI constants must be in different object files than the non-profiling MPI class member functions in the libmpi.a library to prevent multiple definitions of MPI class member function names when linking both libmpi.a and libpmpi.a. For example:

Example 16.7 pmpi.cc, to be compiled into libmpi.a.

```
int PMPI::Comm::Get_size() const
{
    // Implementation of MPI_COMM_SIZE
}
```

Example 16.8 constants.cc, to be compiled into libmpi.a.

```
const MPI::Intracomm MPI::COMM_WORLD;
```

Example 16.9 mpi\_no\_profile.cc, to be compiled into libmpi.a.

2

3

5 6 7

9

11

18 19

20 21

22 23

24

25

26 27

28

29

30

31

32 33

34

35 36

37

38

39

41

42

43 44

45

46

47

```
int MPI::Comm::Get_size() const
          {
            return pmpi_comm.Get_size();
          }
          Example 16.10 mpi_profile.cc, to be compiled into libpmpi.a.
          int MPI::Comm::Get_size() const
10
          {
            // Do profiling stuff
12
            int ret = pmpi_comm.Get_size();
13
            // More profiling stuff
14
            return ret;
15
          }
16
17
          (End of advice to implementors.)
```

#### Fortran Support 16.2

#### 16.2.1 Overview

The Fortran MPI-2 language bindings have been designed to be compatible with the Fortran 90 standard (and later). These bindings are in most cases compatible with Fortran 77, implicit-style interfaces.

Rationale. Fortran 90 contains numerous features designed to make it a more "modern" language than Fortran 77. It seems natural that MPI should be able to take advantage of these new features with a set of bindings tailored to Fortran 90. MPI does not (yet) use many of these features because of a number of technical difficulties. (End of rationale.)

MPI defines two levels of Fortran support, described in Sections 16.2.3 and 16.2.4. In the rest of this section, "Fortran" and "Fortran 90" shall refer to "Fortran 90" and its successors, unless qualified.

- 1. Basic Fortran Support An implementation with this level of Fortran support provides the original Fortran bindings specified in MPI-1, with small additional requirements specified in Section 16.2.3.
- 2. Extended Fortran Support An implementation with this level of Fortran support provides Basic Fortran Support plus additional features that specifically support Fortran 90, as described in Section 16.2.4.

A compliant MPI-2 implementation providing a Fortran interface must provide Extended Fortran Support unless the target compiler does not support modules or KINDparameterized types.

# 16.2.2 Problems With Fortran Bindings for MPI

This section discusses a number of problems that may arise when using MPI in a Fortran program. It is intended as advice to users, and clarifies how MPI interacts with Fortran. It does not add to the standard, but is intended to clarify the standard.

As noted in the original MPI specification, the interface violates the Fortran standard in several ways. While these cause few problems for Fortran 77 programs, they become more significant for Fortran 90 programs, so that users must exercise care when using new Fortran 90 features. The violations were originally adopted and have been retained because they are important for the usability of MPI. The rest of this section describes the potential problems in detail. It supersedes and replaces the discussion of Fortran bindings in the original MPI specification (for Fortran 90, not Fortran 77).

The following MPI features are inconsistent with Fortran 90.

- 1. An MPI subroutine with a choice argument may be called with different argument types.
- 2. An MPI subroutine with an assumed-size dummy argument may be passed an actual scalar argument.
- 3. Many MPI routines assume that actual arguments are passed by address and that arguments are not copied on entrance to or exit from the subroutine.
- 4. An MPI implementation may read or modify user data (e.g., communication buffers used by nonblocking communications) concurrently with a user program that is executing outside of MPI calls.
- 5. Several named "constants," such as MPI\_BOTTOM, MPI\_IN\_PLACE, MPI\_STATUS\_IGNORE, MPI\_STATUSES\_IGNORE, MPI\_ERRCODES\_IGNORE, MPI\_UNWEIGHTED, MPI\_ARGV\_NULL, and MPI\_ARGVS\_NULL are not ordinary Fortran constants and require a special implementation. See Section 2.5.4 on page 14 for more information.
- 6. The memory allocation routine MPI\_ALLOC\_MEM can't be usefully used in Fortran without a language extension that allows the allocated memory to be associated with a Fortran variable.

Additionally, MPI is inconsistent with Fortran 77 in a number of ways, as noted below.

- MPI identifiers exceed 6 characters.
- MPI identifiers may contain underscores after the first character.
- MPI requires an include file, mpif.h. On systems that do not support include files, the implementation should specify the values of named constants.
- Many routines in MPI have KIND-parameterized integers (e.g., MPI\_ADDRESS\_KIND and MPI\_OFFSET\_KIND) that hold address information. On systems that do not support Fortran 90-style parameterized types, INTEGER\*8 or INTEGER should be used instead.

MPI-1 contained several routines that take address-sized information as input or return address-sized information as output. In C such arguments were of type MPI\_Aint and in Fortran of type INTEGER. On machines where integers are smaller than addresses, these routines can lose information. In MPI-2 the use of these functions has been deprecated and they have been replaced by routines taking INTEGER arguments of KIND=MPI\_ADDRESS\_KIND. A number of new MPI-2 functions also take INTEGER arguments of non-default KIND. See Section 2.6 on page 16 and Section 4.1.1 on page 79 for more information.

Problems Due to Strong Typing

All MPI functions with choice arguments associate actual arguments of different Fortran datatypes with the same dummy argument. This is not allowed by Fortran 77, and in Fortran 90 is technically only allowed if the function is overloaded with a different function for each type. In C, the use of void\* formal arguments avoids these problems.

The following code fragment is technically illegal and may generate a compile-time error.

```
integer i(5)
real x(5)
...
call mpi_send(x, 5, MPI_REAL, ...)
call mpi_send(i, 5, MPI_INTEGER, ...)
```

In practice, it is rare for compilers to do more than issue a warning, though there is concern that Fortran 90 compilers are more likely to return errors.

It is also technically illegal in Fortran to pass a scalar actual argument to an array dummy argument. Thus the following code fragment may generate an error since the buf argument to MPI\_SEND is declared as an assumed-size array <type> buf(\*).

```
integer a
call mpi_send(a, 1, MPI_INTEGER, ...)
```

Advice to users. In the event that you run into one of the problems related to type checking, you may be able to work around it by using a compiler flag, by compiling separately, or by using an MPI implementation with Extended Fortran Support as described in Section 16.2.4. An alternative that will usually work with variables local to a routine but not with arguments to a function or subroutine is to use the EQUIVALENCE statement to create another variable with a type accepted by the compiler. (End of advice to users.)

#### Problems Due to Data Copying and Sequence Association

Implicit in MPI is the idea of a contiguous chunk of memory accessible through a linear address space. MPI copies data to and from this memory. An MPI program specifies the location of data by providing memory addresses and offsets. In the C language, sequence association rules plus pointers provide all the necessary low-level structure.

In Fortran 90, user data is not necessarily stored contiguously. For example, the array section A(1:N:2) involves only the elements of A with indices 1, 3, 5, .... The same is true for a pointer array whose target is such a section. Most compilers ensure that an array that is a dummy argument is held in contiguous memory if it is declared with an explicit shape

(e.g., B(N)) or is of assumed size (e.g., B(\*)). If necessary, they do this by making a copy of the array into contiguous memory. Both Fortran 77 and Fortran 90 are carefully worded to allow such copying to occur, but few Fortran 77 compilers do it.<sup>1</sup>

Because MPI dummy buffer arguments are assumed-size arrays, this leads to a serious problem for a nonblocking call: the compiler copies the temporary array back on return but MPI continues to copy data to the memory that held it. For example, consider the following code fragment:

```
real a(100) call MPI_IRECV(a(1:100:2), MPI_REAL, 50, ...)
```

Since the first dummy argument to MPI\_IRECV is an assumed-size array (<type> buf(\*)), the array section a(1:100:2) is copied to a temporary before being passed to MPI\_IRECV, so that it is contiguous in memory. MPI\_IRECV returns immediately, and data is copied from the temporary back into the array a. Sometime later, MPI may write to the address of the deallocated temporary. Copying is also a problem for MPI\_ISEND since the temporary array may be deallocated before the data has all been sent from it.

Most Fortran 90 compilers do not make a copy if the actual argument is the whole of an explicit-shape or assumed-size array or is a 'simple' section such as A(1:N) of such an array. (We define 'simple' more fully in the next paragraph.) Also, many compilers treat allocatable arrays the same as they treat explicit-shape arrays in this regard (though we know of one that does not). However, the same is not true for assumed-shape and pointer arrays; since they may be discontiguous, copying is often done. It is this copying that causes problems for MPI as described in the previous paragraph.

Our formal definition of a 'simple' array section is

```
name ( [:,]... [<subscript>]:[<subscript>] [,<subscript>]... )
```

That is, there are zero or more dimensions that are selected in full, then one dimension selected without a stride, then zero or more dimensions that are selected with a simple subscript. Examples are

```
A(1:N), A(:,N), A(:,1:N,1), A(1:6,N), A(:,:,1:N)
```

Because of Fortran's column-major ordering, where the first index varies fastest, a simple section of a contiguous array will also be contiguous.<sup>2</sup>

The same problem can occur with a scalar argument. Some compilers, even for Fortran 77, make a copy of some scalar dummy arguments within a called procedure. That this can cause a problem is illustrated by the example

```
call user1(a,rq)
call MPI_WAIT(rq,status,ierr)
write (*,*) a
subroutine user1(buf,request)
```

<sup>&</sup>lt;sup>1</sup>Technically, the Fortran standards are worded to allow non-contiguous storage of any array data.

<sup>&</sup>lt;sup>2</sup>To keep the definition of 'simple' simple, we have chosen to require all but one of the section subscripts to be without bounds. A colon without bounds makes it obvious both to the compiler and to the reader that the whole of the dimension is selected. It would have been possible to allow cases where the whole dimension is selected with one or two bounds, but this means for the reader that the array declaration or most recent allocation has to be consulted and for the compiler that a run-time check may be required.

```
call MPI_IRECV(buf,...,request,...)
end
```

If a is copied, MPI\_IRECV will alter the copy when it completes the communication and will not alter a itself.

Note that copying will almost certainly occur for an argument that is a non-trivial expression (one with at least one operator or function call), a section that does not select a contiguous part of its parent (e.g., A(1:n:2)), a pointer whose target is such a section, or an assumed-shape array that is (directly or indirectly) associated with such a section.

If there is a compiler option that inhibits copying of arguments, in either the calling or called procedure, this should be employed.

If a compiler makes copies in the calling procedure of arguments that are explicit-shape or assumed-size arrays, simple array sections of such arrays, or scalars, and if there is no compiler option to inhibit this, then the compiler cannot be used for applications that use MPI\_GET\_ADDRESS, or any nonblocking MPI routine. If a compiler copies scalar arguments in the called procedure and there is no compiler option to inhibit this, then this compiler cannot be used for applications that use memory references across subroutine calls as in the example above.

#### Special Constants

MPI requires a number of special "constants" that cannot be implemented as normal Fortran constants, e.g., MPI\_BOTTOM. The complete list can be found in Section 2.5.4 on page 14. In C, these are implemented as constant pointers, usually as NULL and are used where the function prototype calls for a pointer to a variable, not the variable itself.

In Fortran the implementation of these special constants may require the use of language constructs that are outside the Fortran standard. Using special values for the constants (e.g., by defining them through parameter statements) is not possible because an implementation cannot distinguish these values from legal data. Typically these constants are implemented as predefined static variables (e.g., a variable in an MPI-declared COMMON block), relying on the fact that the target compiler passes data by address. Inside the subroutine, this address can be extracted by some mechanism outside the Fortran standard (e.g., by Fortran extensions or by implementing the function in C).

#### Fortran 90 Derived Types

MPI does not explicitly support passing Fortran 90 derived types to choice dummy arguments. Indeed, for MPI implementations that provide explicit interfaces through the mpi module a compiler will reject derived type actual arguments at compile time. Even when no explicit interfaces are given, users should be aware that Fortran 90 provides no guarantee of sequence association for derived types or arrays of derived types. For instance, an array of a derived type consisting of two elements may be implemented as an array of the first elements followed by an array of the second. Use of the SEQUENCE attribute may help here, somewhat.

The following code fragment shows one possible way to send a derived type in Fortran. The example assumes that all data is passed by address.

```
type mytype
  integer i
```

11

12

13 14

15

16

18

19

20 21 22

23

24

25 26

27 28 29

30

31

32 33 34

35

36

42

43

45

46

47

```
real x
       double precision d
   end type mytype
   type(mytype) foo
   integer blocklen(3), type(3)
   integer(MPI_ADDRESS_KIND) disp(3), base
   call MPI_GET_ADDRESS(foo%i, disp(1), ierr)
   call MPI_GET_ADDRESS(foo%x, disp(2), ierr)
   call MPI_GET_ADDRESS(foo%d, disp(3), ierr)
   base = disp(1)
   disp(1) = disp(1) - base
   disp(2) = disp(2) - base
   disp(3) = disp(3) - base
   blocklen(1) = 1
   blocklen(2) = 1
   blocklen(3) = 1
   type(1) = MPI_INTEGER
   type(2) = MPI_REAL
   type(3) = MPI_DOUBLE_PRECISION
   call MPI_TYPE_CREATE_STRUCT(3, blocklen, disp, type, newtype, ierr)
   call MPI_TYPE_COMMIT(newtype, ierr)
! unpleasant to send foo%i instead of foo, but it works for scalar
! entities of type mytype
   call MPI_SEND(foo%i, 1, newtype, ...)
```

#### A Problem with Register Optimization

MPI provides operations that may be hidden from the user code and run concurrently with it, accessing the same memory as user code. Examples include the data transfer for an MPI\_IRECV. The optimizer of a compiler will assume that it can recognize periods when a copy of a variable can be kept in a register without reloading from or storing to memory. When the user code is working with a register copy of some variable while the hidden operation reads or writes the memory copy, problems occur. This section discusses register optimization pitfalls.

When a variable is local to a Fortran subroutine (i.e., not in a module or COMMON block), the compiler will assume that it cannot be modified by a called subroutine unless it is an actual argument of the call. In the most common linkage convention, the subroutine is expected to save and restore certain registers. Thus, the optimizer will assume that a register which held a valid copy of such a variable before the call will still hold a valid copy on return.

Normally users are not afflicted with this. But the user should pay attention to this section if in his/her program a buffer argument to an MPI\_SEND, MPI\_RECV etc., uses a name which hides the actual variables involved. MPI\_BOTTOM with an MPI\_Datatype containing absolute addresses is one example. Creating a datatype which uses one variable as an anchor and brings along others by using MPI\_GET\_ADDRESS to determine their offsets from the anchor is another. The anchor variable would be the only one mentioned in the call. Also attention must be paid if MPI operations are used that run in parallel with the user's application.

Example 16.11 shows what Fortran compilers are allowed to do.

#### **Example 16.11** Fortran 90 register optimization.

```
This source ...
                                          can be compiled as:
call MPI_GET_ADDRESS(buf,bufaddr,
                                          call MPI_GET_ADDRESS(buf,...)
               ierror)
call MPI_TYPE_CREATE_STRUCT(1,1,
                                          call MPI_TYPE_CREATE_STRUCT(...)
               bufaddr,
               MPI_REAL, type, ierror)
call MPI_TYPE_COMMIT(type,ierror)
                                          call MPI_TYPE_COMMIT(...)
val_old = buf
                                          register = buf
                                          val_old = register
call MPI_RECV(MPI_BOTTOM,1,type,...)
                                          call MPI_RECV(MPI_BOTTOM,...)
val_new = buf
                                          val_new = register
```

The compiler does not invalidate the register because it cannot see that MPI\_RECV changes the value of buf. The access of buf is hidden by the use of MPI\_GET\_ADDRESS and MPI\_BOTTOM.

Example 16.12 shows extreme, but allowed, possibilities.

# **Example 16.12** Fortran 90 register optimization – extreme.

```
Source compiled as or compiled as

call MPI_IRECV(buf,..req) call MPI_IRECV(buf,..req) call MPI_IRECV(buf,..req)

register = buf b1 = buf

call MPI_WAIT(req,..) call MPI_WAIT(req,..)

b1 = buf b1 := register
```

MPI\_WAIT on a concurrent thread modifies buf between the invocation of MPI\_IRECV and the finish of MPI\_WAIT. But the compiler cannot see any possibility that buf can be changed after MPI\_IRECV has returned, and may schedule the load of buf earlier than typed in the source. It has no reason to avoid using a register to hold buf across the call to MPI\_WAIT. It also may reorder the instructions as in the case on the right.

To prevent instruction reordering or the allocation of a buffer in a register there are two possibilities in portable Fortran code:

• The compiler may be prevented from moving a reference to a buffer across a call to an MPI subroutine by surrounding the call by calls to an external subroutine with the buffer as an actual argument. Note that if the intent is declared in the external

subroutine, it must be OUT or INOUT. The subroutine itself may have an empty body, but the compiler does not know this and has to assume that the buffer may be altered. For example, the above call of MPI\_RECV might be replaced by

```
call DD(buf)
call MPI_RECV(MPI_BOTTOM,...)
call DD(buf)
```

with the separately compiled

```
subroutine DD(buf)
  integer buf
end
```

(assuming that buf has type INTEGER). The compiler may be similarly prevented from moving a reference to a variable across a call to an MPI subroutine.

In the case of a nonblocking call, as in the above call of MPI\_WAIT, no reference to the buffer is permitted until it has been verified that the transfer has been completed. Therefore, in this case, the extra call ahead of the MPI call is not necessary, i.e., the call of MPI\_WAIT in the example might be replaced by

```
call MPI_WAIT(req,..)
call DD(buf)
```

An alternative is to put the buffer or variable into a module or a common block and
access it through a USE or COMMON statement in each scope where it is referenced,
defined or appears as an actual argument in a call to an MPI routine. The compiler
will then have to assume that the MPI procedure (MPI\_RECV in the above example)
may alter the buffer or variable, provided that the compiler cannot analyze that the
MPI procedure does not reference the module or common block.

The VOLATILE attribute, available in later versions of Fortran, gives the buffer or variable the properties needed, but it may inhibit optimization of any code containing the buffer or variable.

In C, subroutines which modify variables that are not in the argument list will not cause register optimization problems. This is because taking pointers to storage objects by using the & operator and later referencing the objects by way of the pointer is an integral part of the language. A C compiler understands the implications, so that the problem should not occur, in general. However, some compilers do offer optional aggressive optimization levels which may not be safe.

#### 16.2.3 Basic Fortran Support

Because Fortran 90 is (for all practical purposes) a superset of Fortran 77, Fortran 90 (and future) programs can use the original Fortran interface. The following additional requirements are added:

1

5 6

9 10 11

12

13

14

15 16

18 19 20

17

21 22 23

24 25 26

27 28

29 30

31 32 33

34 35

36

37 38 39

41 42 43

44 45

46

47

1. Implementations are required to provide the file mpif.h, as described in the original MPI-1 specification.

2. mpif.h must be valid and equivalent for both fixed- and free- source form.

Advice to implementors. To make mpif.h compatible with both fixed- and free-source forms, to allow automatic inclusion by preprocessors, and to allow extended fixed-form line length, it is recommended that requirement two be met by constructing mpif.h without any continuation lines. This should be possible because mpif.h contains only declarations, and because common block declarations can be split among several lines. To support Fortran 77 as well as Fortran 90, it may be necessary to eliminate all comments from mpif.h. (End of advice to implementors.)

# 16.2.4 Extended Fortran Support

Implementations with Extended Fortran support must provide:

- 1. An mpi module
- 2. A new set of functions to provide additional support for Fortran intrinsic numeric types, including parameterized types: MPI\_SIZEOF, MPI\_TYPE\_MATCH\_SIZE, MPI\_TYPE\_CREATE\_F90\_INTEGER, MPI\_TYPE\_CREATE\_F90\_REAL and MPI\_TYPE\_CREATE\_F90\_COMPLEX. Parameterized types are Fortran intrinsic types which are specified using KIND type parameters. These routines are described in detail in Section 16.2.5.

Additionally, high-quality implementations should provide a mechanism to prevent fatal type mismatch errors for MPI routines with choice arguments.

#### The mpi Module

An MPI implementation must provide a module named mpi that can be used in a Fortran 90 program. This module must:

- Define all named MPI constants
- Declare MPI functions that return a value.

An MPI implementation may provide in the mpi module other features that enhance the usability of MPI while maintaining adherence to the standard. For example, it may:

- Provide interfaces for all or for a subset of MPI routines.
- Provide INTENT information in these interface blocks.

Advice to implementors. The appropriate INTENT may be different from what is given in the MPI generic interface. Implementations must choose INTENT so that the function adheres to the MPI standard. (End of advice to implementors.)

Rationale. The intent given by the MPI generic interface is not precisely defined and does not in all cases correspond to the correct Fortran INTENT. For instance, receiving into a buffer specified by a datatype with absolute addresses may require

associating MPI\_BOTTOM with a dummy OUT argument. Moreover, "constants" such as MPI\_BOTTOM and MPI\_STATUS\_IGNORE are not constants as defined by Fortran, but "special addresses" used in a nonstandard way. Finally, the MPI-1 generic intent is changed in several places by MPI-2. For instance, MPI\_IN\_PLACE changes the sense of an OUT argument to be INOUT. (*End of rationale*.)

Applications may use either the mpi module or the mpif.h include file. An implementation may require use of the module to prevent type mismatch errors (see below).

Advice to users. It is recommended to use the mpi module even if it is not necessary to use it to avoid type mismatch errors on a particular system. Using a module provides several potential advantages over using an include file. (End of advice to users.)

It must be possible to link together routines some of which USE mpi and others of which INCLUDE mpif.h.

# No Type Mismatch Problems for Subroutines with Choice Arguments

A high-quality MPI implementation should provide a mechanism to ensure that MPI choice arguments do not cause fatal compile-time or run-time errors due to type mismatch. An MPI implementation may require applications to use the mpi module, or require that it be compiled with a particular compiler flag, in order to avoid type mismatch problems.

Advice to implementors. In the case where the compiler does not generate errors, nothing needs to be done to the existing interface. In the case where the compiler may generate errors, a set of overloaded functions may be used. See the paper of M. Hennecke [26]. Even if the compiler does not generate errors, explicit interfaces for all routines would be useful for detecting errors in the argument list. Also, explicit interfaces which give INTENT information can reduce the amount of copying for BUF(\*) arguments. (End of advice to implementors.)

#### 16.2.5 Additional Support for Fortran Numeric Intrinsic Types

The routines in this section are part of Extended Fortran Support described in Section 16.2.4.

MPI provides a small number of named datatypes that correspond to named intrinsic types supported by C and Fortran. These include MPI\_INTEGER, MPI\_REAL, MPI\_INT, MPI\_DOUBLE, etc., as well as the optional types MPI\_REAL4, MPI\_REAL8, etc. There is a one-to-one correspondence between language declarations and MPI types.

Fortran (starting with Fortran 90) provides so-called KIND-parameterized types. These types are declared using an intrinsic type (one of INTEGER, REAL, COMPLEX, LOGICAL and CHARACTER) with an optional integer KIND parameter that selects from among one or more variants. The specific meaning of different KIND values themselves are implementation dependent and not specified by the language. Fortran provides the KIND selection functions selected\_real\_kind for REAL and COMPLEX types, and selected\_int\_kind for INTEGER types that allow users to declare variables with a minimum precision or number of digits. These functions provide a portable way to declare KIND-parameterized REAL, COMPLEX and INTEGER variables in Fortran. This scheme is backward compatible with Fortran 77. REAL and INTEGER Fortran variables have a default KIND if none is specified. Fortran DOUBLE PRECISION variables are of intrinsic type REAL with a non-default KIND. The following two declarations are equivalent:

 double precision x
real(KIND(0.0d0)) x

MPI provides two orthogonal methods to communicate using numeric intrinsic types. The first method can be used when variables have been declared in a portable way — using default KIND or using KIND parameters obtained with the selected\_int\_kind or selected\_real\_kind functions. With this method, MPI automatically selects the correct data size (e.g., 4 or 8 bytes) and provides representation conversion in heterogeneous environments. The second method gives the user complete control over communication by exposing machine representations.

Parameterized Datatypes with Specified Precision and Exponent Range

MPI provides named datatypes corresponding to standard Fortran 77 numeric types — MPI\_INTEGER, MPI\_COMPLEX, MPI\_REAL, MPI\_DOUBLE\_PRECISION and MPI\_DOUBLE\_COMPLEX. MPI automatically selects the correct data size and provides representation conversion in heterogeneous environments. The mechanism described in this section extends this model to support portable parameterized numeric types.

The model for supporting portable parameterized types is as follows. Real variables are declared (perhaps indirectly) using selected\_real\_kind(p, r) to determine the KIND parameter, where p is decimal digits of precision and r is an exponent range. Implicitly MPI maintains a two-dimensional array of predefined MPI datatypes D(p, r). D(p, r) is defined for each value of (p, r) supported by the compiler, including pairs for which one value is unspecified. Attempting to access an element of the array with an index (p, r) not supported by the compiler is erroneous. MPI implicitly maintains a similar array of COMPLEX datatypes. For integers, there is a similar implicit array related to selected\_int\_kind and indexed by the requested number of digits r. Note that the predefined datatypes contained in these implicit arrays are not the same as the named MPI datatypes MPI\_REAL, etc., but a new set.

Advice to implementors. The above description is for explanatory purposes only. It is not expected that implementations will have such internal arrays. (*End of advice to implementors.*)

Advice to users. selected\_real\_kind() maps a large number of (p,r) pairs to a much smaller number of KIND parameters supported by the compiler. KIND parameters are not specified by the language and are not portable. From the language point of view intrinsic types of the same base type and KIND parameter are of the same type. In order to allow interoperability in a heterogeneous environment, MPI is more stringent. The corresponding MPI datatypes match if and only if they have the same (p,r) value (REAL and COMPLEX) or r value (INTEGER). Thus MPI has many more datatypes than there are fundamental language types. (End of advice to users.)

This function returns a predefined MPI datatype that matches a REAL variable of KIND selected\_real\_kind(p, r). In the model described above it returns a handle for the element D(p, r). Either p or r may be omitted from calls to selected\_real\_kind(p, r) (but not both). Analogously, either p or r may be set to MPI\_UNDEFINED. In communication, an MPI datatype A returned by MPI\_TYPE\_CREATE\_F90\_REAL matches a datatype B if and only if B was returned by MPI\_TYPE\_CREATE\_F90\_REAL called with the same values for p and r or B is a duplicate of such a datatype. Restrictions on using the returned datatype with the "external32" data representation are given on page 493.

It is erroneous to supply values for p and r not supported by the compiler.

```
MPI_TYPE_CREATE_F90_COMPLEX(p, r, newtype)
```

```
    IN p precision, in decimal digits (integer)
    IN r decimal exponent range (integer)
    OUT newtype the requested MPI datatype (handle)
```

```
int MPI_Type_create_f90_complex(int p, int r, MPI_Datatype *newtype)
```

```
MPI_TYPE_CREATE_F90_COMPLEX(P, R, NEWTYPE, IERROR)
    INTEGER P, R, NEWTYPE, IERROR
```

This function returns a predefined MPI datatype that matches a COMPLEX variable of KIND selected\_real\_kind(p, r). Either p or r may be omitted from calls to selected\_real\_kind(p, r) (but not both). Analogously, either p or r may be set to MPI\_UNDEFINED. Matching rules for datatypes created by this function are analogous to the matching rules for datatypes created by MPI\_TYPE\_CREATE\_F90\_REAL. Restrictions on using the returned datatype with the "external32" data representation are given on page 493.

It is erroneous to supply values for p and r not supported by the compiler.

```
1
     MPI_TYPE_CREATE_F90_INTEGER(r, newtype)
2
       IN
                                             decimal exponent range, i.e., number of decimal digits
3
                                             (integer)
4
       OUT
                 newtype
                                             the requested MPI datatype (handle)
5
6
7
     int MPI_Type_create_f90_integer(int r, MPI_Datatype *newtype)
     MPI_TYPE_CREATE_F90_INTEGER(R, NEWTYPE, IERROR)
9
          INTEGER R, NEWTYPE, IERROR
10
11
     {static MPI::Datatype MPI::Datatype::Create_f90_integer(int r) (binding
                    deprecated, see Section 15.2) }
12
13
```

This function returns a predefined MPI datatype that matches a INTEGER variable of KIND selected\_int\_kind(r). Matching rules for datatypes created by this function are analogous to the matching rules for datatypes created by MPI\_TYPE\_CREATE\_F90\_REAL. Restrictions on using the returned datatype with the "external32" data representation are given on page 493.

It is erroneous to supply a value for  ${\sf r}$  that is not supported by the compiler. Example:

```
integer longtype, quadtype
integer, parameter :: long = selected_int_kind(15)
integer(long) ii(10)
real(selected_real_kind(30)) x(10)
call MPI_TYPE_CREATE_F90_INTEGER(15, longtype, ierror)
call MPI_TYPE_CREATE_F90_REAL(30, MPI_UNDEFINED, quadtype, ierror)
...
call MPI_SEND(ii, 10, longtype, ...)
call MPI_SEND(x, 10, quadtype, ...)
```

Advice to users. The datatypes returned by the above functions are predefined datatypes. They cannot be freed; they do not need to be committed; they can be used with predefined reduction operations. There are two situations in which they behave differently syntactically, but not semantically, from the MPI named predefined datatypes.

- 1.  $MPI\_TYPE\_GET\_ENVELOPE$  returns special combiners that allow a program to retrieve the values of p and r.
- 2. Because the datatypes are not named, they cannot be used as compile-time initializers or otherwise accessed before a call to one of the MPI\_TYPE\_CREATE\_F90\_ routines.

If a variable was declared specifying a non-default KIND value that was not obtained with selected\_real\_kind() or selected\_int\_kind(), the only way to obtain a matching MPI datatype is to use the size-based mechanism described in the next section.

```
(End of advice to users.)
```

Advice to implementors. An application may often repeat a call to MPI\_TYPE\_CREATE\_F90\_xxxx with the same combination of (xxxx,p,r). The application is not allowed to free the returned predefined, unnamed datatype handles. To prevent the creation of a potentially huge amount of handles, a high quality MPI implementation should return the same datatype handle for the same (REAL/COMPLEX/INTEGER,p,r) combination. Checking for the combination (p,r) in the preceding call to MPI\_TYPE\_CREATE\_F90\_xxxx and using a hash-table to find formerly generated handles should limit the overhead of finding a previously generated datatype with same combination of (xxxx,p,r). (End of advice to implementors.)

Rationale. The MPI\_TYPE\_CREATE\_F90\_REAL/COMPLEX/INTEGER interface needs as input the original range and precision values to be able to define useful and compiler-independent external (Section 13.5.2 on page 431) or user-defined (Section 13.5.3 on page 432) data representations, and in order to be able to perform automatic and efficient data conversions in a heterogeneous environment. (End of rationale.)

We now specify how the datatypes described in this section behave when used with the "external32" external data representation described in Section 13.5.2 on page 431.

The external32 representation specifies data formats for integer and floating point values. Integer values are represented in two's complement big-endian format. Floating point values are represented by one of three IEEE formats. These are the IEEE "Single," "Double" and "Double Extended" formats, requiring 4, 8 and 16 bytes of storage, respectively. For the IEEE "Double Extended" formats, MPI specifies a Format Width of 16 bytes, with 15 exponent bits, bias = +10383, 112 fraction bits, and an encoding analogous to the "Double" format.

The external32 representations of the datatypes returned by MPI\_TYPE\_CREATE\_F90\_REAL/COMPLEX/INTEGER are given by the following rules. For MPI\_TYPE\_CREATE\_F90\_REAL:

```
if (p > 33) or (r > 4931) then external32 representation is undefined else if (p > 15) or (r > 307) then external32_size = 16 else if (p > 6) or (r > 37) then external32_size = 8 else external32_size = 4
```

For MPI\_TYPE\_CREATE\_F90\_COMPLEX: twice the size as for MPI\_TYPE\_CREATE\_F90\_REAL.36 For MPI\_TYPE\_CREATE\_F90\_INTEGER:

```
if (r > 38) then external32 representation is undefined else if (r > 18) then external32_size = 16 else if (r > 9) then external32_size = 8 else if (r > 4) then external32_size = 4 else if (r > 2) then external32_size = 2 external32_size = 1
```

If the external 22 representation of a datatype is undefined, the result of using the datatype directly or indirectly (i.e., as part of another datatype or through a duplicated datatype) in operations that require the external 32 representation is undefined. These operations include MPI\_PACK\_EXTERNAL, MPI\_UNPACK\_EXTERNAL and many MPI\_FILE functions,

when the "external32" data representation is used. The ranges for which the external32 representation is undefined are reserved for future standardization.

#### Support for Size-specific MPI Datatypes

MPI provides named datatypes corresponding to optional Fortran 77 numeric types that contain explicit byte lengths — MPI\_REAL4, MPI\_INTEGER8, etc. This section describes a mechanism that generalizes this model to support all Fortran numeric intrinsic types.

We assume that for each **typeclass** (integer, real, complex) and each word size there is a unique machine representation. For every pair (**typeclass**, **n**) supported by a compiler, MPI must provide a named size-specific datatype. The name of this datatype is of the form MPI\_<TYPE>n in C and Fortran and of the form MPI::<TYPE>n in C++ where <TYPE> is one of REAL, INTEGER and COMPLEX, and **n** is the length in bytes of the machine representation. This datatype locally matches all variables of type (**typeclass**, **n**). The list of names for such types includes:

```
16
     MPI_REAL4
17
     MPI_REAL8
18
     MPI_REAL16
19
     MPI_COMPLEX8
20
     MPI_COMPLEX16
21
     MPI_COMPLEX32
^{22}
     MPI_INTEGER1
^{23}
     MPI_INTEGER2
^{24}
     MPI_INTEGER4
25
     MPI_INTEGER8
26
     MPI_INTEGER16
```

One datatype is required for each representation supported by the compiler. To be backward compatible with the interpretation of these types in MPI-1, we assume that the nonstandard declarations REAL\*n, INTEGER\*n, always create a variable whose representation is of size n. All these datatypes are predefined.

The following functions allow a user to obtain a size-specific MPI data type for any intrinsic Fortran type.

```
MPI_SIZEOF(x, size)

IN x a Fortran variable of numeric intrinsic type (choice)

OUT size size of machine representation of that type (integer)

MPI_SIZEOF(X, SIZE, IERROR)

<type> X
```

 INTEGER SIZE, IERROR

This function returns the size in bytes of the machine representation of the given variable. It is a generic Fortran routine and has a Fortran binding only.

Advice to users. This function is similar to the C and C++ size of operator but behaves slightly differently. If given an array argument, it returns the size of the base element, not the size of the whole array. (End of advice to users.)

Rationale. This function is not available in other languages because it would not be useful. (End of rationale.)

typeclass is one of MPI\_TYPECLASS\_REAL, MPI\_TYPECLASS\_INTEGER and MPI\_TYPECLASS\_COMPLEX, corresponding to the desired **typeclass**. The function returns an MPI datatype matching a local variable of type (**typeclass**, **size**).

This function returns a reference (handle) to one of the predefined named datatypes, not a duplicate. This type cannot be freed. MPI\_TYPE\_MATCH\_SIZE can be used to obtain a size-specific type that matches a Fortran numeric intrinsic type by first calling MPI\_SIZEOF in order to compute the variable size, and then calling MPI\_TYPE\_MATCH\_SIZE to find a suitable datatype. In C and C++, one can use the C function sizeof(), instead of MPI\_SIZEOF. In addition, for variables of default kind the variable's size can be computed by a call to MPI\_TYPE\_GET\_EXTENT, if the typeclass is known. It is erroneous to specify a size not supported by the compiler.

Rationale. This is a convenience function. Without it, it can be tedious to find the correct named type. See note to implementors below. (End of rationale.)

Advice to implementors. This function could be implemented as a series of tests.

```
int MPI_Type_match_size(int typeclass, int size, MPI_Datatype *rtype)
₹
  switch(typeclass) {
      case MPI_TYPECLASS_REAL: switch(size) {
        case 4: *rtype = MPI_REAL4; return MPI_SUCCESS;
        case 8: *rtype = MPI_REAL8; return MPI_SUCCESS;
        default: error(...);
      }
      case MPI_TYPECLASS_INTEGER: switch(size) {
         case 4: *rtype = MPI_INTEGER4; return MPI_SUCCESS;
         case 8: *rtype = MPI_INTEGER8; return MPI_SUCCESS;
         default: error(...);
                                     }
     ... etc. ...
   }
}
```

(End of advice to implementors.)

#### Communication With Size-specific Types

The usual type matching rules apply to size-specific datatypes: a value sent with datatype MPI\_<TYPE>n can be received with this same datatype on another process. Most modern computers use 2's complement for integers and IEEE format for floating point. Thus, communication using these size-specific datatypes will not entail loss of precision or truncation errors.

Advice to users. Care is required when communicating in a heterogeneous environment. Consider the following code:

```
real(selected_real_kind(5)) x(100)
call MPI_SIZEOF(x, size, ierror)
call MPI_TYPE_MATCH_SIZE(MPI_TYPECLASS_REAL, size, xtype, ierror)
if (myrank .eq. 0) then
    ... initialize x ...
    call MPI_SEND(x, xtype, 100, 1, ...)
else if (myrank .eq. 1) then
    call MPI_RECV(x, xtype, 100, 0, ...)
endif
```

This may not work in a heterogeneous environment if the value of size is not the same on process 1 and process 0. There should be no problem in a homogeneous environment. To communicate in a heterogeneous environment, there are at least four options. The first is to declare variables of default type and use the MPI datatypes for these types, e.g., declare a variable of type REAL and use MPI\_REAL. The second is to use selected\_real\_kind or selected\_int\_kind and with the functions of the previous section. The third is to declare a variable that is known to be the same size on all architectures (e.g., selected\_real\_kind(12) on almost all compilers will result in an 8-byte representation). The fourth is to carefully check representation size before communication. This may require explicit conversion to a variable of size that can be communicated and handshaking between sender and receiver to agree on a size.

Note finally that using the "external32" representation for I/O requires explicit attention to the representation sizes. Consider the following code:

If processes 0 and 1 are on different machines, this code may not work as expected if the size is different on the two machines. (*End of advice to users.*)

# 16.3 Language Interoperability

#### 16.3.1 Introduction

It is not uncommon for library developers to use one language to develop an applications library that may be called by an application program written in a different language. MPI currently supports ISO (previously ANSI) C, C++, and Fortran bindings. It should be possible for applications in any of the supported languages to call MPI-related functions in another language.

Moreover, MPI allows the development of client-server code, with MPI communication used between a parallel client and a parallel server. It should be possible to code the server in one language and the clients in another language. To do so, communications should be possible between applications written in different languages.

There are several issues that need to be addressed in order to achieve interoperability.

**Initialization** We need to specify how the MPI environment is initialized for all languages.

Interlanguage passing of MPI opaque objects We need to specify how MPI object handles are passed between languages. We also need to specify what happens when an MPI object is accessed in one language, to retrieve information (e.g., attributes) set in another language.

**Interlanguage communication** We need to specify how messages sent in one language can be received in another language.

It is highly desirable that the solution for interlanguage interoperability be extendable to new languages, should MPI bindings be defined for such languages.

# 16.3.2 Assumptions

We assume that conventions exist for programs written in one language to call routines written in another language. These conventions specify how to link routines in different languages into one program, how to call functions in a different language, how to pass arguments between languages, and the correspondence between basic data types in different languages. In general, these conventions will be implementation dependent. Furthermore, not every basic datatype may have a matching type in other languages. For example, C/C++ character strings may not be compatible with Fortran CHARACTER variables. However, we assume that a Fortran INTEGER, as well as a (sequence associated) Fortran array of INTEGERs, can be passed to a C or C++ program. We also assume that Fortran, C, and C++ have address-sized integers. This does not mean that the default-size integers are the same size as default-sized pointers, but only that there is some way to hold (and pass) a C address in a Fortran integer. It is also assumed that INTEGER(KIND=MPI\_OFFSET\_KIND) can be passed from Fortran to C as MPI\_Offset.

#### 16.3.3 Initialization

A call to MPI\_INIT or MPI\_INIT\_THREAD, from any language, initializes MPI for execution in all languages.

Advice to users. Certain implementations use the (inout) argc, argv arguments of the C/C++ version of MPI\_INIT in order to propagate values for argc and argv to all executing processes. Use of the Fortran version of MPI\_INIT to initialize MPI may result in a loss of this ability. (End of advice to users.)

The function MPI\_INITIALIZED returns the same answer in all languages.

The function MPI\_FINALIZE finalizes the MPI environments for all languages.

The function MPI\_FINALIZED returns the same answer in all languages.

The function MPI\_ABORT kills processes, irrespective of the language used by the caller or by the processes killed.

The MPI environment is initialized in the same manner for all languages by MPI\_INIT. E.g., MPI\_COMM\_WORLD carries the same information regardless of language: same processes, same environmental attributes, same error handlers.

Information can be added to info objects in one language and retrieved in another.

Advice to users. The use of several languages in one MPI program may require the use of special options at compile and/or link time. (End of advice to users.)

Advice to implementors. Implementations may selectively link language specific MPI libraries only to codes that need them, so as not to increase the size of binaries for codes that use only one language. The MPI initialization code need perform initialization for a language only if that language library is loaded. (End of advice to implementors.)

#### 16.3.4 Transfer of Handles

Handles are passed between Fortran and C or C++ by using an explicit C wrapper to convert Fortran handles to C handles. There is no direct access to C or C++ handles in Fortran. Handles are passed between C and C++ using overloaded C++ operators called from C++ code. There is no direct access to C++ objects from C.

The type definition MPI\_Fint is provided in C/C++ for an integer of the size that matches a Fortran INTEGER; usually, MPI\_Fint will be equivalent to int.

The following functions are provided in C to convert from a Fortran communicator handle (which is an integer) to a C communicator handle, and vice versa. See also Section 2.6.5 on page 21.

```
MPI_Comm MPI_Comm_f2c(MPI_Fint comm)
```

If comm is a valid Fortran handle to a communicator, then MPI\_Comm\_f2c returns a valid C handle to that same communicator; if comm = MPI\_COMM\_NULL (Fortran value), then MPI\_Comm\_f2c returns a null C handle; if comm is an invalid Fortran handle, then MPI\_Comm\_f2c returns an invalid C handle.

```
MPI_Fint MPI_Comm_c2f(MPI_Comm comm)
```

The function MPI\_Comm\_c2f translates a C communicator handle into a Fortran handle to the same communicator; it maps a null handle into a null handle and an invalid handle into an invalid handle.

Similar functions are provided for the other types of opaque objects.

```
MPI_Datatype MPI_Type_f2c(MPI_Fint datatype)
MPI_Fint MPI_Type_c2f(MPI_Datatype datatype)
MPI_Group MPI_Group_f2c(MPI_Fint group)
MPI_Fint MPI_Group_c2f(MPI_Group group)
MPI_Request MPI_Request_f2c(MPI_Fint request)
MPI_Fint MPI_Request_c2f(MPI_Request request)
MPI_File MPI_File_f2c(MPI_Fint file)
MPI_Fint MPI_File_c2f(MPI_File file)
MPI_Win MPI_Win_f2c(MPI_Fint win)
MPI_Fint MPI_Win_c2f(MPI_Win win)
MPI_Op MPI_Op_f2c(MPI_Fint op)
MPI_Fint MPI_Op_c2f(MPI_Op op)
MPI_Info MPI_Info_f2c(MPI_Fint info)
MPI_Fint MPI_Info_c2f(MPI_Info info)
MPI_Errhandler MPI_Errhandler_f2c(MPI_Fint errhandler)
MPI_Fint MPI_Errhandler_c2f(MPI_Errhandler errhandler)
```

**Example 16.13** The example below illustrates how the Fortran MPI function MPI\_TYPE\_COMMIT can be implemented by wrapping the C MPI function MPI\_Type\_commit with a C wrapper to do handle conversions. In this example a Fortran-C interface is assumed where a Fortran function is all upper case when referred to from C and arguments are passed by addresses.

46 47

```
1
     ! FORTRAN PROCEDURE
2
     SUBROUTINE MPI_TYPE_COMMIT( DATATYPE, IERR)
3
     INTEGER DATATYPE, IERR
4
     CALL MPI_X_TYPE_COMMIT(DATATYPE, IERR)
5
     RETURN
6
     END
7
     /* C wrapper */
8
9
     void MPI_X_TYPE_COMMIT( MPI_Fint *f_handle, MPI_Fint *ierr)
10
11
        MPI_Datatype datatype;
12
13
        datatype = MPI_Type_f2c( *f_handle);
14
        *ierr = (MPI_Fint)MPI_Type_commit( &datatype);
15
        *f_handle = MPI_Type_c2f(datatype);
16
        return;
17
     }
18
```

The same approach can be used for all other MPI functions. The call to MPI\_xxx\_f2c (resp. MPI\_xxx\_c2f) can be omitted when the handle is an OUT (resp. IN) argument, rather than INOUT.

Rationale. The design here provides a convenient solution for the prevalent case, where a C wrapper is used to allow Fortran code to call a C library, or C code to call a Fortran library. The use of C wrappers is much more likely than the use of Fortran wrappers, because it is much more likely that a variable of type INTEGER can be passed to C, than a C handle can be passed to Fortran.

Returning the converted value as a function value rather than through the argument list allows the generation of efficient inlined code when these functions are simple (e.g., the identity). The conversion function in the wrapper does not catch an invalid handle argument. Instead, an invalid handle is passed below to the library function, which, presumably, checks its input arguments. (*End of rationale*.)

C and C++ The C++ language interface provides the functions listed below for mixed-language interoperability. The token <CLASS> is used below to indicate any valid MPI opaque handle name (e.g., Group), except where noted. For the case where the C++ class corresponding to <CLASS> has derived classes, functions are also provided for converting between the derived classes and the C MPI\_<CLASS>.

The following function allows assignment from a C MPI handle to a C++ MPI handle.

```
MPI::<CLASS>& MPI::<CLASS>::operator=(const MPI_<CLASS>& data)
```

The constructor below creates a C++ MPI object from a C MPI handle. This allows the automatic promotion of a C MPI handle to a C++ MPI handle.

```
MPI::<CLASS>::<CLASS>(const MPI_<CLASS>& data)
```

**Example 16.14** In order for a C program to use a C++ library, the C++ library must export a C interface that provides appropriate conversions before invoking the underlying

C++ library call. This example shows a C interface function that invokes a C++ library call with a C communicator; the communicator is automatically promoted to a C++ handle when the underlying C++ function is invoked.

```
// C++ library function prototype
void cpp_lib_call(MPI::Comm cpp_comm);

// Exported C function prototype
extern "C" {
   void c_interface(MPI_Comm c_comm);
}

void c_interface(MPI_Comm c_comm)
{
   // the MPI_Comm (c_comm) is automatically promoted to MPI::Comm cpp_lib_call(c_comm);
}
```

The following function allows conversion from C++ objects to C MPI handles. In this case, the casting operator is overloaded to provide the functionality.

```
MPI::<CLASS>::operator MPI_<CLASS>() const
```

**Example 16.15** A C library routine is called from a C++ program. The C library routine is prototyped to take an MPI\_Comm as an argument.

```
// C function prototype
extern "C" {
   void c_lib_call(MPI_Comm c_comm);
}

void cpp_function()
{
   // Create a C++ communicator, and initialize it with a dup of
   // MPI::COMM_WORLD
   MPI::Intracomm cpp_comm(MPI::COMM_WORLD.Dup());
   c_lib_call(cpp_comm);
}
```

Rationale. Providing conversion from C to C++ via constructors and from C++ to C via casting allows the compiler to make automatic conversions. Calling C from C++ becomes trivial, as does the provision of a C or Fortran interface to a C++ library. (End of rationale.)

Advice to users. Note that the casting and promotion operators return new handles by value. Using these new handles as INOUT parameters will affect the internal MPI object, but will not affect the original handle from which it was cast. (End of advice to users.)

It is important to note that all C++ objects with corresponding C handles can be used interchangeably by an application. For example, an application can cache an attribute on MPI\_COMM\_WORLD and later retrieve it from MPI::COMM\_WORLD.

#### 16.3.5 Status

The following two procedures are provided in C to convert from a Fortran status (which is an array of integers) to a C status (which is a structure), and vice versa. The conversion occurs on all the information in status, including that which is hidden. That is, no status information is lost in the conversion.

```
int MPI_Status_f2c(MPI_Fint *f_status, MPI_Status *c_status)
```

If f\_status is a valid Fortran status, but not the Fortran value of MPI\_STATUS\_IGNORE or MPI\_STATUSES\_IGNORE, then MPI\_Status\_f2c returns in c\_status a valid C status with the same content. If f\_status is the Fortran value of MPI\_STATUS\_IGNORE or MPI\_STATUSES\_IGNORE, or if f\_status is not a valid Fortran status, then the call is erroneous.

The C status has the same source, tag and error code values as the Fortran status, and returns the same answers when queried for count, elements, and cancellation. The conversion function may be called with a Fortran status argument that has an undefined error field, in which case the value of the error field in the C status argument is undefined.

Two global variables of type MPI\_Fint\*, MPI\_F\_STATUS\_IGNORE and MPI\_F\_STATUSES\_IGNORE are declared in mpi.h. They can be used to test, in C, whether f\_status is the Fortran value of MPI\_STATUS\_IGNORE or MPI\_STATUSES\_IGNORE, respectively. These are global variables, not C constant expressions and cannot be used in places where C requires constant expressions. Their value is defined only between the calls to MPI\_INIT and MPI\_FINALIZE and should not be changed by user code.

To do the conversion in the other direction, we have the following: int MPI\_Status\_c2f(MPI\_Status \*c\_status, MPI\_Fint \*f\_status)

This call converts a C status into a Fortran status, and has a behavior similar to MPI\_Status\_f2c. That is, the value of c\_status must not be either MPI\_STATUS\_IGNORE or MPI\_STATUSES\_IGNORE.

Advice to users. There is not a separate conversion function for arrays of statuses, since one can simply loop through the array, converting each status. (End of advice to users.)

Rationale. The handling of MPI\_STATUS\_IGNORE is required in order to layer libraries with only a C wrapper: if the Fortran call has passed MPI\_STATUS\_IGNORE, then the C wrapper must handle this correctly. Note that this constant need not have the same value in Fortran and C. If MPI\_Status\_f2c were to handle MPI\_STATUS\_IGNORE, then the type of its result would have to be MPI\_Status\*\*, which was considered an inferior solution. (End of rationale.)

#### 16.3.6 MPI Opaque Objects

Unless said otherwise, opaque objects are "the same" in all languages: they carry the same information, and have the same meaning in both languages. The mechanism described in the previous section can be used to pass references to MPI objects from language to language. An object created in one language can be accessed, modified or freed in another language.

We examine below in more detail, issues that arise for each type of MPI object.

12 13

14

15

16

18 19

20

21

22

23

24

25 26

27 28

29

30 31

33

34

35

36

37

38 39

41

42

43 44 45

46

47

#### Datatypes

Datatypes encode the same information in all languages. E.g., a datatype accessor like MPI\_TYPE\_GET\_EXTENT will return the same information in all languages. If a datatype defined in one language is used for a communication call in another language, then the message sent will be identical to the message that would be sent from the first language: the same communication buffer is accessed, and the same representation conversion is performed, if needed. All predefined datatypes can be used in datatype constructors in any language. If a datatype is committed, it can be used for communication in any language.

The function MPI\_GET\_ADDRESS returns the same value in all languages. Note that we do not require that the constant MPI\_BOTTOM have the same value in all languages (see 16.3.9, page 509).

#### **Example 16.16**

}

```
! FORTRAN CODE
REAL R(5)
INTEGER TYPE, IERR, AOBLEN(1), AOTYPE(1)
INTEGER (KIND=MPI_ADDRESS_KIND) AODISP(1)
! create an absolute datatype for array R
AOBLEN(1) = 5
CALL MPI_GET_ADDRESS( R, AODISP(1), IERR)
AOTYPE(1) = MPI_REAL
CALL MPI_TYPE_CREATE_STRUCT(1, AOBLEN, AODISP, AOTYPE, TYPE, IERR)
CALL C_ROUTINE(TYPE)
/* C code */
void C_ROUTINE(MPI_Fint *ftype)
   int count = 5;
   int lens[2] = \{1,1\};
   MPI_Aint displs[2];
   MPI_Datatype types[2], newtype;
   /* create an absolute datatype for buffer that consists
                                                               */
   /* of count, followed by R(5)
                                                               */
   MPI_Get_address(&count, &displs[0]);
   displs[1] = 0;
   types[0] = MPI_INT;
   types[1] = MPI_Type_f2c(*ftype);
   MPI_Type_create_struct(2, lens, displs, types, &newtype);
   MPI_Type_commit(&newtype);
   MPI_Send(MPI_BOTTOM, 1, newtype, 1, 0, MPI_COMM_WORLD);
   /* the message sent contains an int count of 5, followed
                                                               */
   /* by the 5 REAL entries of the Fortran array R.
                                                               */
```

Callback Functions

MPI calls may associate callback functions with MPI objects: error handlers are associated with communicators and files, attribute copy and delete functions are associated with attribute keys, reduce operations are associated with operation objects, etc. In a multilanguage environment, a function passed in an MPI call in one language may be invoked by an MPI call in another language. MPI implementations must make sure that such invocation will use the calling convention of the language the function is bound to.

Advice to implementors. The following implementation can be used: MPI addresses,

as returned by MPI\_GET\_ADDRESS, will have the same value in all languages. One

obvious choice is that MPI addresses be identical to regular addresses. The address is stored in the datatype, when datatypes with absolute addresses are constructed.

When a send or receive operation is performed, then addresses stored in a datatype

are interpreted as displacements that are all augmented by a base address. This base

address is (the address of) buf, or zero, if buf = MPI\_BOTTOM. Thus, if MPI\_BOTTOM

is zero then a send or receive call with buf = MPI\_BOTTOM is implemented exactly

as a call with a regular buffer argument: in both cases the base address is buf. On the

other hand, if MPI\_BOTTOM is not zero, then the implementation has to be slightly

different. A test is performed to check whether buf = MPI\_BOTTOM. If true, then

the base address is zero, otherwise it is buf. In particular, if MPI\_BOTTOM does

not have the same value in Fortran and C/C++, then an additional test for buf =

It may be desirable to use a value other than zero for MPI\_BOTTOM even in C/C++,

so as to distinguish it from a NULL pointer. If MPI\_BOTTOM = c then one can still

avoid the test buf = MPI\_BOTTOM, by using the displacement from MPI\_BOTTOM,

i.e., the regular address - c, as the MPI address returned by MPI\_GET\_ADDRESS and

MPI\_BOTTOM is needed in at least one of the languages.

stored in absolute datatypes. (End of advice to implementors.)

Advice to implementors. Callback functions need to have a language tag. This tag is set when the callback function is passed in by the library function (which is presumably different for each language), and is used to generate the right calling sequence when the callback function is invoked. (End of advice to implementors.)

#### Error Handlers

Advice to implementors. Error handlers, have, in C and C++, a "stdargs" argument list. It might be useful to provide to the handler information on the language environment where the error occurred. (End of advice to implementors.)

#### Reduce Operations

Advice to users. Reduce operations receive as one of their arguments the datatype of the operands. Thus, one can define "polymorphic" reduce operations that work for C, C++, and Fortran datatypes. (End of advice to users.)

#### Addresses

Some of the datatype accessors and constructors have arguments of type MPI\_Aint (in C) or MPI::Aint in C++, to hold addresses. The corresponding arguments, in Fortran, have

type INTEGER. This causes Fortran and C/C++ to be incompatible, in an environment where addresses have 64 bits, but Fortran INTEGERs have 32 bits.

This is a problem, irrespective of interlanguage issues. Suppose that a Fortran process has an address space of  $\geq 4$  GB. What should be the value returned in Fortran by MPI\_ADDRESS, for a variable with an address above  $2^{32}$ ? The design described here addresses this issue, while maintaining compatibility with current Fortran codes.

The constant MPI\_ADDRESS\_KIND is defined so that, in Fortran 90, INTEGER(KIND=MPI\_ADDRESS\_KIND)) is an address sized integer type (typically, but not necessarily, the size of an INTEGER(KIND=MPI\_ADDRESS\_KIND) is 4 on 32 bit address machines and 8 on 64 bit address machines). Similarly, the constant MPI\_INTEGER\_KIND is defined so that INTEGER(KIND=MPI\_INTEGER\_KIND) is a default size INTEGER.

There are seven functions that have address arguments: MPI\_TYPE\_HVECTOR, MPI\_TYPE\_HINDEXED, MPI\_TYPE\_STRUCT, MPI\_ADDRESS, MPI\_TYPE\_EXTENT MPI\_TYPE\_LB and MPI\_TYPE\_UB.

Four new functions are provided to supplement the first four functions in this list. These functions are described in Section 4.1.1 on page 79. The remaining three functions are supplemented by the new function MPI\_TYPE\_GET\_EXTENT, described in that same section. The new functions have the same functionality as the old functions in C/C++, or on Fortran systems where default INTEGERs are address sized. In Fortran, they accept arguments of type INTEGER(KIND=MPI\_ADDRESS\_KIND), wherever arguments of type MPI\_Aint and MPI::Aint are used in C and C++. On Fortran 77 systems that do not support the Fortran 90 KIND notation, and where addresses are 64 bits whereas default INTEGERs are 32 bits, these arguments will be of an appropriate integer type. The old functions will continue to be provided, for backward compatibility. However, users are encouraged to switch to the new functions, in Fortran, so as to avoid problems on systems with an address range  $> 2^{32}$ , and to provide compatibility across languages.

#### 16.3.7 Attributes

Attribute keys can be allocated in one language and freed in another. Similarly, attribute values can be set in one language and accessed in another. To achieve this, attribute keys will be allocated in an integer range that is valid all languages. The same holds true for system-defined attribute values (such as MPI\_TAG\_UB, MPI\_WTIME\_IS\_GLOBAL, etc.)

Attribute keys declared in one language are associated with copy and delete functions in that language (the functions provided by the MPI\_{TYPE,COMM,WIN}\_CREATE\_KEYVAL call). When a communicator is duplicated, for each attribute, the corresponding copy function is called, using the right calling convention for the language of that function; and similarly, for the delete callback function.

Advice to implementors. This requires that attributes be tagged either as "C," "C++" or "Fortran," and that the language tag be checked in order to use the right calling convention for the callback function. (*End of advice to implementors*.)

The attribute manipulation functions described in Section 6.7 on page 224 define attributes arguments to be of type void\* in C, and of type INTEGER, in Fortran. On some systems, INTEGERs will have 32 bits, while C/C++ pointers will have 64 bits. This is a problem if communicator attributes are used to move information from a Fortran caller to a C/C++ callee, or vice-versa.

MPI behaves as if it stores, internally, address sized attributes. If Fortran INTEGERs are smaller, then the Fortran function MPI\_ATTR\_GET will return the least significant part of the attribute word; the Fortran function MPI\_ATTR\_PUT will set the least significant part of the attribute word, which will be sign extended to the entire word. (These two functions may be invoked explicitly by user code, or implicitly, by attribute copying callback functions.)

As for addresses, new functions are provided that manipulate Fortran address sized attributes, and have the same functionality as the old functions in C/C++. These functions are described in Section 6.7, page 224. Users are encouraged to use these new functions.

MPI supports two types of attributes: address-valued (pointer) attributes, and integer valued attributes. C and C++ attribute functions put and get address valued attributes. Fortran attribute functions put and get integer valued attributes. When an integer valued attribute is accessed from C or C++, then MPI\_xxx\_get\_attr will return the address of (a pointer to) the integer valued attribute, which is a pointer to MPI\_Aint if the attribute was stored with Fortran MPI\_xxx\_SET\_ATTR, and a pointer to int if it was stored with the deprecated Fortran MPI\_ATTR\_PUT. When an address valued attribute is accessed from Fortran, then MPI\_xxx\_GET\_ATTR will convert the address into an integer and return the result of this conversion. This conversion is lossless if new style attribute functions are used, and an integer of kind MPI\_ADDRESS\_KIND is returned. The conversion may cause truncation if deprecated attribute functions are used. In C, the deprecated routines MPI\_Attr\_put and MPI\_Attr\_get behave identical to MPI\_Comm\_set\_attr and MPI\_Comm\_get\_attr.

```
Example 16.17 A. Setting an attribute value in C
```

```
25
     int set_val = 3;
26
     struct foo set_struct;
27
28
     /* Set a value that is a pointer to an int */
29
30
    MPI_Comm_set_attr(MPI_COMM_WORLD, keyval1, &set_val);
31
     /* Set a value that is a pointer to a struct */
32
     MPI_Comm_set_attr(MPI_COMM_WORLD, keyval2, &set_struct);
33
     /* Set an integer value */
34
     MPI_Comm_set_attr(MPI_COMM_WORLD, keyval3, (void *) 17);
35
36
         B. Reading the attribute value in C
37
38
     int flag, *get_val;
39
     struct foo *get_struct;
40
41
     /* Upon successful return, get_val == &set_val
42
        (and therefore *get_val == 3) */
43
     MPI_Comm_get_attr(MPI_COMM_WORLD, keyval1, &get_val, &flag);
44
     /* Upon successful return, get_struct == &set_struct */
45
     MPI_Comm_get_attr(MPI_COMM_WORLD, keyval2, &get_struct, &flag);
46
     /* Upon successful return, get_val == (void*) 17 */
47
               i.e., (MPI_Aint) get_val == 17 */
     /*
48
     MPI_Comm_get_attr(MPI_COMM_WORLD, keyval3, &get_val, &flag);
```

```
C. Reading the attribute value with (deprecated) Fortran MPI-1 calls
                                                                                     2
LOGICAL FLAG
INTEGER IERR, GET_VAL, GET_STRUCT
! Upon successful return, GET_VAL == &set_val, possibly truncated
CALL MPI_ATTR_GET(MPI_COMM_WORLD, KEYVAL1, GET_VAL, FLAG, IERR)
! Upon successful return, GET_STRUCT == &set_struct, possibly truncated
CALL MPI_ATTR_GET(MPI_COMM_WORLD, KEYVAL2, GET_STRUCT, FLAG, IERR)
! Upon successful return, GET_VAL == 17
CALL MPI_ATTR_GET(MPI_COMM_WORLD, KEYVAL3, GET_VAL, FLAG, IERR)
                                                                                     11
                                                                                     12
    D. Reading the attribute value with Fortran MPI-2 calls
                                                                                     13
                                                                                     14
LOGICAL FLAG
                                                                                     15
INTEGER IERR
                                                                                     16
INTEGER (KIND=MPI_ADDRESS_KIND) GET_VAL, GET_STRUCT
                                                                                     18
! Upon successful return, GET_VAL == &set_val
                                                                                     19
CALL MPI_COMM_GET_ATTR(MPI_COMM_WORLD, KEYVAL1, GET_VAL, FLAG, IERR)
                                                                                     20
! Upon successful return, GET_STRUCT == &set_struct
                                                                                     21
CALL MPI_COMM_GET_ATTR(MPI_COMM_WORLD, KEYVAL2, GET_STRUCT, FLAG, IERR)
                                                                                     22
! Upon successful return, GET_VAL == 17
                                                                                     23
CALL MPI_COMM_GET_ATTR(MPI_COMM_WORLD, KEYVAL3, GET_VAL, FLAG, IERR)
                                                                                     24
                                                                                     26
Example 16.18 A. Setting an attribute value with the (deprecated) Fortran MPI-1 call
                                                                                     27
INTEGER IERR, VAL
                                                                                     28
VAL = 7
                                                                                     29
CALL MPI_ATTR_PUT(MPI_COMM_WORLD, KEYVAL, VAL, IERR)
                                                                                     30
                                                                                     31
    B. Reading the attribute value in C
                                                                                     33
int flag;
                                                                                     34
int *value;
                                                                                     35
                                                                                     36
/* Upon successful return, value points to internal MPI storage and
                                                                                     37
   *value == (int) 7 */
                                                                                     38
MPI_Comm_get_attr(MPI_COMM_WORLD, keyval, &value, &flag);
                                                                                     39
    C. Reading the attribute value with (deprecated) Fortran MPI-1 calls
                                                                                     41
                                                                                     42
LOGICAL FLAG
                                                                                     43
INTEGER IERR, VALUE
                                                                                     44
                                                                                     45
! Upon successful return, VALUE == 7
                                                                                     46
CALL MPI_ATTR_GET(MPI_COMM_WORLD, KEYVAL, VALUE, FLAG, IERR)
                                                                                     47
    D. Reading the attribute value with Fortran MPI-2 calls
```

```
1
     LOGICAL FLAG
2
     INTEGER IERR
3
     INTEGER (KIND=MPI_ADDRESS_KIND) VALUE
4
5
     ! Upon successful return, VALUE == 7 (sign extended)
6
     CALL MPI_COMM_GET_ATTR(MPI_COMM_WORLD, KEYVAL, VALUE, FLAG, IERR)
7
8
     Example 16.19 A. Setting an attribute value via a Fortran MPI-2 call
9
     INTEGER IERR
10
     INTEGER(KIND=MPI_ADDRESS_KIND) VALUE1
11
     INTEGER(KIND=MPI_ADDRESS_KIND) VALUE2
12
     VALUE1 = 42
13
     VALUE2 = INT(2, KIND=MPI_ADDRESS_KIND) ** 40
14
15
     CALL MPI_COMM_SET_ATTR(MPI_COMM_WORLD, KEYVAL1, VALUE1, IERR)
16
     CALL MPI_COMM_SET_ATTR(MPI_COMM_WORLD, KEYVAL2, VALUE2, IERR)
17
18
         B. Reading the attribute value in C
19
     int flag;
20
     MPI_Aint *value1, *value2;
21
22
     /* Upon successful return, value1 points to internal MPI storage and
23
        *value1 == 42 */
^{24}
     MPI_Comm_get_attr(MPI_COMM_WORLD, keyval1, &value1, &flag);
25
     /* Upon successful return, value2 points to internal MPI storage and
26
        *value2 == 2^40 */
27
     MPI_Comm_get_attr(MPI_COMM_WORLD, keyval2, &value2, &flag);
28
29
         C. Reading the attribute value with (deprecated) Fortran MPI-1 calls
30
31
     LOGICAL FLAG
     INTEGER IERR, VALUE1, VALUE2
33
34
     ! Upon successful return, VALUE1 == 42
     CALL MPI_ATTR_GET(MPI_COMM_WORLD, KEYVAL1, VALUE1, FLAG, IERR)
35
     ! Upon successful return, VALUE2 == 2^40, or 0 if truncation
36
37
     ! needed (i.e., the least significant part of the attribute word)
     CALL MPI_ATTR_GET(MPI_COMM_WORLD, KEYVAL2, VALUE2, FLAG, IERR)
38
         D. Reading the attribute value with Fortran MPI-2 calls
40
41
     LOGICAL FLAG
42
     INTEGER IERR
43
     INTEGER (KIND=MPI_ADDRESS_KIND) VALUE1, VALUE2
44
45
     ! Upon successful return, VALUE1 == 42
     CALL MPI_COMM_GET_ATTR(MPI_COMM_WORLD, KEYVAL1, VALUE1, FLAG, IERR)
47
     ! Upon successful return, VALUE2 == 2^40
48
     CALL MPI_COMM_GET_ATTR(MPI_COMM_WORLD, KEYVAL2, VALUE2, FLAG, IERR)
```

The predefined MPI attributes can be integer valued or address valued. Predefined integer valued attributes, such as MPI\_TAG\_UB, behave as if they were put by a call to the deprecated Fortran routine MPI\_ATTR\_PUT, i.e., in Fortran,

MPI\_COMM\_GET\_ATTR(MPI\_COMM\_WORLD, MPI\_TAG\_UB, val, flag, ierr) will return in val the upper bound for tag value; in C, MPI\_Comm\_get\_attr(MPI\_COMM\_WORLD, MPI\_TAG\_UB, &p, &flag) will return in p a pointer to an int containing the upper bound for tag value.

Address valued predefined attributes, such as MPI\_WIN\_BASE behave as if they were put by a C call, i.e., in Fortran, MPI\_WIN\_GET\_ATTR(win, MPI\_WIN\_BASE, val, flag, ierror) will return in val the base address of the window, converted to an integer. In C, MPI\_Win\_get\_attr(win, MPI\_WIN\_BASE, &p, &flag) will return in p a pointer to the window base, cast to (void \*).

Rationale. The design is consistent with the behavior specified for predefined attributes, and ensures that no information is lost when attributes are passed from language to language. Because the language interoperability for predefined attributes was defined based on MPI\_ATTR\_PUT, this definition is kept for compatibility reasons although the routine itself is now deprecated. (End of rationale.)

Advice to implementors. Implementations should tag attributes either as (1) address attributes, (2) as INTEGER(KIND=MPI\_ADDRESS\_KIND) attributes or (3) as INTEGER attributes, according to whether they were set in (1) C (with MPI\_Attr\_put or MPI\_Xxx\_set\_attr), (2) in Fortran with MPI\_XXX\_SET\_ATTR or (3) with the deprecated Fortran routine MPI\_ATTR\_PUT. Thus, the right choice can be made when the attribute is retrieved. (End of advice to implementors.)

#### 16.3.8 Extra State

Extra-state should not be modified by the copy or delete callback functions. (This is obvious from the C binding, but not obvious from the Fortran binding). However, these functions may update state that is indirectly accessed via extra-state. E.g., in C, extra-state can be a pointer to a data structure that is modified by the copy or callback functions; in Fortran, extra-state can be an index into an entry in a COMMON array that is modified by the copy or callback functions. In a multithreaded environment, users should be aware that distinct threads may invoke the same callback function concurrently: if this function modifies state associated with extra-state, then mutual exclusion code must be used to protect updates and accesses to the shared state.

#### 16.3.9 Constants

MPI constants have the same value in all languages, unless specified otherwise. This does not apply to constant handles (MPI\_INT, MPI\_COMM\_WORLD, MPI\_ERRORS\_RETURN, MPI\_SUM, etc.) These handles need to be converted, as explained in Section 16.3.4. Constants that specify maximum lengths of strings (see Section A.1.1 for a listing) have a value one less in Fortran than C/C++ since in C/C++ the length includes the null terminating character. Thus, these constants represent the amount of space which must be allocated to hold the largest possible such string, rather than the maximum number of printable characters the string could contain.

Advice to users. This definition means that it is safe in C/C++ to allocate a buffer to receive a string using a declaration like

char name [MPI\_MAX\_OBJECT\_NAME];

(End of advice to users.)

Also constant "addresses," i.e., special values for reference arguments that are not handles, such as MPI\_BOTTOM or MPI\_STATUS\_IGNORE may have different values in different languages.

Rationale. The current MPI standard specifies that MPI\_BOTTOM can be used in initialization expressions in C, but not in Fortran. Since Fortran does not normally support call by value, then MPI\_BOTTOM must be in Fortran the name of a predefined static variable, e.g., a variable in an MPI declared COMMON block. On the other hand, in C, it is natural to take MPI\_BOTTOM = 0 (Caveat: Defining MPI\_BOTTOM = 0 implies that NULL pointer cannot be distinguished from MPI\_BOTTOM; it may be that MPI\_BOTTOM = 1 is better ...) Requiring that the Fortran and C values be the same will complicate the initialization process. (End of rationale.)

#### 16.3.10 Interlanguage Communication

The type matching rules for communications in MPI are not changed: the datatype specification for each item sent should match, in type signature, the datatype specification used to receive this item (unless one of the types is MPI\_PACKED). Also, the type of a message item should match the type declaration for the corresponding communication buffer location, unless the type is MPI\_BYTE or MPI\_PACKED. Interlanguage communication is allowed if it complies with these rules.

**Example 16.20** In the example below, a Fortran array is sent from Fortran and received in C.

```
30
31
     ! FORTRAN CODE
32
     REAL R(5)
33
     INTEGER TYPE, IERR, MYRANK, AOBLEN(1), AOTYPE(1)
34
     INTEGER (KIND=MPI_ADDRESS_KIND) AODISP(1)
35
36
     ! create an absolute datatype for array R
37
     AOBLEN(1) = 5
38
     CALL MPI_GET_ADDRESS( R, AODISP(1), IERR)
39
     AOTYPE(1) = MPI_REAL
40
     CALL MPI_TYPE_CREATE_STRUCT(1, AOBLEN, AODISP, AOTYPE, TYPE, IERR)
41
     CALL MPI_TYPE_COMMIT(TYPE, IERR)
42
43
     CALL MPI_COMM_RANK( MPI_COMM_WORLD, MYRANK, IERR)
44
     IF (MYRANK.EQ.O) THEN
45
        CALL MPI_SEND( MPI_BOTTOM, 1, TYPE, 1, 0, MPI_COMM_WORLD, IERR)
46
     ELSE
47
        CALL C_ROUTINE(TYPE)
48
     END IF
```

```
/* C code */
void C_ROUTINE(MPI_Fint *fhandle)
{
    MPI_Datatype type;
    MPI_Status status;

    type = MPI_Type_f2c(*fhandle);

    MPI_Recv( MPI_BOTTOM, 1, type, 0, 0, MPI_COMM_WORLD, &status);
}
```

MPI implementors may weaken these type matching rules, and allow messages to be sent with Fortran types and received with C types, and vice versa, when those types match. I.e., if the Fortran type INTEGER is identical to the C type int, then an MPI implementation may allow data to be sent with datatype MPI\_INTEGER and be received with datatype MPI\_INT. However, such code is not portable.

# Annex A

# Language Bindings Summary

In this section we summarize the specific bindings for C, Fortran, and C++. First we present the constants, type definitions, info values and keys. Then we present the routine prototypes separately for each binding. Listings are alphabetical within chapter.

# A.1 Defined Values and Handles

#### A.1.1 Defined Constants

The C and Fortran name is listed in the left column and the C++ name is listed in the middle or right column. Constants with the type **const** int may also be implemented as literal integer constants substituted by the preprocessor.

#### **Return Codes**

itetuin Codes		
C type: const int (or unnamed enum)	C++ type: const int	
Fortran type: INTEGER	(or unnamed enum)	
MPI_SUCCESS	MPI::SUCCESS	
MPI_ERR_BUFFER	MPI::ERR_BUFFER	
MPI_ERR_COUNT	MPI::ERR_COUNT	
MPI_ERR_TYPE	MPI::ERR_TYPE	
MPI_ERR_TAG	MPI::ERR_TAG	
MPI_ERR_COMM	MPI::ERR_COMM	
MPI_ERR_RANK	MPI::ERR_RANK	
MPI_ERR_REQUEST	MPI::ERR_REQUEST	
MPI_ERR_ROOT	MPI::ERR_ROOT	
MPI_ERR_GROUP	MPI::ERR_GROUP	
MPI_ERR_OP	MPI::ERR_OP	
MPI_ERR_TOPOLOGY	MPI::ERR_TOPOLOGY	
MPI_ERR_DIMS	MPI::ERR_DIMS	
MPI_ERR_ARG	MPI::ERR_ARG	
MPI_ERR_UNKNOWN	MPI::ERR_UNKNOWN	
MPI_ERR_TRUNCATE	MPI::ERR_TRUNCATE	
MPI_ERR_OTHER	MPI::ERR_OTHER	
MPI_ERR_INTERN	MPI::ERR_INTERN	
MPI_ERR_PENDING	MPI::ERR_PENDING	
	• 1	

(Continued on next page)

1	Return Codes (continued)		
2	MPI_ERR_IN_STATUS MPI::ERR_IN_STATUS		
3	MPI_ERR_ACCESS	MPI::ERR_ACCESS	
4	MPI_ERR_AMODE	MPI::ERR_AMODE	
5	MPI_ERR_ASSERT	MPI::ERR_ASSERT	
6	MPI_ERR_BAD_FILE	MPI::ERR_BAD_FILE	
7	MPI_ERR_BASE	MPI::ERR_BASE	
8	MPI_ERR_CONVERSION	MPI::ERR_CONVERSION	
9	MPI_ERR_DISP	MPI::ERR_DISP	
10	MPI_ERR_DUP_DATAREP	MPI::ERR_DUP_DATAREP	
11	MPI_ERR_FILE_EXISTS	MPI::ERR_FILE_EXISTS	
12	MPI_ERR_FILE_IN_USE	MPI::ERR_FILE_IN_USE	
13	MPI_ERR_FILE	MPI::ERR_FILE	
14	MPI_ERR_INFO_KEY	MPI::ERR_INFO_VALUE	
15	MPI_ERR_INFO_NOKEY MPI::ERR_INFO_NOKEY		
16	MPI_ERR_INFO_VALUE	MPI::ERR_INFO_KEY	
17	MPI_ERR_INFO	MPI::ERR_INFO	
18	MPI_ERR_IO	MPI::ERR_IO	
19	MPI_ERR_KEYVAL	MPI::ERR_KEYVAL	
20	MPI_ERR_LOCKTYPE	MPI::ERR_LOCKTYPE	
21	MPI_ERR_NAME	MPI::ERR_NAME	
22	MPI_ERR_NO_MEM	MPI::ERR_NO_MEM	
23	MPI_ERR_NOT_SAME	MPI::ERR_NOT_SAME	
24	MPI_ERR_NO_SPACE	MPI::ERR_NO_SPACE	
25	MPI_ERR_NO_SUCH_FILE	MPI::ERR_NO_SUCH_FILE	
26	MPI_ERR_PORT	MPI::ERR_PORT	
27	MPI_ERR_QUOTA	MPI::ERR_QUOTA	
28	MPI_ERR_READ_ONLY	MPI::ERR_READ_ONLY	
29	MPI_ERR_RMA_CONFLICT	MPI::ERR_RMA_CONFLICT	
30	MPI_ERR_RMA_SYNC	MPI::ERR_RMA_SYNC	
31	MPI_ERR_SERVICE	MPI::ERR_SERVICE	
32	MPI_ERR_SIZE	MPI::ERR_SIZE	
33	MPI_ERR_SPAWN	MPI::ERR_SPAWN	
34	MPI_ERR_UNSUPPORTED_DATAREP		
35	MPI_ERR_UNSUPPORTED_OPERATION	MPI::ERR_UNSUPPORTED_OPERATION	
36	MPI_ERR_WIN	MPI::ERR_WIN	
37	MPI_ERR_LASTCODE	MPI::ERR_LASTCODE	

# **Buffer Address Constants**

C type: void * const	C++ type:
Fortran type: (predefined memory location)	<pre>void * const</pre>
MPI_BOTTOM	MPI::BOTTOM
MPI_IN_PLACE	MPI::IN_PLACE

Assorted	Constants
----------	-----------

C type: const int (or unnamed enum)	C++ type:
Fortran type: INTEGER	<pre>const int (or unnamed enum)</pre>
MPI_PROC_NULL	MPI::PROC_NULL
MPI_ANY_SOURCE	MPI::ANY_SOURCE
MPI_ANY_TAG	MPI::ANY_TAG
MPI_UNDEFINED	MPI::UNDEFINED
MPI_BSEND_OVERHEAD	MPI::BSEND_OVERHEAD
MPI_KEYVAL_INVALID	MPI::KEYVAL_INVALID
MPI_LOCK_EXCLUSIVE	MPI::LOCK_EXCLUSIVE
MPI_LOCK_SHARED	MPI::LOCK_SHARED
MPI_ROOT	MPI::ROOT

# Status size and reserved index values (Fortran only)

Fortran type: INTEGER	
MPI_STATUS_SIZE	Not defined for C++
MPI_SOURCE	Not defined for C++
MPI_TAG	Not defined for C++
MPI_ERROR	Not defined for C++

# Variable Address Size (Fortran only)

Fortran type: INTEGER	
MPI_ADDRESS_KIND	Not defined for C++
MPI_INTEGER_KIND	Not defined for C++
MPI_OFFSET_KIND	Not defined for C++

# Error-handling specifiers

C type: MPI_Errhandler	
Fortran type: INTEGER	
MPI_ERRORS_ARE_FATAL	MPI::ERRORS_ARE_FATAL
MPI_ERRORS_RETURN	MPI::ERRORS_RETURN
	MPI::ERRORS THROW EXCEPTIONS

# Maximum Sizes for Strings

	<u> </u>
C type: const int (or unnamed enum)	C++ type:
Fortran type: INTEGER	<pre>const int (or unnamed enum)</pre>
MPI_MAX_PROCESSOR_NAME	MPI::MAX_PROCESSOR_NAME
MPI_MAX_ERROR_STRING	MPI::MAX_ERROR_STRING
MPI_MAX_DATAREP_STRING	MPI::MAX_DATAREP_STRING
MPI_MAX_INFO_KEY	MPI::MAX_INFO_KEY
MPI_MAX_INFO_VAL	MPI::MAX_INFO_VAL
MPI_MAX_OBJECT_NAME	MPI::MAX_OBJECT_NAME
MPI_MAX_PORT_NAME	MPI::MAX_PORT_NAME

Named Predefined Datatypes		C/C++ types
C type: MPI_Datatype	C++ type: MPI::Datatype	
Fortran type: INTEGER		
MPI_CHAR	MPI::CHAR	char
		(treated as printable
		character)
MPI_SHORT	MPI::SHORT	signed short int
MPI_INT	MPI::INT	signed int
MPI_LONG	MPI::LONG	signed long
MPI_LONG_LONG_INT	MPI::LONG_LONG_INT	signed long long
MPI_LONG_LONG	MPI::LONG_LONG	long long (synonym)
MPI_SIGNED_CHAR	MPI::SIGNED_CHAR	signed char
		(treated as integral value)
MPI_UNSIGNED_CHAR	MPI::UNSIGNED_CHAR	unsigned char
		(treated as integral value)
MPI_UNSIGNED_SHORT	MPI::UNSIGNED_SHORT	unsigned short
MPI_UNSIGNED	MPI::UNSIGNED	unsigned int
MPI_UNSIGNED_LONG	MPI::UNSIGNED_LONG	unsigned long
MPI_UNSIGNED_LONG_LONG	MPI::UNSIGNED_LONG_LONG	unsigned long long
MPI_FLOAT	MPI::FLOAT	float
MPI_DOUBLE	MPI::DOUBLE	double
MPI_LONG_DOUBLE	MPI::LONG_DOUBLE	long double
MPI_WCHAR	MPI::WCHAR	wchar_t
		(defined in <stddef.h>)</stddef.h>
		(treated as printable
		character)
MPI_C_BOOL	(use C datatype handle)	_Bool
MPI_INT8_T	(use C datatype handle)	int8_t
MPI_INT16_T	(use C datatype handle)	int16_t
MPI_INT32_T	(use C datatype handle)	int32_t
MPI_INT64_T	(use C datatype handle)	int64_t
MPI_UINT8_T	(use C datatype handle)	uint8_t
MPI_UINT16_T	(use C datatype handle)	uint16_t
MPI_UINT32_T	(use C datatype handle)	uint32_t
MPI_UINT64_T	(use C datatype handle)	uint64_t
MPI_AINT	(use C datatype handle)	MPI_Aint
MPI_OFFSET	(use C datatype handle)	MPI_Offset
MPI_C_COMPLEX	(use C datatype handle)	float _Complex
MPI_C_FLOAT_COMPLEX	(use C datatype handle)	float _Complex
MPI_C_DOUBLE_COMPLEX	(use C datatype handle)	double _Complex
MPI_C_LONG_DOUBLE_COMPLEX	(use C datatype handle)	long double _Complex
MPI_BYTE	MPI::BYTE	(any C/C++ type)
MPI_PACKED	MPI::PACKED	(any C/C++ type $)$

			1
Named Predefined Datatypes		Fortran types	2
C type: MPI_Datatype	C++ type: MPI::Datatype		3
Fortran type: INTEGER			4
MPI_INTEGER	MPI::INTEGER	INTEGER	5
MPI_REAL	MPI::REAL	REAL	6
MPI_DOUBLE_PRECISION	MPI::DOUBLE_PRECISION	DOUBLE PRECISION	7
MPI_COMPLEX	MPI::F_COMPLEX	COMPLEX	8
MPI_LOGICAL	MPI::LOGICAL	LOGICAL	9
MPI_CHARACTER	MPI::CHARACTER	CHARACTER(1)	10
MPI_AINT	(use C datatype handle)	INTEGER (KIND=MPI_ADDRESS_KIND)	11
MPI_OFFSET	(use C datatype handle)	INTEGER (KIND=MPI_OFFSET_KIND)	12
MPI_BYTE	MPI::BYTE	(any Fortran type)	13
MPI_PACKED	MPI::PACKED	(any Fortran type)	14

C++-Only Named Predefined Datatypes	C++ types
C++ type: MPI::Datatype	
MPI::BOOL	bool
MPI::COMPLEX	Complex <float></float>
MPI::DOUBLE_COMPLEX	Complex <double></double>
MPI::LONG DOUBLE COMPLEX	Complex <long double=""></long>

C type: MPI_Datatype C++ type: MPI::Datatype 26 Fortran type: INTEGER 27  MPI_DOUBLE_COMPLEX MPI::F_DOUBLE_COMPLEX DOUBLE COMPLEX 28 MPI_INTEGER1 MPI::INTEGER1 INTEGER*1 29 MPI_INTEGER2 MPI::INTEGER2 INTEGER*8 30 MPI_INTEGER4 MPI::INTEGER4 INTEGER*4 31
MPI_DOUBLE_COMPLEX MPI::F_DOUBLE_COMPLEX DOUBLE COMPLEX 28 MPI_INTEGER1 MPI::INTEGER1 INTEGER*1 29 MPI_INTEGER2 MPI::INTEGER2 INTEGER*8 30
MPI_INTEGER1 MPI::INTEGER1 INTEGER*1 29 MPI_INTEGER2 MPI::INTEGER2 INTEGER*8 30
MPI_INTEGER1 MPI::INTEGER1 INTEGER*1  MPI_INTEGER*1 INTEGER*8  30
MPI_INTEGER2 MPI::INTEGER2 INTEGER*0
MDI INTECER4 MDI∵INTECER4 INTECER★4 31
WIT_INTEGERA WITHINTEGERA INTEGERA
MPI_INTEGER8 MPI::INTEGER8 INTEGER*8
MPI_INTEGER16 INTEGER*16 33
MPI_REAL2 MPI::REAL2 REAL*2
MPI_REAL4 MPI::REAL4 REAL*4
MPI_REAL8 MPI::REAL8 REAL*8
MPI_REAL16 REAL*16
MPI_COMPLEX4 COMPLEX*4
MPI_COMPLEX8 COMPLEX*8
MPI_COMPLEX16 COMPLEX*16
MPI_COMPLEX32 COMPLEX*32 41

1
2
3
4
5
6
7
8
9
10
11

Datatypes for reduction functions (C and C++)

C++ type: MPI::Datatype
MPI::FLOAT_INT
MPI::DOUBLE_INT
MPI::LONG_INT
MPI::TWOINT
MPI::SHORT_INT
MPI::LONG_DOUBLE_INT

# Datatypes for reduction functions (Fortran)

${ m C\ type:\ MPI\_Datatype}$	C++ type: MPI::Datatype
Fortran type: INTEGER	
MPI_2REAL	MPI::TWOREAL
MPI_2DOUBLE_PRECISION	MPI::TWODOUBLE_PRECISION
MPI_2INTEGER	MPI::TWOINTEGER

## Special datatypes for constructing derived datatypes

C type: MPI_Datatype Fortran type: INTEGER	C++ type: MPI::Datatype
MPI_UB	MPI::UB
MPI_LB	MPI::LB

#### Reserved communicators

C++ type: MPI::Intracomm
MPI::COMM_WORLD
MPI::COMM_SELF

## Results of communicator and group comparisons

C type: const int (or unnamed enum)	C++ type: const int
Fortran type: INTEGER	(or unnamed enum)
MPI_IDENT	MPI::IDENT
MPI_CONGRUENT	MPI::CONGRUENT
MPI_SIMILAR	MPI::SIMILAR
MPI_UNEQUAL	MPI::UNEQUAL

#### Environmental inquiry keys

C type: const int (or unnamed enum)	C++ type: const int
Fortran type: INTEGER	(or unnamed enum)
MPI_TAG_UB	MPI::TAG_UB
MPI_IO	MPI::IO
MPI_HOST	MPI::HOST
MPI_WTIME_IS_GLOBAL	MPI::WTIME_IS_GLOBAL

MPI\_REPLACE

Collective Operations	
C type: MPI_Op	C++ type: const MPI::Op
Fortran type: INTEGER	
MPI_MAX	MPI::MAX
MPI_MIN	MPI::MIN
MPI_SUM	MPI::SUM
MPI_PROD	MPI::PROD
MPI_MAXLOC	MPI::MAXLOC
MPI_MINLOC	MPI::MINLOC
MPI_BAND	MPI::BAND
MPI_BOR	MPI::BOR
MPI_BXOR	MPI::BXOR
MPI_LAND	MPI::LAND
MPI_LOR	MPI::LOR
MPI_LXOR	MPI::LXOR

#### **Null Handles**

MPI::REPLACE

C/Fortran name	C++ name
C type / Fortran type	C++ type
MPI_GROUP_NULL	MPI::GROUP_NULL
MPI_Group / INTEGER	const MPI::Group
MPI_COMM_NULL	MPI::COMM_NULL
MPI_Comm / INTEGER	$^{1})$
MPI_DATATYPE_NULL	MPI::DATATYPE_NULL
${\tt MPI\_Datatype} \ / \ {\tt INTEGER}$	const MPI::Datatype
MPI_REQUEST_NULL	MPI::REQUEST_NULL
MPI_Request / INTEGER	const MPI::Request
MPI_OP_NULL	MPI::OP_NULL
MPI_Op / INTEGER	const MPI::Op
MPI_ERRHANDLER_NULL	MPI::ERRHANDLER_NULL
${\tt MPI\_Errhandler} \; / \; {\tt INTEGER}$	const MPI::Errhandler
MPI_FILE_NULL	MPI::FILE_NULL
MPI_File / INTEGER	
MPI_INFO_NULL	MPI::INFO_NULL
<pre>MPI_Info / INTEGER</pre>	const MPI::Info
MPI_WIN_NULL	MPI::WIN_NULL
MPI_Win / INTEGER	

<sup>1)</sup> C++ type: See Section 16.1.7 on page 474 regarding class hierarchy and the specific type of MPI::COMM\_NULL

# Empty group

C type: MPI_Group	C++ type: const MPI::Group
Fortran type: INTEGER	
MPI_GROUP_EMPTY	MPI::GROUP_EMPTY

1	Тор	oologies
2	C type: const int (or unnam	
3	Fortran type: INTEGER	(or unnamed enum)
4	MPI_GRAPH	MPI::GRAPH
5	MPI_CART	MPI::CART
6	MPI_DIST_GRAPH	MPI::DIST_GRAPH
7		
8		
9	Predefin	ed functions
10	C/Fortran name	C++ name
11	C type / Fortran type	C++ type
12	MPI_COMM_NULL_COPY_FN	MPI_COMM_NULL_COPY_FN
13	MPI_Comm_copy_attr_function	same as in $C^{1}$
14	/ COMM_COPY_ATTR_FN	· · · · · · · · · · · · · · · · · · ·
15	MPI_COMM_DUP_FN	MPI_COMM_DUP_FN
16	MPI_Comm_copy_attr_function	same as in $C^{1}$ )
17	/ COMM_COPY_ATTR_FN	,
18	MPI_COMM_NULL_DELETE_FN	MPI_COMM_NULL_DELETE_FN
19	MPI_Comm_delete_attr_function	
20	/ COMM_DELETE_ATTR_FN	,
21	MPI_WIN_NULL_COPY_FN	MPI_WIN_NULL_COPY_FN
22	MPI_Win_copy_attr_function	same as in $C^{1}$
23	/ WIN_COPY_ATTR_FN	,
24	MPI_WIN_DUP_FN	MPI_WIN_DUP_FN
25	MPI_Win_copy_attr_function	same as in C $^{1}$ )
26	/ WIN_COPY_ATTR_FN	,
27	MPI_WIN_NULL_DELETE_FN	MPI_WIN_NULL_DELETE_FN
28	MPI_Win_delete_attr_function	same as in $C^{1}$ )
29	/ WIN_DELETE_ATTR_FN	,
30	MPI_TYPE_NULL_COPY_FN	MPI_TYPE_NULL_COPY_FN
31	MPI_Type_copy_attr_function	same as in $C^{-1}$ )
32	/ TYPE_COPY_ATTR_FN	- ,
33	MPI_TYPE_DUP_FN	MPI_TYPE_DUP_FN
34	MPI_Type_copy_attr_function	same as in $C^{-1}$ )
35	/ TYPE_COPY_ATTR_FN	,
36	MPI_TYPE_NULL_DELETE_FN	MPI_TYPE_NULL_DELETE_FN
37	MPI_Type_delete_attr_function	
38	/ TYPE_DELETE_ATTR_FN	- ,
39		n MPI_COMM_NULL_COPY_FN, i
40	Section 6.7.2 on page 226	,,,,,
41	222222 2 <b>2</b> 2 Page 222	

# Deprecated predefined functions

C/Fortran name	C++ name
C type / Fortran type	C++ type
MPI_NULL_COPY_FN	MPI::NULL_COPY_FN
MPI_Copy_function / COPY_FUNCTION	MPI::Copy_function
MPI_DUP_FN	MPI::DUP_FN
MPI_Copy_function / COPY_FUNCTION	MPI::Copy_function
MPI_NULL_DELETE_FN	MPI::NULL_DELETE_FN
MPI_Delete_function / DELETE_FUNCTION	MPI::Delete_function

# Predefined Attribute Keys

	· ·
C type: const int (or unnamed enum)	C++ type:
Fortran type: INTEGER	<pre>const int (or unnamed enum)</pre>
MPI_APPNUM	MPI::APPNUM
MPI_LASTUSEDCODE	MPI::LASTUSEDCODE
MPI_UNIVERSE_SIZE	MPI::UNIVERSE_SIZE
MPI_WIN_BASE	MPI::WIN_BASE
MPI_WIN_DISP_UNIT	MPI::WIN_DISP_UNIT
MPI_WIN_SIZE	MPI::WIN_SIZE

## **Mode Constants**

Widde Comstants			
C type: const int (or unnamed enum)	C++ type:		
Fortran type: INTEGER	<pre>const int (or unnamed enum)</pre>		
MPI_MODE_APPEND	MPI::MODE_APPEND		
MPI_MODE_CREATE	MPI::MODE_CREATE		
MPI_MODE_DELETE_ON_CLOSE	MPI::MODE_DELETE_ON_CLOSE		
MPI_MODE_EXCL	MPI::MODE_EXCL		
MPI_MODE_NOCHECK	MPI::MODE_NOCHECK		
MPI_MODE_NOPRECEDE	MPI::MODE_NOPRECEDE		
MPI_MODE_NOPUT	MPI::MODE_NOPUT		
MPI_MODE_NOSTORE	MPI::MODE_NOSTORE		
MPI_MODE_NOSUCCEED	MPI::MODE_NOSUCCEED		
MPI_MODE_RDONLY	MPI::MODE_RDONLY		
MPI_MODE_RDWR	MPI::MODE_RDWR		
MPI_MODE_SEQUENTIAL	MPI::MODE_SEQUENTIAL		
MPI_MODE_UNIQUE_OPEN	MPI::MODE_UNIQUE_OPEN		
MPI_MODE_WRONLY	MPI::MODE_WRONLY		

1	Datatype Decoding Constants		
2	C type: const int (or unnamed enum)	C++ type:	
3	Fortran type: INTEGER	<pre>const int (or unnamed enum)</pre>	
4	MPI_COMBINER_CONTIGUOUS	MPI::COMBINER_CONTIGUOUS	
5	MPI_COMBINER_DARRAY	MPI::COMBINER_DARRAY	
6	MPI_COMBINER_DUP	MPI::COMBINER_DUP	
7	MPI_COMBINER_F90_COMPLEX	MPI::COMBINER_F90_COMPLEX	
8	MPI_COMBINER_F90_INTEGER	MPI::COMBINER_F90_INTEGER	
9	MPI_COMBINER_F90_REAL	MPI::COMBINER_F90_REAL	
10	MPI_COMBINER_HINDEXED_INTEGER	MPI::COMBINER_HINDEXED_INTEGER	
11	MPI_COMBINER_HINDEXED	MPI::COMBINER_HINDEXED	
12	MPI_COMBINER_HVECTOR_INTEGER	MPI::COMBINER_HVECTOR_INTEGER	
13	MPI_COMBINER_HVECTOR	MPI::COMBINER_HVECTOR	
14	MPI_COMBINER_INDEXED_BLOCK	MPI::COMBINER_INDEXED_BLOCK	
15	MPI_COMBINER_INDEXED	MPI::COMBINER_INDEXED	
16	MPI_COMBINER_NAMED	MPI::COMBINER_NAMED	
17	MPI_COMBINER_RESIZED	MPI::COMBINER_RESIZED	
18	MPI_COMBINER_STRUCT_INTEGER	MPI::COMBINER_STRUCT_INTEGER	
19	MPI_COMBINER_STRUCT	MPI::COMBINER_STRUCT	
20	MPI_COMBINER_SUBARRAY	MPI::COMBINER_SUBARRAY	

MPI\_COMBINER\_VECTOR

## **Threads Constants**

MPI::COMBINER\_VECTOR

C type: const int (or unnamed enum)	C++ type:
Fortran type: INTEGER	<pre>const int (or unnamed enum)</pre>
MPI_THREAD_FUNNELED	MPI::THREAD_FUNNELED
MPI_THREAD_MULTIPLE	MPI::THREAD_MULTIPLE
MPI_THREAD_SERIALIZED	MPI::THREAD_SERIALIZED
MPI_THREAD_SINGLE	MPI::THREAD_SINGLE

## File Operation Constants, Part 1

C type: const MPI_Offset (or unnamed enum)	C++ type:
Fortran type: INTEGER (KIND=MPI_OFFSET_KIND)	<pre>const MPI::Offset (or unnamed enum)</pre>
MPI_DISPLACEMENT_CURRENT	MPI::DISPLACEMENT_CURRENT

File Operati	ion Constants	, Part	<b>2</b>
--------------	---------------	--------	----------

The operation constants, Tart 2		
C type: const int (or unnamed enum)	C++ type:	
Fortran type: INTEGER	<pre>const int (or unnamed enum)</pre>	
MPI_DISTRIBUTE_BLOCK	MPI::DISTRIBUTE_BLOCK	
MPI_DISTRIBUTE_CYCLIC	MPI::DISTRIBUTE_CYCLIC	
MPI_DISTRIBUTE_DFLT_DARG	MPI::DISTRIBUTE_DFLT_DARG	
MPI_DISTRIBUTE_NONE	MPI::DISTRIBUTE_NONE	
MPI_ORDER_C	MPI::ORDER_C	
MPI_ORDER_FORTRAN	MPI::ORDER_FORTRAN	
MPI_SEEK_CUR	MPI::SEEK_CUR	
MPI_SEEK_END	MPI::SEEK_END	
MPI_SEEK_SET	MPI::SEEK_SET	

## F90 Datatype Matching Constants

C type: const int (or unnamed enum)	C++ type:
Fortran type: INTEGER	<pre>const int (or unnamed enum)</pre>
MPI_TYPECLASS_COMPLEX	MPI::TYPECLASS_COMPLEX
MPI_TYPECLASS_INTEGER	MPI::TYPECLASS_INTEGER
MPI_TYPECLASS_REAL	MPI::TYPECLASS_REAL

Constants Specifying Empty or Ignored Input

C++ name
C++ type
MPI::ARGVS_NULL
<pre>const char ***</pre>
MPI::ARGV_NULL
<pre>const char **</pre>
Not defined for C++

# C Constants Specifying Ignored Input (no C++ or Fortran)

C type: MPI_Fint*	
MPI_F_STATUSES_IGNORE	
MPI_F_STATUS_IGNORE	

## C and C++ preprocessor Constants and Fortran Parameters

C/C++ type: const int (or unnamed enum)
Fortran type: INTEGER
MPI_SUBVERSION
MPI_VERSION

```
1
      A.1.2 Types
2
      The following are defined C type definitions, included in the file mpi.h.
3
4
      /* C opaque types */
5
      MPI\_Aint
      MPI_Fint
6
7
      MPI_Offset
8
      MPI_Status
9
10
      /* C handles to assorted structures */
11
      MPI_Comm
      MPI_Datatype
12
13
      MPI_Errhandler
14
      MPI_File
15
      MPI_Group
16
      MPI_Info
17
      MPI_Op
18
      MPI_Request
19
      \mathsf{MPI}_\mathsf{Win}
20
21
      // C++ opaque types (all within the MPI namespace)
22
      MPI::Aint
23
      MPI::Offset
^{24}
      MPI::Status
25
26
     // C++ handles to assorted structures (classes,
27
      // all within the MPI namespace)
28
      MPI::Comm
29
      MPI::Intracomm
30
      MPI::Graphcomm
31
      MPI::Distgraphcomm
32
      MPI::Cartcomm
33
      MPI::Intercomm
34
      MPI::Datatype
35
      MPI::Errhandler
36
      MPI::Exception
37
      MPI::File
38
      MPI::Group
39
      MPI::Info
40
      MPI::Op
41
      MPI::Request
42
      MPI::Prequest
43
      MPI::Grequest
44
      MPI::Win
45
^{46}
47
```

13

14 15

16

18

19

20 21

22

23

24

26 27

28

29

30 31

33

34

35 36

37

38

39

41 42

43

44

45

46

47

#### A.1.3 Prototype definitions

The following are defined C typedefs for user-defined functions, also included in the file mpi.h.

```
/* prototypes for user-defined functions */
typedef void MPI_User_function(void *invec, void *inoutvec, int *len,
              MPI_Datatype *datatype);
typedef int MPI_Comm_copy_attr_function(MPI_Comm oldcomm,
              int comm_keyval, void *extra_state, void *attribute_val_in,
              void *attribute_val_out, int*flag);
typedef int MPI_Comm_delete_attr_function(MPI_Comm comm,
              int comm_keyval, void *attribute_val, void *extra_state);
typedef int MPI_Win_copy_attr_function(MPI_Win oldwin, int win_keyval,
              void *extra_state, void *attribute_val_in,
              void *attribute_val_out, int *flag);
typedef int MPI_Win_delete_attr_function(MPI_Win win, int win_keyval,
              void *attribute_val, void *extra_state);
typedef int MPI_Type_copy_attr_function(MPI_Datatype oldtype,
              int type_keyval, void *extra_state,
              void *attribute_val_in, void *attribute_val_out, int *flag);
typedef int MPI_Type_delete_attr_function(MPI_Datatype type,
              int type_keyval, void *attribute_val, void *extra_state);
typedef void MPI_Comm_errhandler_function(MPI_Comm *, int *, ...);
typedef void MPI_Win_errhandler_function(MPI_Win *, int *, ...);
typedef void MPI_File_errhandler_function(MPI_File *, int *, ...);
typedef int MPI_Grequest_query_function(void *extra_state,
            MPI_Status *status);
typedef int MPI_Grequest_free_function(void *extra_state);
typedef int MPI_Grequest_cancel_function(void *extra_state, int complete);
typedef int MPI_Datarep_extent_function(MPI_Datatype datatype,
            MPI_Aint *file_extent, void *extra_state);
typedef int MPI_Datarep_conversion_function(void *userbuf,
            MPI_Datatype datatype, int count, void *filebuf,
            MPI_Offset position, void *extra_state);
```

For Fortran, here are examples of how each of the user-defined subroutines should be declared.

The user-function argument to MPI\_OP\_CREATE should be declared like this:

```
SUBROUTINE USER_FUNCTION(INVEC, INOUTVEC, LEN, TYPE)
<type> INVEC(LEN), INOUTVEC(LEN)
INTEGER LEN, TYPE
```

1 The copy and delete function arguments to MPI\_COMM\_CREATE\_KEYVAL should be 2 declared like these: SUBROUTINE COMM\_COPY\_ATTR\_FN(OLDCOMM, COMM\_KEYVAL, EXTRA\_STATE, ATTRIBUTE\_VAL\_IN, ATTRIBUTE\_VAL\_OUT, FLAG, IERROR) 5 INTEGER OLDCOMM, COMM\_KEYVAL, IERROR 6 INTEGER(KIND=MPI\_ADDRESS\_KIND) EXTRA\_STATE, ATTRIBUTE\_VAL\_IN, ATTRIBUTE\_VAL\_OUT LOGICAL FLAG 9 10 SUBROUTINE COMM\_DELETE\_ATTR\_FN(COMM, COMM\_KEYVAL, ATTRIBUTE\_VAL, 11 EXTRA\_STATE, IERROR) 12 INTEGER COMM, COMM\_KEYVAL, IERROR 13 INTEGER(KIND=MPI\_ADDRESS\_KIND) ATTRIBUTE\_VAL, EXTRA\_STATE 14 15 The copy and delete function arguments to MPI\_WIN\_CREATE\_KEYVAL should be 16 declared like these: 17 18 SUBROUTINE WIN\_COPY\_ATTR\_FN(OLDWIN, WIN\_KEYVAL, EXTRA\_STATE, 19 ATTRIBUTE\_VAL\_IN, ATTRIBUTE\_VAL\_OUT, FLAG, IERROR) 20 INTEGER OLDWIN, WIN\_KEYVAL, IERROR 21 INTEGER(KIND=MPI\_ADDRESS\_KIND) EXTRA\_STATE, ATTRIBUTE\_VAL\_IN, 22 ATTRIBUTE\_VAL\_OUT 23 LOGICAL FLAG  $^{24}$ 25 SUBROUTINE WIN\_DELETE\_ATTR\_FN(WIN, WIN\_KEYVAL, ATTRIBUTE\_VAL, 26 EXTRA\_STATE, IERROR) 27 INTEGER WIN, WIN\_KEYVAL, IERROR 28 INTEGER(KIND=MPI\_ADDRESS\_KIND) ATTRIBUTE\_VAL, EXTRA\_STATE 29 The copy and delete function arguments to MPI\_TYPE\_CREATE\_KEYVAL should be 30 declared like these: 31 32 SUBROUTINE TYPE\_COPY\_ATTR\_FN(OLDTYPE, TYPE\_KEYVAL, EXTRA\_STATE, 33 ATTRIBUTE\_VAL\_IN, ATTRIBUTE\_VAL\_OUT, FLAG, IERROR) 34 INTEGER OLDTYPE, TYPE\_KEYVAL, IERROR 35 INTEGER(KIND=MPI\_ADDRESS\_KIND) EXTRA\_STATE, 36 ATTRIBUTE\_VAL\_IN, ATTRIBUTE\_VAL\_OUT 37 LOGICAL FLAG 38 39 SUBROUTINE TYPE\_DELETE\_ATTR\_FN(TYPE, TYPE\_KEYVAL, ATTRIBUTE\_VAL, 40 EXTRA\_STATE, IERROR) 41 INTEGER TYPE, TYPE\_KEYVAL, IERROR 42 INTEGER(KIND=MPI\_ADDRESS\_KIND) ATTRIBUTE\_VAL, EXTRA\_STATE 43 44 The handler-function argument to MPI\_COMM\_CREATE\_ERRHANDLER should be de-45 clared like this: 46 47 SUBROUTINE COMM\_ERRHANDLER\_FUNCTION(COMM, ERROR\_CODE)

INTEGER COMM, ERROR\_CODE

The handler-function argument to MPI\_WIN\_CREATE\_ERRHANDLER should be declared like this: SUBROUTINE WIN\_ERRHANDLER\_FUNCTION(WIN, ERROR\_CODE) INTEGER WIN, ERROR\_CODE The handler-function argument to MPI\_FILE\_CREATE\_ERRHANDLER should be declared like this: SUBROUTINE FILE\_ERRHANDLER\_FUNCTION(FILE, ERROR\_CODE) INTEGER FILE, ERROR\_CODE 12 The query, free, and cancel function arguments to MPI\_GREQUEST\_START should be 13 declared like these: 14 15 SUBROUTINE GREQUEST\_QUERY\_FUNCTION(EXTRA\_STATE, STATUS, IERROR) 16 INTEGER STATUS(MPI\_STATUS\_SIZE), IERROR INTEGER(KIND=MPI\_ADDRESS\_KIND) EXTRA\_STATE 18 19 SUBROUTINE GREQUEST\_FREE\_FUNCTION(EXTRA\_STATE, IERROR) 20 INTEGER IERROR 21 INTEGER(KIND=MPI\_ADDRESS\_KIND) EXTRA\_STATE 22 23 SUBROUTINE GREQUEST\_CANCEL\_FUNCTION(EXTRA\_STATE, COMPLETE, IERROR) 24 INTEGER IERROR INTEGER(KIND=MPI\_ADDRESS\_KIND) EXTRA\_STATE 26 LOGICAL COMPLETE 27 28 The extend and conversion function arguments to MPI\_REGISTER\_DATAREP should 29 be declared like these: 31 SUBROUTINE DATAREP\_EXTENT\_FUNCTION(DATATYPE, EXTENT, EXTRA\_STATE, IERROR) INTEGER DATATYPE, IERROR INTEGER(KIND=MPI\_ADDRESS\_KIND) EXTENT, EXTRA\_STATE 34 35 SUBROUTINE DATAREP\_CONVERSION\_FUNCTION(USERBUF, DATATYPE, COUNT, FILEBUF, 36 POSITION, EXTRA\_STATE, IERROR) 37 <TYPE> USERBUF(\*), FILEBUF(\*) INTEGER COUNT, DATATYPE, IERROR INTEGER(KIND=MPI\_OFFSET\_KIND) POSITION INTEGER(KIND=MPI\_ADDRESS\_KIND) EXTRA\_STATE 42 The following are defined C++ typedefs, also included in the file mpi.h. 43 namespace MPI { 44 typedef void User\_function(const void\* invec, void \*inoutvec, 45 int len, const Datatype& datatype); 46 47 typedef int Comm::Copy\_attr\_function(const Comm& oldcomm,

47

```
1
                   int comm_keyval, void* extra_state, void* attribute_val_in,
2
                   void* attribute_val_out, bool& flag);
3
       typedef int Comm::Delete_attr_function(Comm& comm, int
                   comm_keyval, void* attribute_val, void* extra_state);
5
6
       typedef int Win::Copy_attr_function(const Win& oldwin,
                   int win_keyval, void* extra_state, void* attribute_val_in,
                   void* attribute_val_out, bool& flag);
9
       typedef int Win::Delete_attr_function(Win& win, int
10
                   win_keyval, void* attribute_val, void* extra_state);
11
12
       typedef int Datatype::Copy_attr_function(const Datatype& oldtype,
13
                   int type_keyval, void* extra_state,
14
                   const void* attribute_val_in, void* attribute_val_out,
15
                   bool& flag);
16
       typedef int Datatype::Delete_attr_function(Datatype& type,
                   int type_keyval, void* attribute_val, void* extra_state);
19
       typedef void Comm::Errhandler_function(Comm &, int *, ...);
20
       typedef void Win::Errhandler_function(Win &, int *, ...);
21
       typedef void File::Errhandler_function(File &, int *, ...);
22
23
       typedef int Grequest::Query_function(void* extra_state, Status& status);
^{24}
       typedef int Grequest::Free_function(void* extra_state);
       typedef int Grequest::Cancel_function(void* extra_state, bool complete);
26
27
       typedef void Datarep_extent_function(const Datatype& datatype,
28
                     Aint& file_extent, void* extra_state);
29
       typedef void Datarep_conversion_function(void* userbuf,
30
                     Datatype& datatype, int count, void* filebuf,
31
                     Offset position, void* extra_state);
32
     }
33
34
     A.1.4 Deprecated prototype definitions
35
     The following are defined C typedefs for deprecated user-defined functions, also included in
36
     the file mpi.h.
37
38
     /* prototypes for user-defined functions */
39
     typedef int MPI_Copy_function(MPI_Comm oldcomm, int keyval,
40
                   void *extra_state, void *attribute_val_in,
41
                   void *attribute_val_out, int *flag);
42
     typedef int MPI_Delete_function(MPI_Comm comm, int keyval,
43
                   void *attribute_val, void *extra_state);
44
     typedef void MPI_Handler_function(MPI_Comm *, int *, ...);
45
```

The following are deprecated Fortran user-defined callback subroutine prototypes. The deprecated copy and delete function arguments to MPI\_KEYVAL\_CREATE should be declared like these:

SUBROUTINE COPY_FUNCTION(OLDCOMM, KEYVAL, EXTRA_STATE,	1
ATTRIBUTE_VAL_IN, ATTRIBUTE_VAL_OUT, FLAG, IERR)	2
INTEGER OLDCOMM, KEYVAL, EXTRA_STATE, ATTRIBUTE_VAL_IN,	3
ATTRIBUTE_VAL_OUT, IERR	4
LOGICAL FLAG	5
SUBROUTINE DELETE_FUNCTION(COMM, KEYVAL, ATTRIBUTE_VAL, EXTRA_STATE, IERR) INTEGER COMM, KEYVAL, ATTRIBUTE_VAL, EXTRA_STATE, IERR	6 7 8 9
The deprecated handler-function for error handlers should be declared like this:	10
SUBROUTINE HANDLER_FUNCTION(COMM, ERROR_CODE)	11 12
INTEGER COMM, ERROR_CODE	13
o,,	14
A.1.5 Info Keys	15
	16
access_style	17
appnum	18
arch cb_block_size	19
cb_buffer_size	20
cb_nodes	21
chunked_item	22
chunked_size	23
chunked	24
collective_buffering	25
file_perm	26
filename	27
file	28
host	29
io_node_list	30
ip_address	31
ip_port	32
nb_proc	33
no_locks	34
num_io_nodes	35
path	36
soft	37 38
striping_factor	39
striping_unit	40
wdir	41
	42
	43
A.1.6 Info Values	44
false	45
random	46
random read_mostly	47
read_nostry read_once	48
read_onee	

1	reverse_sequential
2	sequential
3	true
1	write_mostly
5	write_once
3	
7	
3	
9	
0	
1	
2	
3	
4	
5	
6	
7	
8	
9	
0	
1	
2	
3	
4	
5	
6	
7	
8	
9	
0	
1	
2	
3	
4	
5	
6	
7	
8	
9	
0	
1	
2	
3	
4	
5	
6	

# A.2 C Bindings

#### A.2.1 Point-to-Point Communication C Bindings

- int MPI\_Buffer\_attach(void\* buffer, int size)
- int MPI\_Buffer\_detach(void\* buffer\_addr, int\* size)
- int MPI\_Cancel(MPI\_Request \*request)
- int MPI\_Get\_count(MPI\_Status \*status, MPI\_Datatype datatype, int \*count)

- int MPI\_Probe(int source, int tag, MPI\_Comm comm, MPI\_Status \*status)

- int MPI\_Request\_free(MPI\_Request \*request)

```
1
     int MPI_Send_init(void* buf, int count, MPI_Datatype datatype, int dest,
2
                   int tag, MPI_Comm comm, MPI_Request *request)
3
     int MPI_Sendrecv(void *sendbuf, int sendcount, MPI_Datatype sendtype,
                   int dest, int sendtag, void *recvbuf, int recvcount,
5
                  MPI_Datatype recvtype, int source, int recvtag, MPI_Comm comm,
6
                  MPI_Status *status)
7
8
     int MPI_Sendrecv_replace(void* buf, int count, MPI_Datatype datatype,
9
                   int dest, int sendtag, int source, int recvtag, MPI_Comm comm,
10
                  MPI_Status *status)
11
     int MPI_Ssend(void* buf, int count, MPI_Datatype datatype, int dest,
12
                  int tag, MPI_Comm comm)
13
14
     int MPI_Ssend_init(void* buf, int count, MPI_Datatype datatype, int dest,
15
                   int tag, MPI_Comm comm, MPI_Request *request)
16
     int MPI_Start(MPI_Request *request)
17
18
     int MPI_Startall(int count, MPI_Request *array_of_requests)
19
     int MPI_Test(MPI_Request *request, int *flag, MPI_Status *status)
20
21
     int MPI_Test_cancelled(MPI_Status *status, int *flag)
22
     int MPI_Testall(int count, MPI_Request *array_of_requests, int *flag,
23
                  MPI_Status *array_of_statuses)
24
     int MPI_Testany(int count, MPI_Request *array_of_requests, int *index,
26
                   int *flag, MPI_Status *status)
27
     int MPI_Testsome(int incount, MPI_Request *array_of_requests,
28
                   int *outcount, int *array_of_indices,
29
                  MPI_Status *array_of_statuses)
30
31
     int MPI_Wait(MPI_Request *request, MPI_Status *status)
32
33
     int MPI_Waitall(int count, MPI_Request *array_of_requests,
34
                  MPI_Status *array_of_statuses)
35
     int MPI_Waitany(int count, MPI_Request *array_of_requests, int *index,
36
                  MPI_Status *status)
37
38
     int MPI_Waitsome(int incount, MPI_Request *array_of_requests,
39
                  int *outcount, int *array_of_indices,
40
                  MPI_Status *array_of_statuses)
41
42
     A.2.2 Datatypes C Bindings
43
44
     int MPI_Get_address(void *location, MPI_Aint *address)
45
     int MPI_Get_elements(MPI_Status *status, MPI_Datatype datatype, int *count)
46
47
```

int MPI\_Pack(void\* inbuf, int incount, MPI\_Datatype datatype, void \*outbuf, int outsize, int \*position, MPI\_Comm comm) int MPI\_Pack\_external(char \*datarep, void \*inbuf, int incount, MPI\_Datatype datatype, void \*outbuf, MPI\_Aint outsize, MPI\_Aint \*position) int MPI\_Pack\_external\_size(char \*datarep, int incount, MPI\_Datatype datatype, MPI\_Aint \*size) int MPI\_Pack\_size(int incount, MPI\_Datatype datatype, MPI\_Comm comm, int \*size) 11 12 int MPI\_Type\_commit(MPI\_Datatype \*datatype) 13 int MPI\_Type\_contiguous(int count, MPI\_Datatype oldtype, 14 MPI\_Datatype \*newtype) 15 16 int MPI\_Type\_create\_darray(int size, int rank, int ndims, 17 int array\_of\_gsizes[], int array\_of\_distribs[], int 18 array\_of\_dargs[], int array\_of\_psizes[], int order, 19 MPI\_Datatype oldtype, MPI\_Datatype \*newtype) 20 int MPI\_Type\_create\_hindexed(int count, int array\_of\_blocklengths[], 21 MPI\_Aint array\_of\_displacements[], MPI\_Datatype oldtype, 22 MPI\_Datatype \*newtype) 23 24 int MPI\_Type\_create\_hvector(int count, int blocklength, MPI\_Aint stride, MPI\_Datatype oldtype, MPI\_Datatype \*newtype) 26 int MPI\_Type\_create\_indexed\_block(int count, int blocklength, 27 int array\_of\_displacements[], MPI\_Datatype oldtype, 28 MPI\_Datatype \*newtype) 29 30 int MPI\_Type\_create\_resized(MPI\_Datatype oldtype, MPI\_Aint lb, MPI\_Aint 31 extent, MPI\_Datatype \*newtype) int MPI\_Type\_create\_struct(int count, int array\_of\_blocklengths[], 33 MPI\_Aint array\_of\_displacements[], 34 MPI\_Datatype array\_of\_types[], MPI\_Datatype \*newtype) 35 36 int MPI\_Type\_create\_subarray(int ndims, int array\_of\_sizes[], 37 int array\_of\_subsizes[], int array\_of\_starts[], int order, 38 MPI\_Datatype oldtype, MPI\_Datatype \*newtype) 39 int MPI\_Type\_dup(MPI\_Datatype type, MPI\_Datatype \*newtype) 41 int MPI\_Type\_free(MPI\_Datatype \*datatype) 42 int MPI\_Type\_get\_contents(MPI\_Datatype datatype, int max\_integers, 43 44 int max\_addresses, int max\_datatypes, int array\_of\_integers[], MPI\_Aint array\_of\_addresses[], 45 46 MPI\_Datatype array\_of\_datatypes[]) 47 int MPI\_Type\_get\_envelope(MPI\_Datatype datatype, int \*num\_integers,

```
1
                   int *num_addresses, int *num_datatypes, int *combiner)
2
     int MPI_Type_get_extent(MPI_Datatype datatype, MPI_Aint *lb,
3
                   MPI_Aint *extent)
4
5
     int MPI_Type_get_true_extent(MPI_Datatype datatype, MPI_Aint *true_lb,
6
                   MPI_Aint *true_extent)
7
     int MPI_Type_indexed(int count, int *array_of_blocklengths,
8
                   int *array_of_displacements, MPI_Datatype oldtype,
9
                   MPI_Datatype *newtype)
10
11
     int MPI_Type_size(MPI_Datatype datatype, int *size)
12
     int MPI_Type_vector(int count, int blocklength, int stride,
13
                   MPI_Datatype oldtype, MPI_Datatype *newtype)
14
15
     int MPI_Unpack(void* inbuf, int insize, int *position, void *outbuf,
16
                   int outcount, MPI_Datatype datatype, MPI_Comm comm)
17
     int MPI_Unpack_external(char *datarep, void *inbuf, MPI_Aint insize,
18
                   MPI_Aint *position, void *outbuf, int outcount,
19
                   MPI_Datatype datatype)
20
21
22
     A.2.3 Collective Communication C Bindings
23
^{24}
     int MPI_Allgather(void* sendbuf, int sendcount, MPI_Datatype sendtype,
                   void* recvbuf, int recvcount, MPI_Datatype recvtype,
25
26
                   MPI_Comm comm)
27
     int MPI_Allgatherv(void* sendbuf, int sendcount, MPI_Datatype sendtype,
28
                   void* recvbuf, int *recvcounts, int *displs,
29
                   MPI_Datatype recvtype, MPI_Comm comm)
30
31
     int MPI_Allreduce(void* sendbuf, void* recvbuf, int count,
32
                   MPI_Datatype datatype, MPI_Op op, MPI_Comm comm)
33
     int MPI_Alltoall(void* sendbuf, int sendcount, MPI_Datatype sendtype,
34
                   void* recvbuf, int recvcount, MPI_Datatype recvtype,
35
                   MPI_Comm comm)
36
37
     int MPI_Alltoallv(void* sendbuf, int *sendcounts, int *sdispls,
38
                   MPI_Datatype sendtype, void* recvbuf, int *recvcounts,
39
                   int *rdispls, MPI_Datatype recvtype, MPI_Comm comm)
40
     int MPI_Alltoallw(void *sendbuf, int sendcounts[], int sdispls[],
41
                   MPI_Datatype sendtypes[], void *recvbuf, int recvcounts[],
42
                   int rdispls[], MPI_Datatype recvtypes[], MPI_Comm comm)
43
44
     int MPI_Barrier(MPI_Comm comm)
45
     int MPI_Bcast(void* buffer, int count, MPI_Datatype datatype, int root,
46
                   MPI_Comm comm )
47
```

	*sendbuf, void *recvbuf, int count, atatype datatype, MPI_Op op, MPI_Comm comm)
void*	* sendbuf, int sendcount, MPI_Datatype sendtype, recvbuf, int recvcount, MPI_Datatype recvtype, int root, comm comm)
void*	d* sendbuf, int sendcount, MPI_Datatype sendtype, recvbuf, int *recvcounts, int *displs, atatype recvtype, int root, MPI_Comm comm)
int MPI_Op_commutat	ive(MPI_Op op, int *commute)
<pre>int MPI_Op_create()</pre>	PI_User_function *function, int commute, MPI_Op *op)
	* sendbuf, void* recvbuf, int count, atatype datatype, MPI_Op op, int root, MPI_Comm comm)
	l(void* inbuf, void* inoutbuf, int count, atatype datatype, MPI_Op op)
	ter(void* sendbuf, void* recvbuf, int *recvcounts, atatype datatype, MPI_Op op, MPI_Comm comm)
	ter_block(void* sendbuf, void* recvbuf, int recvcount, atatype datatype, MPI_Op op, MPI_Comm comm)
	sendbuf, void* recvbuf, int count, atatype datatype, MPI_Op op, MPI_Comm comm)
void*	d* sendbuf, int sendcount, MPI_Datatype sendtype, recvbuf, int recvcount, MPI_Datatype recvtype, int root, comm comm)
MPI_D	oid* sendbuf, int *sendcounts, int *displs, atatype sendtype, void* recvbuf, int recvcount, atatype recvtype, int root, MPI_Comm comm)
<pre>int MPI_op_free( MF</pre>	'I_0p *op)
A.2.4 Groups, Conte	xts, Communicators, and Caching C Bindings
	(MPI_Comm oldcomm, int comm_keyval, void *extra_state, *attribute_val_in, void *attribute_val_out, int *flag)
void	COPY_FN(MPI_Comm oldcomm, int comm_keyval,  *extra_state, void *attribute_val_in,  *attribute_val_out, int *flag)
	DELETE_FN(MPI_Comm comm, int comm_keyval, void ibute_val, void *extra_state)
int MPI_Comm_compar	re(MPI_Comm comm1, MPI_Comm comm2, int *result)
int MPI_Comm_create	(MPI_Comm comm, MPI_Group group, MPI_Comm *newcomm)

```
1
     int MPI_Comm_create_keyval(MPI_Comm_copy_attr_function *comm_copy_attr_fn,
2
                  MPI_Comm_delete_attr_function *comm_delete_attr_fn,
3
                   int *comm_keyval, void *extra_state)
4
     int MPI_Comm_delete_attr(MPI_Comm comm, int comm_keyval)
5
6
     int MPI_Comm_dup(MPI_Comm comm, MPI_Comm *newcomm)
7
     int MPI_Comm_free(MPI_Comm *comm)
8
9
     int MPI_Comm_free_keyval(int *comm_keyval)
10
     int MPI_Comm_get_attr(MPI_Comm comm, int comm_keyval, void *attribute_val,
11
                   int *flag)
12
13
     int MPI_Comm_get_name(MPI_Comm comm, char *comm_name, int *resultlen)
14
     int MPI_Comm_group(MPI_Comm comm, MPI_Group *group)
15
16
     int MPI_Comm_rank(MPI_Comm comm, int *rank)
17
     int MPI_Comm_remote_group(MPI_Comm comm, MPI_Group *group)
18
19
     int MPI_Comm_remote_size(MPI_Comm comm, int *size)
20
21
     int MPI_Comm_set_attr(MPI_Comm comm, int comm_keyval, void *attribute_val)
22
     int MPI_Comm_set_name(MPI_Comm comm, char *comm_name)
23
24
     int MPI_Comm_size(MPI_Comm comm, int *size)
25
     int MPI_Comm_split(MPI_Comm comm, int color, int key, MPI_Comm *newcomm)
26
27
     int MPI_Comm_test_inter(MPI_Comm comm, int *flag)
28
     int MPI_Group_compare(MPI_Group group1,MPI_Group group2, int *result)
29
30
     int MPI_Group_difference(MPI_Group group1, MPI_Group group2,
31
                  MPI_Group *newgroup)
32
     int MPI_Group_excl(MPI_Group group, int n, int *ranks, MPI_Group *newgroup)
33
34
     int MPI_Group_free(MPI_Group *group)
35
     int MPI_Group_incl(MPI_Group group, int n, int *ranks, MPI_Group *newgroup)
36
37
     int MPI_Group_intersection(MPI_Group group1, MPI_Group group2,
38
                  MPI_Group *newgroup)
39
     int MPI_Group_range_excl(MPI_Group group, int n, int ranges[][3],
40
                  MPI_Group *newgroup)
41
42
     int MPI_Group_range_incl(MPI_Group group, int n, int ranges[][3],
43
                  MPI_Group *newgroup)
44
     int MPI_Group_rank(MPI_Group group, int *rank)
45
46
     int MPI_Group_size(MPI_Group group, int *size)
47
```

int MPI\_Group\_translate\_ranks (MPI\_Group group1, int n, int \*ranks1, 2 MPI\_Group group2, int \*ranks2) int MPI\_Group\_union(MPI\_Group group1, MPI\_Group group2, MPI\_Group \*newgroup) int MPI\_Intercomm\_create(MPI\_Comm local\_comm, int local\_leader, MPI\_Comm peer\_comm, int remote\_leader, int tag, MPI\_Comm \*newintercomm) int MPI\_Intercomm\_merge(MPI\_Comm intercomm, int high, MPI\_Comm \*newintracomm) 11 12 int MPI\_TYPE\_DUP\_FN(MPI\_Datatype oldtype, int type\_keyval, 13 void \*extra\_state, void \*attribute\_val\_in, 14 void \*attribute\_val\_out, int \*flag) 15 int MPI\_TYPE\_NULL\_COPY\_FN(MPI\_Datatype oldtype, int type\_keyval, 16 void \*extra\_state, void \*attribute\_val\_in, 17 void \*attribute\_val\_out, int \*flag) 18 19 int MPI\_TYPE\_NULL\_DELETE\_FN(MPI\_Datatype type, int type\_keyval, void 20 \*attribute\_val, void \*extra\_state) 21 int MPI\_Type\_create\_keyval(MPI\_Type\_copy\_attr\_function \*type\_copy\_attr\_fn, 22 MPI\_Type\_delete\_attr\_function \*type\_delete\_attr\_fn, 23 int \*type\_keyval, void \*extra\_state) 24 25 int MPI\_Type\_delete\_attr(MPI\_Datatype type, int type\_keyval) 26 int MPI\_Type\_free\_keyval(int \*type\_keyval) 27 28 int MPI\_Type\_get\_attr(MPI\_Datatype type, int type\_keyval, void 29 \*attribute\_val, int \*flag) 30 int MPI\_Type\_get\_name(MPI\_Datatype type, char \*type\_name, int \*resultlen) 31 int MPI\_Type\_set\_attr(MPI\_Datatype type, int type\_keyval, void \*attribute\_val) 34 int MPI\_Type\_set\_name(MPI\_Datatype type, char \*type\_name) 35 36 int MPI\_WIN\_DUP\_FN(MPI\_Win oldwin, int win\_keyval, void \*extra\_state, 37 void \*attribute\_val\_in, void \*attribute\_val\_out, int \*flag) 38 int MPI\_WIN\_NULL\_COPY\_FN(MPI\_Win oldwin, int win\_keyval, void \*extra\_state, void \*attribute\_val\_in, void \*attribute\_val\_out, int \*flag) 40 int MPI\_WIN\_NULL\_DELETE\_FN(MPI\_Win win, int win\_keyval, void 42 \*attribute\_val, void \*extra\_state) 43 44 int MPI\_Win\_create\_keyval(MPI\_Win\_copy\_attr\_function \*win\_copy\_attr\_fn, 45 MPI\_Win\_delete\_attr\_function \*win\_delete\_attr\_fn, 46 int \*win\_keyval, void \*extra\_state) int MPI\_Win\_delete\_attr(MPI\_Win win, int win\_keyval)

```
1
     int MPI_Win_free_keyval(int *win_keyval)
2
     int MPI_Win_get_attr(MPI_Win win, int win_keyval, void *attribute_val,
3
                   int *flag)
4
5
     int MPI_Win_get_name(MPI_Win win, char *win_name, int *resultlen)
6
     int MPI_Win_set_attr(MPI_Win win, int win_keyval, void *attribute_val)
7
8
     int MPI_Win_set_name(MPI_Win win, char *win_name)
9
10
     A.2.5 Process Topologies C Bindings
11
12
     int MPI_Cart_coords(MPI_Comm comm, int rank, int maxdims, int *coords)
13
     int MPI_Cart_create(MPI_Comm comm_old, int ndims, int *dims, int *periods,
14
                   int reorder, MPI_Comm *comm_cart)
15
16
     int MPI_Cart_get(MPI_Comm comm, int maxdims, int *dims, int *periods,
17
                   int *coords)
18
19
     int MPI_Cart_map(MPI_Comm comm, int ndims, int *dims, int *periods,
20
                   int *newrank)
21
     int MPI_Cart_rank(MPI_Comm comm, int *coords, int *rank)
22
23
     int MPI_Cart_shift(MPI_Comm comm, int direction, int disp,
^{24}
                   int *rank_source, int *rank_dest)
25
     int MPI_Cart_sub(MPI_Comm comm, int *remain_dims, MPI_Comm *newcomm)
26
27
     int MPI_Cartdim_get(MPI_Comm comm, int *ndims)
28
     int MPI_Dims_create(int nnodes, int ndims, int *dims)
29
30
     int MPI_Dist_graph_create(MPI_Comm comm_old, int n, int sources[],
31
                   int degrees[], int destinations[], int weights[],
32
                   MPI_Info info, int reorder, MPI_Comm *comm_dist_graph)
33
     int MPI_Dist_graph_create_adjacent(MPI_Comm comm_old, int indegree,
34
                   int sources[], int sourceweights[], int outdegree,
35
                   int destinations[], int destweights[], MPI_Info info,
36
                   int reorder, MPI_Comm *comm_dist_graph)
37
38
     int MPI_Dist_graph_neighbors(MPI_Comm comm, int maxindegree, int sources[],
39
                   int sourceweights[], int maxoutdegree, int destinations[],
40
                   int destweights[])
41
     int MPI_Dist_graph_neighbors_count(MPI_Comm comm, int *indegree,
42
                   int *outdegree, int *weighted)
43
44
     int MPI_Graph_create(MPI_Comm comm_old, int nnodes, int *index, int *edges,
45
                   int reorder, MPI_Comm *comm_graph)
^{46}
     int MPI_Graph_get(MPI_Comm comm, int maxindex, int maxedges, int *index,
47
                   int *edges)
48
```

```
int MPI_Graph_map(MPI_Comm comm, int nnodes, int *index, int *edges,
              int *newrank)
int MPI_Graph_neighbors(MPI_Comm comm, int rank, int maxneighbors,
              int *neighbors)
int MPI_Graph_neighbors_count(MPI_Comm comm, int rank, int *nneighbors)
int MPI_Graphdims_get(MPI_Comm comm, int *nnodes, int *nedges)
int MPI_Topo_test(MPI_Comm comm, int *status)
                                                                                  11
A.2.6 MPI Environmenta Management C Bindings
                                                                                  12
                                                                                  13
double MPI_Wtick(void)
                                                                                  14
double MPI_Wtime(void)
                                                                                  15
                                                                                  16
int MPI_Abort(MPI_Comm comm, int errorcode)
int MPI_Add_error_class(int *errorclass)
                                                                                  18
                                                                                  19
int MPI_Add_error_code(int errorclass, int *errorcode)
                                                                                  20
int MPI_Add_error_string(int errorcode, char *string)
                                                                                  21
                                                                                  22
int MPI_Alloc_mem(MPI_Aint size, MPI_Info info, void *baseptr)
                                                                                  23
                                                                                  24
int MPI_Comm_call_errhandler(MPI_Comm comm, int errorcode)
int MPI_Comm_create_errhandler(MPI_Comm_errhandler_function *function,
                                                                                  26
             MPI_Errhandler *errhandler)
                                                                                  27
                                                                                  28
int MPI_Comm_get_errhandler(MPI_Comm comm, MPI_Errhandler *errhandler)
                                                                                  29
int MPI_Comm_set_errhandler(MPI_Comm comm, MPI_Errhandler errhandler)
                                                                                  30
int MPI_Errhandler_free(MPI_Errhandler *errhandler)
int MPI_Error_class(int errorcode, int *errorclass)
                                                                                  33
                                                                                  34
int MPI_Error_string(int errorcode, char *string, int *resultlen)
                                                                                  35
int MPI_File_call_errhandler(MPI_File fh, int errorcode)
                                                                                  36
                                                                                  37
int MPI_File_create_errhandler(MPI_File_errhandler_function *function,
             MPI_Errhandler *errhandler)
int MPI_File_get_errhandler(MPI_File file, MPI_Errhandler *errhandler)
                                                                                  41
int MPI_File_set_errhandler(MPI_File file, MPI_Errhandler errhandler)
                                                                                  42
int MPI_Finalize(void)
                                                                                  43
                                                                                  44
int MPI_Finalized(int *flag)
                                                                                  45
int MPI_Free_mem(void *base)
                                                                                  46
int MPI_Get_processor_name(char *name, int *resultlen)
```

```
1
     int MPI_Get_version(int *version, int *subversion)
2
     int MPI_Init(int *argc, char ***argv)
3
4
     int MPI_Initialized(int *flag)
5
     int MPI_Win_call_errhandler(MPI_Win win, int errorcode)
6
7
     int MPI_Win_create_errhandler(MPI_Win_errhandler_function *function,
8
                   MPI_Errhandler *errhandler)
9
     int MPI_Win_get_errhandler(MPI_Win win, MPI_Errhandler *errhandler)
10
11
     int MPI_Win_set_errhandler(MPI_Win win, MPI_Errhandler errhandler)
12
13
     A.2.7 The Info Object C Bindings
14
15
     int MPI_Info_create(MPI_Info *info)
16
17
     int MPI_Info_delete(MPI_Info info, char *key)
18
     int MPI_Info_dup(MPI_Info info, MPI_Info *newinfo)
19
20
     int MPI_Info_free(MPI_Info *info)
21
     int MPI_Info_get(MPI_Info info, char *key, int valuelen, char *value,
22
                   int *flag)
23
^{24}
     int MPI_Info_get_nkeys(MPI_Info info, int *nkeys)
25
     int MPI_Info_get_nthkey(MPI_Info info, int n, char *key)
26
27
     int MPI_Info_get_valuelen(MPI_Info info, char *key, int *valuelen,
28
                   int *flag)
29
     int MPI_Info_set(MPI_Info info, char *key, char *value)
30
31
32
     A.2.8 Process Creation and Management C Bindings
33
34
     int MPI_Close_port(char *port_name)
35
     int MPI_Comm_accept(char *port_name, MPI_Info info, int root,
36
                   MPI_Comm comm, MPI_Comm *newcomm)
37
38
     int MPI_Comm_connect(char *port_name, MPI_Info info, int root,
                   MPI_Comm comm, MPI_Comm *newcomm)
39
40
     int MPI_Comm_disconnect(MPI_Comm *comm)
41
42
     int MPI_Comm_get_parent(MPI_Comm *parent)
43
     int MPI_Comm_join(int fd, MPI_Comm *intercomm)
44
45
     int MPI_Comm_spawn(char *command, char *argv[], int maxprocs, MPI_Info
46
                   info, int root, MPI_Comm comm, MPI_Comm *intercomm,
47
                   int array_of_errcodes[])
```

```
int MPI_Comm_spawn_multiple(int count, char *array_of_commands[],
                                                                                  2
             char **array_of_argv[], int array_of_maxprocs[],
             MPI_Info array_of_info[], int root, MPI_Comm comm,
             MPI_Comm *intercomm, int array_of_errcodes[])
int MPI_Lookup_name(char *service_name, MPI_Info info, char *port_name)
int MPI_Open_port(MPI_Info info, char *port_name)
int MPI_Publish_name(char *service_name, MPI_Info info, char *port_name)
                                                                                  10
int MPI_Unpublish_name(char *service_name, MPI_Info info, char *port_name)
                                                                                  11
                                                                                  12
A.2.9 One-Sided Communications C Bindings
                                                                                  13
                                                                                  14
int MPI_Accumulate(void *origin_addr, int origin_count,
                                                                                  15
             MPI_Datatype origin_datatype, int target_rank,
                                                                                  16
             MPI_Aint target_disp, int target_count,
             MPI_Datatype target_datatype, MPI_Op op, MPI_Win win)
                                                                                  18
int MPI_Get(void *origin_addr, int origin_count, MPI_Datatype
                                                                                  19
             origin_datatype, int target_rank, MPI_Aint target_disp, int
                                                                                  20
             target_count, MPI_Datatype target_datatype, MPI_Win win)
                                                                                  21
                                                                                  22
int MPI_Put(void *origin_addr, int origin_count, MPI_Datatype
                                                                                  23
             origin_datatype, int target_rank, MPI_Aint target_disp, int
                                                                                  24
             target_count, MPI_Datatype target_datatype, MPI_Win win)
                                                                                  26
int MPI_Win_complete(MPI_Win win)
                                                                                  27
int MPI_Win_create(void *base, MPI_Aint size, int disp_unit, MPI_Info info,
                                                                                  28
             MPI_Comm comm, MPI_Win *win)
                                                                                  29
                                                                                  30
int MPI_Win_fence(int assert, MPI_Win win)
                                                                                  31
int MPI_Win_free(MPI_Win *win)
int MPI_Win_get_group(MPI_Win win, MPI_Group *group)
                                                                                  34
int MPI_Win_lock(int lock_type, int rank, int assert, MPI_Win win)
                                                                                  35
                                                                                  36
int MPI_Win_post(MPI_Group group, int assert, MPI_Win win)
                                                                                  37
int MPI_Win_start(MPI_Group group, int assert, MPI_Win win)
                                                                                  38
                                                                                  39
int MPI_Win_test(MPI_Win win, int *flag)
int MPI_Win_unlock(int rank, MPI_Win win)
                                                                                  42
int MPI_Win_wait(MPI_Win win)
                                                                                  43
                                                                                  44
A.2.10 External Interfaces C Bindings
                                                                                  45
                                                                                  46
int MPI_Grequest_complete(MPI_Request request)
```

```
1
     int MPI_Grequest_start(MPI_Grequest_query_function *query_fn,
2
                   MPI_Grequest_free_function *free_fn,
3
                   MPI_Grequest_cancel_function *cancel_fn, void *extra_state,
4
                   MPI_Request *request)
5
     int MPI_Init_thread(int *argc, char *((*argv)[]), int required,
6
                   int *provided)
7
8
     int MPI_Is_thread_main(int *flag)
9
     int MPI_Query_thread(int *provided)
10
11
     int MPI_Status_set_cancelled(MPI_Status *status, int flag)
12
     int MPI_Status_set_elements(MPI_Status *status, MPI_Datatype datatype,
13
                   int count)
14
15
16
     A.2.11 I/O C Bindings
17
     int MPI_File_close(MPI_File *fh)
18
19
     int MPI_File_delete(char *filename, MPI_Info info)
20
21
     int MPI_File_get_amode(MPI_File fh, int *amode)
22
     int MPI_File_get_atomicity(MPI_File fh, int *flag)
23
^{24}
     int MPI_File_get_byte_offset(MPI_File fh, MPI_Offset offset,
25
                   MPI_Offset *disp)
26
     int MPI_File_get_group(MPI_File fh, MPI_Group *group)
27
28
     int MPI_File_get_info(MPI_File fh, MPI_Info *info_used)
29
     int MPI_File_get_position(MPI_File fh, MPI_Offset *offset)
30
31
     int MPI_File_get_position_shared(MPI_File fh, MPI_Offset *offset)
32
     int MPI_File_get_size(MPI_File fh, MPI_Offset *size)
33
34
     int MPI_File_get_type_extent(MPI_File fh, MPI_Datatype datatype,
35
                   MPI_Aint *extent)
36
     int MPI_File_get_view(MPI_File fh, MPI_Offset *disp, MPI_Datatype *etype,
37
                   MPI_Datatype *filetype, char *datarep)
38
39
     int MPI_File_iread(MPI_File fh, void *buf, int count,
40
                   MPI_Datatype datatype, MPI_Request *request)
41
     int MPI_File_iread_at(MPI_File fh, MPI_Offset offset, void *buf, int count,
42
                   MPI_Datatype datatype, MPI_Request *request)
43
44
     int MPI_File_iread_shared(MPI_File fh, void *buf, int count,
45
                   MPI_Datatype datatype, MPI_Request *request)
^{46}
47
     int MPI_File_iwrite(MPI_File fh, void *buf, int count,
                   MPI_Datatype datatype, MPI_Request *request)
48
```

int MPI\_File\_iwrite\_at(MPI\_File fh, MPI\_Offset offset, void \*buf, int count, MPI\_Datatype datatype, MPI\_Request \*request) int MPI\_File\_iwrite\_shared(MPI\_File fh, void \*buf, int count, MPI\_Datatype datatype, MPI\_Request \*request) int MPI\_File\_open(MPI\_Comm comm, char \*filename, int amode, MPI\_Info info, MPI\_File \*fh) int MPI\_File\_preallocate(MPI\_File fh, MPI\_Offset size) int MPI\_File\_read(MPI\_File fh, void \*buf, int count, MPI\_Datatype datatype, 11 MPI\_Status \*status) 12 int MPI\_File\_read\_all(MPI\_File fh, void \*buf, int count, 13 MPI\_Datatype datatype, MPI\_Status \*status) 14 15int MPI\_File\_read\_all\_begin(MPI\_File fh, void \*buf, int count, 16 MPI\_Datatype datatype) int MPI\_File\_read\_all\_end(MPI\_File fh, void \*buf, MPI\_Status \*status) 18 19 int MPI\_File\_read\_at(MPI\_File fh, MPI\_Offset offset, void \*buf, int count, 20 MPI\_Datatype datatype, MPI\_Status \*status) 21 int MPI\_File\_read\_at\_all(MPI\_File fh, MPI\_Offset offset, void \*buf, 22 int count, MPI\_Datatype datatype, MPI\_Status \*status) 23 int MPI\_File\_read\_at\_all\_begin(MPI\_File fh, MPI\_Offset offset, void \*buf, int count, MPI\_Datatype datatype) 26 int MPI\_File\_read\_at\_all\_end(MPI\_File fh, void \*buf, MPI\_Status \*status) 27 28 int MPI\_File\_read\_ordered(MPI\_File fh, void \*buf, int count, 29 MPI\_Datatype datatype, MPI\_Status \*status) 30 int MPI\_File\_read\_ordered\_begin(MPI\_File fh, void \*buf, int count, MPI\_Datatype datatype) 33 int MPI\_File\_read\_ordered\_end(MPI\_File fh, void \*buf, MPI\_Status \*status) 34 int MPI\_File\_read\_shared(MPI\_File fh, void \*buf, int count, 35 MPI\_Datatype datatype, MPI\_Status \*status) 36 37 int MPI\_File\_seek(MPI\_File fh, MPI\_Offset offset, int whence) 38 int MPI\_File\_seek\_shared(MPI\_File fh, MPI\_Offset offset, int whence) int MPI\_File\_set\_atomicity(MPI\_File fh, int flag) 41 42 int MPI\_File\_set\_info(MPI\_File fh, MPI\_Info info) 43 int MPI\_File\_set\_size(MPI\_File fh, MPI\_Offset size) 44 45 int MPI\_File\_set\_view(MPI\_File fh, MPI\_Offset disp, MPI\_Datatype etype, 46 MPI\_Datatype filetype, char \*datarep, MPI\_Info info) int MPI\_File\_sync(MPI\_File fh)

```
1
     int MPI_File_write(MPI_File fh, void *buf, int count,
2
                  MPI_Datatype datatype, MPI_Status *status)
3
     int MPI_File_write_all(MPI_File fh, void *buf, int count,
                  MPI_Datatype datatype, MPI_Status *status)
5
6
     int MPI_File_write_all_begin(MPI_File fh, void *buf, int count,
7
                  MPI_Datatype datatype)
8
     int MPI_File_write_all_end(MPI_File fh, void *buf, MPI_Status *status)
9
10
     int MPI_File_write_at(MPI_File fh, MPI_Offset offset, void *buf, int count,
11
                  MPI_Datatype datatype, MPI_Status *status)
12
     int MPI_File_write_at_all(MPI_File fh, MPI_Offset offset, void *buf,
13
                   int count, MPI_Datatype datatype, MPI_Status *status)
14
15
     int MPI_File_write_at_all_begin(MPI_File fh, MPI_Offset offset, void *buf,
16
                   int count, MPI_Datatype datatype)
17
     int MPI_File_write_at_all_end(MPI_File fh, void *buf, MPI_Status *status)
18
19
     int MPI_File_write_ordered(MPI_File fh, void *buf, int count,
20
                  MPI_Datatype datatype, MPI_Status *status)
21
     int MPI_File_write_ordered_begin(MPI_File fh, void *buf, int count,
22
                  MPI_Datatype datatype)
23
^{24}
     int MPI_File_write_ordered_end(MPI_File fh, void *buf, MPI_Status *status)
25
26
     int MPI_File_write_shared(MPI_File fh, void *buf, int count,
                  MPI_Datatype datatype, MPI_Status *status)
27
28
     int MPI_Register_datarep(char *datarep,
29
                  MPI_Datarep_conversion_function *read_conversion_fn,
30
                  MPI_Datarep_conversion_function *write_conversion_fn,
31
                  MPI_Datarep_extent_function *dtype_file_extent_fn,
                  void *extra_state)
33
34
35
     A.2.12 Language Bindings C Bindings
36
     int MPI_Type_create_f90_complex(int p, int r, MPI_Datatype *newtype)
37
38
     int MPI_Type_create_f90_integer(int r, MPI_Datatype *newtype)
39
     int MPI_Type_create_f90_real(int p, int r, MPI_Datatype *newtype)
40
41
     int MPI_Type_match_size(int typeclass, int size, MPI_Datatype *type)
42
     MPI_Fint MPI_Comm_c2f(MPI_Comm comm)
43
44
     MPI_Comm MPI_Comm_f2c(MPI_Fint comm)
45
     MPI_Fint MPI_Errhandler_c2f(MPI_Errhandler errhandler)
^{46}
47
     MPI_Errhandler MPI_Errhandler_f2c(MPI_Fint errhandler)
48
```

```
MPI_Fint MPI_File_c2f(MPI_File file)
                                                                                  2
MPI_File MPI_File_f2c(MPI_Fint file)
MPI_Fint MPI_Group_c2f(MPI_Group group)
MPI_Group_f2c(MPI_Fint group)
MPI_Fint MPI_Info_c2f(MPI_Info info)
MPI_Info MPI_Info_f2c(MPI_Fint info)
MPI_Fint MPI_Op_c2f(MPI_Op op)
                                                                                  11
MPI_Op MPI_Op_f2c(MPI_Fint op)
                                                                                  12
                                                                                  13
MPI_Fint MPI_Request_c2f(MPI_Request request)
                                                                                  14
MPI_Request MPI_Request_f2c(MPI_Fint request)
                                                                                  15
                                                                                  16
int MPI_Status_c2f(MPI_Status *c_status, MPI_Fint *f_status)
int MPI_Status_f2c(MPI_Fint *f_status, MPI_Status *c_status)
                                                                                  18
                                                                                  19
MPI_Fint MPI_Type_c2f(MPI_Datatype datatype)
                                                                                  20
MPI_Datatype MPI_Type_f2c(MPI_Fint datatype)
                                                                                  21
                                                                                  22
MPI_Fint MPI_Win_c2f(MPI_Win win)
                                                                                  23
                                                                                  24
MPI_Win MPI_Win_f2c(MPI_Fint win)
                                                                                  26
A.2.13 Profiling Interface C Bindings
                                                                                  27
                                                                                  28
int MPI_Pcontrol(const int level, ...)
                                                                                  29
                                                                                  30
A.2.14 Deprecated C Bindings
int MPI_Address(void* location, MPI_Aint *address)
int MPI_Attr_delete(MPI_Comm comm, int keyval)
                                                                                  34
                                                                                  35
int MPI_Attr_get(MPI_Comm comm, int keyval, void *attribute_val, int *flag)
                                                                                  36
int MPI_Attr_put(MPI_Comm comm, int keyval, void* attribute_val)
                                                                                  37
                                                                                  38
int MPI_DUP_FN(MPI_Comm oldcomm, int keyval, void *extra_state,
             void *attribute_val_in, void *attribute_val_out, int *flag)
int MPI_Errhandler_create(MPI_Handler_function *function,
                                                                                  42
             MPI_Errhandler *errhandler)
                                                                                  43
int MPI_Errhandler_get(MPI_Comm comm, MPI_Errhandler *errhandler)
                                                                                  44
                                                                                  45
int MPI_Errhandler_set(MPI_Comm comm, MPI_Errhandler errhandler)
                                                                                  46
int MPI_Keyval_create(MPI_Copy_function *copy_fn, MPI_Delete_function
              *delete_fn, int *keyval, void* extra_state)
```

```
1
     int MPI_Keyval_free(int *keyval)
2
     int MPI_NULL_COPY_FN(MPI_Comm oldcomm, int keyval, void *extra_state,
3
                   void *attribute_val_in, void *attribute_val_out, int *flag)
4
5
     int MPI_NULL_DELETE_FN(MPI_Comm comm, int keyval, void *attribute_val,
6
                   void *extra_state)
7
     int MPI_Type_extent(MPI_Datatype datatype, MPI_Aint *extent)
8
9
     int MPI_Type_hindexed(int count, int *array_of_blocklengths,
10
                   MPI_Aint *array_of_displacements, MPI_Datatype oldtype,
11
                   MPI_Datatype *newtype)
12
     int MPI_Type_hvector(int count, int blocklength, MPI_Aint stride,
13
                   MPI_Datatype oldtype, MPI_Datatype *newtype)
14
15
     int MPI_Type_lb(MPI_Datatype datatype, MPI_Aint* displacement)
16
     int MPI_Type_struct(int count, int *array_of_blocklengths,
17
                   MPI_Aint *array_of_displacements,
18
                   MPI_Datatype *array_of_types, MPI_Datatype *newtype)
19
20
     int MPI_Type_ub(MPI_Datatype datatype, MPI_Aint* displacement)
21
22
23
^{24}
26
27
28
29
30
31
33
```

# A.3 Fortran Bindings

- A.3.1 Point-to-Point Communication Fortran Bindings
- MPI\_BSEND\_INIT(BUF, COUNT, DATATYPE, DEST, TAG, COMM, REQUEST, IERROR)
  <type> BUF(\*)
  INTEGER REQUEST, COUNT, DATATYPE, DEST, TAG, COMM, REQUEST, IERROR

- MPI\_CANCEL(REQUEST, IERROR)
  INTEGER REQUEST, IERROR
- MPI\_GET\_COUNT(STATUS, DATATYPE, COUNT, IERROR)
   INTEGER STATUS(MPI\_STATUS\_SIZE), DATATYPE, COUNT, IERROR
- MPI\_IPROBE(SOURCE, TAG, COMM, FLAG, STATUS, IERROR)
   LOGICAL FLAG
   INTEGER SOURCE, TAG, COMM, STATUS(MPI\_STATUS\_SIZE), IERROR
- MPI\_IRECV(BUF, COUNT, DATATYPE, SOURCE, TAG, COMM, REQUEST, IERROR)
  <type> BUF(\*)
  INTEGER COUNT, DATATYPE, SOURCE, TAG, COMM, REQUEST, IERROR
- MPI\_IRSEND(BUF, COUNT, DATATYPE, DEST, TAG, COMM, REQUEST, IERROR)
  <type> BUF(\*)
  INTEGER COUNT, DATATYPE, DEST, TAG, COMM, REQUEST, IERROR
- MPI\_ISEND(BUF, COUNT, DATATYPE, DEST, TAG, COMM, REQUEST, IERROR)
  <type> BUF(\*)
  INTEGER COUNT, DATATYPE, DEST, TAG, COMM, REQUEST, IERROR
- MPI\_PROBE(SOURCE, TAG, COMM, STATUS, IERROR)
  INTEGER SOURCE, TAG, COMM, STATUS(MPI\_STATUS\_SIZE), IERROR
- MPI\_RECV(BUF, COUNT, DATATYPE, SOURCE, TAG, COMM, STATUS, IERROR)

```
1
         <type> BUF(*)
2
         INTEGER COUNT, DATATYPE, SOURCE, TAG, COMM, STATUS(MPI_STATUS_SIZE),
     MPI_RECV_INIT(BUF, COUNT, DATATYPE, SOURCE, TAG, COMM, REQUEST, IERROR)
5
         <type> BUF(*)
6
         INTEGER COUNT, DATATYPE, SOURCE, TAG, COMM, REQUEST, IERROR
7
8
     MPI_REQUEST_FREE(REQUEST, IERROR)
9
         INTEGER REQUEST, IERROR
10
     MPI_REQUEST_GET_STATUS( REQUEST, FLAG, STATUS, IERROR)
11
         INTEGER REQUEST, STATUS(MPI_STATUS_SIZE), IERROR
12
         LOGICAL FLAG
13
14
     MPI_RSEND(BUF, COUNT, DATATYPE, DEST, TAG, COMM, IERROR)
15
         <type> BUF(*)
16
         INTEGER COUNT, DATATYPE, DEST, TAG, COMM, IERROR
17
     MPI_RSEND_INIT(BUF, COUNT, DATATYPE, DEST, TAG, COMM, REQUEST, IERROR)
18
         <type> BUF(*)
19
         INTEGER COUNT, DATATYPE, DEST, TAG, COMM, REQUEST, IERROR
20
21
     MPI_SEND(BUF, COUNT, DATATYPE, DEST, TAG, COMM, IERROR)
22
         <type> BUF(*)
23
         INTEGER COUNT, DATATYPE, DEST, TAG, COMM, IERROR
^{24}
     MPI_SENDRECV(SENDBUF, SENDCOUNT, SENDTYPE, DEST, SENDTAG, RECVBUF,
25
                   RECVCOUNT, RECVTYPE, SOURCE, RECVTAG, COMM, STATUS, IERROR)
26
         <type> SENDBUF(*), RECVBUF(*)
27
         INTEGER SENDCOUNT, SENDTYPE, DEST, SENDTAG, RECVCOUNT, RECVTYPE,
28
         SOURCE, RECVTAG, COMM, STATUS(MPI_STATUS_SIZE), IERROR
29
30
     MPI_SENDRECV_REPLACE(BUF, COUNT, DATATYPE, DEST, SENDTAG, SOURCE, RECVTAG,
31
                   COMM, STATUS, IERROR)
32
         <type> BUF(*)
33
         INTEGER COUNT, DATATYPE, DEST, SENDTAG, SOURCE, RECVTAG, COMM,
34
         STATUS(MPI_STATUS_SIZE), IERROR
35
     MPI_SEND_INIT(BUF, COUNT, DATATYPE, DEST, TAG, COMM, REQUEST, IERROR)
36
         <type> BUF(*)
37
         INTEGER REQUEST, COUNT, DATATYPE, DEST, TAG, COMM, REQUEST, IERROR
38
39
     MPI_SSEND(BUF, COUNT, DATATYPE, DEST, TAG, COMM, IERROR)
40
         <type> BUF(*)
41
         INTEGER COUNT, DATATYPE, DEST, TAG, COMM, IERROR
42
     MPI_SSEND_INIT(BUF, COUNT, DATATYPE, DEST, TAG, COMM, REQUEST, IERROR)
43
         <type> BUF(*)
44
         INTEGER COUNT, DATATYPE, DEST, TAG, COMM, REQUEST, IERROR
45
46
     MPI_START(REQUEST, IERROR)
47
         INTEGER REQUEST, IERROR
```

MPI_STARTALL(COUNT, ARRAY_OF_REQUESTS, IERROR) INTEGER COUNT, ARRAY_OF_REQUESTS(*), IERROR
MPI_TEST(REQUEST, FLAG, STATUS, IERROR)  LOGICAL FLAG  INTEGER REQUEST, STATUS(MPI_STATUS_SIZE), IERROR
MPI_TESTALL(COUNT, ARRAY_OF_REQUESTS, FLAG, ARRAY_OF_STATUSES, IERROR)  LOGICAL FLAG  INTEGER COUNT, ARRAY_OF_REQUESTS(*),  ARRAY_OF_STATUSES(MPI_STATUS_SIZE,*), IERROR
MPI_TESTANY(COUNT, ARRAY_OF_REQUESTS, INDEX, FLAG, STATUS, IERROR)  LOGICAL FLAG INTEGER COUNT, ARRAY_OF_REQUESTS(*), INDEX, STATUS(MPI_STATUS_SIZE), IERROR
MPI_TESTSOME(INCOUNT, ARRAY_OF_REQUESTS, OUTCOUNT, ARRAY_OF_INDICES,  ARRAY_OF_STATUSES, IERROR)  INTEGER INCOUNT, ARRAY_OF_REQUESTS(*), OUTCOUNT, ARRAY_OF_INDICES(*),  ARRAY_OF_STATUSES(MPI_STATUS_SIZE,*), IERROR
MPI_TEST_CANCELLED(STATUS, FLAG, IERROR)  LOGICAL FLAG  INTEGER STATUS(MPI_STATUS_SIZE), IERROR  2 2 2 2 3 3 3 4 4 5 5 6 7 7 8 7 8 7 8 8 7 8 8 7 8 8 8 8 8 8 8
MPI_WAIT(REQUEST, STATUS, IERROR)  INTEGER REQUEST, STATUS(MPI_STATUS_SIZE), IERROR  2
MPI_WAITALL(COUNT, ARRAY_OF_REQUESTS, ARRAY_OF_STATUSES, IERROR)  INTEGER COUNT, ARRAY_OF_REQUESTS(*)  INTEGER ARRAY_OF_STATUSES(MPI_STATUS_SIZE,*), IERROR
MPI_WAITANY(COUNT, ARRAY_OF_REQUESTS, INDEX, STATUS, IERROR) INTEGER COUNT, ARRAY_OF_REQUESTS(*), INDEX, STATUS(MPI_STATUS_SIZE), IERROR
MPI_WAITSOME(INCOUNT, ARRAY_OF_REQUESTS, OUTCOUNT, ARRAY_OF_INDICES,  ARRAY_OF_STATUSES, IERROR)  INTEGER INCOUNT, ARRAY_OF_REQUESTS(*), OUTCOUNT, ARRAY_OF_INDICES(*),  ARRAY_OF_STATUSES(MPI_STATUS_SIZE,*), IERROR  3
A.3.2 Datatypes Fortran Bindings
MPI_GET_ADDRESS(LOCATION, ADDRESS, IERROR) <type> LOCATION(*)  INTEGER IERROR  INTEGER(KIND=MPI_ADDRESS_KIND) ADDRESS  4</type>
MPI_GET_ELEMENTS(STATUS, DATATYPE, COUNT, IERROR) INTEGER STATUS(MPI_STATUS_SIZE), DATATYPE, COUNT, IERROR  4
MPI_PACK(INBUF, INCOUNT, DATATYPE, OUTBUF, OUTSIZE, POSITION, COMM, IERROR)

```
1
         <type> INBUF(*), OUTBUF(*)
2
         INTEGER INCOUNT, DATATYPE, OUTSIZE, POSITION, COMM, IERROR
     MPI_PACK_EXTERNAL(DATAREP, INBUF, INCOUNT, DATATYPE, OUTBUF, OUTSIZE,
                  POSITION, IERROR)
5
         INTEGER INCOUNT, DATATYPE, IERROR
6
         INTEGER(KIND=MPI_ADDRESS_KIND) OUTSIZE, POSITION
         CHARACTER*(*) DATAREP
         <type> INBUF(*), OUTBUF(*)
9
10
     MPI_PACK_EXTERNAL_SIZE(DATAREP, INCOUNT, DATATYPE, SIZE, IERROR)
11
         INTEGER INCOUNT, DATATYPE, IERROR
12
         INTEGER(KIND=MPI_ADDRESS_KIND) SIZE
13
         CHARACTER*(*) DATAREP
14
    MPI_PACK_SIZE(INCOUNT, DATATYPE, COMM, SIZE, IERROR)
15
         INTEGER INCOUNT, DATATYPE, COMM, SIZE, IERROR
16
17
     MPI_TYPE_COMMIT(DATATYPE, IERROR)
18
         INTEGER DATATYPE, IERROR
19
    MPI_TYPE_CONTIGUOUS(COUNT, OLDTYPE, NEWTYPE, IERROR)
20
         INTEGER COUNT, OLDTYPE, NEWTYPE, IERROR
21
22
    MPI_TYPE_CREATE_DARRAY(SIZE, RANK, NDIMS, ARRAY_OF_GSIZES,
23
                  ARRAY_OF_DISTRIBS, ARRAY_OF_DARGS, ARRAY_OF_PSIZES, ORDER,
^{24}
                  OLDTYPE, NEWTYPE, IERROR)
         INTEGER SIZE, RANK, NDIMS, ARRAY_OF_GSIZES(*), ARRAY_OF_DISTRIBS(*),
26
         ARRAY_OF_DARGS(*), ARRAY_OF_PSIZES(*), ORDER, OLDTYPE, NEWTYPE, IERROR
27
     MPI_TYPE_CREATE_HINDEXED(COUNT, ARRAY_OF_BLOCKLENGTHS,
28
                   ARRAY_OF_DISPLACEMENTS, OLDTYPE, NEWTYPE, IERROR)
29
         INTEGER COUNT, ARRAY_OF_BLOCKLENGTHS(*), OLDTYPE, NEWTYPE, IERROR
30
         INTEGER(KIND=MPI_ADDRESS_KIND) ARRAY_OF_DISPLACEMENTS(*)
31
     MPI_TYPE_CREATE_HVECTOR(COUNT, BLOCKLENGTH, STRIDE, OLDTYPE, NEWTYPE,
33
                   IERROR)
34
         INTEGER COUNT, BLOCKLENGTH, OLDTYPE, NEWTYPE, IERROR
35
         INTEGER(KIND=MPI_ADDRESS_KIND) STRIDE
36
     MPI_TYPE_CREATE_INDEXED_BLOCK(COUNT, BLOCKLENGTH, ARRAY_OF_DISPLACEMENTS,
37
                  OLDTYPE, NEWTYPE, IERROR)
         INTEGER COUNT, BLOCKLENGTH, ARRAY_OF_DISPLACEMENTS(*), OLDTYPE,
         NEWTYPE, IERROR
41
     MPI_TYPE_CREATE_RESIZED(OLDTYPE, LB, EXTENT, NEWTYPE, IERROR)
         INTEGER OLDTYPE, NEWTYPE, IERROR
43
         INTEGER(KIND=MPI_ADDRESS_KIND) LB, EXTENT
44
    MPI_TYPE_CREATE_STRUCT(COUNT, ARRAY_OF_BLOCKLENGTHS,
45
                  ARRAY_OF_DISPLACEMENTS, ARRAY_OF_TYPES, NEWTYPE, IERROR)
46
         INTEGER COUNT, ARRAY_OF_BLOCKLENGTHS(*), ARRAY_OF_TYPES(*), NEWTYPE,
47
         IERROR
```

INTEGER(KIND=MPI\_ADDRESS\_KIND) ARRAY\_OF\_DISPLACEMENTS(\*) MPI\_TYPE\_CREATE\_SUBARRAY(NDIMS, ARRAY\_OF\_SIZES, ARRAY\_OF\_SUBSIZES, ARRAY\_OF\_STARTS, ORDER, OLDTYPE, NEWTYPE, IERROR) INTEGER NDIMS, ARRAY\_OF\_SIZES(\*), ARRAY\_OF\_SUBSIZES(\*), ARRAY\_OF\_STARTS(\*), ORDER, OLDTYPE, NEWTYPE, IERROR MPI\_TYPE\_DUP(TYPE, NEWTYPE, IERROR) INTEGER TYPE, NEWTYPE, IERROR MPI\_TYPE\_FREE(DATATYPE, IERROR) INTEGER DATATYPE, IERROR 12 MPI\_TYPE\_GET\_CONTENTS(DATATYPE, MAX\_INTEGERS, MAX\_ADDRESSES, MAX\_DATATYPES, 13 ARRAY\_OF\_INTEGERS, ARRAY\_OF\_ADDRESSES, ARRAY\_OF\_DATATYPES, IERROR) 15 INTEGER DATATYPE, MAX\_INTEGERS, MAX\_ADDRESSES, MAX\_DATATYPES, ARRAY\_OF\_INTEGERS(\*), ARRAY\_OF\_DATATYPES(\*), IERROR INTEGER(KIND=MPI\_ADDRESS\_KIND) ARRAY\_OF\_ADDRESSES(\*) MPI\_TYPE\_GET\_ENVELOPE(DATATYPE, NUM\_INTEGERS, NUM\_ADDRESSES, NUM\_DATATYPES, 19 COMBINER, IERROR) INTEGER DATATYPE, NUM\_INTEGERS, NUM\_ADDRESSES, NUM\_DATATYPES, COMBINER, IERROR 23 MPI\_TYPE\_GET\_EXTENT(DATATYPE, LB, EXTENT, IERROR) 24 INTEGER DATATYPE, IERROR INTEGER(KIND = MPI\_ADDRESS\_KIND) LB, EXTENT 26 MPI\_TYPE\_GET\_TRUE\_EXTENT(DATATYPE, TRUE\_LB, TRUE\_EXTENT, IERROR) 27 INTEGER DATATYPE, IERROR 28 INTEGER(KIND = MPI\_ADDRESS\_KIND) TRUE\_LB, TRUE\_EXTENT 29 MPI\_TYPE\_INDEXED(COUNT, ARRAY\_OF\_BLOCKLENGTHS, ARRAY\_OF\_DISPLACEMENTS, OLDTYPE, NEWTYPE, IERROR) INTEGER COUNT, ARRAY\_OF\_BLOCKLENGTHS(\*), ARRAY\_OF\_DISPLACEMENTS(\*), OLDTYPE, NEWTYPE, IERROR 34 MPI\_TYPE\_SIZE(DATATYPE, SIZE, IERROR) 35 INTEGER DATATYPE, SIZE, IERROR 36 MPI\_TYPE\_VECTOR(COUNT, BLOCKLENGTH, STRIDE, OLDTYPE, NEWTYPE, IERROR) INTEGER COUNT, BLOCKLENGTH, STRIDE, OLDTYPE, NEWTYPE, IERROR MPI\_UNPACK(INBUF, INSIZE, POSITION, OUTBUF, OUTCOUNT, DATATYPE, COMM, IERROR) <type> INBUF(\*), OUTBUF(\*) 42 INTEGER INSIZE, POSITION, OUTCOUNT, DATATYPE, COMM, IERROR 43 44 MPI\_UNPACK\_EXTERNAL(DATAREP, INBUF, INSIZE, POSITION, OUTBUF, OUTCOUNT, 45 DATATYPE, IERROR) INTEGER OUTCOUNT, DATATYPE, IERROR INTEGER(KIND=MPI\_ADDRESS\_KIND) INSIZE, POSITION

```
1
         CHARACTER*(*) DATAREP
2
         <type> INBUF(*), OUTBUF(*)
     A.3.3 Collective Communication Fortran Bindings
6
    MPI_ALLGATHER(SENDBUF, SENDCOUNT, SENDTYPE, RECVBUF, RECVCOUNT, RECVTYPE,
                  COMM, IERROR)
         <type> SENDBUF(*), RECVBUF(*)
9
         INTEGER SENDCOUNT, SENDTYPE, RECVCOUNT, RECVTYPE, COMM, IERROR
10
    MPI_ALLGATHERV(SENDBUF, SENDCOUNT, SENDTYPE, RECVBUF, RECVCOUNTS, DISPLS,
11
                  RECVTYPE, COMM, IERROR)
12
         <type> SENDBUF(*), RECVBUF(*)
13
         INTEGER SENDCOUNT, SENDTYPE, RECVCOUNTS(*), DISPLS(*), RECVTYPE, COMM,
14
         IERROR
15
16
    MPI_ALLREDUCE(SENDBUF, RECVBUF, COUNT, DATATYPE, OP, COMM, IERROR)
17
         <type> SENDBUF(*), RECVBUF(*)
18
         INTEGER COUNT, DATATYPE, OP, COMM, IERROR
19
     MPI_ALLTOALL(SENDBUF, SENDCOUNT, SENDTYPE, RECVBUF, RECVCOUNT, RECVTYPE,
20
                  COMM, IERROR)
21
         <type> SENDBUF(*), RECVBUF(*)
22
         INTEGER SENDCOUNT, SENDTYPE, RECVCOUNT, RECVTYPE, COMM, IERROR
23
24
     MPI_ALLTOALLV(SENDBUF, SENDCOUNTS, SDISPLS, SENDTYPE, RECVBUF, RECVCOUNTS,
                  RDISPLS, RECVTYPE, COMM, IERROR)
26
         <type> SENDBUF(*), RECVBUF(*)
27
         INTEGER SENDCOUNTS(*), SDISPLS(*), SENDTYPE, RECVCOUNTS(*), RDISPLS(*),
28
         RECVTYPE, COMM, IERROR
29
     MPI_ALLTOALLW(SENDBUF, SENDCOUNTS, SDISPLS, SENDTYPES, RECVBUF, RECVCOUNTS,
30
                  RDISPLS, RECVTYPES, COMM, IERROR)
31
         <type> SENDBUF(*), RECVBUF(*)
         INTEGER SENDCOUNTS(*), SDISPLS(*), SENDTYPES(*), RECVCOUNTS(*),
33
34
         RDISPLS(*), RECVTYPES(*), COMM, IERROR
35
    MPI_BARRIER(COMM, IERROR)
36
         INTEGER COMM, IERROR
37
38
     MPI_BCAST(BUFFER, COUNT, DATATYPE, ROOT, COMM, IERROR)
         <type> BUFFER(*)
         INTEGER COUNT, DATATYPE, ROOT, COMM, IERROR
41
    MPI_EXSCAN(SENDBUF, RECVBUF, COUNT, DATATYPE, OP, COMM, IERROR)
         <type> SENDBUF(*), RECVBUF(*)
43
         INTEGER COUNT, DATATYPE, OP, COMM, IERROR
44
45
    MPI_GATHER(SENDBUF, SENDCOUNT, SENDTYPE, RECVBUF, RECVCOUNT, RECVTYPE,
^{46}
                  ROOT, COMM, IERROR)
47
         <type> SENDBUF(*), RECVBUF(*)
         INTEGER SENDCOUNT, SENDTYPE, RECVCOUNT, RECVTYPE, ROOT, COMM, IERROR
```

MPI_GATHERV(SENDBUF, SENDCOUNT, SENDTYPE, RECVBUF, RECVCOUNTS, DISPLS, RECVTYPE, ROOT, COMM, IERROR) <type> SENDBUF(*), RECVBUF(*)</type>
INTEGER SENDCOUNT, SENDTYPE, RECVCOUNTS(*), DISPLS(*), RECVTYPE, ROOT, COMM, IERROR
MPI_OP_COMMUTATIVE(OP, COMMUTE, IERROR) LOGICAL COMMUTE INTEGER OP, IERROR
MPI_OP_CREATE( FUNCTION, COMMUTE, OP, IERROR) EXTERNAL FUNCTION LOGICAL COMMUTE INTEGER OP, IERROR
MPI_OP_FREE( OP, IERROR) INTEGER OP, IERROR
MPI_REDUCE(SENDBUF, RECVBUF, COUNT, DATATYPE, OP, ROOT, COMM, IERROR) <pre><pre><pre><pre><pre><pre><pre><pre></pre></pre></pre></pre></pre></pre></pre></pre>
MPI_REDUCE_LOCAL(INBUF, INOUBUF, COUNT, DATATYPE, OP, IERROR) <pre><type> INBUF(*), INOUTBUF(*) INTEGER COUNT, DATATYPE, OP, IERROR</type></pre>
<pre>MPI_REDUCE_SCATTER(SENDBUF, RECVBUF, RECVCOUNTS, DATATYPE, OP, COMM,</pre>
INTEGER RECVCOUNTS(*), DATATYPE, OP, COMM, IERROR
MPI_REDUCE_SCATTER_BLOCK(SENDBUF, RECVBUF, RECVCOUNT, DATATYPE, OP, COMM,  IERROR) <type> SENDBUF(*), RECVBUF(*)  INTEGER DECVCOUNT DATATYPE OF COMM JERROR</type>
INTEGER RECVCOUNT, DATATYPE, OP, COMM, IERROR
MPI_SCAN(SENDBUF, RECVBUF, COUNT, DATATYPE, OP, COMM, IERROR) <pre><type> SENDBUF(*), RECVBUF(*) INTEGER COUNT, DATATYPE, OP, COMM, IERROR</type></pre>
MPI_SCATTER(SENDBUF, SENDCOUNT, SENDTYPE, RECVBUF, RECVCOUNT, RECVTYPE,  ROOT, COMM, IERROR) <type> SENDBUF(*), RECVBUF(*)  INTEGER SENDCOUNT, SENDTYPE, RECVCOUNT, RECVTYPE, ROOT, COMM, IERROR</type>
MPI_SCATTERV(SENDBUF, SENDCOUNTS, DISPLS, SENDTYPE, RECVBUF, RECVCOUNT, RECVTYPE, ROOT, COMM, IERROR) <type> SENDBUF(*), RECVBUF(*) INTEGER SENDCOUNTS(*), DISPLS(*), SENDTYPE, RECVCOUNT, RECVTYPE, ROOT, COMM, IERROR</type>

```
1
     A.3.4 Groups, Contexts, Communicators, and Caching Fortran Bindings
2
     MPI_COMM_COMPARE(COMM1, COMM2, RESULT, IERROR)
3
         INTEGER COMM1, COMM2, RESULT, IERROR
5
    MPI_COMM_CREATE(COMM, GROUP, NEWCOMM, IERROR)
6
         INTEGER COMM, GROUP, NEWCOMM, IERROR
7
     MPI_COMM_CREATE_KEYVAL(COMM_COPY_ATTR_FN, COMM_DELETE_ATTR_FN, COMM_KEYVAL,
8
                   EXTRA_STATE, IERROR)
9
         EXTERNAL COMM_COPY_ATTR_FN, COMM_DELETE_ATTR_FN
10
         INTEGER COMM_KEYVAL, IERROR
11
         INTEGER(KIND=MPI_ADDRESS_KIND) EXTRA_STATE
12
13
     MPI_COMM_DELETE_ATTR(COMM, COMM_KEYVAL, IERROR)
14
         INTEGER COMM, COMM_KEYVAL, IERROR
15
    MPI_COMM_DUP(COMM, NEWCOMM, IERROR)
16
         INTEGER COMM, NEWCOMM, IERROR
17
18
     MPI_COMM_DUP_FN(OLDCOMM, COMM_KEYVAL, EXTRA_STATE, ATTRIBUTE_VAL_IN,
19
                   ATTRIBUTE_VAL_OUT, FLAG, IERROR)
20
         INTEGER OLDCOMM, COMM_KEYVAL, IERROR
21
         INTEGER(KIND=MPI_ADDRESS_KIND) EXTRA_STATE, ATTRIBUTE_VAL_IN,
             ATTRIBUTE_VAL_OUT
23
         LOGICAL FLAG
^{24}
     MPI_COMM_FREE(COMM, IERROR)
25
         INTEGER COMM, IERROR
26
27
     MPI_COMM_FREE_KEYVAL(COMM_KEYVAL, IERROR)
28
         INTEGER COMM_KEYVAL, IERROR
29
    MPI_COMM_GET_ATTR(COMM, COMM_KEYVAL, ATTRIBUTE_VAL, FLAG, IERROR)
30
         INTEGER COMM, COMM_KEYVAL, IERROR
31
         INTEGER(KIND=MPI_ADDRESS_KIND) ATTRIBUTE_VAL
32
         LOGICAL FLAG
33
34
     MPI_COMM_GET_NAME(COMM, COMM_NAME, RESULTLEN, IERROR)
35
         INTEGER COMM, RESULTLEN, IERROR
36
         CHARACTER*(*) COMM_NAME
37
     MPI_COMM_GROUP(COMM, GROUP, IERROR)
38
         INTEGER COMM, GROUP, IERROR
39
40
     MPI_COMM_NULL_COPY_FN(OLDCOMM, COMM_KEYVAL, EXTRA_STATE, ATTRIBUTE_VAL_IN,
41
                   ATTRIBUTE_VAL_OUT, FLAG, IERROR)
42
         INTEGER OLDCOMM, COMM_KEYVAL, IERROR
43
         INTEGER(KIND=MPI_ADDRESS_KIND) EXTRA_STATE, ATTRIBUTE_VAL_IN,
44
             ATTRIBUTE_VAL_OUT
45
         LOGICAL FLAG
^{46}
47
     MPI_COMM_NULL_DELETE_FN(COMM, COMM_KEYVAL, ATTRIBUTE_VAL, EXTRA_STATE,
                   IERROR)
```

INTEGER COMM, COMM_KEYVAL, IERROR INTEGER(KIND=MPI_ADDRESS_KIND) ATTRIBUTE_VAL, EXTRA_STATE	1 2
MPI_COMM_RANK(COMM, RANK, IERROR) INTEGER COMM, RANK, IERROR	3 4
MPI_COMM_REMOTE_GROUP(COMM, GROUP, IERROR) INTEGER COMM, GROUP, IERROR	5 6 7
MPI_COMM_REMOTE_SIZE(COMM, SIZE, IERROR) INTEGER COMM, SIZE, IERROR	8
MPI_COMM_SET_ATTR(COMM, COMM_KEYVAL, ATTRIBUTE_VAL, IERROR) INTEGER COMM, COMM_KEYVAL, IERROR	10 11 12
<pre>INTEGER(KIND=MPI_ADDRESS_KIND) ATTRIBUTE_VAL MPI_COMM_SET_NAME(COMM, COMM_NAME, IERROR)</pre>	13 14 15
INTEGER COMM, IERROR CHARACTER*(*) COMM_NAME	16 17
MPI_COMM_SIZE(COMM, SIZE, IERROR) INTEGER COMM, SIZE, IERROR	18 19 20
MPI_COMM_SPLIT(COMM, COLOR, KEY, NEWCOMM, IERROR) INTEGER COMM, COLOR, KEY, NEWCOMM, IERROR	21 22
MPI_COMM_TEST_INTER(COMM, FLAG, IERROR) INTEGER COMM, IERROR LOGICAL FLAG	23 24 25
MPI_GROUP_COMPARE(GROUP1, GROUP2, RESULT, IERROR) INTEGER GROUP1, GROUP2, RESULT, IERROR	26 27 28
MPI_GROUP_DIFFERENCE(GROUP1, GROUP2, NEWGROUP, IERROR) INTEGER GROUP1, GROUP2, NEWGROUP, IERROR	29 30 31
MPI_GROUP_EXCL(GROUP, N, RANKS, NEWGROUP, IERROR) INTEGER GROUP, N, RANKS(*), NEWGROUP, IERROR	32
MPI_GROUP_FREE(GROUP, IERROR) INTEGER GROUP, IERROR	34 35 36
MPI_GROUP_INCL(GROUP, N, RANKS, NEWGROUP, IERROR) INTEGER GROUP, N, RANKS(*), NEWGROUP, IERROR	37 38
MPI_GROUP_INTERSECTION(GROUP1, GROUP2, NEWGROUP, IERROR) INTEGER GROUP1, GROUP2, NEWGROUP, IERROR	39 40 41
<pre>MPI_GROUP_RANGE_EXCL(GROUP, N, RANGES, NEWGROUP, IERROR)     INTEGER GROUP, N, RANGES(3,*), NEWGROUP, IERROR</pre>	42 43
<pre>MPI_GROUP_RANGE_INCL(GROUP, N, RANGES, NEWGROUP, IERROR)     INTEGER GROUP, N, RANGES(3,*), NEWGROUP, IERROR</pre>	44 45 46
MPI_GROUP_RANK(GROUP, RANK, IERROR)	47

```
1
         INTEGER GROUP, RANK, IERROR
2
     MPI_GROUP_SIZE(GROUP, SIZE, IERROR)
3
         INTEGER GROUP, SIZE, IERROR
5
     MPI_GROUP_TRANSLATE_RANKS(GROUP1, N, RANKS1, GROUP2, RANKS2, IERROR)
6
         INTEGER GROUP1, N, RANKS1(*), GROUP2, RANKS2(*), IERROR
7
    MPI_GROUP_UNION(GROUP1, GROUP2, NEWGROUP, IERROR)
8
         INTEGER GROUP1, GROUP2, NEWGROUP, IERROR
9
10
    MPI_INTERCOMM_CREATE(LOCAL_COMM, LOCAL_LEADER, PEER_COMM, REMOTE_LEADER,
11
                  TAG, NEWINTERCOMM, IERROR)
12
         INTEGER LOCAL_COMM, LOCAL_LEADER, PEER_COMM, REMOTE_LEADER, TAG,
13
         NEWINTERCOMM, IERROR
14
     MPI_INTERCOMM_MERGE(INTERCOMM, HIGH, INTRACOMM, IERROR)
15
         INTEGER INTERCOMM, INTRACOMM, IERROR
16
         LOGICAL HIGH
17
18
    MPI_TYPE_CREATE_KEYVAL(TYPE_COPY_ATTR_FN, TYPE_DELETE_ATTR_FN, TYPE_KEYVAL,
19
                  EXTRA_STATE, IERROR)
20
         EXTERNAL TYPE_COPY_ATTR_FN, TYPE_DELETE_ATTR_FN
21
         INTEGER TYPE_KEYVAL, IERROR
22
         INTEGER(KIND=MPI_ADDRESS_KIND) EXTRA_STATE
23
    MPI_TYPE_DELETE_ATTR(TYPE, TYPE_KEYVAL, IERROR)
^{24}
         INTEGER TYPE, TYPE_KEYVAL, IERROR
26
    MPI_TYPE_DUP_FN(OLDTYPE, TYPE_KEYVAL, EXTRA_STATE, ATTRIBUTE_VAL_IN,
27
                  ATTRIBUTE_VAL_OUT, FLAG, IERROR)
28
         INTEGER OLDTYPE, TYPE_KEYVAL, IERROR
29
         INTEGER(KIND=MPI_ADDRESS_KIND) EXTRA_STATE, ATTRIBUTE_VAL_IN,
30
             ATTRIBUTE_VAL_OUT
         LOGICAL FLAG
     MPI_TYPE_FREE_KEYVAL(TYPE_KEYVAL, IERROR)
33
         INTEGER TYPE_KEYVAL, IERROR
34
35
    MPI_TYPE_GET_ATTR(TYPE, TYPE_KEYVAL, ATTRIBUTE_VAL, FLAG, IERROR)
36
         INTEGER TYPE, TYPE_KEYVAL, IERROR
37
         INTEGER(KIND=MPI_ADDRESS_KIND) ATTRIBUTE_VAL
38
         LOGICAL FLAG
     MPI_TYPE_GET_NAME(TYPE, TYPE_NAME, RESULTLEN, IERROR)
40
         INTEGER TYPE, RESULTLEN, IERROR
41
42
         CHARACTER*(*) TYPE_NAME
43
     MPI_TYPE_NULL_COPY_FN(OLDTYPE, TYPE_KEYVAL, EXTRA_STATE, ATTRIBUTE_VAL_IN,
44
                  ATTRIBUTE_VAL_OUT, FLAG, IERROR)
45
         INTEGER OLDTYPE, TYPE_KEYVAL, IERROR
46
         INTEGER(KIND=MPI_ADDRESS_KIND) EXTRA_STATE, ATTRIBUTE_VAL_IN,
47
             ATTRIBUTE_VAL_OUT
```

LOGICAL FLAG	1
MPI_TYPE_NULL_DELETE_FN(TYPE, TYPE_KEYVAL, ATTRIBUTE_VAL, EXTRA_STATE,	2
IERROR)	4
INTEGER TYPE, TYPE_KEYVAL, IERROR	5
INTEGER(KIND=MPI_ADDRESS_KIND) ATTRIBUTE_VAL, EXTRA_STATE	6
MPI_TYPE_SET_ATTR(TYPE, TYPE_KEYVAL, ATTRIBUTE_VAL, IERROR)	7
INTEGER TYPE, TYPE_KEYVAL, IERROR	8
INTEGER(KIND=MPI_ADDRESS_KIND) ATTRIBUTE_VAL	9
MPI_TYPE_SET_NAME(TYPE, TYPE_NAME, IERROR)	10
INTEGER TYPE, IERROR	11 12
CHARACTER*(*) TYPE_NAME	13
MDI UIN ODEATE VEVUAL (UIN OODV ATTD EN UIN DELETE ATTD EN UIN VEVUAL	14
MPI_WIN_CREATE_KEYVAL(WIN_COPY_ATTR_FN, WIN_DELETE_ATTR_FN, WIN_KEYVAL, EXTRA_STATE, IERROR)	15
EXTERNAL WIN_COPY_ATTR_FN, WIN_DELETE_ATTR_FN	16
INTEGER WIN_KEYVAL, IERROR	17
INTEGER(KIND=MPI_ADDRESS_KIND) EXTRA_STATE	18
MPI_WIN_DELETE_ATTR(WIN, WIN_KEYVAL, IERROR)	19
INTEGER WIN, WIN_KEYVAL, IERROR	20
	21 22
MPI_WIN_DUP_FN(OLDWIN, WIN_KEYVAL, EXTRA_STATE, ATTRIBUTE_VAL_IN,	23
ATTRIBUTE_VAL_OUT, FLAG, IERROR)	24
<pre>INTEGER OLDWIN, WIN_KEYVAL, IERROR INTEGER(KIND=MPI_ADDRESS_KIND) EXTRA_STATE, ATTRIBUTE_VAL_IN,</pre>	25
ATTRIBUTE_VAL_OUT	26
LOGICAL FLAG	27
MDT UTN EDER VENUAL (UTN VENUAL TERROR)	28
MPI_WIN_FREE_KEYVAL(WIN_KEYVAL, IERROR) INTEGER WIN_KEYVAL, IERROR	29
INTEGER WIN_RETVAL, TERROR	30 31
MPI_WIN_GET_ATTR(WIN, WIN_KEYVAL, ATTRIBUTE_VAL, FLAG, IERROR)	32
INTEGER WIN, WIN_KEYVAL, IERROR	33
INTEGER(KIND=MPI_ADDRESS_KIND) ATTRIBUTE_VAL	34
LOGICAL FLAG	35
MPI_WIN_GET_NAME(WIN, WIN_NAME, RESULTLEN, IERROR)	36
INTEGER WIN, RESULTLEN, IERROR	37
CHARACTER*(*) WIN_NAME	38
MPI_WIN_NULL_COPY_FN(OLDWIN, WIN_KEYVAL, EXTRA_STATE, ATTRIBUTE_VAL_IN,	39
ATTRIBUTE_VAL_OUT, FLAG, IERROR)	40 41
INTEGER OLDWIN, WIN_KEYVAL, IERROR	42
INTEGER(KIND=MPI_ADDRESS_KIND) EXTRA_STATE, ATTRIBUTE_VAL_IN,	43
ATTRIBUTE_VAL_OUT	44
LOGICAL FLAG	45
MPI_WIN_NULL_DELETE_FN(WIN, WIN_KEYVAL, ATTRIBUTE_VAL, EXTRA_STATE, IERROR)	46
INTEGER WIN, WIN_KEYVAL, IERROR	47
INTEGER(KIND=MPI_ADDRESS_KIND) ATTRIBUTE_VAL, EXTRA_STATE	48

```
1
    MPI_WIN_SET_ATTR(WIN, WIN_KEYVAL, ATTRIBUTE_VAL, IERROR)
2
         INTEGER WIN, WIN_KEYVAL, IERROR
3
         INTEGER(KIND=MPI_ADDRESS_KIND) ATTRIBUTE_VAL
     MPI_WIN_SET_NAME(WIN, WIN_NAME, IERROR)
5
         INTEGER WIN, IERROR
6
         CHARACTER*(*) WIN_NAME
9
     A.3.5 Process Topologies Fortran Bindings
10
    MPI_CARTDIM_GET(COMM, NDIMS, IERROR)
11
         INTEGER COMM, NDIMS, IERROR
12
13
    MPI_CART_COORDS(COMM, RANK, MAXDIMS, COORDS, IERROR)
14
         INTEGER COMM, RANK, MAXDIMS, COORDS(*), IERROR
15
    MPI_CART_CREATE(COMM_OLD, NDIMS, DIMS, PERIODS, REORDER, COMM_CART, IERROR)
16
         INTEGER COMM_OLD, NDIMS, DIMS(*), COMM_CART, IERROR
17
         LOGICAL PERIODS(*), REORDER
18
19
     MPI_CART_GET(COMM, MAXDIMS, DIMS, PERIODS, COORDS, IERROR)
20
         INTEGER COMM, MAXDIMS, DIMS(*), COORDS(*), IERROR
21
         LOGICAL PERIODS(*)
22
     MPI_CART_MAP(COMM, NDIMS, DIMS, PERIODS, NEWRANK, IERROR)
23
         INTEGER COMM, NDIMS, DIMS(*), NEWRANK, IERROR
^{24}
         LOGICAL PERIODS(*)
26
     MPI_CART_RANK(COMM, COORDS, RANK, IERROR)
27
         INTEGER COMM, COORDS(*), RANK, IERROR
28
    MPI_CART_SHIFT(COMM, DIRECTION, DISP, RANK_SOURCE, RANK_DEST, IERROR)
29
         INTEGER COMM, DIRECTION, DISP, RANK_SOURCE, RANK_DEST, IERROR
30
31
     MPI_CART_SUB(COMM, REMAIN_DIMS, NEWCOMM, IERROR)
32
         INTEGER COMM, NEWCOMM, IERROR
33
         LOGICAL REMAIN_DIMS(*)
34
35
     MPI_DIMS_CREATE(NNODES, NDIMS, DIMS, IERROR)
36
         INTEGER NNODES, NDIMS, DIMS(*), IERROR
37
    MPI_DIST_GRAPH_CREATE(COMM_OLD, N, SOURCES, DEGREES, DESTINATIONS, WEIGHTS,
38
                   INFO, REORDER, COMM_DIST_GRAPH, IERROR)
39
         INTEGER COMM_OLD, N, SOURCES(*), DEGREES(*), DESTINATIONS(*),
         WEIGHTS(*), INFO, COMM_DIST_GRAPH, IERROR
41
         LOGICAL REORDER
42
43
     MPI_DIST_GRAPH_CREATE_ADJACENT(COMM_OLD, INDEGREE, SOURCES, SOURCEWEIGHTS,
44
                   OUTDEGREE, DESTINATIONS, DESTWEIGHTS, INFO, REORDER,
45
                   COMM_DIST_GRAPH, IERROR)
         INTEGER COMM_OLD, INDEGREE, SOURCES(*), SOURCEWEIGHTS(*), OUTDEGREE,
47
             DESTINATIONS(*), DESTWEIGHTS(*), INFO, COMM_DIST_GRAPH, IERROR
         LOGICAL REORDER
```

MPI_DIST_GRAPH_NEIGHBORS(COMM, MAXINDEGREE, SOURCES, SOURCEWEIGHTS,	1
MAXOUTDEGREE, DESTINATIONS, DESTWEIGHTS, IERROR) INTEGER COMM, MAXINDEGREE, SOURCES(*), SOURCEWEIGHTS(*), MAXOUTDEGREE,	2
DESTINATIONS(*), DESTWEIGHTS(*), IERROR	4
	5
MPI_DIST_GRAPH_NEIGHBORS_COUNT(COMM, INDEGREE, OUTDEGREE, WEIGHTED, IERROR) INTEGER COMM, INDEGREE, OUTDEGREE, IERROR	6
LOGICAL WEIGHTED	7 8
MPI_GRAPHDIMS_GET(COMM, NNODES, NEDGES, IERROR)	9
INTEGER COMM, NNODES, NEDGES, IERROR	10
MPI_GRAPH_CREATE(COMM_OLD, NNODES, INDEX, EDGES, REORDER, COMM_GRAPH, IERROR)	11 12 13
<pre>INTEGER COMM_OLD, NNODES, INDEX(*), EDGES(*), COMM_GRAPH, IERROR LOGICAL REORDER</pre>	14 15
MPI_GRAPH_GET(COMM, MAXINDEX, MAXEDGES, INDEX, EDGES, IERROR)	16
INTEGER COMM, MAXINDEX, MAXEDGES, INDEX(*), EDGES(*), IERROR	17
MPI_GRAPH_MAP(COMM, NNODES, INDEX, EDGES, NEWRANK, IERROR)	18
INTEGER COMM, NNODES, INDEX(*), EDGES(*), NEWRANK, IERROR	19 20
MPI_GRAPH_NEIGHBORS(COMM, RANK, MAXNEIGHBORS, NEIGHBORS, IERROR)	21
INTEGER COMM, RANK, MAXNEIGHBORS, NEIGHBORS(*), IERROR	22
MPI_GRAPH_NEIGHBORS_COUNT(COMM, RANK, NNEIGHBORS, IERROR)	23 24
INTEGER COMM, RANK, NNEIGHBORS, IERROR	25
MPI_TOPO_TEST(COMM, STATUS, IERROR)	26
INTEGER COMM, STATUS, IERROR	27
	28 29
A.3.6 MPI Environmenta Management Fortran Bindings	30
DOUBLE PRECISION MPI_WTICK()	31
	32 33
DOUBLE PRECISION MPI_WTIME()	34
MPI_ABORT(COMM, ERRORCODE, IERROR)	35
INTEGER COMM, ERRORCODE, IERROR	36
MPI_ADD_ERROR_CLASS(ERRORCLASS, IERROR)	37
INTEGER ERRORCLASS, IERROR	38 39
MPI_ADD_ERROR_CODE(ERRORCLASS, ERRORCODE, IERROR)	40
INTEGER ERRORCLASS, ERRORCODE, IERROR	41
MPI_ADD_ERROR_STRING(ERRORCODE, STRING, IERROR)	42
INTEGER ERRORCODE, IERROR	43 44
CHARACTER*(*) STRING	44
MPI_ALLOC_MEM(SIZE, INFO, BASEPTR, IERROR)	46
INTEGER INFO, IERROR	47
INTEGER(KIND=MPI_ADDRESS_KIND) SIZE, BASEPTR	48

```
1
     MPI_COMM_CALL_ERRHANDLER(COMM, ERRORCODE, IERROR)
2
         INTEGER COMM, ERRORCODE, IERROR
     MPI_COMM_CREATE_ERRHANDLER(FUNCTION, ERRHANDLER, IERROR)
         EXTERNAL FUNCTION
5
         INTEGER ERRHANDLER, IERROR
6
7
     MPI_COMM_GET_ERRHANDLER(COMM, ERRHANDLER, IERROR)
8
         INTEGER COMM, ERRHANDLER, IERROR
9
    MPI_COMM_SET_ERRHANDLER(COMM, ERRHANDLER, IERROR)
10
         INTEGER COMM, ERRHANDLER, IERROR
11
12
     MPI_ERRHANDLER_FREE(ERRHANDLER, IERROR)
13
         INTEGER ERRHANDLER, IERROR
14
     MPI_ERROR_CLASS(ERRORCODE, ERRORCLASS, IERROR)
15
         INTEGER ERRORCODE, ERRORCLASS, IERROR
16
17
     MPI_ERROR_STRING(ERRORCODE, STRING, RESULTLEN, IERROR)
18
         INTEGER ERRORCODE, RESULTLEN, IERROR
19
         CHARACTER*(*) STRING
20
     MPI_FILE_CALL_ERRHANDLER(FH, ERRORCODE, IERROR)
21
         INTEGER FH, ERRORCODE, IERROR
22
23
    MPI_FILE_CREATE_ERRHANDLER(FUNCTION, ERRHANDLER, IERROR)
^{24}
         EXTERNAL FUNCTION
         INTEGER ERRHANDLER, IERROR
26
    MPI_FILE_GET_ERRHANDLER(FILE, ERRHANDLER, IERROR)
27
         INTEGER FILE, ERRHANDLER, IERROR
28
29
     MPI_FILE_SET_ERRHANDLER(FILE, ERRHANDLER, IERROR)
30
         INTEGER FILE, ERRHANDLER, IERROR
31
32
    MPI_FINALIZE(IERROR)
         INTEGER IERROR
33
34
     MPI_FINALIZED(FLAG, IERROR)
35
         LOGICAL FLAG
36
         INTEGER IERROR
37
     MPI_FREE_MEM(BASE, IERROR)
38
         <type> BASE(*)
40
         INTEGER IERROR
41
     MPI_GET_PROCESSOR_NAME( NAME, RESULTLEN, IERROR)
         CHARACTER*(*) NAME
43
         INTEGER RESULTLEN, IERROR
44
45
    MPI_GET_VERSION(VERSION, SUBVERSION, IERROR)
^{46}
         INTEGER VERSION, SUBVERSION, IERROR
47
    MPI_INIT(IERROR)
```

INTEGER TERROR	1
INTEGER IERROR	2
MPI_INITIALIZED(FLAG, IERROR)	3
LOGICAL FLAG	4
INTEGER IERROR	5
MPI_WIN_CALL_ERRHANDLER(WIN, ERRORCODE, IERROR)	6
INTEGER WIN, ERRORCODE, IERROR	7
MPI_WIN_CREATE_ERRHANDLER(FUNCTION, ERRHANDLER, IERROR)	5
EXTERNAL FUNCTION	1
INTEGER ERRHANDLER, IERROR	1
MPI_WIN_GET_ERRHANDLER(WIN, ERRHANDLER, IERROR)	1
INTEGER WIN, ERRHANDLER, IERROR	1
MPI_WIN_SET_ERRHANDLER(WIN, ERRHANDLER, IERROR)	1
INTEGER WIN, ERRHANDLER, IERROR	1
	1
A.3.7 The Info Object Fortran Bindings	1
·	1
MPI_INFO_CREATE(INFO, IERROR) INTEGER INFO, IERROR	2
	2
MPI_INFO_DELETE(INFO, KEY, IERROR)	2
INTEGER INFO, IERROR CHARACTER*(*) KEY	2
	2
MPI_INFO_DUP(INFO, NEWINFO, IERROR)	2
INTEGER INFO, NEWINFO, IERROR	2
MPI_INFO_FREE(INFO, IERROR)	2
INTEGER INFO, IERROR	3
MPI_INFO_GET(INFO, KEY, VALUELEN, VALUE, FLAG, IERROR)	3
INTEGER INFO, VALUELEN, IERROR	3
CHARACTER*(*) KEY, VALUE LOGICAL FLAG	3
	3
MPI_INFO_GET_NKEYS(INFO, NKEYS, IERROR)	3
INTEGER INFO, NKEYS, IERROR	3
MPI_INFO_GET_NTHKEY(INFO, N, KEY, IERROR)	3
INTEGER INFO, N, IERROR	3
CHARACTER*(*) KEY	4
MPI_INFO_GET_VALUELEN(INFO, KEY, VALUELEN, FLAG, IERROR)	4
INTEGER INFO, VALUELEN, IERROR	4
LOGICAL FLAG CHARACTER*(*) KEY	4
	4
MPI_INFO_SET(INFO, KEY, VALUE, IERROR)	4
INTEGER INFO, IERROR	

```
1
         CHARACTER*(*) KEY, VALUE
2
     A.3.8 Process Creation and Management Fortran Bindings
     MPI_CLOSE_PORT(PORT_NAME, IERROR)
6
         CHARACTER*(*) PORT_NAME
7
         INTEGER IERROR
8
    MPI_COMM_ACCEPT(PORT_NAME, INFO, ROOT, COMM, NEWCOMM, IERROR)
9
         CHARACTER*(*) PORT_NAME
10
         INTEGER INFO, ROOT, COMM, NEWCOMM, IERROR
11
12
    MPI_COMM_CONNECT(PORT_NAME, INFO, ROOT, COMM, NEWCOMM, IERROR)
13
         CHARACTER*(*) PORT_NAME
14
         INTEGER INFO, ROOT, COMM, NEWCOMM, IERROR
15
    MPI_COMM_DISCONNECT(COMM, IERROR)
16
         INTEGER COMM, IERROR
17
18
    MPI_COMM_GET_PARENT(PARENT, IERROR)
19
         INTEGER PARENT, IERROR
20
    MPI_COMM_JOIN(FD, INTERCOMM, IERROR)
21
         INTEGER FD, INTERCOMM, IERROR
22
23
    MPI_COMM_SPAWN(COMMAND, ARGV, MAXPROCS, INFO, ROOT, COMM, INTERCOMM,
24
                   ARRAY_OF_ERRCODES, IERROR)
         CHARACTER*(*) COMMAND, ARGV(*)
26
         INTEGER INFO, MAXPROCS, ROOT, COMM, INTERCOMM, ARRAY_OF_ERRCODES(*),
27
         IERROR
28
     MPI_COMM_SPAWN_MULTIPLE(COUNT, ARRAY_OF_COMMANDS, ARRAY_OF_ARGV,
29
                   ARRAY_OF_MAXPROCS, ARRAY_OF_INFO, ROOT, COMM, INTERCOMM,
30
                   ARRAY_OF_ERRCODES, IERROR)
31
         INTEGER COUNT, ARRAY_OF_INFO(*), ARRAY_OF_MAXPROCS(*), ROOT, COMM,
         INTERCOMM, ARRAY_OF_ERRCODES(*), IERROR
33
34
         CHARACTER*(*) ARRAY_OF_COMMANDS(*), ARRAY_OF_ARGV(COUNT, *)
35
    MPI_LOOKUP_NAME(SERVICE_NAME, INFO, PORT_NAME, IERROR)
36
         CHARACTER*(*) SERVICE_NAME, PORT_NAME
37
         INTEGER INFO, IERROR
38
39
     MPI_OPEN_PORT(INFO, PORT_NAME, IERROR)
40
         CHARACTER*(*) PORT_NAME
41
         INTEGER INFO, IERROR
42
     MPI_PUBLISH_NAME(SERVICE_NAME, INFO, PORT_NAME, IERROR)
43
         INTEGER INFO, IERROR
44
         CHARACTER*(*) SERVICE_NAME, PORT_NAME
45
46
     MPI_UNPUBLISH_NAME(SERVICE_NAME, INFO, PORT_NAME, IERROR)
47
         INTEGER INFO, IERROR
         CHARACTER*(*) SERVICE_NAME, PORT_NAME
```

A.3.9 One-Sided Communications Fortran Bindings	1
MPI_ACCUMULATE(ORIGIN_ADDR, ORIGIN_COUNT, ORIGIN_DATATYPE, TARGET_RANK,  TARGET_DISP, TARGET_COUNT, TARGET_DATATYPE, OP, WIN, IERROR) <type> ORIGIN_ADDR(*)</type>	2 3 4
INTEGER(KIND=MPI_ADDRESS_KIND) TARGET_DISP	5
INTEGER ORIGIN_COUNT, ORIGIN_DATATYPE, TARGET_RANK, TARGET_COUNT,	6 7
TARGET_DATATYPE, OP, WIN, IERROR	8
MPI_GET(ORIGIN_ADDR, ORIGIN_COUNT, ORIGIN_DATATYPE, TARGET_RANK,	9
TARGET_DISP, TARGET_COUNT, TARGET_DATATYPE, WIN, IERROR)	10
<pre><type> ORIGIN_ADDR(*)</type></pre>	11
INTEGER(KIND=MPI_ADDRESS_KIND) TARGET_DISP	12
INTEGER ORIGIN_COUNT, ORIGIN_DATATYPE, TARGET_RANK, TARGET_COUNT,	13
TARGET_DATATYPE, WIN, IERROR	14
MPI_PUT(ORIGIN_ADDR, ORIGIN_COUNT, ORIGIN_DATATYPE, TARGET_RANK,	15
TARGET_DISP, TARGET_COUNT, TARGET_DATATYPE, WIN, IERROR)	16 17
<pre><type> ORIGIN_ADDR(*)</type></pre>	18
INTEGER(KIND=MPI_ADDRESS_KIND) TARGET_DISP	19
INTEGER ORIGIN_COUNT, ORIGIN_DATATYPE, TARGET_RANK, TARGET_COUNT,	20
TARGET_DATATYPE, WIN, IERROR	21
MPI_WIN_COMPLETE(WIN, IERROR)	22
INTEGER WIN, IERROR	23
MDI UIN CREATE/DAGE CITE DICD UNIT INFO COMM UIN TERROR)	24
<pre>MPI_WIN_CREATE(BASE, SIZE, DISP_UNIT, INFO, COMM, WIN, IERROR)</pre>	25
INTEGER(KIND=MPI_ADDRESS_KIND) SIZE	26
INTEGER DISP_UNIT, INFO, COMM, WIN, IERROR	27 28
MDT LITH PENGE (AGGERT LITH TERROR)	29
MPI_WIN_FENCE(ASSERT, WIN, IERROR) INTEGER ASSERT, WIN, IERROR	30
INIEGEN ADDENT, WIN, IENNON	31
MPI_WIN_FREE(WIN, IERROR)	32
INTEGER WIN, IERROR	33
MPI_WIN_GET_GROUP(WIN, GROUP, IERROR)	34
INTEGER WIN, GROUP, IERROR	35
MPI_WIN_LOCK(LOCK_TYPE, RANK, ASSERT, WIN, IERROR)	36 37
INTEGER LOCK_TYPE, RANK, ASSERT, WIN, IERROR	38
	39
MPI_WIN_POST(GROUP, ASSERT, WIN, IERROR)	40
INTEGER GROUP, ASSERT, WIN, IERROR	41
MPI_WIN_START(GROUP, ASSERT, WIN, IERROR)	42
INTEGER GROUP, ASSERT, WIN, IERROR	43
MPI_WIN_TEST(WIN, FLAG, IERROR)	44
INTEGER WIN, IERROR	45
LOGICAL FLAG	46 47
MPI_WIN_UNLOCK(RANK, WIN, IERROR)	48

```
1
         INTEGER RANK, WIN, IERROR
2
     MPI_WIN_WAIT(WIN, IERROR)
3
         INTEGER WIN, IERROR
5
6
     A.3.10 External Interfaces Fortran Bindings
     MPI_GREQUEST_COMPLETE(REQUEST, IERROR)
8
         INTEGER REQUEST, IERROR
9
10
     MPI_GREQUEST_START(QUERY_FN, FREE_FN, CANCEL_FN, EXTRA_STATE, REQUEST,
11
                   IERROR)
12
         INTEGER REQUEST, IERROR
13
         EXTERNAL QUERY_FN, FREE_FN, CANCEL_FN
14
         INTEGER (KIND=MPI_ADDRESS_KIND) EXTRA_STATE
15
     MPI_INIT_THREAD(REQUIRED, PROVIDED, IERROR)
16
         INTEGER REQUIRED, PROVIDED, IERROR
17
18
     MPI_IS_THREAD_MAIN(FLAG, IERROR)
19
         LOGICAL FLAG
20
         INTEGER IERROR
21
     MPI_QUERY_THREAD(PROVIDED, IERROR)
22
         INTEGER PROVIDED, IERROR
23
^{24}
     MPI_STATUS_SET_CANCELLED(STATUS, FLAG, IERROR)
25
         INTEGER STATUS (MPI_STATUS_SIZE), IERROR
26
         LOGICAL FLAG
27
28
     MPI_STATUS_SET_ELEMENTS(STATUS, DATATYPE, COUNT, IERROR)
         INTEGER STATUS(MPI_STATUS_SIZE), DATATYPE, COUNT, IERROR
29
30
31
     A.3.11 I/O Fortran Bindings
32
33
     MPI_FILE_CLOSE(FH, IERROR)
34
         INTEGER FH, IERROR
35
     MPI_FILE_DELETE(FILENAME, INFO, IERROR)
36
         CHARACTER*(*) FILENAME
37
         INTEGER INFO, IERROR
38
39
     MPI_FILE_GET_AMODE(FH, AMODE, IERROR)
         INTEGER FH, AMODE, IERROR
41
     MPI_FILE_GET_ATOMICITY(FH, FLAG, IERROR)
42
         INTEGER FH, IERROR
43
         LOGICAL FLAG
44
45
     MPI_FILE_GET_BYTE_OFFSET(FH, OFFSET, DISP, IERROR)
^{46}
         INTEGER FH, IERROR
47
         INTEGER(KIND=MPI_OFFSET_KIND) OFFSET, DISP
```

MPI_FILE_GET_GROUP(FH, GROUP, IERROR)	1 2
INTEGER FH, GROUP, IERROR	3
MPI_FILE_GET_INFO(FH, INFO_USED, IERROR)	4
INTEGER FH, INFO_USED, IERROR	5
MPI_FILE_GET_POSITION(FH, OFFSET, IERROR)	6
INTEGER FH, IERROR	7
INTEGER(KIND=MPI_OFFSET_KIND) OFFSET	8
MPI_FILE_GET_POSITION_SHARED(FH, OFFSET, IERROR)	9
INTEGER FH, IERROR	11
INTEGER(KIND=MPI_OFFSET_KIND) OFFSET	12
MPI_FILE_GET_SIZE(FH, SIZE, IERROR)	13
INTEGER FH, IERROR	14
INTEGER(KIND=MPI_OFFSET_KIND) SIZE	15
MPI_FILE_GET_TYPE_EXTENT(FH, DATATYPE, EXTENT, IERROR)	16
INTEGER FH, DATATYPE, IERROR	17 18
INTEGER(KIND=MPI_ADDRESS_KIND) EXTENT	19
	20
MPI_FILE_GET_VIEW(FH, DISP, ETYPE, FILETYPE, DATAREP, IERROR) INTEGER FH, ETYPE, FILETYPE, IERROR	21
CHARACTER*(*) DATAREP	22
INTEGER(KIND=MPI_OFFSET_KIND) DISP	23
	24
MPI_FILE_IREAD(FH, BUF, COUNT, DATATYPE, REQUEST, IERROR)	25
<type> BUF(*) INTEGER FH, COUNT, DATATYPE, REQUEST, IERROR</type>	26
	27 28
MPI_FILE_IREAD_AT(FH, OFFSET, BUF, COUNT, DATATYPE, REQUEST, IERROR)	29
<type> BUF(*)</type>	30
INTEGER FH, COUNT, DATATYPE, REQUEST, IERROR INTEGER(KIND=MPI_OFFSET_KIND) OFFSET	31
	32
MPI_FILE_IREAD_SHARED(FH, BUF, COUNT, DATATYPE, REQUEST, IERROR)	33
<type> BUF(*)</type>	34
INTEGER FH, COUNT, DATATYPE, REQUEST, IERROR	35
MPI_FILE_IWRITE(FH, BUF, COUNT, DATATYPE, REQUEST, IERROR)	36 37
<type> BUF(*)</type>	38
INTEGER FH, COUNT, DATATYPE, REQUEST, IERROR	39
MPI_FILE_IWRITE_AT(FH, OFFSET, BUF, COUNT, DATATYPE, REQUEST, IERROR)	40
<type> BUF(*)</type>	41
INTEGER FH, COUNT, DATATYPE, REQUEST, IERROR	42
INTEGER(KIND=MPI_OFFSET_KIND) OFFSET	43
MPI_FILE_IWRITE_SHARED(FH, BUF, COUNT, DATATYPE, REQUEST, IERROR)	44
<type> BUF(*)</type>	45 46
INTEGER FH, COUNT, DATATYPE, REQUEST, IERROR	47
MPI_FILE_OPEN(COMM, FILENAME, AMODE, INFO, FH, IERROR)	48

```
1
         CHARACTER*(*) FILENAME
2
         INTEGER COMM, AMODE, INFO, FH, IERROR
     MPI_FILE_PREALLOCATE(FH, SIZE, IERROR)
         INTEGER FH, IERROR
5
         INTEGER(KIND=MPI_OFFSET_KIND) SIZE
6
7
     MPI_FILE_READ(FH, BUF, COUNT, DATATYPE, STATUS, IERROR)
8
         <type> BUF(*)
9
         INTEGER FH, COUNT, DATATYPE, STATUS(MPI_STATUS_SIZE), IERROR
10
     MPI_FILE_READ_ALL(FH, BUF, COUNT, DATATYPE, STATUS, IERROR)
11
         <type> BUF(*)
12
         INTEGER FH, COUNT, DATATYPE, STATUS(MPI_STATUS_SIZE), IERROR
13
14
     MPI_FILE_READ_ALL_BEGIN(FH, BUF, COUNT, DATATYPE, IERROR)
15
         <type> BUF(*)
16
         INTEGER FH, COUNT, DATATYPE, IERROR
17
    MPI_FILE_READ_ALL_END(FH, BUF, STATUS, IERROR)
18
         <type> BUF(*)
19
         INTEGER FH, STATUS(MPI_STATUS_SIZE), IERROR
20
21
     MPI_FILE_READ_AT(FH, OFFSET, BUF, COUNT, DATATYPE, STATUS, IERROR)
22
         <type> BUF(*)
23
         INTEGER FH, COUNT, DATATYPE, STATUS(MPI_STATUS_SIZE), IERROR
^{24}
         INTEGER(KIND=MPI_OFFSET_KIND) OFFSET
     MPI_FILE_READ_AT_ALL(FH, OFFSET, BUF, COUNT, DATATYPE, STATUS, IERROR)
26
         <type> BUF(*)
27
         INTEGER FH, COUNT, DATATYPE, STATUS(MPI_STATUS_SIZE), IERROR
28
         INTEGER(KIND=MPI_OFFSET_KIND) OFFSET
29
30
     MPI_FILE_READ_AT_ALL_BEGIN(FH, OFFSET, BUF, COUNT, DATATYPE, IERROR)
31
         <type> BUF(*)
32
         INTEGER FH, COUNT, DATATYPE, IERROR
33
         INTEGER(KIND=MPI_OFFSET_KIND) OFFSET
34
     MPI_FILE_READ_AT_ALL_END(FH, BUF, STATUS, IERROR)
35
         <type> BUF(*)
36
         INTEGER FH, STATUS(MPI_STATUS_SIZE), IERROR
37
38
     MPI_FILE_READ_ORDERED(FH, BUF, COUNT, DATATYPE, STATUS, IERROR)
39
         <type> BUF(*)
40
         INTEGER FH, COUNT, DATATYPE, STATUS(MPI_STATUS_SIZE), IERROR
41
    MPI_FILE_READ_ORDERED_BEGIN(FH, BUF, COUNT, DATATYPE, IERROR)
42
         <type> BUF(*)
43
         INTEGER FH, COUNT, DATATYPE, IERROR
44
45
    MPI_FILE_READ_ORDERED_END(FH, BUF, STATUS, IERROR)
^{46}
         <type> BUF(*)
47
         INTEGER FH, STATUS(MPI_STATUS_SIZE), IERROR
```

<pre>MPI_FILE_READ_SHARED(FH, BUF, COUNT, DATATYPE, STATUS, IERROR)</pre>
MPI_FILE_SEEK(FH, OFFSET, WHENCE, IERROR) INTEGER FH, WHENCE, IERROR INTEGER(KIND=MPI_OFFSET_KIND) OFFSET
MPI_FILE_SEEK_SHARED(FH, OFFSET, WHENCE, IERROR) INTEGER FH, WHENCE, IERROR INTEGER(KIND=MPI_OFFSET_KIND) OFFSET
MPI_FILE_SET_ATOMICITY(FH, FLAG, IERROR)  INTEGER FH, IERROR  LOGICAL FLAG
MPI_FILE_SET_INFO(FH, INFO, IERROR) INTEGER FH, INFO, IERROR
MPI_FILE_SET_SIZE(FH, SIZE, IERROR)  INTEGER FH, IERROR  INTEGER(KIND=MPI_OFFSET_KIND) SIZE
MPI_FILE_SET_VIEW(FH, DISP, ETYPE, FILETYPE, DATAREP, INFO, IERROR)  INTEGER FH, ETYPE, FILETYPE, INFO, IERROR  CHARACTER*(*) DATAREP  INTEGER(KIND=MPI_OFFSET_KIND) DISP
MPI_FILE_SYNC(FH, IERROR)  INTEGER FH, IERROR
MPI_FILE_WRITE(FH, BUF, COUNT, DATATYPE, STATUS, IERROR) <pre> <pre> <pre> <pre> </pre> <pre> <pre> <pre> <pre> <pre> <pre> </pre> <pre> &lt;</pre></pre></pre></pre></pre></pre></pre></pre></pre></pre></pre></pre></pre></pre></pre></pre></pre></pre></pre></pre></pre></pre></pre></pre></pre></pre></pre></pre></pre></pre></pre></pre></pre></pre></pre></pre></pre></pre></pre></pre></pre></pre></pre></pre></pre></pre></pre></pre></pre></pre></pre></pre></pre></pre></pre></pre></pre></pre></pre></pre></pre></pre></pre></pre></pre></pre></pre></pre></pre></pre></pre></pre></pre></pre></pre></pre></pre></pre></pre></pre></pre></pre></pre></pre></pre></pre></pre></pre></pre></pre></pre></pre></pre></pre></pre></pre></pre></pre></pre></pre></pre></pre></pre></pre></pre></pre></pre></pre></pre></pre></pre></pre></pre></pre></pre></pre></pre></pre></pre></pre></pre></pre></pre></pre></pre></pre></pre></pre></pre></pre></pre></pre></pre></pre></pre></pre></pre></pre></pre></pre></pre></pre></pre></pre></pre></pre></pre></pre></pre></pre></pre></pre></pre></pre></pre></pre></pre></pre></pre></pre></pre></pre></pre></pre></pre></pre></pre></pre></pre></pre></pre></pre></pre></pre></pre></pre></pre></pre></pre></pre></pre></pre></pre></pre></pre></pre></pre></pre></pre></pre></pre></pre></pre></pre></pre></pre></pre></pre></pre></pre></pre></pre></pre></pre></pre></pre></pre></pre></pre></pre></pre></pre></pre></pre></pre></pre></pre></pre></pre></pre></pre></pre></pre></pre></pre></pre></pre></pre></pre></pre></pre></pre></pre></pre></pre></pre></pre></pre></pre></pre></pre></pre></pre></pre></pre></pre></pre></pre></pre></pre></pre></pre></pre></pre></pre></pre></pre></pre></pre></pre></pre></pre></pre></pre></pre></pre></pre></pre></pre></pre></pre></pre></pre></pre></pre></pre></pre></pre></pre></pre></pre></pre></pre></pre></pre></pre></pre></pre></pre></pre></pre></pre></pre></pre></pre></pre></pre></pre></pre></pre></pre></pre></pre></pre></pre></pre></pre></pre></pre></pre></pre></pre></pre></pre></pre></pre></pre></pre></pre></pre></pre></pre></pre></pre></pre></pre></pre>
MPI_FILE_WRITE_ALL(FH, BUF, COUNT, DATATYPE, STATUS, IERROR) <pre> <pre> <pre> <pre> </pre> </pre> <pre> <pr< td=""></pr<></pre></pre></pre></pre></pre></pre></pre></pre></pre></pre></pre></pre></pre></pre></pre></pre></pre></pre></pre></pre></pre></pre></pre></pre></pre></pre></pre></pre></pre></pre></pre></pre></pre></pre></pre></pre></pre></pre></pre></pre></pre></pre></pre></pre></pre></pre></pre></pre></pre></pre></pre></pre></pre></pre></pre></pre></pre></pre></pre></pre></pre></pre></pre></pre></pre></pre></pre></pre></pre></pre></pre></pre></pre></pre></pre></pre></pre></pre></pre></pre></pre></pre></pre></pre></pre></pre></pre></pre></pre></pre></pre></pre></pre></pre></pre></pre></pre></pre></pre></pre></pre></pre></pre></pre></pre></pre></pre></pre></pre></pre></pre></pre></pre></pre></pre></pre></pre></pre></pre></pre></pre></pre></pre></pre></pre></pre></pre></pre></pre></pre></pre></pre></pre></pre></pre></pre></pre></pre></pre></pre></pre></pre></pre></pre></pre></pre></pre></pre></pre></pre></pre></pre></pre></pre></pre></pre></pre></pre></pre></pre></pre></pre></pre></pre></pre></pre></pre></pre></pre></pre></pre></pre></pre></pre></pre></pre></pre></pre></pre></pre></pre></pre></pre></pre></pre></pre></pre></pre></pre></pre></pre></pre></pre></pre></pre></pre></pre></pre></pre></pre></pre></pre></pre></pre></pre></pre></pre></pre></pre></pre></pre></pre></pre></pre></pre></pre></pre></pre></pre></pre></pre></pre></pre></pre></pre></pre></pre></pre></pre></pre></pre></pre></pre></pre></pre></pre></pre></pre></pre></pre></pre></pre></pre></pre></pre></pre></pre></pre></pre></pre></pre></pre></pre></pre></pre></pre></pre></pre></pre></pre></pre></pre></pre></pre></pre></pre></pre></pre></pre></pre></pre></pre></pre></pre></pre></pre></pre></pre></pre></pre></pre></pre></pre></pre></pre></pre></pre></pre></pre></pre></pre></pre></pre></pre></pre></pre></pre></pre></pre></pre></pre></pre></pre></pre></pre></pre></pre></pre></pre></pre></pre></pre></pre></pre></pre></pre></pre></pre></pre></pre></pre></pre></pre></pre></pre></pre>
<pre>MPI_FILE_WRITE_ALL_BEGIN(FH, BUF, COUNT, DATATYPE, IERROR)</pre>
MPI_FILE_WRITE_ALL_END(FH, BUF, STATUS, IERROR) <type> BUF(*)  INTEGER FH, STATUS(MPI_STATUS_SIZE), IERROR</type>
<pre>MPI_FILE_WRITE_AT(FH, OFFSET, BUF, COUNT, DATATYPE, STATUS, IERROR)</pre>
MPI_FILE_WRITE_AT_ALL(FH, OFFSET, BUF, COUNT, DATATYPE, STATUS, IERROR) <pre><type> BUF(*)</type></pre>

```
1
         INTEGER FH, COUNT, DATATYPE, STATUS(MPI_STATUS_SIZE), IERROR
2
         INTEGER(KIND=MPI_OFFSET_KIND) OFFSET
     MPI_FILE_WRITE_AT_ALL_BEGIN(FH, OFFSET, BUF, COUNT, DATATYPE, IERROR)
         <type> BUF(*)
5
         INTEGER FH, COUNT, DATATYPE, IERROR
6
         INTEGER(KIND=MPI_OFFSET_KIND) OFFSET
7
8
     MPI_FILE_WRITE_AT_ALL_END(FH, BUF, STATUS, IERROR)
9
         <type> BUF(*)
10
         INTEGER FH, STATUS(MPI_STATUS_SIZE), IERROR
11
    MPI_FILE_WRITE_ORDERED(FH, BUF, COUNT, DATATYPE, STATUS, IERROR)
12
         <type> BUF(*)
13
         INTEGER FH, COUNT, DATATYPE, STATUS(MPI_STATUS_SIZE), IERROR
14
15
    MPI_FILE_WRITE_ORDERED_BEGIN(FH, BUF, COUNT, DATATYPE, IERROR)
16
         <type> BUF(*)
17
         INTEGER FH, COUNT, DATATYPE, IERROR
    MPI_FILE_WRITE_ORDERED_END(FH, BUF, STATUS, IERROR)
19
         <type> BUF(*)
20
         INTEGER FH, STATUS(MPI_STATUS_SIZE), IERROR
21
22
     MPI_FILE_WRITE_SHARED(FH, BUF, COUNT, DATATYPE, STATUS, IERROR)
23
         <type> BUF(*)
^{24}
         INTEGER FH, COUNT, DATATYPE, STATUS(MPI_STATUS_SIZE), IERROR
     MPI_REGISTER_DATAREP(DATAREP, READ_CONVERSION_FN, WRITE_CONVERSION_FN,
26
                   DTYPE_FILE_EXTENT_FN, EXTRA_STATE, IERROR)
27
         CHARACTER*(*) DATAREP
28
         EXTERNAL READ_CONVERSION_FN, WRITE_CONVERSION_FN, DTYPE_FILE_EXTENT_FN
29
         INTEGER(KIND=MPI_ADDRESS_KIND) EXTRA_STATE
30
         INTEGER IERROR
31
32
33
     A.3.12 Language Bindings Fortran Bindings
34
35
    MPI_SIZEOF(X, SIZE, IERROR)
36
         <type> X
37
         INTEGER SIZE, IERROR
38
     MPI_TYPE_CREATE_F90_COMPLEX(P, R, NEWTYPE, IERROR)
39
         INTEGER P, R, NEWTYPE, IERROR
40
41
     MPI_TYPE_CREATE_F90_INTEGER(R, NEWTYPE, IERROR)
42
         INTEGER R, NEWTYPE, IERROR
43
    MPI_TYPE_CREATE_F90_REAL(P, R, NEWTYPE, IERROR)
44
         INTEGER P, R, NEWTYPE, IERROR
45
^{46}
     MPI_TYPE_MATCH_SIZE(TYPECLASS, SIZE, TYPE, IERROR)
47
         INTEGER TYPECLASS, SIZE, TYPE, IERROR
```

A.3.13 Profiling Interface Fortran Bindings	1
MPI_PCONTROL(LEVEL)	2
INTEGER LEVEL	4
A.3.14 Deprecated Fortran Bindings	6
	7
<pre>MPI_ADDRESS(LOCATION, ADDRESS, IERROR)</pre>	3
INTEGER ADDRESS, IERROR	1
MPI_ATTR_DELETE(COMM, KEYVAL, IERROR)	1
INTEGER COMM, KEYVAL, IERROR	1
MPI_ATTR_GET(COMM, KEYVAL, ATTRIBUTE_VAL, FLAG, IERROR)	1
INTEGER COMM, KEYVAL, ATTRIBUTE_VAL, IERROR	1
LOGICAL FLAG	1
MPI_ATTR_PUT(COMM, KEYVAL, ATTRIBUTE_VAL, IERROR)	1
INTEGER COMM, KEYVAL, ATTRIBUTE_VAL, IERROR	1
MPI_DUP_FN(OLDCOMM, KEYVAL, EXTRA_STATE, ATTRIBUTE_VAL_IN,	2
ATTRIBUTE_VAL_OUT, FLAG, IERR)	2
<pre>INTEGER OLDCOMM, KEYVAL, EXTRA_STATE, ATTRIBUTE_VAL_IN, ATTRIBUTE_VAL_OUT, IERR</pre>	2
LOGICAL FLAG	2
MPI_ERRHANDLER_CREATE(FUNCTION, ERRHANDLER, IERROR)	2
EXTERNAL FUNCTION	2
INTEGER ERRHANDLER, IERROR	2
MPI_ERRHANDLER_GET(COMM, ERRHANDLER, IERROR)	2
INTEGER COMM, ERRHANDLER, IERROR	3
MPI_ERRHANDLER_SET(COMM, ERRHANDLER, IERROR)	3
INTEGER COMM, ERRHANDLER, IERROR	3
MPI_KEYVAL_CREATE(COPY_FN, DELETE_FN, KEYVAL, EXTRA_STATE, IERROR)	3
EXTERNAL COPY_FN, DELETE_FN	3
INTEGER KEYVAL, EXTRA_STATE, IERROR	3
MPI_KEYVAL_FREE(KEYVAL, IERROR)	3
INTEGER KEYVAL, IERROR	3
MPI_NULL_COPY_FN(OLDCOMM, KEYVAL, EXTRA_STATE, ATTRIBUTE_VAL_IN,	4
ATTRIBUTE_VAL_OUT, FLAG, IERR)	4
<pre>INTEGER OLDCOMM, KEYVAL, EXTRA_STATE, ATTRIBUTE_VAL_IN, ATTRIBUTE_VAL_OUT, IERR</pre>	4
LOGICAL FLAG	4
MPI_NULL_DELETE_FN(COMM, KEYVAL, ATTRIBUTE_VAL, EXTRA_STATE, IERROR)	4
INTEGER COMM, KEYVAL, ATTRIBUTE_VAL, EXTRA_STATE, IERROR	4

2	MPI_TYPE_EXTENT(DATATYPE, EXTENT, IERROR) INTEGER DATATYPE, EXTENT, IERROR
3 4 5 6 7	MPI_TYPE_HINDEXED(COUNT, ARRAY_OF_BLOCKLENGTHS, ARRAY_OF_DISPLACEMENTS, OLDTYPE, NEWTYPE, IERROR) INTEGER COUNT, ARRAY_OF_BLOCKLENGTHS(*), ARRAY_OF_DISPLACEMENTS(*), OLDTYPE, NEWTYPE, IERROR
8 <b>1</b> 9	MPI_TYPE_HVECTOR(COUNT, BLOCKLENGTH, STRIDE, OLDTYPE, NEWTYPE, IERROR) INTEGER COUNT, BLOCKLENGTH, STRIDE, OLDTYPE, NEWTYPE, IERROR
	MPI_TYPE_LB( DATATYPE, DISPLACEMENT, IERROR) INTEGER DATATYPE, DISPLACEMENT, IERROR
3 N 4 5 6 7	API_TYPE_STRUCT(COUNT, ARRAY_OF_BLOCKLENGTHS, ARRAY_OF_DISPLACEMENTS,  ARRAY_OF_TYPES, NEWTYPE, IERROR)  INTEGER COUNT, ARRAY_OF_BLOCKLENGTHS(*), ARRAY_OF_DISPLACEMENTS(*),  ARRAY_OF_TYPES(*), NEWTYPE, IERROR
	MPI_TYPE_UB( DATATYPE, DISPLACEMENT, IERROR) INTEGER DATATYPE, DISPLACEMENT, IERROR
21 22 23 24	SUBROUTINE COPY_FUNCTION(OLDCOMM, KEYVAL, EXTRA_STATE, ATTRIBUTE_VAL_IN, ATTRIBUTE_VAL_OUT, FLAG, IERR) INTEGER OLDCOMM, KEYVAL, EXTRA_STATE, ATTRIBUTE_VAL_IN, ATTRIBUTE_VAL_OUT, IERR LOGICAL FLAG
7 8 9	SUBROUTINE DELETE_FUNCTION(COMM, KEYVAL, ATTRIBUTE_VAL, EXTRA_STATE, IERR) INTEGER COMM, KEYVAL, ATTRIBUTE_VAL, EXTRA_STATE, IERR
0 1 2 3	
4 5	
66 7 88	
9	
2	

## A.4 C++ Bindings (deprecated) A.4.1 Point-to-Point Communication C++ Bindings namespace MPI { {void Attach\_buffer(void\* buffer, int size) (binding deprecated, see Section 15.2) {void Comm::Bsend(const void\* buf, int count, const Datatype& datatype, int dest, int tag) const (binding deprecated, see Section 15.2) } {Prequest Comm::Bsend\_init(const void\* buf, int count, const 12 Datatype& datatype, int dest, int tag) const (binding deprecated, 13 see Section 15.2) } 14 {void Request::Cancel() const (binding deprecated, see Section 15.2) } 15 16 {int Detach\_buffer(void\*& buffer) (binding deprecated, see Section 15.2) } {void Request::Free() (binding deprecated, see Section 15.2) } 18 19 {int Status::Get\_count(const Datatype& datatype) const (binding deprecated, 20 see Section 15.2) } 21 {int Status::Get\_error() const (binding deprecated, see Section 15.2) } 22 23 {int Status::Get\_source() const (binding deprecated, see Section 15.2) } 24 {bool Request::Get\_status() const (binding deprecated, see Section 15.2)} 26 {bool Request::Get\_status(Status& status) const (binding deprecated, see 27 *Section 15.2)* } 28 29 {int Status::Get\_tag() const (binding deprecated, see Section 15.2) } 30 {Request Comm::Ibsend(const void\* buf, int count, const Datatype& datatype, int dest, int tag) const (binding deprecated, see Section 15.2) } 34 {bool Comm::Iprobe(int source, int tag) const (binding deprecated, see 35 *Section 15.2)* } 36 {bool Comm::Iprobe(int source, int tag, Status& status) const (binding 37 deprecated, see Section 15.2) } 38 {Request Comm::Irecv(void\* buf, int count, const Datatype& datatype, int source, int tag) const (binding deprecated, see Section 15.2) } 41 {Request Comm::Irsend(const void\* buf, int count, const 42 Datatype& datatype, int dest, int tag) const (binding deprecated, 43 see Section 15.2) } 44 45 {bool Status::Is\_cancelled() const (binding deprecated, see Section 15.2)} 46 {Request Comm::Isend(const void\* buf, int count, const 47 Datatype& datatype, int dest, int tag) const (binding deprecated,

1 see Section 15.2) } 2 {Request Comm::Issend(const void\* buf, int count, const 3 Datatype& datatype, int dest, int tag) const (binding deprecated, see Section 15.2) } 5 6 {void Comm::Probe(int source, int tag) const (binding deprecated, see *Section 15.2)* } {void Comm:: Probe(int source, int tag, Status& status) const (binding 9 deprecated, see Section 15.2) } 10 11 {void Comm::Recv(void\* buf, int count, const Datatype& datatype, 12 int source, int tag) const (binding deprecated, see Section 15.2) } 13 {void Comm::Recv(void\* buf, int count, const Datatype& datatype, 14 int source, int tag, Status& status) const (binding deprecated, 15 see Section 15.2) } 16 {Prequest Comm::Recv\_init(void\* buf, int count, const Datatype& datatype, 18 int source, int tag) const (binding deprecated, see Section 15.2) } 19 {void Comm::Rsend(const void\* buf, int count, const Datatype& datatype, 20 int dest, int tag) const (binding deprecated, see Section 15.2) } 21 22 {Prequest Comm::Rsend\_init(const void\* buf, int count, const 23 Datatype& datatype, int dest, int tag) const (binding deprecated, 24 see Section 15.2) } {void Comm::Send(const void\* buf, int count, const Datatype& datatype, 26 int dest, int tag) const (binding deprecated, see Section 15.2) } 27 28 {Prequest Comm::Send\_init(const void\* buf, int count, const 29 Datatype& datatype, int dest, int tag) const (binding deprecated, 30 see Section 15.2) } 31 {void Comm::Sendrecv(const void \*sendbuf, int sendcount, const Datatype& sendtype, int dest, int sendtag, void \*recvbuf, 33 34 int recvcount, const Datatype& recvtype, int source, int recvtag) const (binding deprecated, see Section 15.2) } 35 36 {void Comm::Sendrecv(const void \*sendbuf, int sendcount, const 37 Datatype& sendtype, int dest, int sendtag, void \*recvbuf, 38 int recvcount, const Datatype& recvtype, int source, 39 int recvtag, Status& status) const (binding deprecated, see *Section 15.2)* } 41 42 {void Comm::Sendrecv\_replace(void\* buf, int count, const Datatype& datatype, int dest, int sendtag, int source, 43 int recvtag) const (binding deprecated, see Section 15.2) } 44 45 {void Comm::Sendrecv\_replace(void\* buf, int count, const 46 Datatype& datatype, int dest, int sendtag, int source, 47 int recvtag, Status& status) const (binding deprecated, see

```
Section 15.2) }
{void Status::Set_error(int error) (binding deprecated, see Section 15.2) }
{void Status::Set_source(int source) (binding deprecated, see Section 15.2) }
{void Status::Set_tag(int tag) (binding deprecated, see Section 15.2)}
{void Comm::Ssend(const void* buf, int count, const Datatype& datatype,
            int dest, int tag) const (binding deprecated, see Section 15.2) }
{Prequest Comm::Ssend_init(const void* buf, int count, const
            Datatype& datatype, int dest, int tag) const (binding deprecated,
                                                                                      11
            see Section 15.2) }
                                                                                      12
                                                                                      13
{void Prequest::Start() (binding deprecated, see Section 15.2) }
                                                                                      14
{static void Prequest::Startall(int count, Prequest array_of_requests[])
                                                                                      15
            (binding deprecated, see Section 15.2) }
                                                                                      16
                                                                                      17
{bool Request::Test() (binding deprecated, see Section 15.2) }
                                                                                      18
\{bool\ Request:: Test(Status\&\ status)\ (binding\ deprecated,\ see\ Section\ 15.2)\ \}
                                                                                      19
                                                                                      20
{static bool Request::Testall(int count, Request array_of_requests[])
                                                                                      21
            (binding deprecated, see Section 15.2) }
                                                                                      22
{static bool Request::Testall(int count, Request array_of_requests[],
                                                                                      23
            Status array_of_statuses[]) (binding deprecated, see Section 15.2) }
                                                                                      24
{static bool Request::Testany(int count, Request array_of_requests[],
                                                                                      26
            int& index) (binding deprecated, see Section 15.2) }
                                                                                      27
{static bool Request::Testany(int count, Request array_of_requests[],
                                                                                      28
            int& index, Status& status) (binding deprecated, see Section 15.2) }
                                                                                      29
                                                                                      30
{static int Request::Testsome(int incount, Request array_of_requests[],
                                                                                      31
            int array_of_indices[]) (binding deprecated, see Section 15.2) }
                                                                                      33
{static int Request::Testsome(int incount, Request array_of_requests[],
            int array_of_indices[], Status array_of_statuses[]) (binding
                                                                                      34
            deprecated, see Section 15.2) }
                                                                                      35
                                                                                      36
{void Request::Wait() (binding deprecated, see Section 15.2) }
                                                                                      37
                                                                                      38
\{\text{void Request::Wait(Status\& status)} \ (binding deprecated, see Section 15.2) \}
                                                                                      39
{static void Request::Waitall(int count, Request array_of_requests[])
             (binding deprecated, see Section 15.2) }
                                                                                      41
                                                                                      42
{static void Request::Waitall(int count, Request array_of_requests[],
                                                                                      43
            Status array_of_statuses[]) (binding deprecated, see Section 15.2) }
                                                                                      44
{static int Request::Waitany(int count, Request array_of_requests[])
                                                                                      45
             (binding deprecated, see Section 15.2) }
                                                                                      46
                                                                                      47
```

```
1
       {static int Request::Waitany(int count, Request array_of_requests[],
2
                   Status& status) (binding deprecated, see Section 15.2) }
3
       {static int Request::Waitsome(int incount, Request array_of_requests[],
                    int array_of_indices[]) (binding deprecated, see Section 15.2) }
5
6
       {static int Request::Waitsome(int incount, Request array_of_requests[],
                    int array_of_indices[], Status array_of_statuses[]) (binding)
8
                    deprecated, see Section 15.2) }
9
10
     };
11
12
     A.4.2 Datatypes C++ Bindings
13
14
     namespace MPI {
15
16
       {void Datatype::Commit() (binding deprecated, see Section 15.2) }
17
       {Datatype Datatype::Create_contiguous(int count) const (binding deprecated,
18
                   see Section 15.2) }
19
20
       {Datatype Datatype::Create_darray(int size, int rank, int ndims,
21
                   const int array_of_gsizes[], const int array_of_distribs[],
22
                   const int array_of_dargs[], const int array_of_psizes[],
23
                   int order) const (binding deprecated, see Section 15.2) }
24
       {Datatype Datatype::Create_hindexed(int count,
                   const int array_of_blocklengths[],
26
                   const Aint array_of_displacements[]) const (binding deprecated,
27
                   see Section 15.2) }
28
29
       {Datatype Datatype::Create_hvector(int count, int blocklength, Aint
30
                   stride) const (binding deprecated, see Section 15.2) }
31
       {Datatype Datatype::Create_indexed(int count,
32
                   const int array_of_blocklengths[],
33
                   const int array_of_displacements[]) const (binding deprecated, see
34
                   Section 15.2) }
35
36
       {Datatype Datatype::Create_indexed_block(int count, int blocklength,
37
                   const int array_of_displacements[]) const (binding deprecated, see
38
                   Section 15.2) }
39
       {Datatype Datatype::Create_resized(const Aint lb, const Aint extent)
                   const (binding deprecated, see Section 15.2) }
41
42
       {static Datatype Datatype::Create_struct(int count,
43
                   const int array_of_blocklengths[], const Aint
44
                   array_of_displacements[], const Datatype array_of_types[])
45
                    (binding deprecated, see Section 15.2) }
46
       {Datatype Datatype::Create_subarray(int ndims,
47
                   const int array_of_sizes[], const int array_of_subsizes[],
```

```
const int array_of_starts[], int order) const (binding
                                                                                       2
              deprecated, see Section 15.2) }
  {Datatype Datatype::Create_vector(int count, int blocklength, int stride)
              const (binding deprecated, see Section 15.2) }
  {Datatype Datatype::Dup() const (binding deprecated, see Section 15.2) }
  {void Datatype::Free() (binding deprecated, see Section 15.2)}
  {Aint Get_address(void* location) (binding deprecated, see Section 15.2)}
  {void Datatype::Get_contents(int max_integers, int max_addresses,
                                                                                      11
              int max_datatypes, int array_of_integers[],
                                                                                      12
              Aint array_of_addresses[], Datatype array_of_datatypes[])
                                                                                      13
              const (binding deprecated, see Section 15.2) }
                                                                                      14
                                                                                      15
  {int Status::Get_elements(const Datatype& datatype) const (binding
                                                                                      16
              deprecated, see Section 15.2) }
  {void Datatype::Get_envelope(int& num_integers, int& num_addresses,
                                                                                      18
              int& num_datatypes, int& combiner) const (binding deprecated, see
                                                                                      19
              Section 15.2) }
                                                                                      20
                                                                                      21
  {void Datatype::Get_extent(Aint& lb, Aint& extent) const (binding deprecated,
                                                                                      22
              see Section 15.2)
                                                                                      23
  {int Datatype::Get_size() const (binding deprecated, see Section 15.2)}
                                                                                      24
  {void Datatype::Get_true_extent(Aint& true_lb, Aint& true_extent) const
                                                                                      26
              (binding deprecated, see Section 15.2) }
                                                                                      27
  {void Datatype::Pack(const void* inbuf, int incount, void *outbuf,
                                                                                      28
              int outsize, int& position, const Comm &comm) const (binding
                                                                                      29
              deprecated, see Section 15.2) }
                                                                                      30
                                                                                      31
  {void Datatype::Pack_external(const char* datarep, const void* inbuf,
              int incount, void* outbuf, Aint outsize, Aint& position) const
                                                                                      33
              (binding deprecated, see Section 15.2) }
                                                                                      34
  {Aint Datatype::Pack_external_size(const char* datarep, int incount)
                                                                                      35
              const (binding deprecated, see Section 15.2) }
                                                                                      36
                                                                                      37
  {int Datatype::Pack_size(int incount, const Comm& comm) const (binding
                                                                                      38
              deprecated, see Section 15.2) }
  {void Datatype::Unpack(const void* inbuf, int insize, void *outbuf,
                                                                                      41
              int outcount, int& position, const Comm& comm) const (binding
                                                                                      42
              deprecated, see Section 15.2) }
                                                                                      43
  {void Datatype::Unpack_external(const char* datarep, const void* inbuf,
                                                                                      44
              Aint insize, Aint& position, void* outbuf, int outcount) const
                                                                                      45
              (binding deprecated, see Section 15.2) }
                                                                                      46
                                                                                      47
};
                                                                                      48
```

```
1
     A.4.3 Collective Communication C++ Bindings
2
     namespace MPI {
3
4
       {void Comm::Allgather(const void* sendbuf, int sendcount, const
5
                   Datatype& sendtype, void* recvbuf, int recvcount,
6
                   const Datatype& recvtype) const = 0 (binding deprecated, see
                   Section 15.2) }
       {void Comm::Allgatherv(const void* sendbuf, int sendcount, const
9
                   Datatype& sendtype, void* recvbuf, const int recvcounts[],
10
                   const int displs[], const Datatype& recvtype) const = 0
11
                    (binding deprecated, see Section 15.2) }
12
13
       {void Comm::Allreduce(const void* sendbuf, void* recvbuf, int count,
14
                   const Datatype& datatype, const Op& op) const = 0 (binding
15
                   deprecated, see Section 15.2) }
16
       {void Comm::Alltoall(const void* sendbuf, int sendcount, const
17
                   Datatype& sendtype, void* recvbuf, int recvcount,
                   const Datatype& recvtype) const = 0 (binding deprecated, see
19
                   Section 15.2) }
20
21
       {void Comm::Alltoallv(const void* sendbuf, const int sendcounts[],
22
                   const int sdispls[], const Datatype& sendtype, void* recvbuf,
23
                   const int recvcounts[], const int rdispls[],
24
                   const Datatype& recvtype) const = 0 (binding deprecated, see
                   Section 15.2) }
26
       {void Comm::Alltoallw(const void* sendbuf, const int sendcounts[], const
27
                   int sdispls[], const Datatype sendtypes[], void* recvbuf,
28
                   const int recvcounts[], const int rdispls[], const Datatype
29
                   recvtypes[]) const = 0 (binding deprecated, see Section 15.2) }
30
       \{\text{void Comm}:: Barrier() const = 0 (binding deprecated, see Section 15.2)} \}
32
       {void Comm::Bcast(void* buffer, int count, const Datatype& datatype,
33
34
                   int root) const = 0 (binding deprecated, see Section 15.2) }
35
       {void Intracomm::Exscan(const void* sendbuf, void* recvbuf, int count,
36
                   const Datatype& datatype, const Op& op) const (binding
37
                   deprecated, see Section 15.2) }
38
39
       {void Op::Free() (binding deprecated, see Section 15.2)}
       {void Comm::Gather(const void* sendbuf, int sendcount, const
                   Datatype& sendtype, void* recvbuf, int recvcount,
                   const Datatype& recvtype, int root) const = 0 (binding
43
                   deprecated, see Section 15.2) }
44
45
       {void Comm::Gatherv(const void* sendbuf, int sendcount, const
                   Datatype& sendtype, void* recvbuf, const int recvcounts[],
47
                   const int displs[], const Datatype& recvtype, int root)
                   const = 0 (binding deprecated, see Section 15.2) }
```

```
{void Op::Init(User_function* function, bool commute) (binding deprecated,
              see Section 15.2) }
  {bool Op::Is_commutative() const (binding deprecated, see Section 15.2) }
  {void Comm::Reduce(const void* sendbuf, void* recvbuf, int count,
              const Datatype& datatype, const Op& op, int root) const = 0
              (binding deprecated, see Section 15.2) }
  {void Op::Reduce_local(const void* inbuf, void* inoutbuf, int count,
              const Datatype& datatype) const (binding deprecated, see
              Section 15.2) }
                                                                                      11
                                                                                      12
  {void Comm::Reduce_scatter(const void* sendbuf, void* recvbuf,
                                                                                      13
              int recvcounts[], const Datatype& datatype, const Op& op)
                                                                                      14
              const = 0 (binding deprecated, see Section 15.2) }
                                                                                      15
  {void Comm::Reduce_scatter_block(const void* sendbuf, void* recvbuf,
                                                                                      16
              int recvcount, const Datatype& datatype, const Op& op)
              const = 0 (binding deprecated, see Section 15.2) }
                                                                                      18
                                                                                      19
  {void Intracomm::Scan(const void* sendbuf, void* recvbuf, int count,
                                                                                      20
              const Datatype& datatype, const Op& op) const (binding
                                                                                      21
              deprecated, see Section 15.2) }
                                                                                      22
  {void Comm::Scatter(const void* sendbuf, int sendcount, const
                                                                                      23
              Datatype& sendtype, void* recvbuf, int recvcount,
                                                                                      24
              const Datatype& recvtype, int root) const = 0 (binding
              deprecated, see Section 15.2) }
                                                                                      26
                                                                                      27
  {void Comm::Scatterv(const void* sendbuf, const int sendcounts[],
                                                                                      28
              const int displs[], const Datatype& sendtype, void* recvbuf,
                                                                                      29
              int recvcount, const Datatype& recvtype, int root) const = 0
                                                                                      30
              (binding deprecated, see Section 15.2) }
                                                                                      31
};
                                                                                      33
                                                                                      34
A.4.4 Groups, Contexts, Communicators, and Caching C++ Bindings
                                                                                      35
                                                                                      36
namespace MPI {
                                                                                      37
                                                                                      38
  {Comm& Comm::Clone() const = 0 (binding deprecated, see Section 15.2)}
                                                                                      39
  {Cartcomm& Cartcomm::Clone() const (binding deprecated, see Section 15.2)}
                                                                                      41
  {Distgraphcomm& Distgraphcomm::Clone() const (binding deprecated, see
                                                                                      42
              Section 15.2) }
                                                                                      43
  {Graphcomm& Graphcomm::Clone() const (binding deprecated, see Section 15.2) }
                                                                                      44
                                                                                      45
  {Intercomm& Intercomm::Clone() const (binding deprecated, see Section 15.2)}
                                                                                      46
  \{Intracomm \& Intracomm::Clone() const (binding deprecated, see Section 15.2)\}
                                                                                      47
                                                                                      48
```

```
1
       {static int Comm::Compare(const Comm& comm1, const Comm& comm2) (binding
2
                    deprecated, see Section 15.2) }
3
       {static int Group::Compare(const Group& group1, const Group& group2)
                    (binding deprecated, see Section 15.2) }
5
6
       {Intracomm Intracomm:: Create(const Group& group) const (binding deprecated,
                    see Section 15.2) }
       {Intercomm Intercomm::Create(const Group& group) const (binding deprecated,
9
                    see Section 15.2) }
10
11
       {Intercomm Intracomm::Create_intercomm(int local_leader, const
12
                    Comm& peer_comm, int remote_leader, int tag) const (binding
13
                    deprecated, see Section 15.2) }
14
       {static int Comm::Create_keyval(Comm::Copy_attr_function*
15
                    comm_copy_attr_fn,
16
                    Comm::Delete_attr_function* comm_delete_attr_fn,
17
                    void* extra_state) (binding deprecated, see Section 15.2) }
18
19
       {static int Datatype::Create_keyval(Datatype::Copy_attr_function*
20
                    type_copy_attr_fn, Datatype::Delete_attr_function*
21
                    type_delete_attr_fn, void* extra_state) (binding deprecated, see
22
                    Section 15.2)
23
       {static int Win::Create_keyval(Win::Copy_attr_function* win_copy_attr_fn,
24
                    Win::Delete_attr_function* win_delete_attr_fn,
                    void* extra_state) (binding deprecated, see Section 15.2) }
26
27
       {void Comm::Delete_attr(int comm_keyval) (binding deprecated, see Section 15.2) }
28
       {void Datatype::Delete_attr(int type_keyval) (binding deprecated, see
29
                    Section 15.2) }
30
31
       \{\text{void Win}:: Delete\_attr(int win\_keyval) (binding deprecated, see Section 15.2)} \}
32
       {static Group Group::Difference(const Group& group1, const Group& group2)
33
34
                    (binding deprecated, see Section 15.2) }
35
       {Cartcomm Cartcomm::Dup() const (binding deprecated, see Section 15.2) }
36
       {Distgraphcomm Distgraphcomm::Dup() const (binding deprecated, see Section 15.2)
37
38
39
       {Graphcomm Graphcomm::Dup() const (binding deprecated, see Section 15.2)}
40
41
       {Intercomm Intercomm::Dup() const (binding deprecated, see Section 15.2)}
42
       {Intracomm Intracomm::Dup() const (binding deprecated, see Section 15.2)}
43
44
       {Group Group::Excl(int n, const int ranks[]) const (binding deprecated, see
45
                    Section 15.2) }
46
       {void Comm::Free() (binding deprecated, see Section 15.2)}
47
```

11

12

13

14 15

16

17

18 19

20

21

22

23 24

26

27 28

29

30

31

33 34

35

36 37

38

41 42

43

44

45 46

```
{void Group::Free() (binding deprecated, see Section 15.2)}
{static void Comm::Free_keyval(int& comm_keyval) (binding deprecated, see
            Section 15.2)
{static void Datatype::Free_keyval(int& type_keyval) (binding deprecated, see
            Section 15.2) }
{static void Win::Free_keyval(int& win_keyval) (binding deprecated, see
            Section 15.2) }
{bool Comm::Get_attr(int comm_keyval, void* attribute_val) const (binding
            deprecated, see Section 15.2) }
{bool Datatype::Get_attr(int type_keyval, void* attribute_val) const
            (binding deprecated, see Section 15.2) }
{bool Win::Get_attr(int win_keyval, void* attribute_val) const (binding
            deprecated, see Section 15.2) }
{Group Comm::Get_group() const (binding deprecated, see Section 15.2) }
{void Comm::Get_name(char* comm_name, int& resultlen) const (binding
            deprecated, see Section 15.2) }
{void Datatype::Get_name(char* type_name, int& resultlen) const (binding
            deprecated, see Section 15.2) }
{void Win::Get_name(char* win_name, int& resultlen) const (binding
            deprecated, see Section 15.2) }
{int Comm::Get_rank() const (binding deprecated, see Section 15.2) }
{int Group::Get_rank() const (binding deprecated, see Section 15.2) }
{Group Intercomm::Get_remote_group() const (binding deprecated, see
            Section 15.2) }
{int Intercomm::Get_remote_size() const (binding deprecated, see Section 15.2) }
{int Comm::Get_size() const (binding deprecated, see Section 15.2) }
{int Group::Get_size() const (binding deprecated, see Section 15.2) }
{Group Group::Incl(int n, const int ranks[]) const (binding deprecated, see
            Section 15.2) }
{static Group Group::Intersect(const Group& group1, const Group& group2)
            (binding deprecated, see Section 15.2) }
{bool Comm::Is_inter() const (binding deprecated, see Section 15.2)}
{Intracomm Intercomm::Merge(bool high) const (binding deprecated, see
            Section 15.2) }
{Group Group::Range_excl(int n, const int ranges[][3]) const (binding
            deprecated, see Section 15.2) }
```

```
1
       {Group Group::Range_incl(int n, const int ranges[][3]) const (binding
2
                    deprecated, see Section 15.2) }
3
       {void Comm::Set_attr(int comm_keyval, const void* attribute_val) const
                    (binding deprecated, see Section 15.2) }
5
6
       {void Datatype::Set_attr(int type_keyval, const void* attribute_val)
                    (binding deprecated, see Section 15.2) }
       {void Win::Set_attr(int win_keyval, const void* attribute_val) (binding
9
                    deprecated, see Section 15.2) }
10
11
       {void Comm::Set_name(const char* comm_name) (binding deprecated, see
12
                    Section 15.2) }
13
       {void Datatype::Set_name(const char* type_name) (binding deprecated, see
14
                    Section 15.2) }
15
16
       {void Win::Set_name(const char* win_name) (binding deprecated, see Section 15.2)
17
18
       {Intercomm Intercomm::Split(int color, int key) const (binding deprecated,
19
                    see Section 15.2) }
20
21
       {Intracomm Intracomm::Split(int color, int key) const (binding deprecated,
22
                    see Section 15.2) }
23
       {static void Group::Translate_ranks (const Group& group1, int n,
24
                    const int ranks1[], const Group& group2, int ranks2[]) (binding
                    deprecated, see Section 15.2) }
26
27
       {static Group Group::Union(const Group& group1, const Group& group2)
28
                    (binding deprecated, see Section 15.2) }
29
30
     };
31
32
     A.4.5 Process Topologies C++ Bindings
33
34
     namespace MPI {
35
36
       {void Compute_dims(int nnodes, int ndims, int dims[]) (binding deprecated,
37
                    see Section 15.2) }
38
       {Cartcomm Intracomm::Create_cart(int ndims, const int dims[],
39
                    const bool periods[], bool reorder) const (binding deprecated, see
                    Section 15.2) }
41
42
       {Graphcomm Intracomm::Create_graph(int nnodes, const int index[],
43
                    const int edges[], bool reorder) const (binding deprecated, see
44
                    Section 15.2) }
45
       {Distgraphcomm Intracomm::Dist_graph_create(int n, const int sources[],
46
47
                    const int degrees[], const int destinations[],
```

6

9

15

16

17

26

45

46 47

```
const int weights[], const Info& info, bool reorder) const
            (binding deprecated, see Section 15.2) }
{Distgraphcomm Intracomm::Dist_graph_create(int n, const int sources[],
            const int degrees[], const int destinations[],
            const Info& info, bool reorder) const (binding deprecated, see
            Section 15.2)
{Distgraphcomm Intracomm::Dist_graph_create_adjacent(int indegree,
            const int sources[], const int sourceweights[], int outdegree,
            const int destinations[], const int destweights[],
                                                                                   11
            const Info% info, bool reorder) const (binding deprecated, see
                                                                                   12
            Section 15.2) }
                                                                                   13
{Distgraphcomm Intracomm::Dist_graph_create_adjacent(int indegree,
                                                                                   14
            const int sources[], int outdegree, const int destinations[],
            const Info% info, bool reorder) const (binding deprecated, see
            Section 15.2) }
                                                                                   18
{int Cartcomm::Get_cart_rank(const int coords[]) const (binding deprecated,
                                                                                   19
            see Section 15.2) }
                                                                                   20
{void Cartcomm::Get_coords(int rank, int maxdims, int coords[]) const
                                                                                   21
            (binding deprecated, see Section 15.2) }
                                                                                   22
                                                                                   23
{int Cartcomm::Get_dim() const (binding deprecated, see Section 15.2) }
                                                                                   24
{void Graphcomm::Get_dims(int nnodes[], int nedges[]) const (binding
            deprecated, see Section 15.2) }
                                                                                   27
{void Distgraphcomm::Get_dist_neighbors(int maxindegree, int sources[],
                                                                                   28
            int sourceweights[], int maxoutdegree, int destinations[],
                                                                                   29
            int destweights[]) (binding deprecated, see Section 15.2) }
                                                                                   30
{void Distgraphcomm::Get_dist_neighbors_count(int rank, int indegree[],
                                                                                   31
            int outdegree[], bool& weighted) const (binding deprecated, see
            Section 15.2) }
                                                                                   33
                                                                                   34
{void Graphcomm::Get_neighbors(int rank, int maxneighbors, int
                                                                                   35
            neighbors[]) const (binding deprecated, see Section 15.2) }
                                                                                   36
{int Graphcomm::Get_neighbors_count(int rank) const (binding deprecated, see
                                                                                   37
            Section 15.2)
                                                                                   38
                                                                                   39
{void Cartcomm::Get_topo(int maxdims, int dims[], bool periods[],
            int coords[]) const (binding deprecated, see Section 15.2) }
                                                                                   41
{void Graphcomm::Get_topo(int maxindex, int maxedges, int index[],
                                                                                   42
            int edges[]) const (binding deprecated, see Section 15.2) }
                                                                                   43
                                                                                   44
{int Comm::Get_topology() const (binding deprecated, see Section 15.2) }
{int Cartcomm:: Map(int ndims, const int dims[], const bool periods[])
            const (binding deprecated, see Section 15.2) }
```

```
1
        {int Graphcomm::Map(int nnodes, const int index[], const int edges[])
2
                     const (binding deprecated, see Section 15.2) }
3
        {void Cartcomm::Shift(int direction, int disp, int& rank_source,
                     int& rank_dest) const (binding deprecated, see Section 15.2) }
5
6
        {Cartcomm Cartcomm::Sub(const bool remain_dims[]) const (binding deprecated,
7
                     see Section 15.2) }
8
9
     };
10
11
     A.4.6 MPI Environmenta Management C++ Bindings
12
13
     namespace MPI {
14
15
        {void Comm:: Abort(int errorcode) (binding deprecated, see Section 15.2)}
16
        {int Add_error_class() (binding deprecated, see Section 15.2) }
17
18
        {int Add_error_code(int errorclass) (binding deprecated, see Section 15.2)}
19
        {void Add_error_string(int errorcode, const char* string) (binding
20
                     deprecated, see Section 15.2) }
21
22
        {void* Alloc_mem(Aint size, const Info& info) (binding deprecated, see
23
                     Section 15.2)
24
        {void Comm::Call_errhandler(int errorcode) const (binding deprecated, see
25
                     Section 15.2) }
26
27
        {void File::Call_errhandler(int errorcode) const (binding deprecated, see
28
                     Section 15.2)
29
        {void Win::Call_errhandler(int errorcode) const (binding deprecated, see
30
                     Section 15.2) }
31
        {static Errhandler Comm::Create_errhandler(Comm::Errhandler_function*
33
                     function) (binding deprecated, see Section 15.2) }
34
        {static Errhandler File::Create_errhandler(File::Errhandler_function*
35
                     function) (binding deprecated, see Section 15.2) }
36
37
        {static Errhandler Win::Create_errhandler(Win::Errhandler_function*
38
                     function) (binding deprecated, see Section 15.2) }
39
        {void Finalize() (binding deprecated, see Section 15.2) }
40
41
        {void Errhandler::Free() (binding deprecated, see Section 15.2)}
42
        {void Free_mem(void *base) (binding deprecated, see Section 15.2) }
43
44
        \{\texttt{Errhandler Comm}: \texttt{Get\_errhandler}() \ \texttt{const} \ (binding \ deprecated, see \ Section \ 15.2) \ \}
45
46
        \{\texttt{Errhandler File::Get\_errhandler()} \ \texttt{const} \ (binding \ deprecated, see \ Section \ 15.2) \ \}
47
        {Errhandler Win::Get_errhandler() const (binding deprecated, see Section 15.2) }
48
```

```
{int Get_error_class(int errorcode) (binding deprecated, see Section 15.2)}
  {void Get_error_string(int errorcode, char* name, int& resultlen) (binding
               deprecated, see Section 15.2) }
                                                                                          4
  {void Get_processor_name(char* name, int& resultlen) (binding deprecated, see
               Section 15.2) }
  {void Get_version(int& version, int& subversion) (binding deprecated, see
               Section 15.2)
  {void Init() (binding deprecated, see Section 15.2)}
                                                                                          11
  {void Init(int& argc, char**& argv) (binding deprecated, see Section 15.2) }
                                                                                          12
                                                                                          13
  {bool Is_finalized() (binding deprecated, see Section 15.2) }
                                                                                          14
  {bool Is_initialized() (binding deprecated, see Section 15.2)}
                                                                                          15
                                                                                          16
  {void Comm::Set_errhandler(const Errhandler& errhandler) (binding deprecated,
                                                                                          17
               see Section 15.2) }
                                                                                          18
  {void File::Set_errhandler(const Errhandler& errhandler) (binding deprecated,
                                                                                          19
               see Section 15.2) }
                                                                                          20
                                                                                          21
  {void Win::Set_errhandler(const Errhandler& errhandler) (binding deprecated,
                                                                                          22
               see Section 15.2) }
                                                                                          23
  {double Wtick() (binding deprecated, see Section 15.2) }
                                                                                          24
  {double Wtime() (binding deprecated, see Section 15.2) }
                                                                                          26
                                                                                          27
};
                                                                                          28
                                                                                          29
       The Info Object C++ Bindings
                                                                                          30
namespace MPI {
                                                                                          33
  {static Info Info::Create() (binding deprecated, see Section 15.2) }
                                                                                          34
  {void Info::Delete(const char* key) (binding deprecated, see Section 15.2) }
                                                                                          35
                                                                                          36
  {Info Info::Dup() const (binding deprecated, see Section 15.2) }
                                                                                          37
  {void Info::Free() (binding deprecated, see Section 15.2) }
                                                                                          38
  {bool Info::Get(const char* key, int valuelen, char* value) const (binding
               deprecated, see Section 15.2) }
                                                                                          41
                                                                                          42
  {int Info::Get_nkeys() const (binding deprecated, see Section 15.2) }
                                                                                          43
  {void Info::Get_nthkey(int n, char* key) const (binding deprecated, see
                                                                                          44
               Section 15.2) }
                                                                                          45
                                                                                          46
  \{ 	ext{bool Info::Get\_valuelen(const char* key, int\& valuelen) const } (binding) \}
               deprecated, see Section 15.2) }
                                                                                          48
```

```
1
       {void Info::Set(const char* key, const char* value) (binding deprecated, see
2
                    Section 15.2)
3
4
     };
5
6
     A.4.8 Process Creation and Management C++ Bindings
7
8
     namespace MPI {
9
10
       {Intercomm Intracomm::Accept(const char* port_name, const Info& info,
11
                    int root) const (binding deprecated, see Section 15.2) }
12
       {void Close_port(const char* port_name) (binding deprecated, see Section 15.2) }
13
14
       {Intercomm Intracomm::Connect(const char* port_name, const Info& info,
15
                    int root) const (binding deprecated, see Section 15.2) }
16
       {void Comm::Disconnect() (binding deprecated, see Section 15.2) }
17
18
       {static Intercomm Comm::Get_parent() (binding deprecated, see Section 15.2) }
19
       {static Intercomm Comm::Join(const int fd) (binding deprecated, see
20
                    Section 15.2) }
21
22
       {void Lookup_name(const char* service_name, const Info& info,
23
                    char* port_name) (binding deprecated, see Section 15.2) }
24
       {void Open_port(const Info& info, char* port_name) (binding deprecated, see
25
                    Section 15.2) }
26
27
       {void Publish_name(const char* service_name, const Info& info,
28
                    const char* port_name) (binding deprecated, see Section 15.2) }
29
       {Intercomm Intracomm::Spawn(const char* command, const char* argv[],
30
                    int maxprocs, const Info& info, int root) const (binding
31
                    deprecated, see Section 15.2) }
32
33
       {Intercomm Intracomm::Spawn(const char* command, const char* argv[],
34
                    int maxprocs, const Info& info, int root,
35
                    int array_of_errcodes[]) const (binding deprecated, see
36
                    Section 15.2) }
37
       {Intercomm Intracomm::Spawn_multiple(int count,
38
                    const char* array_of_commands[], const char** array_of_argv[],
39
                    const int array_of_maxprocs[], const Info array_of_info[],
                    int root) (binding deprecated, see Section 15.2) }
41
42
       {Intercomm Intracomm::Spawn_multiple(int count,
43
                    const char* array_of_commands[], const char** array_of_argv[],
44
                    const int array_of_maxprocs[], const Info array_of_info[],
45
                    int root, int array_of_errcodes[]) (binding deprecated, see
46
                    Section 15.2)
47
```

```
{void Unpublish_name(const char* service_name, const Info& info,
                                                                                       2
              const char* port_name) (binding deprecated, see Section 15.2) }
};
A.4.9 One-Sided Communications C++ Bindings
namespace MPI {
  {void Win::Accumulate(const void* origin_addr, int origin_count, const
                                                                                       11
              Datatype& origin_datatype, int target_rank, Aint target_disp,
              int target_count, const Datatype& target_datatype, const Op&
                                                                                       12
              op) const (binding deprecated, see Section 15.2) }
                                                                                       13
                                                                                      14
  {void Win::Complete() const (binding deprecated, see Section 15.2) }
                                                                                       15
                                                                                       16
  {static Win Win::Create(const void* base, Aint size, int disp_unit, const
                                                                                       17
              Info& info, const Intracomm& comm) (binding deprecated, see
                                                                                       18
              Section 15.2) }
                                                                                       19
  {void Win::Fence(int assert) const (binding deprecated, see Section 15.2) }
                                                                                      20
                                                                                      21
  {void Win::Free() (binding deprecated, see Section 15.2) }
                                                                                      22
  {void Win::Get(void *origin_addr, int origin_count, const Datatype&
                                                                                      23
              origin_datatype, int target_rank, Aint target_disp, int
                                                                                       24
              target_count, const Datatype& target_datatype) const (binding
              deprecated, see Section 15.2) }
                                                                                       26
                                                                                       27
  {Group Win::Get_group() const (binding deprecated, see Section 15.2)}
                                                                                       28
  {void Win::Lock(int lock_type, int rank, int assert) const (binding
                                                                                      29
              deprecated, see Section 15.2) }
                                                                                       30
                                                                                       31
  {void Win::Post(const Group& group, int assert) const (binding deprecated.
              see Section 15.2) }
  {void Win::Put(const void* origin_addr, int origin_count, const Datatype&
                                                                                      34
              origin_datatype, int target_rank, Aint target_disp, int
                                                                                      35
              target_count, const Datatype& target_datatype) const (binding
                                                                                      36
              deprecated, see Section 15.2) }
                                                                                      37
                                                                                       38
  {void Win::Start(const Group& group, int assert) const (binding deprecated,
                                                                                       39
              see Section 15.2) }
  {bool Win::Test() const (binding deprecated, see Section 15.2) }
                                                                                      41
                                                                                      42
  {void Win::Unlock(int rank) const (binding deprecated, see Section 15.2) }
                                                                                       43
  {void Win::Wait() const (binding deprecated, see Section 15.2) }
                                                                                       44
                                                                                       45
                                                                                       46
};
                                                                                       47
```

```
1
     A.4.10 External Interfaces C++ Bindings
2
     namespace MPI {
3
4
       {void Grequest::Complete() (binding deprecated, see Section 15.2) }
5
6
       {int Init_thread(int required) (binding deprecated, see Section 15.2)}
        {int Init_thread(int& argc, char**& argv, int required) (binding deprecated,
8
                    see Section 15.2) }
9
10
        {bool Is_thread_main() (binding deprecated, see Section 15.2)}
11
       {int Query_thread() (binding deprecated, see Section 15.2) }
12
13
       {void Status::Set_cancelled(bool flag) (binding deprecated, see Section 15.2) }
14
       {void Status::Set_elements(const Datatype& datatype, int count) (binding
15
                    deprecated, see Section 15.2) }
16
17
       {static Grequest Grequest::Start(const Grequest::Query_function*
18
                    query_fn, const Grequest::Free_function* free_fn,
19
                    const Grequest::Cancel_function* cancel_fn, void *extra_state)
20
                     (binding deprecated, see Section 15.2) }
21
22
     };
23
24
     A.4.11 I/O C++ Bindings
25
26
     namespace MPI {
27
28
       {void File::Close() (binding deprecated, see Section 15.2) }
29
       {static void File::Delete(const char* filename, const Info& info) (binding
30
                    deprecated, see Section 15.2) }
31
32
       {int File::Get_amode() const (binding deprecated, see Section 15.2) }
33
       {bool File::Get_atomicity() const (binding deprecated, see Section 15.2)}
34
35
        {Offset File::Get_byte_offset(const Offset disp) const (binding deprecated,
36
                    see Section 15.2) }
37
        {Group File::Get_group() const (binding deprecated, see Section 15.2) }
38
39
        {Info File::Get_info() const (binding deprecated, see Section 15.2) }
        {Offset File::Get_position() const (binding deprecated, see Section 15.2) }
41
42
        {Offset File::Get_position_shared() const (binding deprecated, see Section 15.2)
43
44
        {Offset File::Get_size() const (binding deprecated, see Section 15.2) }
45
46
        {Aint File::Get_type_extent(const Datatype& datatype) const (binding
47
                    deprecated, see Section 15.2) }
48
```

```
{void File::Get_view(Offset& disp, Datatype& etype, Datatype& filetype,
            char* datarep) const (binding deprecated, see Section 15.2) }
{Request File::Iread(void* buf, int count, const Datatype& datatype)
            (binding deprecated, see Section 15.2) }
{Request File::Iread_at(Offset offset, void* buf, int count,
            const Datatype& datatype) (binding deprecated, see Section 15.2) }
{Request File::Iread_shared(void* buf, int count,
            const Datatype& datatype) (binding deprecated, see Section 15.2) }
                                                                                    11
{Request File::Iwrite(const void* buf, int count,
                                                                                    12
            const Datatype& datatype) (binding deprecated, see Section 15.2) }
                                                                                    13
{Request File::Iwrite_at(Offset offset, const void* buf, int count,
                                                                                    14
            const Datatype& datatype) (binding deprecated, see Section 15.2) }
                                                                                    15
                                                                                    16
{Request File::Iwrite_shared(const void* buf, int count,
                                                                                    17
            const Datatype& datatype) (binding deprecated, see Section 15.2) }
                                                                                    18
{static File File::Open(const Intracomm& comm, const char* filename,
                                                                                    19
            int amode, const Info& info) (binding deprecated, see Section 15.2) }
                                                                                    20
                                                                                    21
{void File::Preallocate(Offset size) (binding deprecated, see Section 15.2) }
                                                                                    22
{void File::Read(void* buf, int count, const Datatype& datatype) (binding
                                                                                    23
            deprecated, see Section 15.2) }
                                                                                    24
{void File::Read(void* buf, int count, const Datatype& datatype, Status&
                                                                                    26
            status) (binding deprecated, see Section 15.2) }
                                                                                    27
{void File::Read_all(void* buf, int count, const Datatype& datatype)
                                                                                    28
            (binding deprecated, see Section 15.2) }
                                                                                    29
                                                                                    30
{void File::Read_all(void* buf, int count, const Datatype& datatype,
                                                                                    31
            Status& status) (binding deprecated, see Section 15.2) }
{void File::Read_all_begin(void* buf, int count,
                                                                                    33
            const Datatype& datatype) (binding deprecated, see Section 15.2) }
                                                                                    34
                                                                                    35
{void File::Read_all_end(void* buf) (binding deprecated, see Section 15.2) }
                                                                                    36
{void File::Read_all_end(void* buf, Status& status) (binding deprecated, see
                                                                                    37
            Section 15.2) }
                                                                                    39
{void File::Read_at(Offset offset, void* buf, int count,
            const Datatype& datatype) (binding deprecated, see Section 15.2) }
                                                                                    41
                                                                                    42
{void File::Read_at(Offset offset, void* buf, int count,
            const Datatype& datatype, Status& status) (binding deprecated, see
                                                                                    43
                                                                                    44
            Section 15.2) }
                                                                                    45
{void File::Read_at_all(Offset offset, void* buf, int count,
                                                                                    46
            const Datatype& datatype) (binding deprecated, see Section 15.2) }
                                                                                    47
```

```
1
       {void File::Read_at_all(Offset offset, void* buf, int count,
2
                    const Datatype& datatype, Status& status) (binding deprecated, see
3
                    Section 15.2)
       {void File::Read_at_all_begin(Offset offset, void* buf, int count,
5
                    const Datatype& datatype) (binding deprecated, see Section 15.2) }
6
       {void File::Read_at_all_end(void* buf) (binding deprecated, see Section 15.2) }
       {void File::Read_at_all_end(void* buf, Status& status) (binding deprecated,
9
                    see Section 15.2) }
10
11
       {void File::Read_ordered(void* buf, int count, const Datatype& datatype)
12
                    (binding deprecated, see Section 15.2) }
13
       {void File::Read_ordered(void* buf, int count, const Datatype& datatype,
14
                    Status& status) (binding deprecated, see Section 15.2) }
15
16
       {void File::Read_ordered_begin(void* buf, int count,
17
                    const Datatype& datatype) (binding deprecated, see Section 15.2) }
18
       {void File::Read_ordered_end(void* buf) (binding deprecated, see Section 15.2) }
19
20
       {void File::Read_ordered_end(void* buf, Status& status) (binding deprecated,
21
                    see Section 15.2) }
22
       {void File::Read_shared(void* buf, int count, const Datatype& datatype)
23
                    (binding deprecated, see Section 15.2) }
24
       {void File::Read_shared(void* buf, int count, const Datatype& datatype,
26
                    Status& status) (binding deprecated, see Section 15.2) }
27
       {void Register_datarep(const char* datarep,
28
                    Datarep_conversion_function* read_conversion_fn,
29
                    Datarep_conversion_function* write_conversion_fn,
30
                    Datarep_extent_function* dtype_file_extent_fn,
31
                    void* extra_state) (binding deprecated, see Section 15.2) }
32
33
       {void File::Seek(Offset offset, int whence) (binding deprecated, see
34
                    Section 15.2) }
35
       {void File::Seek_shared(Offset offset, int whence) (binding deprecated, see
36
37
                    Section 15.2) }
       {void File::Set_atomicity(bool flag) (binding deprecated, see Section 15.2) }
39
       {void File::Set_info(const Info& info) (binding deprecated, see Section 15.2) }
41
       {void File::Set_size(Offset size) (binding deprecated, see Section 15.2) }
42
43
       {void File::Set_view(Offset disp, const Datatype& etype,
44
                    const Datatype& filetype, const char* datarep,
45
                    const Info& info) (binding deprecated, see Section 15.2) }
46
       {void File::Sync() (binding deprecated, see Section 15.2) }
47
48
```

```
{void File::Write(const void* buf, int count, const Datatype& datatype)
            (binding deprecated, see Section 15.2) }
{void File::Write(const void* buf, int count, const Datatype& datatype,
            Status& status) (binding deprecated, see Section 15.2) }
{void File::Write_all(const void* buf, int count,
            const Datatype& datatype) (binding deprecated, see Section 15.2) }
{void File::Write_all(const void* buf, int count,
            const Datatype& datatype, Status& status) (binding deprecated, see
            Section 15.2) }
                                                                                    12
{void File::Write_all_begin(const void* buf, int count,
                                                                                    13
            const Datatype& datatype) (binding deprecated, see Section 15.2) }
                                                                                    14
{void File::Write_all_end(const void* buf) (binding deprecated, see
                                                                                    15
            Section 15.2) }
                                                                                    16
{void File::Write_all_end(const void* buf, Status& status) (binding
                                                                                    18
            deprecated, see Section 15.2) }
                                                                                    19
{void File::Write_at(Offset offset, const void* buf, int count,
                                                                                    20
            const Datatype& datatype) (binding deprecated, see Section 15.2) }
                                                                                    21
                                                                                    22
{void File::Write_at(Offset offset, const void* buf, int count,
                                                                                    23
            const Datatype& datatype, Status& status) (binding deprecated, see
                                                                                    ^{24}
            Section 15.2) }
{void File::Write_at_all(Offset offset, const void* buf, int count,
                                                                                    26
            const Datatype& datatype) (binding deprecated, see Section 15.2) }
                                                                                    27
                                                                                    28
{void File::Write_at_all(Offset offset, const void* buf, int count,
                                                                                    29
            const Datatype& datatype, Status& status) (binding deprecated, see
                                                                                    30
            Section 15.2)
{void File::Write_at_all_begin(Offset offset, const void* buf, int count,
            const Datatype& datatype) (binding deprecated, see Section 15.2) }
                                                                                    33
                                                                                    34
{void File::Write_at_all_end(const void* buf) (binding deprecated, see
                                                                                    35
            Section 15.2) }
                                                                                    36
{void File::Write_at_all_end(const void* buf, Status& status) (binding
                                                                                    37
            deprecated, see Section 15.2) }
                                                                                    38
{void File::Write_ordered(const void* buf, int count,
            const Datatype& datatype) (binding deprecated, see Section 15.2) }
                                                                                    42
{void File::Write_ordered(const void* buf, int count,
            const Datatype& datatype, Status& status) (binding deprecated, see
                                                                                    43
                                                                                    44
            Section 15.2) }
                                                                                    45
{void File::Write_ordered_begin(const void* buf, int count,
                                                                                    46
            const Datatype& datatype) (binding deprecated, see Section 15.2) }
                                                                                    47
```

```
1
       {void File::Write_ordered_end(const void* buf) (binding deprecated, see
2
                    Section 15.2) }
3
       {void File::Write_ordered_end(const void* buf, Status& status) (binding
                    deprecated, see Section 15.2) }
5
6
       {void File::Write_shared(const void* buf, int count,
                    const Datatype% datatype) (binding deprecated, see Section 15.2) }
       {void File::Write_shared(const void* buf, int count,
9
                    const Datatype& datatype, Status& status) (binding deprecated, see
10
                    Section 15.2) }
11
12
13
     };
14
15
     A.4.12 Language Bindings C++ Bindings
16
     namespace MPI {
17
18
       {static Datatype Datatype::Create_f90_complex(int p, int r) (binding
19
                    deprecated, see Section 15.2) }
20
21
       {static Datatype Datatype::Create_f90_integer(int r) (binding deprecated, see
22
                    Section 15.2) }
23
       {static Datatype Datatype::Create_f90_real(int p, int r) (binding deprecated,
24
                    see Section 15.2) }
25
26
       Exception::Exception(int error_code)
27
       {int Exception::Get_error_class() const (binding deprecated, see Section 15.2) }
28
29
       {int Exception::Get_error_code() const (binding deprecated, see Section 15.2) }
30
       {const char* Exception::Get_error_string() const (binding deprecated, see
31
                    Section 15.2) }
32
33
       {static Datatype Datatype::Match_size(int typeclass, int size) (binding
34
                    deprecated, see Section 15.2) }
35
36
     };
37
38
     A.4.13 Profiling Interface C++ Bindings
39
40
     namespace MPI {
41
42
       {void Pcontrol(const int level, ...) (binding deprecated, see Section 15.2) }
43
44
     };
45
46
47
```

#### A.4.14 C++ Bindings on all MPI Classes

The C++ language requires all classes to have four special functions: a default constructor, a copy constructor, a destructor, and an assignment operator. The bindings for these functions are listed below; their semantics are discussed in Section 16.1.5. The two constructors are *not* virtual. The bindings prototype functions are using the type (CLASS) rather than listing each function for every MPI class. The token (CLASS) can be replaced with valid MPI-2 class names, such as Group, Datatype, etc., except when noted. In addition, bindings are provided for comparison and inter-language operability from Sections 16.1.5 and 16.1.9.

#### A.4.15 Construction / Destruction

#### A.4.17 Comparison

Since Status instances are not handles to underlying MPI objects, the operator==() and operator!=() functions are not defined on the Status class.

```
namespace MPI {
  bool \( \text{CLASS} \)::operator==(const \( \text{CLASS} \) & data) const
  bool \( \text{CLASS} \)::operator!=(const \( \text{CLASS} \) & data) const
};
```

#### A.4.18 Inter-language Operability

Since there are no C++ MPI::STATUS\_IGNORE and MPI::STATUSES\_IGNORE objects, the result of promoting the C or Fortran handles (MPI\_STATUS\_IGNORE and MPI\_STATUSES\_IGNORE) to C++ is undefined.

```
namespace MPI {
```

```
1
                \label{eq:class} $$\langle {\tt CLASS} \rangle \& \ \langle {\tt CLASS} \rangle : :operator = (const \ MPI\_\langle {\tt CLASS} \rangle \& \ data)$$
2
                \langle \mathtt{CLASS} \rangle :: \langle \mathtt{CLASS} \rangle (\mathtt{const MPI}_{CLASS}) \& \mathtt{data})
3
4
                \langle {\tt CLASS} \rangle :: {\tt operator MPI\_} \langle {\tt CLASS} \rangle() const
5
6
          };
8
9
10
11
12
13
14
15
16
17
18
19
20
21
22
23
24
26
27
28
29
30
31
33
34
35
36
37
38
39
41
42
43
44
45
46
47
```

#### Annex B

# Change-Log

This annex summarizes changes from the previous version of the MPI standard to the version presented by this document. Only significant changes (i.e., clarifications and new features) that might either require implementation effort in the MPI libraries or change the understanding of MPI from a user's perspective are presented. Editorial modifications, formatting, typo corrections and minor clarifications are not shown.

#### B.1 Changes from Version 2.1 to Version 2.2

- 1. Section 2.5.4 on page 14.
  - It is now guaranteed that predefined named constant handles (as other constants) can be used in initialization expressions or assignments, i.e., also before the call to MPI\_INIT.
- 2. Section 2.6 on page 16, Section 2.6.4 on page 18, and Section 16.1 on page 467. The C++ language bindings have been deprecated and may be removed in a future version of the MPI specification.
- 3. Section 3.2.2 on page 27.
  - MPI\_CHAR for printable characters is now defined for C type char (instead of signed char). This change should not have any impact on applications nor on MPI libraries (except some comment lines), because printable characters could and can be stored in any of the C types char, signed char, and unsigned char, and MPI\_CHAR is not allowed for predefined reduction operations.
- Section 3.2.2 on page 27.
   MPI\_(U)INT{8,16,32,64}\_T, MPI\_AINT, MPI\_OFFSET, MPI\_C\_BOOL, MPI\_C\_COMPLEX, MPI\_C\_FLOAT\_COMPLEX, MPI\_C\_DOUBLE\_COMPLEX, and

MPI\_C\_LONG\_DOUBLE\_COMPLEX are now valid predefined MPI datatypes.

- 5. Section 3.4 on page 38, Section 3.7.2 on page 50, Section 3.9 on page 69, and Section 5.1 on page 131.
  - The read access restriction on the send buffer for blocking, non blocking and collective API has been lifted. It is permitted to access for read the send buffer while the operation is in progress.
- $6. \ \, \text{Section 3.7 on page 48.} \\ \, \text{The Advice to users for IBSEND and IRSEND was slightly changed.}$

7. Section 3.7.3 on page 53.

The advice to free an active request was removed in the Advice to users for MPI\_REQUEST\_FREE.

8. Section 3.7.6 on page 64.

MPI\_REQUEST\_GET\_STATUS changed to permit inactive or null requests as input.

9. Section 5.8 on page 157.

"In place" option is added to MPI\_ALLTOALL, MPI\_ALLTOALLV, and MPI\_ALLTOALLW for intracommunicators.

10. Section 5.9.2 on page 164.

Predefined parameterized datatypes (e.g., returned by MPI\_TYPE\_CREATE\_F90\_REAL) and optional named predefined datatypes (e.g. MPI\_REAL8) have been added to the list of valid datatypes in reduction operations.

11. Section 5.9.2 on page 164.

 $\label{eq:mpi_substitute} $$MPI_(U)INT\{8,16,32,64\}_T$ are all considered C integer types for the purposes of the predefined reduction operators. $$MPI_AINT$ and $$MPI_OFFSET$ are considered Fortran integer types. $$MPI_C_BOOL$ is considered a Logical type.$ 

MPI\_C\_COMPLEX, MPI\_C\_FLOAT\_COMPLEX, MPI\_C\_DOUBLE\_COMPLEX, and MPI\_C\_LONG\_DOUBLE\_COMPLEX are considered Complex types.

12. Section 5.9.7 on page 176.

The local routines  $\mathsf{MPI\_REDUCE\_LOCAL}$  and  $\mathsf{MPI\_OP\_COMMUTATIVE}$  have been added.

13. Section 5.10.1 on page 178.

The collective function MPI\_REDUCE\_SCATTER\_BLOCK is added to the MPI standard.

14. Section 5.11.2 on page 181.

Added in place argument to MPI\_EXSCAN.

15. Section 6.4.2 on page 200, and Section 6.6 on page 216.

Implementations that did not implement MPI\_COMM\_CREATE on intercommunicators will need to add that functionality. As the standard described the behavior of this operation on intercommunicators, it is believed that most implementations already provide this functionality. Note also that the C++ binding for both MPI\_COMM\_CREATE and MPI\_COMM\_SPLIT explicitly allow Intercomms.

16. Section 6.4.2 on page 200.

MPI\_COMM\_CREATE is extended to allow several disjoint subgroups as input if comm is an intracommunicator. If comm is an intercommunicator it was clarified that all processes in the same local group of comm must specify the same value for group.

17. Section 7.5.4 on page 252.

New functions for a scalable distributed graph topology interface has been added. In this section, the functions MPI\_DIST\_GRAPH\_CREATE\_ADJACENT and MPI\_DIST\_GRAPH\_CREATE, the constants MPI\_UNWEIGHTED, and the derived C++ class Distgraphcomm were added.

18. Section 7.5.5 on page 257.

For the scalable distributed graph topology interface, the functions MPI\_DIST\_NEIGHBORS\_COUNT and MPI\_DIST\_NEIGHBORS and the constant MPI\_DIST\_GRAPH were added.

19. Section 7.5.5 on page 257.

Remove ambiguity regarding duplicated neighbors with MPI\_GRAPH\_NEIGHBORS and MPI\_GRAPH\_NEIGHBORS\_COUNT.

20. Section 8.1.1 on page 271.

The subversion number changed from 1 to 2.

- 21. Section 8.3 on page 276, Section 15.2 on page 465, and Annex A.1.3 on page 525. Changed function pointer typedef names MPI\_{Comm,File,Win}\_errhandler\_fn to MPI\_{Comm,File,Win}\_errhandler\_function. Deprecated old "\_fn" names.
- 22. Section 8.7.1 on page 295.

Attribute deletion callbacks on MPI\_COMM\_SELF are now called in LIFO order. Implementors must now also register all implementation-internal attribute deletion callbacks on MPI\_COMM\_SELF before returning from MPI\_INIT\_MPI\_INIT\_THREAD.

23. Section 11.3.4 on page 345.

The restriction added in MPI 2.1 that the operation MPI\_REPLACE in MPI\_ACCUMULATE can be used only with predefined datatypes has been removed. MPI\_REPLACE can now be used even with derived datatypes, as it was in MPI 2.0. Also, a clarification has been made that MPI\_REPLACE can be used only in MPI\_ACCUMULATE, not in collective operations that do reductions, such as MPI\_REDUCE and others.

24. Section 12.2 on page 373.

Add "\*" to the query\_fn, free\_fn, and cancel\_fn arguments to the C++ binding for MPI::Grequest::Start() for consistency with the rest of MPI functions that take function pointer arguments.

- 25. Section 13.5.2 on page 431, and Table 13.2 on page 433.

  MPI\_(U)INT{8,16,32,64}\_T, MPI\_AINT, MPI\_OFFSET, MPI\_C\_COMPLEX,

  MPI\_C\_FLOAT\_COMPLEX, MPI\_C\_DOUBLE\_COMPLEX, MPI\_C\_LONG\_DOUBLE\_COMPLEX,

  and MPI\_C\_BOOL are added as predefined datatypes in the external32 representation.
- 26. Section 16.3.7 on page 505.

The description was modified that it only describes how an MPI implementation behaves, but not how MPI stores attributes internally. The erroneous MPI-2.1 Example 16.17 was replaced with three new examples 16.17, 16.18, and 16.19 on pages 506-508 explicitly detailing cross-language attribute behavior. Implementations that matched the behavior of the old example will need to be updated.

27. Annex A.1.1 on page 513.

Removed type MPI::Fint (compare MPI\_Fint in Section A.1.2 on page 524).

28. Annex A.1.1 on page 513. Table Named Predefined Datatypes. Added MPI\_(U)INT{8,16,32,64}\_T, MPI\_AINT, MPI\_OFFSET, MPI\_C\_BOOL, MPI\_C\_FLOAT\_COMPLEX, MPI\_C\_COMPLEX, MPI\_C\_DOUBLE\_COMPLEX, and MPI\_C\_LONG\_DOUBLE\_COMPLEX are added as predefined datatypes.

5 6 7

8 9

10

1

2

3

4

#### Changes from Version 2.0 to Version 2.1 B.2

1. Section 3.2.2 on page 27, Section 16.1.6 on page 471, and Annex A.1 on page 513. In addition, the MPI\_LONG\_LONG should be added as an optional type; it is a synonym for MPI\_LONG\_LONG\_INT.

11 12 13

14

15

2. Section 3.2.2 on page 27, Section 16.1.6 on page 471, and Annex A.1 on page 513. MPI\_LONG\_LONG\_INT, MPI\_LONG\_LONG (as synonym), MPI\_UNSIGNED\_LONG\_LONG, MPI\_SIGNED\_CHAR, and MPI\_WCHAR are moved from optional to official and they are therefore defined for all three language bindings.

16 17

3. Section 3.2.5 on page 31.

18 19 20

MPI\_GET\_COUNT with zero-length datatypes: The value returned as the count argument of MPI\_GET\_COUNT for a datatype of length zero where zero bytes have been transferred is zero. If the number of bytes transferred is greater than zero, MPI UNDEFINED is returned.

21 22 23

24

4. Section 4.1 on page 77.

26

General rule about derived datatypes: Most datatype constructors have replication count or block length arguments. Allowed values are non-negative integers. If the value is zero, no elements are generated in the type map and there is no effect on datatype bounds or extent.

27 28 29

30

5. Section 4.3 on page 127.

MPI\_BYTE should be used to send and receive data that is packed using MPI\_PACK\_EXTERNAL.

31 32 33

34

35

6. Section 5.9.6 on page 175.

If comm is an intercommunicator in MPI\_ALLREDUCE, then both groups should provide count and datatype arguments that specify the same type signature (i.e., it is not necessary that both groups provide the same count value).

36 37

7. Section 6.3.1 on page 192.

39 40 MPI\_GROUP\_TRANSLATE\_RANKS and MPI\_PROC\_NULL: MPI\_PROC\_NULL is a valid rank for input to MPI\_GROUP\_TRANSLATE\_RANKS, which returns MPI\_PROC\_NULL as the translated rank.

41 42

8. Section 6.7 on page 224.

43 44 About the attribute caching functions:

45 46

High-quality implementations should raise an er-Advice to implementors. ror when a keyval that was created by a call to MPI\_XXX\_CREATE\_KEYVAL is used with an object of the wrong type with a call to MPI\_YYY\_GET\_ATTR, MPI\_YYY\_SET\_ATTR, MPI\_YYY\_DELETE\_ATTR, or

MPI\_YYY\_FREE\_KEYVAL. To do so, it is necessary to maintain, with each keyval, information on the type of the associated user function. (*End of advice to implementors.*)

#### 9. Section 6.8 on page 238.

In MPI\_COMM\_GET\_NAME: In C, a null character is additionally stored at name[resultlen]. resultlen cannot be larger then MPI\_MAX\_OBJECT\_NAME-1. In Fortran, name is padded on the right with blank characters. resultlen cannot be larger then MPI\_MAX\_OBJECT\_NAME.

#### 10. Section 7.4 on page 246.

About MPI\_GRAPH\_CREATE and MPI\_CART\_CREATE: All input arguments must have identical values on all processes of the group of comm\_old.

#### 11. Section 7.5.1 on page 248.

In MPI\_CART\_CREATE: If ndims is zero then a zero-dimensional Cartesian topology is created. The call is erroneous if it specifies a grid that is larger than the group size or if ndims is negative.

#### 12. Section 7.5.3 on page 250.

In MPI\_GRAPH\_CREATE: If the graph is empty, i.e., nnodes == 0, then MPI\_COMM\_NULL is returned in all processes.

#### 13. Section 7.5.3 on page 250.

In MPI\_GRAPH\_CREATE: A single process is allowed to be defined multiple times in the list of neighbors of a process (i.e., there may be multiple edges between two processes). A process is also allowed to be a neighbor to itself (i.e., a self loop in the graph). The adjacency matrix is allowed to be non-symmetric.

Advice to users. Performance implications of using multiple edges or a non-symmetric adjacency matrix are not defined. The definition of a node-neighbor edge does not imply a direction of the communication. (End of advice to users.)

#### 14. Section 7.5.5 on page 257.

In MPI\_CARTDIM\_GET and MPI\_CART\_GET: If comm is associated with a zero-dimensional Cartesian topology, MPI\_CARTDIM\_GET returns ndims=0 and MPI\_CART\_GET will keep all output arguments unchanged.

#### 15. Section 7.5.5 on page 257.

In MPI\_CART\_RANK: If comm is associated with a zero-dimensional Cartesian topology, coord is not significant and 0 is returned in rank.

#### 16. Section 7.5.5 on page 257.

In MPI\_CART\_COORDS: If comm is associated with a zero-dimensional Cartesian topology, coords will be unchanged.

#### 17. Section 7.5.6 on page 265.

In MPI\_CART\_SHIFT: It is erroneous to call MPI\_CART\_SHIFT with a direction that is either negative or greater than or equal to the number of dimensions in the Cartesian communicator. This implies that it is erroneous to call MPI\_CART\_SHIFT with a comm that is associated with a zero-dimensional Cartesian topology.

18. Section 7.5.7 on page 266.

In MPI\_CART\_SUB: If all entries in remain\_dims are false or comm is already associated with a zero-dimensional Cartesian topology then newcomm is associated with a zero-dimensional Cartesian topology.

18.1. Section 8.1.1 on page 271.

The subversion number changed from 0 to 1.

19. Section 8.1.2 on page 272.

In MPI\_GET\_PROCESSOR\_NAME: In C, a null character is additionally stored at name[resultlen]. resultlen cannot be larger then MPI\_MAX\_PROCESSOR\_NAME-1. In Fortran, name is padded on the right with blank characters. resultlen cannot be larger then MPI\_MAX\_PROCESSOR\_NAME.

20. Section 8.3 on page 276.

MPI\_{COMM,WIN,FILE}\_GET\_ERRHANDLER behave as if a new error handler object is created. That is, once the error handler is no longer needed,
MPI\_ERRHANDLER\_FREE should be called with the error handler returned from
MPI\_ERRHANDLER\_GET or MPI\_{COMM,WIN,FILE}\_GET\_ERRHANDLER to mark
the error handler for deallocation. This provides behavior similar to that of
MPI\_COMM\_GROUP and MPI\_GROUP\_FREE.

21. Section 8.7 on page 290, see explanations to MPI\_FINALIZE.

MPI\_FINALIZE is collective over all connected processes. If no processes were spawned, accepted or connected then this means over MPI\_COMM\_WORLD; otherwise it is collective over the union of all processes that have been and continue to be connected, as explained in Section 10.5.4 on page 330.

22. Section 8.7 on page 290.

About MPI\_ABORT:

Advice to users. Whether the errorcode is returned from the executable or from the MPI process startup mechanism (e.g., mpiexec), is an aspect of quality of the MPI library but not mandatory. (End of advice to users.)

Advice to implementors. Where possible, a high-quality implementation will try to return the errorcode from the MPI process startup mechanism (e.g. mpiexec or singleton init). (End of advice to implementors.)

23. Section 9 on page 299.

An implementation must support info objects as caches for arbitrary (key, value) pairs, regardless of whether it recognizes the key. Each function that takes hints in the form of an MPI\_Info must be prepared to ignore any key it does not recognize. This description of info objects does not attempt to define how a particular function should react if it recognizes a key but not the associated value. MPI\_INFO\_GET\_NKEYS, MPI\_INFO\_GET\_NTHKEY, MPI\_INFO\_GET\_VALUELEN, and MPI\_INFO\_GET must retain all (key,value) pairs so that layered functionality can also use the Info object.

46 47

24. Section 11.3 on page 339.

MPI\_PROC\_NULL is a valid target rank in the MPI RMA calls MPI\_ACCUMULATE,

MPI\_GET, and MPI\_PUT. The effect is the same as for MPI\_PROC\_NULL in MPI point-to-point communication. See also item 25 in this list.

#### 25. Section 11.3 on page 339.

After any RMA operation with rank MPI\_PROC\_NULL, it is still necessary to finish the RMA epoch with the synchronization method that started the epoch. See also item 24 in this list.

#### 26. Section 11.3.4 on page 345.

MPI\_REPLACE in MPI\_ACCUMULATE, like the other predefined operations, is defined only for the predefined MPI datatypes.

#### 27. Section 13.2.8 on page 398.

About MPI\_FILE\_SET\_VIEW and MPI\_FILE\_SET\_INFO: When an info object that specifies a subset of valid hints is passed to MPI\_FILE\_SET\_VIEW or MPI\_FILE\_SET\_INFO, there will be no effect on previously set or defaulted hints that the info does not specify.

#### 28. Section 13.2.8 on page 398.

About MPI\_FILE\_GET\_INFO: If no hint exists for the file associated with fh, a handle to a newly created info object is returned that contains no key/value pair.

#### 29. Section 13.3 on page 401.

If a file does not have the mode MPI\_MODE\_SEQUENTIAL, then MPI\_DISPLACEMENT\_CURRENT is invalid as disp in MPI\_FILE\_SET\_VIEW.

#### 30. Section 13.5.2 on page 431.

The bias of 16 byte doubles was defined with 10383. The correct value is 16383.

#### 31. Section 16.1.4 on page 468.

In the example in this section, the buffer should be declared as const void\* buf.

#### 32. Section 16.2.5 on page 489.

About MPI\_TYPE\_CREATE\_F90\_xxxx:

Advice to implementors. An application may often repeat a call to MPI\_TYPE\_CREATE\_F90\_xxxx with the same combination of (xxxx,p,r). The application is not allowed to free the returned predefined, unnamed datatype handles. To prevent the creation of a potentially huge amount of handles, the MPI implementation should return the same datatype handle for the same (REAL/COMPLEX/INTEGER,p,r) combination. Checking for the combination (p,r) in the preceding call to MPI\_TYPE\_CREATE\_F90\_xxxx and using a hashtable to find formerly generated handles should limit the overhead of finding a previously generated datatype with same combination of (xxxx,p,r). (End of advice to implementors.)

#### 33. Section A.1.1 on page 513.

MPI\_BOTTOM is defined as void \* const MPI::BOTTOM.

### **Bibliography**

[1] V. Bala and S. Kipnis. Process groups: a mechanism for the coordination of and communication among processes in the Venus collective communication library. Technical report, IBM T. J. Watson Research Center, October 1992. Preprint. 1.2

- [2] V. Bala, S. Kipnis, L. Rudolph, and Marc Snir. Designing efficient, scalable, and portable collective communication libraries. Technical report, IBM T. J. Watson Research Center, October 1992. Preprint. 1.2
- [3] Purushotham V. Bangalore, Nathan E. Doss, and Anthony Skjellum. MPI++: Issues and Features. In *OON-SKI '94*, page in press, 1994. 6.1
- [4] A. Beguelin, J. Dongarra, A. Geist, R. Manchek, and V. Sunderam. Visualization and debugging in a heterogeneous environment. *IEEE Computer*, 26(6):88–95, June 1993. 1.2
- [5] Luc Bomans and Rolf Hempel. The Argonne/GMD macros in FORTRAN for portable parallel programming and their implementation on the Intel iPSC/2. *Parallel Computing*, 15:119–132, 1990. 1.2
- [6] Rajesh Bordawekar, Juan Miguel del Rosario, and Alok Choudhary. Design and evaluation of primitives for parallel I/O. In *Proceedings of Supercomputing '93*, pages 452–461, 1993. 13.1
- [7] R. Butler and E. Lusk. User's guide to the p4 programming system. Technical Report TM-ANL-92/17, Argonne National Laboratory, 1992. 1.2
- [8] Ralph Butler and Ewing Lusk. Monitors, messages, and clusters: The p4 parallel programming system. *Parallel Computing*, 20(4):547–564, April 1994. Also Argonne National Laboratory Mathematics and Computer Science Division preprint P362-0493. 1.2
- [9] Robin Calkin, Rolf Hempel, Hans-Christian Hoppe, and Peter Wypior. Portable programming with the PARMACS message-passing library. *Parallel Computing*, 20(4):615–632, April 1994. 1.2
- [10] S. Chittor and R. J. Enbody. Performance evaluation of mesh-connected wormhole-routed networks for interprocessor communication in multicomputers. In *Proceedings of the 1990 Supercomputing Conference*, pages 647–656, 1990. 7.1
- [11] S. Chittor and R. J. Enbody. Predicting the effect of mapping on the communication performance of large multicomputers. In *Proceedings of the 1991 International Conference on Parallel Processing, vol. II (Software)*, pages II–1 II–4, 1991. 7.1

602 BIBLIOGRAPHY

[12] Parasoft Corporation. Express version 1.0: A communication environment for parallel computers, 1988. 1.2, 7.4

[13] Juan Miguel del Rosario, Rajesh Bordawekar, and Alok Choudhary. Improved parallel I/O via a two-phase run-time access strategy. In *IPPS '93 Workshop on Input/Output in Parallel Computer Systems*, pages 56–70, 1993. Also published in Computer Architecture News 21(5), December 1993, pages 31–38. 13.1

[14] J. Dongarra, A. Geist, R. Manchek, and V. Sunderam. Integrated PVM framework supports heterogeneous network computing. *Computers in Physics*, 7(2):166–75, April 1993. 1.2

[15] J. J. Dongarra, R. Hempel, A. J. G. Hey, and D. W. Walker. A proposal for a user-level, message passing interface in a distributed memory environment. Technical Report TM-12231, Oak Ridge National Laboratory, February 1993. 1.2

[16] Edinburgh Parallel Computing Centre, University of Edinburgh. CHIMP Concepts, June 1991. 1.2

[17] Edinburgh Parallel Computing Centre, University of Edinburgh. CHIMP Version 1.0 Interface, May 1992. 1.2

[18] Margaret A. Ellis and Bjarne Stroustrup. The Annotated C++ Reference Manual. Addison Wesley, 1990.

 [19] D. Feitelson. Communicators: Object-based multiparty interactions for parallel programming. Technical Report 91-12, Dept. Computer Science, The Hebrew University of Jerusalem, November 1991. 6.1.2

[20] C++ Forum. Working paper for draft proposed international standard for information systems — programming language C++. Technical report, American National Standards Institute, 1995.

[21] Message Passing Interface Forum. MPI: A Message-Passing Interface standard. The International Journal of Supercomputer Applications and High Performance Computing, 8, 1994. 1.3

[22] Message Passing Interface Forum. MPI: A Message-Passing Interface standard (version 1.1). Technical report, 1995. http://www.mpi-forum.org. 1.3

 [23] Al Geist, Adam Beguelin, Jack Dongarra, Weicheng Jiang, Bob Manchek, and Vaidy Sunderam. PVM: Parallel Virtual Machine—A User's Guide and Tutorial for Network Parallel Computing. MIT Press, 1994. 10.1

[24] G. A. Geist, M. T. Heath, B. W. Peyton, and P. H. Worley. PICL: A portable instrumented communications library, C reference manual. Technical Report TM-11130, Oak Ridge National Laboratory, Oak Ridge, TN, July 1990. 1.2

[25] William D. Gropp and Barry Smith. Chameleon parallel programming tools users manual. Technical Report ANL-93/23, Argonne National Laboratory, March 1993. 1.2

BIBLIOGRAPHY 603

[26] Michael Hennecke. A Fortran 90 interface to MPI version 1.1. Technical Report Internal Report 63/96, Rechenzentrum, Universität Karlsruhe, D-76128 Karlsruhe, Germany, June 1996. Available via world wide web from http://www.uni-karlsruhe.de/~Michael.Hennecke/Publications/#MPI\_F90. 16.2.4

- [27] Institute of Electrical and Electronics Engineers, New York. *IEEE Standard for Binary Floating-Point Arithmetic*, ANSI/IEEE Standard 754-1985, 1985. 13.5.2
- [28] International Organization for Standardization, Geneva. Information processing 8-bit single-byte coded graphic character sets Part 1: Latin alphabet No. 1, 1987. 13.5.2
- [29] International Organization for Standardization, Geneva. Information technology Portable Operating System Interface (POSIX) — Part 1: System Application Program Interface (API) [C Language], December 1996. 12.4, 13.2.1
- [30] Charles H. Koelbel, David B. Loveman, Robert S. Schreiber, Guy L. Steele Jr., and Mary E. Zosel. *The High Performance Fortran Handbook*. MIT Press, 1993. 4.1.4
- [31] David Kotz. Disk-directed I/O for MIMD multiprocessors. In *Proceedings of the 1994 Symposium on Operating Systems Design and Implementation*, pages 61–74, November 1994. Updated as Dartmouth TR PCS-TR94-226 on November 8, 1994. 13.1
- [32] O. Krämer and H. Mühlenbein. Mapping strategies in message-based multiprocessor systems. *Parallel Computing*, 9:213–225, 1989. 7.1
- [33] S. J. Lefflet, R. S. Fabry, W. N. Joy, P. Lapsley, S. Miller, and C. Torek. An advanced 4.4BSD interprocess communication tutorial, Unix programmer's supplementary documents (PSD) 21. Technical report, Computer Systems Research Group, Depertment of Electrical Engineering and Computer Science, University of California, Berkeley, 1993. Also available at http://www.netbsd.org/Documentation/lite2/psd/. 10.5.5
- [34] nCUBE Corporation. nCUBE 2 Programmers Guide, r2.0, December 1990. 1.2
- [35] Bill Nitzberg. Performance of the iPSC/860 Concurrent File System. Technical Report RND-92-020, NAS Systems Division, NASA Ames, December 1992. 13.1
- [36] William J. Nitzberg. Collective Parallel I/O. PhD thesis, Department of Computer and Information Science, University of Oregon, December 1995. 13.1
- [37] 4.4BSD Programmer's Supplementary Documents (PSD). O'Reilly and Associates, 1994. 10.5.5
- [38] Paul Pierce. The NX/2 operating system. In Proceedings of the Third Conference on Hypercube Concurrent Computers and Applications, pages 384–390. ACM Press, 1988.
- [39] K. E. Seamons, Y. Chen, P. Jones, J. Jozwiak, and M. Winslett. Server-directed collective I/O in Panda. In *Proceedings of Supercomputing '95*, December 1995. 13.1

604 BIBLIOGRAPHY

[40] A. Skjellum and A. Leung. Zipcode: a portable multicomputer communication library atop the reactive kernel. In D. W. Walker and Q. F. Stout, editors, *Proceedings of the Fifth Distributed Memory Concurrent Computing Conference*, pages 767–776. IEEE Press, 1990. 1.2, 6.1.2

[41] A. Skjellum, S. Smith, C. Still, A. Leung, and M. Morari. The Zipcode message passing system. Technical report, Lawrence Livermore National Laboratory, September 1992. 1.2

[42] Anthony Skjellum, Nathan E. Doss, and Purushotham V. Bangalore. Writing Libraries in MPI. In Anthony Skjellum and Donna S. Reese, editors, *Proceedings of the Scalable Parallel Libraries Conference*, pages 166–173. IEEE Computer Society Press, October 1993. 6.1

[43] Anthony Skjellum, Nathan E. Doss, and Kishore Viswanathan. Inter-communicator extensions to MPI in the MPIX (MPI eXtension) Library. Technical Report MSU-940722, Mississippi State University — Dept. of Computer Science, April 1994. http://www.erc.msstate.edu/mpi/mpix.html. 5.2.2

[44] Anthony Skjellum, Ziyang Lu, Purushotham V. Bangalore, and Nathan E. Doss. Explicit parallel programming in C++ based on the message-passing interface (MPI). In Gregory V. Wilson, editor, *Parallel Programming Using C++*, Engineering Computation Series. MIT Press, July 1996. ISBN 0-262-73118-5.

[45] Anthony Skjellum, Steven G. Smith, Nathan E. Doss, Alvin P. Leung, and Manfred Morari. The Design and Evolution of Zipcode. *Parallel Computing*, 20(4):565–596, April 1994. 6.1.2, 6.5.6

[46] Rajeev Thakur and Alok Choudhary. An Extended Two-Phase Method for Accessing Sections of Out-of-Core Arrays. *Scientific Programming*, 5(4):301–317, Winter 1996. 13.1

 $[47] \ \ The \ Unicode \ Standard, \ Version \ 2.0. \ Addison-Wesley, 1996. \ ISBN \ 0-201-48345-9. \ 13.5.2$ 

 [48] D. Walker. Standards for message passing in a distributed memory environment. Technical Report TM-12147, Oak Ridge National Laboratory, August 1992. 1.2

# **Examples Index**

This index lists code examples throughout the text. Some examples are referred to by content; others are listed by the major MPI function that they are demonstrating. MPI functions listed in all capital letter are Fortran examples; MPI functions listed in mixed case are C/C++ examples.

Attributes between languages, 506	Fortran 90 copying and sequence problem, 482, 483
C++ declarations in mpi.h, 478 C++ deriving from C++ MPI class, 469 C++ handle assignement and comparison operators, 475 C++ handle assignment operator, 470 C++ handle scope destruction, 470 C++ illegal communicator handle initialization, 475 C++ MPI class comparison operator, 469 C++ profiling example, 479, 480 C/C++ handle conversion, 500, 501 C/Fortran handle conversion, 499 Client-server code, 63 with blocking probe, 66	Fortran 90 derived types, 484 Fortran 90 heterogeneous communication, 496 Fortran 90 illegal KIND, 492 Fortran 90 MPI_TYPE_MATCH_SIZE implementation, 495 Fortran 90 register optimization, 486 Intercommunicator, 204, 206 Interlanguage communication, 510 Intertwined matching pairs, 43 Message exchange, 44 MPI::Comm::Probe, 34
with blocking probe, wrong, 66	MPI_ACCUMULATE, 346 MPI_ADDRESS, 95
Datatype	MPI_Address, 114, 117, 119, 124
3D array, 112 absolute addresses, 117 array of structures, 114 elaborate example, 124, 126 matching type, 102 matrix transpose, 113 union, 119	MPI_Aint, 114 MPI_Allgather, 156 MPI_ALLOC_MEM, 275 MPI_Alloc_mem, 276 MPI_ALLREDUCE, 176 MPI_Barrier, 292, 293, 362, 366–368 MPI_Bcast, 138, 183, 184
Datatypes matching, 35 not matching, 35 untyped, 36	MPI_BSEND, 42, 43 MPI_Buffer_attach, 46, 292 MPI_Buffer_detach, 46 MPI_BYTE, 36
Deadlock if not buffered, 45 with MPI_Bcast, 183, 184 wrong message exchange, 44	MPI_Cancel, 293 MPI_CART_COORDS, 266 MPI_CART_GET, 268 MPI_CART_RANK, 266, 268 MPI_CART_SHIFT, 266

606 Examples Index

1 MPI\_CART\_SUB, 267 MPI\_RECV, 35, 36, 42-45, 57, 66, 102 2 MPI\_CHARACTER, 36 MPI\_REDUCE, 166, 169 3 MPI\_Comm\_create, 204 MPI\_Reduce, 169, 170, 174 4 MPI\_Comm\_group, 204 MPI\_REQUEST\_FREE, 56 5 MPI\_Comm\_remote\_size, 206 MPI\_Request\_free, 292 6 MPI\_COMM\_SPAWN, 310 MPI\_Scan, 182 7 MPI\_Scatter, 152 MPI\_Comm\_spawn, 310 8 MPI\_COMM\_SPAWN\_MULTIPLE, 315 MPI\_Scattery, 152, 153 9 MPI\_Comm\_spawn\_multiple, 315 MPI\_SEND, 35, 36, 44, 45, 57, 66, 102 10 MPI\_Comm\_split, 206 MPI\_Send, 114, 117, 119, 124 11 MPI\_DIMS\_CREATE, 249, 268 MPI\_SENDRECV, 112, 113 12MPI\_DIST\_GRAPH\_CREATE, 256 MPI\_SENDRECV\_REPLACE, 266 13MPI\_Dist\_graph\_create, 256 MPI\_SSEND, 43, 57 14MPI\_DIST\_GRAPH\_CREATE\_ADJACENT, MPI\_Test\_cancelled, 293 15 MPI\_TYPE\_COMMIT, 99, 112, 113, 342 256 16 MPI\_FILE\_CLOSE, 411, 414 MPI\_Type\_commit, 114, 117, 119, 124, 17MPI\_FILE\_GET\_AMODE, 397 143–147, 153, 182 18 MPI\_FILE\_IREAD, 414 MPI\_TYPE\_CONTIGUOUS, 79, 96, 102, 19 MPI\_FILE\_OPEN, 411, 414 103 20  $MPI\_Type\_contiguous, 143$ MPI\_FILE\_READ, 411 21MPI\_FILE\_SET\_ATOMICITY, 443 MPI\_TYPE\_CREATE\_DARRAY, 93  $^{22}$ MPI\_FILE\_SET\_VIEW, 411, 414 MPI\_TYPE\_CREATE\_HVECTOR, 112,  $^{23}$ MPI\_FILE\_SYNC, 444 113  $^{24}$ MPI\_Finalize, 292–294 MPI\_Type\_create\_hvector, 114, 117 MPI\_FREE\_MEM, 275 MPI\_TYPE\_CREATE\_INDEXED\_BLOCK, 26 MPI\_Gather, 126, 142, 143, 147 342  $^{27}$ MPI\_Gathery, 126, 144–147 MPI\_TYPE\_CREATE\_STRUCT, 86, 96, 28 MPI\_GET, 342, 344  $^{29}$ MPI\_Get, 361, 362, 366, 367 MPI\_Type\_create\_struct, 114, 117, 119, 30 MPI\_GET\_ADDRESS, 95, 503 124, 145, 147, 182 31MPI\_Get\_address, 114, 117, 119, 124 MPI\_TYPE\_CREATE\_SUBARRAY, 450 32 MPI\_GET\_COUNT, 103 MPI\_TYPE\_EXTENT, 112, 113, 342, 344, 33 MPI\_GET\_ELEMENTS, 103 346 34 MPI\_GRAPH\_CREATE, 250, 262 MPI\_Type\_extent, 114 35 MPI\_GRAPH\_NEIGHBORS, 262 MPI\_TYPE\_FREE, 342 MPI\_GRAPH\_NEIGHBORS\_COUNT, 262 36 MPI\_Type\_get\_contents, 119 37 MPI\_Grequest\_complete, 377 MPI\_Type\_get\_envelope, 119 38 MPI\_Grequest\_start, 377 MPI\_TYPE\_HVECTOR, 112, 113 39 MPI\_Group\_free, 204 MPI\_Type\_hvector, 114, 117 40 MPI\_Group\_incl, 204 MPI\_TYPE\_INDEXED, 83, 112 41 MPI\_Iprobe, 293 MPI\_Type\_indexed, 114, 117 42 MPI\_IRECV, 55–57, 63 MPI\_TYPE\_STRUCT, 86, 96, 113 MPI\_Type\_struct, 114, 117, 119, 124, 145, 43MPI\_ISEND, 55, 56, 63 44 MPI\_Op\_create, 174, 182 147, 182 45MPI\_Pack, 124, 126 MPI\_TYPE\_VECTOR, 80, 81, 112, 113  $^{46}$ MPI\_Pack\_size, 126 MPI\_Type\_vector, 144, 146, 153 47MPI\_PROBE, 66 MPI\_Unpack, 124, 126 MPI\_WAIT, 55-57, 63, 414 MPI\_Put, 353, 358, 360, 361, 367, 368

Examples Index 607

MPI_WAITANY, 63	1
MPI_WAITSOME, 63	2
MPI_Win_complete, 353, 361, 362, 367,	3
368	4
MPI_WIN_CREATE, 342, 344, 346	5
MPI_WIN_FENCE, 342, 344, 346	6
MPI_Win_fence, 360, 361	7
MPI_Win_lock, 358, 366–368	8
MPI_Win_post, 361, 362, 367, 368	9
MPI_Win_start, 353, 361, 362, 367, 368	10
MPI_Win_unlock, 358, 366–368	11
MPI_Win_wait, 361, 362, 367, 368	12
mpiexec, 298	13
Non-deterministic program with MPI_Bcast,	14 15
184	16
Non-overtaking messages, 42	17
Nonblocking operations, 55, 56	18
message ordering, 56	19
progress, 57	20
P1001000, 01	21
Profiling interface, 455	22
TO 1 1 MDI 200	23
Threads and MPI, 382	24
Typemap, 79–81, 83, 86, 93	25
	26
	27
	28
	29
	30
	31
	32
	33
	34
	35
	36
	37
	38
	39
	40
	41
	42
	43
	44
	45
	46
	47
	48

# MPI Constant and Predefined Handle Index

This index lists predefined MPI constants and handles.

MPI::\*\_NULL, 469 MPI::\_LONG\_LONG, 471 MPI::ANY\_SOURCE, 515 MPI::ANY\_TAG, 515 MPI::APPNUM, 521 MPI::ARGV\_NULL, 523 MPI::ARGVS\_NULL, 523

MPI::BAND, 519

MPI::BOOL, 472, 474, 517

MPI::BOR, 519 MPI::BOTTOM, 514

MPI::BSEND\_OVERHEAD, 515

MPI::BXOR, 519

MPI::BYTE, 471, 472, 474, 516, 517

MPI::CART, 520 MPI::CHAR, 472, 516

MPI::CHARACTER, 472, 517

MPI::COMBINER\_CONTIGUOUS, 522 MPI::COMBINER\_DARRAY, 522 MPI::COMBINER\_DUP, 522

MPI::COMBINER\_F90\_COMPLEX, 522 MPI::COMBINER\_F90\_INTEGER, 522 MPI::COMBINER\_F90\_REAL, 522

MPI::COMBINER\_F90\_REAL, 522 MPI::COMBINER\_HINDEXED, 522

MPI::COMBINER\_HINDEXED\_INTEGER,

MPI::COMBINER\_HVECTOR, 522

 $\begin{array}{c} \text{MPI::COMBINER\_HVECTOR\_INTEGER,} \\ 522 \end{array}$ 

MPI::COMBINER\_INDEXED, 522

MPI::COMBINER\_INDEXED\_BLOCK, 522

MPI::COMBINER\_NAMED, 522 MPI::COMBINER\_RESIZED, 522 MPI::COMBINER\_STRUCT, 522 MPI::COMBINER\_STRUCT\_INTEGER,

MPI::COMBINER\_SUBARRAY, 522 MPI::COMBINER\_VECTOR, 522 MPI::COMM\_NULL, 471, 475, 519

MPI::COMM\_SELF, 518 MPI::COMM\_WORLD, 518 MPI::COMPLEX, 472, 474, 517 MPI::CONGRUENT, 518 MPI::DATATYPE\_NULL, 519

MPI::DISPLACEMENT\_CURRENT, 522

MPI::DIST\_GRAPH, 520

MPI::DISTRIBUTE\_BLOCK, 523 MPI::DISTRIBUTE\_CYCLIC, 523 MPI::DISTRIBUTE\_DFLT\_DARG, 523 MPI::DISTRIBUTE\_NONE, 523 MPI::DOUBLE, 472, 474, 516

MPI::DOUBLE\_COMPLEX, 472, 474, 517

MPI::DOUBLE\_INT, 473, 518

MPI::DOUBLE\_PRECISION, 472, 474, 517

MPI::DUP\_FN, 521
MPI::ERR\_ACCESS, 514
MPI::ERR\_AMODE, 514
MPI::ERR\_ARG, 513
MPI::ERR\_ASSERT, 514
MPI::ERR\_BAD\_FILE, 514
MPI::ERR\_BASE, 514
MPI::ERR\_BUFFER, 513
MPI::ERR\_COMM, 513

MPI::ERR\_CONVERSION, 514

MPI::ERR\_COUNT, 513 MPI::ERR\_DIMS, 513 MPI::ERR\_DISP, 514

MPI::ERR\_DUP\_DATAREP, 514

 $MPI::ERR\_FILE, 514$ 

MPI::ERR_FILE_EXISTS, 514	MPI::F_COMPLEX16, 473, 474	1
MPI::ERR_FILE_IN_USE, 514	MPI::F_COMPLEX32, 473, 474	2
MPI::ERR_GROUP, 513	MPI::F_COMPLEX4, 473, 474	3
MPI::ERR_IN_STATUS, 514	MPI::F_COMPLEX8, 473, 474	4
MPI::ERR_INFO, 514	MPI::F_DOUBLE_COMPLEX, 473, 474,	5
MPI::ERR_INFO_KEY, 514	517	6
MPI::ERR_INFO_NOKEY, 514	MPI::FILE_NULL, 519	7
MPI::ERR_INFO_VALUE, 514	MPI::FLOAT, 472, 474, 516	8
MPI::ERR_INTERN, 513	MPI::FLOAT_INT, 473, 518	9
MPI::ERR_IO, 514	MPI::GRAPH, 520	10
•	,	11
MPI::ERR_KEYVAL, 514	MPI::GROUP_EMPTY, 519	12
MPI::ERR_LASTCODE, 514	MPI::GROUP_NULL, 519	13
MPI::ERR_LOCKTYPE, 514	MPI::HOST, 518	14
MPI::ERR_NAME, 514	MPI::IDENT, 518	15
MPI::ERR_NO_MEM, 514	MPI::IN_PLACE, 514	
MPI::ERR_NO_SPACE, 514	MPI::INFO_NULL, 519	16
MPI::ERR_NO_SUCH_FILE, 514	MPI::INT, 471, 472, 516	17
MPI::ERR_NOT_SAME, 514	MPI::INTEGER, 471, 472, 517	18
MPI::ERR_OP, 513	MPI::INTEGER1, 473, 474, 517	19
MPI::ERR_OTHER, 513	MPI::INTEGER16, 473, 474	20
MPI::ERR_PENDING, 513	MPI::INTEGER2, 473, 474, 517	21
MPI::ERR_PORT, 514	MPI::INTEGER4, 473, 474, 517	22
MPI::ERR_QUOTA, 514	MPI::INTEGER8, 473, 474, 517	23
MPI::ERR_RANK, 513	MPI::IO, 518	24
MPI::ERR_READ_ONLY, 514	MPI::KEYVAL_INVALID, 515	25
MPI::ERR_REQUEST, 513	MPI::LAND, 519	26
MPI::ERR_RMA_CONFLICT, 514	MPI::LASTUSEDCODE, 521	27
MPI::ERR_RMA_SYNC, 514	MPI::LB, 518	28
MPI::ERR_ROOT, 513	MPI::LOCK_EXCLUSIVE, 515	29
MPI::ERR_SERVICE, 514	MPI::LOCK_SHARED, 515	30
MPI::ERR_SIZE, 514	MPI::LOGICAL, 472, 474, 517	31
MPI::ERR_SPAWN, 514	MPI::LONG, 471, 472, 516	32
MPI::ERR_TAG, 513	MPI::LONG_DOUBLE, 472, 474, 516	33
MPI::ERR_TOPOLOGY, 513	MPI::LONG_DOUBLE_COMPLEX, 472,	34
MPI::ERR_TRUNCATE, 513	474, 517	35
MPI::ERR_TYPE, 513	MPI::LONG_DOUBLE_INT, 473, 518	36
MPI::ERR_UNKNOWN, 513	MPI::LONG_INT, 473, 518	37
MPI::ERR_UNSUPPORTED_DATA		38
		39
514	MPI::LONG_LONG_INT, 516	40
MPI::ERR_UNSUPPORTED_OPE		41
514	MPI::LXOR, 519	
MPI::ERR_WIN, 514	MPI::MAX, 519	42
MPI::ERRHANDLER_NULL, 519	MPI::MAX_DATAREP_STRING, 515	43
MPI::ERRORS_ARE_FATAL, 19, 5	•	44
MPI::ERRORS_RETURN, 19, 515	MPI::MAX_INFO_KEY, 515	45
MPI::ERRORS_THROW_EXCEPT		46
19, 23, 277, 515	MPI::MAX_OBJECT_NAME, 515	47
MPI::F_COMPLEX, 472, 474, 517	MPI::MAX_PORT_NAME, 515	48

429, 430, 441, 471, 510, 516, 517,

596

47

MPI::THREAD\_SERIALIZED, 522

MPI::THREAD\_SINGLE, 522

MPI::MAX\_PROCESSOR\_NAME, 515 MPI::TWODOUBLE\_PRECISION, 473, 518 MPI::MAXLOC, 474, 519 MPI::TWOINT, 473, 518 3 MPI::MIN, 519 MPI::TWOINTEGER, 473, 518 4 MPI::MINLOC, 474, 519 MPI::TWOREAL, 473, 518 5 MPI::MODE\_APPEND, 521 MPI::TYPECLASS\_COMPLEX, 523 6 MPI::MODE\_CREATE, 521 MPI::TYPECLASS\_INTEGER, 523 7 MPI::MODE\_DELETE\_ON\_CLOSE, 521 MPI::TYPECLASS\_REAL, 523 8 MPI::MODE\_EXCL, 521 MPI::UB, 518 MPI::MODE\_NOCHECK, 521 MPI::UNDEFINED, 515 10 MPI::MODE\_NOPRECEDE, 521 MPI::UNEQUAL, 518 11 MPI::MODE\_NOPUT, 521 MPI::UNIVERSE\_SIZE, 521 12MPI::MODE\_NOSTORE, 521 MPI::UNSIGNED, 471, 472, 516 MPI::MODE\_NOSUCCEED, 521 13MPI::UNSIGNED\_CHAR, 471, 472, 516 14MPI::MODE\_RDONLY, 521 MPI::UNSIGNED\_LONG, 471, 472, 516 15 MPI::MODE\_RDWR, 521 MPI::UNSIGNED\_LONG\_LONG, 471, 472, MPI::MODE\_SEQUENTIAL, 521 516 17MPI::MODE\_UNIQUE\_OPEN, 521 MPI::UNSIGNED\_SHORT, 471, 472, 516 18 MPI::MODE\_WRONLY, 521 MPI::WCHAR, 472, 516 19 MPI::NULL\_COPY\_FN, 521 MPI::WIN\_BASE, 521 20 MPI::NULL\_DELETE\_FN, 521 MPI::WIN\_DISP\_UNIT, 521 21MPI::OP\_NULL, 519 MPI::WIN\_NULL, 519  $^{22}$ MPI::ORDER\_C, 523 MPI::WIN\_SIZE, 521  $^{23}$ MPI::ORDER\_FORTRAN, 523 MPI::WTIME\_IS\_GLOBAL, 518  $^{24}$ MPI::PACKED, 471, 472, 516, 517 MPI\_2DOUBLE\_PRECISION, 168, 169, MPI::PROC\_NULL, 515 518 26 MPI::PROD, 519 MPI\_2INT, 168, 169, 518  $^{27}$ MPI::REAL, 472, 474, 517 MPI\_2INTEGER, 168, 169, 518 28 MPI\_2REAL, 168, 169, 518 MPI::REAL16, 473, 474  $^{29}$ MPI::REAL2, 473, 474, 517 MPI\_ADDRESS\_KIND, 15, <u>15</u>, 106, 481, 505, 506, 515 30 MPI::REAL4, 473, 474, 517 31MPI::REAL8, 473, 474, 517 MPI\_AINT, 29, 165, 516, 517, 593-596 MPI::REPLACE, 519 MPI\_ANY\_SOURCE, 30, 31, 42, 52, 53, 33 65-67, 71, 74, 75, 243, 273, 515 MPI::REQUEST\_NULL, 519 34MPI::ROOT, 515 MPI\_ANY\_TAG, 14, 30, 31, 33, 52, 53, 35MPI::SEEK\_CUR, 523 65-67, 71, 74-76, 515 36 MPI::SEEK\_END, 523 MPI\_APPNUM, 329, 330, 521 37 MPI::SEEK\_SET, 523 MPI\_ARGV\_NULL, 15, 310, 311, 481, 523 38 MPI::SHORT, 471, 472, 516 MPI\_ARGVS\_NULL, 15, 314, 481, 523 MPI::SHORT\_INT, 473, 518 MPI\_BAND, 165, 166, 519 40 MPI::SIGNED\_CHAR, 471, 472, 516 MPI\_BOR, 165, 166, 519 41 MPI\_BOTTOM, 10, 15, 16, 34, 94, 104, MPI::SIMILAR, 518 42 MPI::SUCCESS, 513 134, 254, 255, 312, 481, 484, 486, 43MPI::SUM, 519 489, 503, 504, 510, 514, 599 44 MPI::TAG\_UB, 518 MPI\_BSEND\_OVERHEAD, 48, 274, 515 45MPI::THREAD\_FUNNELED, 522 MPI\_BXOR, 165, 166, 519 MPI\_BYTE, 27, 28, 35-37, 127, 166, 390, MPI::THREAD\_MULTIPLE, 522

MPI_C_BOOL, 28, 165, 516, 593–596	MPI_COMM_WORLD, 14, 24, 29, 191–	1
MPI_C_COMPLEX, 28, 516, 593–596	193,199,200,211,219,220,240,	2
MPI_C_DOUBLE_COMPLEX, 28, 166, 516,	248, 272, 273, 276, 278, 286, 293-	3
593-596	295, 297, 305, 306, 308, 309, 313-	4
MPI_C_FLOAT_COMPLEX, 28, 165, 516,	315, 328–331, 385, 428, 447, 498,	5
593-596	509, 518, 598	6
MPI_C_LONG_DOUBLE_COMPLEX, 28,	MPI_COMPLEX, 27, 165, 432, 490, 517	7
166, 516, 593–596	MPI_COMPLEX16, 166, 517	8
MPI_CART, 258, 520	MPI_COMPLEX32, 166, 517	9
MPI_CHAR, 28, 38, 86, 167, 516, 593	MPI_COMPLEX4, 166, 517	10
MPI_CHARACTER, 27, 36–38, 167, 517	MPI_COMPLEX8, 166, 517	11
MPI_COMBINER_CONTIGUOUS, 106,	MPI_CONGRUENT, 200, 218, 518	12
110, 522	MPI_CONVERSION_FN_NULL, 436	13
MPI_COMBINER_DARRAY, 106, 111, 522	MPI_DATATYPE, 19	14
MPI_COMBINER_DUP, 106, 109, 522	MPI_DATATYPE_NULL, 100, 519	15
MPI_COMBINER_F90_COMPLEX, 106,	MPI_DISPLACEMENT_CURRENT, 402,	16
111, 522	522, 599	17
MPI_COMBINER_F90_INTEGER, 106, 111,	MPI_DIST_GRAPH, 258, 520, 595	18
522	MPI_DISTRIBUTE_BLOCK, 91, 523	19
MPI_COMBINER_F90_REAL, 106, 111,	MPI_DISTRIBUTE_CYCLIC, 91, 523	20
522	MPI_DISTRIBUTE_DFLT_DARG, 91, 523	2
MPI_COMBINER_HINDEXED, 106, 110,	MPI_DISTRIBUTE_NONE, 91, 523	22
522	MPI_DOUBLE, 28, 165, 489, 516	23
MPI_COMBINER_HINDEXED_INTEGER,	MPI_DOUBLE_COMPLEX, 27, 166, 432,	24
106, 110, 522	490, 517	25
MPI_COMBINER_HVECTOR, 106, 110,	MPI_DOUBLE_INT, 168, 169, 518	26
522	MPI_DOUBLE_PRECISION, 27, 165, 490,	27
MPI_COMBINER_HVECTOR_INTEGER,	517	28
106, 110, 522	MPI_DUP_FN, 521	29
MPI_COMBINER_INDEXED, 106, 110,	MPI_ERR_ACCESS, 285, 394, 448, 514	30
522	MPI_ERR_AMODE, 285, 393, 448, 514	3
MPI_COMBINER_INDEXED_BLOCK, 106,	MPI_ERR_ARG, 284, 513	32
110, 522	MPI_ERR_ASSERT, 284, 363, 514	33
MPI_COMBINER_NAMED, 106, 109, 522	MPI_ERR_BAD_FILE, 285, 448, 514	34
MPI_COMBINER_RESIZED, 106, 111, 522	MPI_ERR_BASE, 275, 284, 363, 514	35
MPI_COMBINER_STRUCT, 106, 110, 522	MPI_ERR_BUFFER, 284, 513	36
MPI_COMBINER_STRUCT_INTEGER,	MPI_ERR_COMM, 284, 513	37
106, 110, 522	MPI_ERR_CONVERSION, 285, 437, 448,	38
MPI_COMBINER_SUBARRAY, 106, 111,	514	39
522	MPI_ERR_COUNT, 284, 513	40
MPI_COMBINER_VECTOR, 106, 110, 522	MPI_ERR_DIMS, 284, 513	41
MPI_COMM_NULL, 191, 203–206, 208,	MPI_ERR_DISP, 284, 363, 514	42
240, 248, 250, 312, 331, 332, 519,	MPI_ERR_DUP_DATAREP, 285, 434, 448,	43
597	514	4
MPI_COMM_PARENT, 240	MPI_ERR_FILE, 285, 448, 514	45
MPI_COMM_SELF, 191, 224, 240, 295,	MPI_ERR_FILE_EXISTS, 285, 448, 514	46
331, 391, 518, 595	MPI_ERR_FILE_IN_USE, 285, 394, 448,	47
, ,,	514	48

MPI\_ERR\_GROUP, 284, 513 MPI\_ERRORS\_ARE\_FATAL, 276, 277, 288, MPI\_ERR\_IN\_STATUS, 32, 34, 53, 60, 363, 447, 515 3 62, 278, 284, 376, 406, 477, 514 MPI\_ERRORS\_RETURN, 276, 277, 289, 4 MPI\_ERR\_INFO, 284, 514 447, 509, 515 5 MPI\_ERR\_INFO\_KEY, 284, 300, 514 MPI\_F\_STATUS\_IGNORE, 502, 523 6 MPI\_ERR\_INFO\_NOKEY, 284, 301, 514 MPI\_F\_STATUSES\_IGNORE, 502, 523 7 MPI\_ERR\_INFO\_VALUE, 284, 300, 514 MPI\_FILE\_NULL, 394, 447, 519 8 MPI\_ERR\_INTERN, 284, 513 MPI\_FLOAT, 28, 86, 163, 165, 431, 516 MPI\_ERR\_IO, 285, 448, 514 MPI\_FLOAT\_INT, 12, 168, 169, 518 10 MPI\_ERR\_KEYVAL, 236, 284, 514 MPI\_GRAPH, 258, 520 11MPI\_ERR\_LASTCODE, 283, 285–287, 514 MPI\_GROUP\_EMPTY, 190, 195, 196, 202-12MPI\_ERR\_LOCKTYPE, 284, 363, 514 204, 519 13MPI\_ERR\_NAME, 284, 325, 514 MPI\_GROUP\_NULL, 190, 198, 519 14MPI\_ERR\_NO\_MEM, 275, 284, 514 MPI\_HOST, 272, 518 15MPI\_ERR\_NO\_SPACE, 285, 448, 514 MPI\_IDENT, 193, 200, 518 16MPI\_ERR\_NO\_SUCH\_FILE, 285, 394, 448, MPI\_IN\_PLACE, 15, 134, 160, 481, 489, 17 514 514 18 MPI\_ERR\_NOT\_SAME, 285, 448, 514 MPI\_INFO\_NULL, 256, 303, 311, 321, 393, 19 MPI\_ERR\_OP, 284, 513 394, 403, 519 20MPI\_ERR\_OTHER, 283, 284, 513 MPI\_INT, 12, 28, 78, 165, 431, 432, 489,  $^{21}$ MPI\_ERR\_PENDING, 60, 284, 513 509, 511, 516  $^{22}$ MPI\_ERR\_PORT, 284, 322, 514 MPI\_INT16\_T, 28, 165, 516, 593-596  $^{23}$ MPI\_ERR\_QUOTA, 285, 448, 514 MPI\_INT32\_T, 28, 165, 516, 593-596  $^{24}$ MPI\_ERR\_RANK, 284, 513 MPI\_INT64\_T, 28, 165, 516, 593-596 MPI\_ERR\_READ\_ONLY, 285, 448, 514 MPI\_INT8\_T, 28, 165, 516, 593-596 26 MPI\_ERR\_REQUEST, 284, 513 MPI\_INTEGER, 27, 35, 165, 489, 490,  $^{27}$ MPI\_ERR\_RMA\_CONFLICT, 284, 363, 511, 517 28 MPI\_INTEGER1, 27, 165, 517 514  $^{29}$ MPI\_ERR\_RMA\_SYNC, 284, 363, 514 MPI\_INTEGER16, 165, 517 30 MPI\_ERR\_ROOT, 284, 513 MPI\_INTEGER2, 27, 165, 431, 517 31MPI\_ERR\_SERVICE, 284, 324, 514 MPI\_INTEGER4, 27, 165, 517 MPI\_ERR\_SIZE, 284, 363, 514 MPI\_INTEGER8, 165, 494, 517 33 MPI\_ERR\_SPAWN, 284, 311, 312, 514 MPI\_INTEGER\_KIND, 15, 106, 505, 515 34MPI\_ERR\_TAG, 284, 513 MPI\_IO, 272, 273, 518 35MPI\_ERR\_TOPOLOGY, 284, 513 MPI\_KEYVAL\_INVALID, 228–230, 515 36 MPI\_ERR\_TRUNCATE, 284, 513 MPI\_LAND, 165, 166, 519 37MPI\_ERR\_TYPE, 284, 513 MPI\_LASTUSEDCODE, 286, 521 38 MPI\_ERR\_UNKNOWN, 283, 284, 513 MPI\_LB, 16, 17, 89, 92, 96-98, 101, 430, MPI\_ERR\_UNSUPPORTED\_DATAREP, 518 40 285, 448, 514 MPI\_LOCK\_EXCLUSIVE, 357, 515 41 MPI\_ERR\_UNSUPPORTED\_OPERATION. MPI\_LOCK\_SHARED, 357, 515 42 285, 448, 514 MPI\_LOGICAL, 27, 165, 517 43MPI\_ERR\_WIN, 284, 363, 514 MPI\_LONG, 28, 165, 516 44MPI\_ERRCODES\_IGNORE, 15, 312, 481, MPI\_LONG\_DOUBLE, 28, 165, 516 45523 MPI\_LONG\_DOUBLE\_INT, 168, 518  $^{46}$ MPI\_ERRHANDLER\_NULL, 282, 519 MPI\_LONG\_INT, 168, 169, 518 47MPI\_ERROR, 32, 53, 515 MPI\_LONG\_LONG, 28, 165, 516, 596 MPI\_LONG\_LONG\_INT, 28, 165, 516, 596 MPI\_ERROR\_STRING, 283

MPI_LOR, 165, 166, 519	272, 273, 339, 515, 596, 598, 599	1
MPI_LXOR, 165, 166, 519	MPI_PROD, 165, 166, 519	2
MPI_MAX, 163, 165, 166, 181, 519	MPI_REAL, 27, 35, 165, 432, 489, 490,	3
MPI_MAX_DATAREP_STRING, 15, 404,	496, 517	4
434, 515	MPI_REAL16, 165, 517	5
MPI_MAX_ERROR_STRING, 15, 282, 287,	MPI_REAL2, 27, 165, 517	6
515	MPI_REAL4, 27, 165, 489, 494, 517	7
MPI_MAX_INFO_KEY, 15, 284, 299, 301,	MPI_REAL8, 27, 165, 489, 517, 594	8
302, 515	MPI_REPLACE, 346, 519, 595, 599	9
MPI_MAX_INFO_VAL, 15, 284, 299, 515	MPI_REQUEST_NULL, 53–55, 58–61, 376,	10
MPI_MAX_OBJECT_NAME, 15, 239, 240,	519	11
515, 597	MPI_ROOT, 137, 515	12
MPI_MAX_PORT_NAME, 15, 320, 515	MPI_SEEK_CUR, 415, 421, 523	13
MPI_MAX_PROCESSOR_NAME, 15, 274,	MPI_SEEK_END, 415, 421, 523	14
515, 598	MPI_SEEK_SET, 415, 421, 523	15
MPI_MAXLOC, 165, 167, 168, 171, 519	MPI_SHORT, 28, 165, 516	16
MPI_MIN, 165, 166, 519	MPI_SHORT_INT, 168, 518	17
MPI_MINLOC, 165, 167, 168, 171, 519	MPI_SIGNED_CHAR, 28, 165, 167, 516,	18
MPI_MODE_APPEND, 392, 393, 521	596	19
MPI_MODE_CREATE, 392, 393, 400, 521		20
	MPI_SIMILAR, 193, 200, 218, 518	21
MPI_MODE_DELETE_ON_CLOSE, 392-	MPI_SOURCE, 32, 515	22
394, 521	MPI_STATUS, 21, 33, 34, 53	23
MPI_MODE_EXCL, 392, 393, 521	MPI_STATUS_IGNORE, 10, 15, 33, 34,	24
MPI_MODE_NOCHECK, 359, 360, 521	375, 406, 481, 489, 502, 510, 523,	25
MPI_MODE_NOPRECEDE, 359, 360, 521	591	26
MPI_MODE_NOPUT, 359, 360, 521	MPI_STATUS_SIZE, 15, 32, 515	
MPI_MODE_NOSTORE, 359, 360, 521	MPI_STATUSES_IGNORE, 14, 15, 34, 375,	27
MPI_MODE_NOSUCCEED, 359, 360, 521	376, 481, 502, 523, 591	28
MPI_MODE_RDONLY, 392, 393, 398, 521	MPI_SUBVERSION, 272, 523	29
MPI_MODE_RDWR, 392, 393, 521	MPI_SUCCESS, 17, 18, 53, 60, 62, 227–	30
MPI_MODE_SEQUENTIAL, 392, 393, 395,	232, 234, 235, 283, 284, 288, 289,	31
396, 402, 407, 410, 420, 440, 521,	312, 437, 462, 463, 513	32
599	MPI_SUM, 165, 166, 509, 519	33
MPI_MODE_UNIQUE_OPEN, 392, 393,	MPI_TAG, 32, 515	34
521	MPI_TAG_UB, 29, 272, 505, 509, 518	35
MPI_MODE_WRONLY, 392, 393, 521	MPI_THREAD_FUNNELED, 384, 385, 522	36
MPI_NULL_COPY_FN, 521	MPI_THREAD_MULTIPLE, 385, 387, 522	37
MPI_NULL_DELETE_FN, 521	MPI_THREAD_SERIALIZED, 385, 522	38
MPI_OFFSET, 29, 165, 516, 517, 593–596	MPI_THREAD_SINGLE, 384–386, 522	39
MPI_OFFSET_KIND, 15, <u>16</u> , 29, 442, 481,	MPI_TYPECLASS_COMPLEX, 495, 523	40
515	MPI_TYPECLASS_INTEGER, 495, 523	41
MPI_OP_NULL, 174, 519	MPI_TYPECLASS_REAL, 495, 523	42
MPI_ORDER_C, 14, 88, 91, 92, 523	MPI_UB, 12, 16, 17, 89, 93, 96–98, 101,	43
MPI_ORDER_FORTRAN, 14, 88, 91, 523	430, 518	44
MPI_PACKED, 27, 28, 35, 122, 123, 127,	MPI_UINT16_T, 28, 165, 516, 593–596	45
432, 471, 510, 516, 517	MPI_UINT32_T, 28, 165, 516, 593–596	46
MPI_PROC_NULL, 26, 75, 76, 137, 138,	MPI_UINT64_T, 28, 165, 516, 593–596	47
140, 142, 150, 151, 164, 193, 265,	MPI_UINT8_T, 28, 165, 516, 593–596	48
	, , , , , ,	

```
1
     MPI_UNDEFINED, 33, 58, 59, 61, 62,
2
             103, 192, 193, 206, 258, 267, 268,
3
            491, 515, 596
4
     MPI_UNEQUAL, 193, 200, 218, 518
5
     MPI_UNIVERSE_SIZE, 308, 328, 521
6
     MPI_UNSIGNED, 28, 165, 516
7
     MPI_UNSIGNED_CHAR, 28, 165, 167,
8
             516
9
     MPI_UNSIGNED_LONG, 28, 165, 516
10
     MPI_UNSIGNED_LONG_LONG, 28, 165,
11
             516, 596
12
     MPI_UNSIGNED_SHORT, 28, 165, 516
13
     MPI_UNWEIGHTED, 15, 253-256, 263,
14
             264, 481, 523, 594
15
     MPI_VERSION, 272, 523
     MPI_WCHAR, 28, 167, 241, 432, 516, 596
17
     MPI_WIN_BASE, 338, 509, 521
18
     MPI_WIN_DISP_UNIT, 338, 521
19
     MPI_WIN_NULL, 338, 519
20
     MPI_WIN_SIZE, 338, 521
21
     MPI_WTIME_IS_GLOBAL, 272, 273, 290,
^{22}
             505, 518
23
^{24}
26
27
28
29
30
31
33
34
35
36
37
38
40
41
42
43
44
```

### MPI Declarations Index

This index refers to declarations needed in C/C++, such as address kind integers, handles, etc. The underlined page numbers is the "main" reference (sometimes there are more than one when key concepts are discussed in multiple areas).

```
MPI::Aint, 15, <u>15</u>, 19, 79, <u>79</u>, 81, 84, 86,
                                                  MPI::Status, <u>30</u>, 32, 53, 54, 57–62, 64–66,
        94, 97, 98, 107, 127, 128, 336, 340,
                                                           68, 74, 75, 102, 374, 380, 407–409,
        342, 345, 431, 434, 459–462, 504,
                                                           411-413, 417, 419, 420, 423-427,
        504, 505, 524
                                                           468, 469, 502, 524
                                                  MPI::Win, 231-233, 241, 242, 280, 288,
MPI::Cartcomm, 248, 468, 474, 524
MPI::Comm, 26, 194, 199–202, 205, 208,
                                                           336, 337, 338, 340, 342, 345, 352-
        217, 218, 220, 226, 229, 230, 468,
                                                           355, 357, 468, 499, 524
        474, 475, 524
                                                  MPI_Aint, 15, 15, 18, 29, 79, 79, 81, 84,
MPI::Datatype, 19, 79, 468, 524
                                                           86, 94, 97, 98, 107, 127, 128, 336,
MPI::Distgraphcomm, <u>474</u>, 524, 594
                                                           340, 342, 345, 431, 434, 459–462,
MPI::Errhandler, <u>278</u>, 279–282, 464, 465,
                                                           482, 504, 504, 505, 506, 524
        468, 499, 524
                                                  MPI_Comm, 26, 194, 199-202, 205, 208,
MPI::Exception, 19, 23, 468, 476, 524
                                                           217, 218, 220, 226, 229, 230, 518,
MPI::File, 281, 282, 288, <u>391</u>, 393, 395–
                                                           519, 524
                                                  MPI_Datatype, 79, 486, 516–519, 524
        399, 401, 403, 407–421, 423–427,
        431, 439, 440, 468, 499, 524
                                                  MPI_Errhandler, 278, 279–282, 464, 465,
MPI::Graphcomm, 250, 468, 474, 524
                                                           499, 515, 519, 524
MPI::Grequest, 374, 374, 468, 524
                                                  MPI_File, 281, 282, 288, 391, 393, 395-
MPI::Group, 192, 192, 193-198, 202, 218,
                                                           399, 401, 403, 407–421, 423–427,
        338, 353, 354, 397, 468, 499, 524
                                                           431, 439, 440, 499, 519, 524
MPI::Info, 274, 299, 299, 300-303, 308,
                                                  MPI_Fint, 499, 523, 524, 595
        311, 313, 320–325, 391, 394, 398,
                                                  MPI_Group, 192, 192, 193-198, 202, 218,
                                                           338, 353, 354, 397, 499, 519, 524
        399, 401, 468, 499, 524
MPI::Intercomm, 468, 474, 524
                                                  MPI_Info, 274, 299, 299, 300–303, 308,
MPI::Intracomm, 468, <u>474</u>, 524
                                                           311, 313, 320–325, 391, 394, 398,
MPI::Offset, 16, 16, 19, 395, 396, 401, 403,
                                                           399, 401, 499, 519, 524, 598
        407-410, 415, 416, 420, 421, 423,
                                                  MPI_Offset, 16, 16, 18, 29, 395, 396, 401,
        424, 435, 442, 524
                                                           403, 407–410, 415, 416, 420, 421,
MPI::Op, 163, <u>171</u>, 174, 175, 177–181, 345,
                                                           423, 424, 435, 442, 442, 498, 524
        468, 499, 524
                                                  MPI_Op, 163, 171, 174, 175, 177–181, 345,
MPI::Prequest, 70, 468, 524
                                                           499, 519, 524
MPI::Request, 50-52, <u>53</u>, 54, 55, 57-62,
                                                  MPI_Request, 50-52, <u>53</u>, 54, 55, 57-62,
        64, 67, 69–72, 374, 377, 409, 410,
                                                           64, 67, 69–72, 374, 377, 409, 410,
        413, 414, 418, 468, 499, 524
                                                           413, 414, 418, 499, 519, 524
```

MPI\_Status, <u>30</u>, 32, 53, 54, 57–62, 64–66, 68, 74, 75, 102, 374, 380, 407–409, 411-413, 417, 419, 420, 423-427,502, 523, 524 MPI\_Win, 231-233, 241, 242, 280, 288, 336, 337, 338, 340, 342, 345, 352-355, 357, 499, 519, 524

# MPI Callback Function Prototype Index

This index lists the C typedef names for callback routines, such as those used with attribute caching or user-defined reduction operations. C++ names for these typedefs and Fortran example prototypes are given near the text of the C name.

```
MPI_Comm_copy_attr_function, 17, 226,
        520, 525
MPI_Comm_delete_attr_function, 17, 226,
        520, 525
MPI_Comm_errhandler_fn, 466, 595
MPI_Comm_errhandler_function, 17, 278,
       466, 525, 595
MPI_Copy_function, 17, 462, 521, 528
MPI_Datarep_conversion_function, 435, 525
MPI_Datarep_extent_function, 434, 525
MPI_Delete_function, 17, 463, 521, 528
MPI_File_errhandler_fn, 466, 595
MPI_File_errhandler_function, 281, 466,
       525, 595
MPI_Grequest_cancel_function, 376, 525
MPI_Grequest_free_function, 375, 525
MPI_Grequest_query_function, 374, 525
MPI_Handler_function, 17, 464, 528
MPI_Type_copy_attr_function, 234, 520,
       525
MPI_Type_delete_attr_function, 234, 520,
        525
MPI_User_function, 172, 525
MPI_Win_copy_attr_function, 231, 520,
        525
MPI_Win_delete_attr_function, 231, 520,
       525
MPI_Win_errhandler_fn, 466, 595
MPI_Win_errhandler_function, 280, 466,
```

525, 595

The underlined page numbers refer to the function definitions.

```
MPI_ABORT, 172, 276, 291, 294, 330, 498,
                                          MPI_CART_GET, 247, 259, 260, 597
                                          MPI_CART_MAP, 247, 267, 267, 268
       598
MPI_ACCUMULATE, 335, 339, 345, 346,
                                          MPI_CART_RANK, 247, 260, 260, 597
                                          MPI_CART_SHIFT, 247, 265, 265, 266,
       347, 369, 595, 598, 599
MPI_ADD_ERROR_CLASS, 286, 286
                                                  597
MPI_ADD_ERROR_CODE, 287
                                          MPI_CART_SUB, 247, 266, 266, 267, 268,
MPI_ADD_ERROR_STRING, 287, 287
                                                  598
MPI_ADDRESS, 17, 94, 461, 505
                                          MPI_CARTDIM_GET, 247, 259, <u>259</u>, 597
MPI_ALLGATHER, 131, 135, 154, 154,
                                          MPI_CLOSE_PORT, 320, 321, 323
       155 - 157
                                          MPI_COMM_ACCEPT, 319–321, 321, 322,
MPI_ALLGATHERV, 131, 135, 155, 156
                                                  329, 330
MPI_ALLOC_MEM, <u>274</u>, 275, 284, 337,
                                          MPI_COMM_C2F, 499
       341, 358, 481
                                          MPI_COMM_CALL_ERRHANDLER, 288,
MPI_ALLREDUCE, 131, 134, 135, 164,
       171, 175, 175, 596
                                          MPI_COMM_CLONE, 475
MPI_ALLTOALL, 131, 135, 157, 157, 158-
                                          MPI_COMM_COMPARE, 200, 218
                                          MPI_COMM_CONNECT, 284, 322, 322,
       160, 594
MPI_ALLTOALLV, 131, 134, 135, 159,
                                                  329, 330
                                          MPI_COMM_CREATE, 198, 202, 203-206,
       159, 160, 162, 594
MPI_ALLTOALLW, 131, 135, <u>160</u>, 161,
                                                  247, 594
       162, 594
                                          MPI_COMM_CREATE_ERRHANDLER,
MPI_ATTR_DELETE, 17, 230, 236, 463,
                                                  17, 277, 278, 279, 464, 526
                                          MPI_COMM_CREATE_KEYVAL, 17, 224,
       464
MPI_ATTR_GET, 17, 230, 236, 464, 506
                                                  226, 228, 236, 462, 505, 526, 596
MPI_ATTR_PUT, 17, 229, 236, 463, 506,
                                          MPI_COMM_DELETE_ATTR, 17, 224,
                                                  228, 229, 230, 236, 464
       509
                                          MPI_COMM_DISCONNECT, 236, 313, 330,
MPI_BARRIER, 131, 135, 137, 137, 444
MPI_BCAST, 131, 135, 138, 138, 164, 469
                                                  331, 331
                                          MPI_COMM_DUP, 194, 198, 201, 202, 203,
MPI_BSEND, <u>40</u>, 48, 274, 292
MPI_BSEND_INIT, 70, 72
                                                  208, 219, 221, 225, 227, 230, 236,
MPI_BUFFER_ATTACH, 21, 46, 54
                                                  243, 462
MPI_BUFFER_DETACH, 46, 292
                                          MPI_COMM_DUP_FN, 17, 227, 227, 228,
MPI_CANCEL, 42, 54, 65, 67, 68, 69, 373,
                                                  520
       376, 377
                                          MPI_COMM_F2C, 499
MPI_CART_COORDS, 247, 261, 261, 597
                                          MPI_COMM_FREE, 198, 202, 208, 208,
MPI_CART_CREATE, 217, 246-248, 248,
                                                  219, 221, 228-230, 236, 295, 313,
       249, 250, 259, 266, 267, 597
                                                  330, 331, 463, 471
```

MPI_COMM_FREE_KEYVAL, 17, 224,	MPI_DIST_NEIGHBORS_COUNT, 247,	1
228, 236, 463	595	2
MPI_COMM_GET_ATTR, 17, 224, 229,	MPI_DUP_FN, 17, 227, 462, 463	3
<u>229</u> , 236, 272, 463, 506, 509	MPI_ERRHANDLER_C2F, 499	4
MPI_COMM_GET_ERRHANDLER, 17,	MPI_ERRHANDLER_CREATE, 17, 278,	5
277, <u>279</u> , 465, 598	464	6
MPI_COMM_GET_NAME, 239, <u>239</u> , 240,	MPI_ERRHANDLER_F2C, 499	7
597	MPI_ERRHANDLER_FREE, 277, 282, 598	8
MPI_COMM_GET_PARENT, 240, 309,	MPI_ERRHANDLER_GET, 17, 277, 279,	9
312, 312, 313	465, 598	10
MPI_COMM_GROUP, 14, 192, 194, <u>194</u> ,	MPI_ERRHANDLER_SET, 17, 279, <u>465</u>	11
198–200, 218, 277, 598	MPI_ERROR_CLASS, 283, 283, 285	12
MPI_COMM_JOIN, <u>331</u> , 332, 333	MPI_ERROR_STRING, <u>282</u> , 283, 285, 287	13
MPI_COMM_NULL_COPY_FN, 17, 227,	MPI_EXSCAN, 131, 135, 164, 171, 181,	14
227, 228, 520	181, 594	15
MPI_COMM_NULL_DELETE_FN, 17, 228,	MPI_FILE_C2F, <u>499</u>	16
	,	17
228, 520 MDL COMM DANK 100, 100, 218	MPI_FILE_CALL_ERRHANDLER, <u>288</u> ,	18
MPI_COMM_RANK, 199, <u>199</u> , 218 MPI_COMM_REMOTE_GROUP, 218	289 MDI EU E CLOSE 221 201 202 204	19
, <del></del>	MPI_FILE_CLOSE, 331, 391, <u>393</u> , 394	20
MPI_COMM_REMOTE_SIZE, 218, 219	MPI_FILE_CREATE_ERRHANDLER, 277,	21
MPI_COMM_SET_ATTR, 17, 224, 228,	281, <u>281</u> , 527	22
229, 236, 463, 506, 509 MDL COMM SET EDDITANDLED 17, 277	MPI_FILE_DELETE, 393, 394, <u>394</u> , 398,	23
MPI_COMM_SET_ERRHANDLER, 17, 277,	400, 447 MDL EH E E2C 400	24
279, 465	MPI_FILE_F2C, <u>499</u>	25
MPI_COMM_SET_NAME, <u>238</u> , 239	MPI_FILE_GET_AMODE, 397, 397	26
MPI_COMM_SIZE, 21, 199, <u>199</u> , 200, 218	MPI_FILE_GET_ATOMICITY, 440, 440	
MPI_COMM_SPAWN, 297, 306–308, <u>308</u> ,	MPI_FILE_GET_BYTE_OFFSET, 410, 416,	28
309, 311–316, 328, 329	416, 421	29
MPI_COMM_SPAWN_MULTIPLE, 297,	MPI_FILE_GET_ERRHANDLER, 277, 282,	30
306, 307, 312, <u>313</u> , 314, 315, 329	447, 598	31
MPI_COMM_SPLIT, 203, 205, <u>205</u> , 206,	MPI_FILE_GET_GROUP, 397, 397	32
207, 243, 247, 248, 250, 267, 268,	MPI_FILE_GET_INFO, 399, <u>399</u> , 400, 599	
594	MPI_FILE_GET_POSITION, 415, 416	33
MPI_COMM_TEST_INTER, 217, 217	MPI_FILE_GET_POSITION_SHARED, 420	,
MPI_DIMS_CREATE, 247–249, <u>249</u>	421, <u>421</u> , 440	35
MPI_DIST_GRAPH_CREATE, 246, 247,	MPI_FILE_GET_SIZE, 396, <u>396</u> , 442	36
252, <u>254</u> , 255–257, 264, 265, 594	MPI_FILE_GET_TYPE_EXTENT, 430,	37
MPI_Dist_graph_create, 255	<u>431,</u> 437	38
MPI_DIST_GRAPH_CREATE_ADJACENT,	MPI_FILE_GET_VIEW, 403, <u>403</u> , 404	39
$246, 247, 252, \underline{252}, 253, 256, 264,$	MPI_FILE_IREAD, 404, <u>413</u> , 414, 422,	40
265, 594	438	41
MPI_DIST_GRAPH_NEIGHBOR_COUNT,	$MPI\_FILE\_IREAD\_AT, 404, \underline{409}, 410$	42
265	MPI_FILE_IREAD_SHARED, 404, 418,	43
MPI_DIST_GRAPH_NEIGHBORS, 263,	418	44
$264,  \underline{264}$	MPI_FILE_IWRITE, 404, <u>414</u> , 415	45
MPI_DIST_GRAPH_NEIGHBORS_COUNT,	MPI_FILE_IWRITE_AT, 404, 410, <u>410</u>	46
$263,  \underline{263},  264$	$MPI\_FILE\_IWRITE\_SHARED, 404, \underline{418},$	47
MPI_DIST_NEIGHBORS, 247, 595	419	48

1 MPI\_FILE\_OPEN, 285, 383, 391, 391, 392, MPI\_FILE\_WRITE\_AT, 404, 405, 408, 408, 2 393, 398–400, 402, 416, 441, 442, 409, 410 3 447, 448 MPI\_FILE\_WRITE\_AT\_ALL, 404, 409, 4 MPI\_FILE\_PREALLOCATE, 395, 395, 396, 5 438, 442, 443 MPI\_FILE\_WRITE\_AT\_ALL\_BEGIN, 404, 6 MPI\_FILE\_READ, 404, 411, 411, 412, 414, 4247 MPI\_FILE\_WRITE\_AT\_ALL\_END, 404, 442, 443 8 MPI\_FILE\_READ\_ALL, 404, 412, 412, 422, 4249 423 MPI\_FILE\_WRITE\_ORDERED, 404, 419, 10 MPI\_FILE\_READ\_ALL\_BEGIN, 404, 422, 420, 420 11 423, 425, 438 MPI\_FILE\_WRITE\_ORDERED\_BEGIN, 12MPI\_FILE\_READ\_ALL\_END, 404, 422, 404, 427 13 MPI\_FILE\_WRITE\_ORDERED\_END, 404, 423, 425, 438 14MPI\_FILE\_READ\_AT, 404, 407, 407, 408, 42715 410 MPI\_FILE\_WRITE\_SHARED, 404, 405, 16 MPI\_FILE\_READ\_AT\_ALL, 404, 407, 408 417, 418–420 17MPI\_FILE\_READ\_AT\_ALL\_BEGIN, 404, MPI\_FINALIZE, 14, 23, 272, 291, 291, 18 292-296, 330, 331, 382, 391, 498, 19 MPI\_FILE\_READ\_AT\_ALL\_END, 404, 423 502, 598 20MPI\_FILE\_READ\_ORDERED, 404, 419, MPI\_FINALIZED, 20, 291, 293, 295, 296, 21296, 498 420  $^{22}$ MPI\_FILE\_READ\_ORDERED\_BEGIN, 404, MPI\_FREE\_MEM, 275, 275, 284 23 MPI\_GATHER, 131, 134, 135, 139, 141,  $^{24}$ MPI\_FILE\_READ\_ORDERED\_END, 404, 142, 149, 150, 154, 155, 164 25 MPI\_GATHERV, 131, 135, 141, 141, 142, 26 MPI\_FILE\_READ\_SHARED, 404, 417, 417, 143, 151, 156 27 418, 420 MPI\_GET, 335, 339, 342, 347, 368, 369, 28 MPI\_FILE\_SEEK, 415, 415, 416 599  $^{29}$ MPI\_FILE\_SEEK\_SHARED, 420, 420, 421, MPI\_GET\_ADDRESS, 17, 79, 94, 94, 95, 30 440 104, 461, 484, 486, 503, 504 31MPI\_FILE\_SET\_ATOMICITY, 393, 439, MPI\_GET\_COUNT, 32, <u>32</u>, 33, 53, 102, 32 103, 380, 406, 596 33 MPI\_FILE\_SET\_ERRHANDLER, 277, 281, MPI\_GET\_ELEMENTS, 53, 102, 102, 103, 34 380, 381, 406 35 MPI\_FILE\_SET\_INFO, 398, 398, 399, 400, MPI\_GET\_PROCESSOR\_NAME, 273, 274, 36 598 37MPI\_FILE\_SET\_SIZE, 395, 395, 396, 438, MPI\_GET\_VERSION, 271, 272, 291, 293 38 441 - 443MPI\_GRAPH\_CREATE, 246, 247, 250, 39 MPI\_FILE\_SET\_VIEW, 89, 285, 392, 398-250, 256, 258, 259, 262, 268, 597 40 401, 401, 402, 403, 416, 421, 429, MPI\_GRAPH\_GET, 247, 258, 259 41 MPI\_GRAPH\_MAP, 247, 268, 268 434, 442, 448, 599 42 MPI\_FILE\_SYNC, 394, 404, 438–440, 440, MPI\_GRAPH\_NEIGHBORS, 247, 261, 262, 43 44 MPI\_FILE\_WRITE, 404, 405, <u>412</u>, 413, MPI\_GRAPH\_NEIGHBORS\_COUNT, 247, 45 415, 442 <u>261</u>, 262, 595  $^{46}$ MPI\_FILE\_WRITE\_ALL, 404, 413, 413 MPI\_GRAPHDIMS\_GET, 247, 258, 258 47MPI\_FILE\_WRITE\_ALL\_BEGIN, 404, 425 MPI\_GREQUEST\_COMPLETE, 374-377, 48 MPI\_FILE\_WRITE\_ALL\_END, 404, 426 <u>377</u>

MPI_GREQUEST_START, 374, <u>374</u> , 527,	MPI_ISSEND, <u>51</u>	1
595	MPI_KEYVAL_CREATE, 17, 226, 228,	2
MPI_GROUP_C2F, <u>499</u>	462, 463, 528	3
MPI_GROUP_COMPARE, <u>193</u> , 196	MPI_KEYVAL_FREE, 17, 229, 236, <u>463</u>	4
MPI_GROUP_DIFFERENCE, <u>195</u>	MPI_LOOKUP_NAME, 284, 319, 323, 325,	5
MPI_GROUP_EXCL, 196, <u>196</u> , 198	325	6
MPI_GROUP_F2C, <u>499</u>	MPI_NULL_COPY_FN, 17, 227, 462, 463	7
MPI_GROUP_FREE, 198, <u>198</u> , 199, 200,	MPI_NULL_DELETE_FN, 17, 228, 463	8
277, 598	MPI_OP_C2F, <u>499</u>	9
MPI_GROUP_INCL, 196, <u>196</u> , 197	MPI_OP_COMMUTATIVE, <u>177</u> , 594	10
MPI_GROUP_INTERSECTION, 195	MPI_OP_CREATE, 171, <u>171</u> , 173, 525	11
MPI_GROUP_RANGE_EXCL, <u>197</u> , 198	MPI_OP_F2C, <u>499</u>	12
MPI_GROUP_RANGE_INCL, 197, <u>197</u>	MPI_OP_FREE, <u>174</u>	13
MPI_GROUP_RANK, <u>192</u> , 200	MPI_OPEN_PORT, 319, 320, <u>320</u> , 321–	14
MPI_GROUP_SIZE, <u>192</u> , 199	323,  325	15
MPI_GROUP_TRANSLATE_RANKS, 193,	MPI_PACK, 48, <u>121</u> , 124, 127, 432, 435	16
193, 596	MPI_PACK_EXTERNAL, 7, 127, <u>127</u> , 493,	17
MPI_GROUP_UNION, <u>194</u>	596	18
MPI_IBSEND, <u>50</u> , 54, 72	MPI_PACK_EXTERNAL_SIZE, <u>128</u>	19
MPI_INFO_C2F, <u>499</u>	MPI_PACK_SIZE, 48, 124, <u>124</u>	20
MPI_INFO_CREATE, 300, <u>300</u>	MPI_PCONTROL, 453–455, <u>455</u>	21
MPI_INFO_DELETE, 284, <u>300</u> , 301, 302	MPI_PROBE, 31, 33, 34, 64–66, <u>66</u> , 67,	22
MPI_INFO_DUP, 303, <u>303</u>	383	23
MPI_INFO_F2C, <u>499</u>	MPI_PUBLISH_NAME, 319, 323, <u>323</u> , 324,	24
MPI_INFO_FREE, <u>303</u> , 399	325	25
MPI_INFO_GET, 299, <u>301</u> , 598	MPI_PUT, 335, 339, <u>340</u> , 342, 346, 347,	26
MPI_INFO_GET_NKEYS, 299, 302, <u>302</u> ,	354, 358, 360, 368, 599	27
598	MPI_QUERY_THREAD, <u>386</u> , 387	28
MPI_INFO_GET_NTHKEY, 299, <u>302</u> , 598	MPI_RECV, 26, <u>30</u> , 32–34, 65, 67, 78,	29
MPI_INFO_GET_VALUELEN, 299, 301,	101, 102, 122, 133, 140, 381, 444,	30
598	469, 486, 487	31
MPI_INFO_SET, 300, <u>300</u> , 301, 302	MPI_RECV_INIT, <u>71</u> , 72	32
MPI_INIT, 14, 23, 191, 272, 290, <u>290</u> , 291,	MPI_REDUCE, 131, 135, 163, <u>163</u> , 164,	33
$293-296,\ 309-312,\ 328,\ 329,\ 384-$	171-173, 175, 178-181, 346, 595	34
386, 455, 498, 502, 593, 595	MPI_REDUCE_LOCAL, 164, <u>177</u> , 594	35
MPI_INIT_THREAD, 191, 291, 295, <u>384</u> ,	MPI_REDUCE_SCATTER, 131, 135, 164,	36
385 – 387, 498, 595	$171, 179, \underline{179}$	37
MPI_INITIALIZED, 291, 293, 294, <u>294</u> ,	MPI_REDUCE_SCATTER_BLOCK, 178,	38
296, 386, 498	178, 179, 594	39
MPI_INTERCOMM_CREATE, 201, 219,	MPI_REGISTER_DATAREP, 285, 434, <u>434</u> ,	40
220, 221	435, 436, 448, 527	41
MPI_INTERCOMM_MERGE, 216, 219,	$MPI_REQUEST_C2F, \underline{499}$	42
220, 221	$MPI_REQUEST_F2C, \underline{499}$	43
MPI_IPROBE, 33, 64, 65, <u>65</u> , 66, 383	MPI_REQUEST_FREE, 21, 55, <u>55</u> , 56,	44
MPI_IRECV, <u>52</u> , 483–486	68, 73, 292, 375 – 377, 594	45
$MPI_{IRSEND}, 51$	MPI_REQUEST_GET_STATUS, 34, 64,	46
$MPI\_IS\_THREAD\_MAIN,\ 384,\ \underline{386}$	64, 375, 594	47
MPI ISEND 11 50 72 292 483	MPI RSEND, 41	48

MPLRSEND_INIT, 71			
## MPL_SCAN, 131, 135, 164, 171, 180, 180, 180, 181, 182, 173, 182, 174, 181, 181, 181, 181, 181, 181, 181, 18	1	MPI_RSEND_INIT, 71	MPI_TYPE_CREATE_HINDEXED, 12, 17,
182	2	, —	
MPI_SCATTER, 131, 135, 149, 149, 151,  MPI_SCATTERV, 131, 135, 150, 151, 152,  MPI_SEND, 25, 26, 27, 33, 36, 78, 101,  121, 269, 392, 444, 455, 469, 482,  486  MPI_SENDL, 177, 69, 72  MPI_SENDL, 177, 69, 72  MPI_SENDRECV_ 74, 265  MPI_SENDRECV_REPLACE, 75  MPI_SENDRECV_REPLACE, 75  MPI_SEND, 48, 494, 495  MPI_SEND, 40  MPI_SEND, 40  MPI_STARTALL, 72, 73  MPI_STARTALL, 72, 73  MPI_STARTUS_FCC, 502  MPI_STATUS_FCC, 502  MPI_STATUS_SET_CANCELLED, 380  MPI_STATUS_SET_CANCELLED, 380  MPI_TEST, 1, 34, 53, 54, 54, 55, 57, 59,  MPI_TEST_CANCELLED, 53, 54, 68, 69,  MPI_TEST_CANCELLED, 53, 54, 68, 69,  MPI_TESTALL, 57, 60, 61, 375, 376, 379,  329  MPI_TESTALL, 57, 60, 61, 375, 376, 379,  382  MPI_TESTALL, 57, 60, 61, 375, 376, 379,  382  MPI_TESTALL, 57, 60, 61, 375, 376, 379,  383  MPI_TYPE_COMMIT, 99, 99, 499  MPI_TYPE_CONTIGUOUS, 12, 79, 79,  81, 96, 106, 390, 430  MPI_TYPE_CONTIGUOUS, 12, 79, 79,  81, 96, 106, 390, 430  MPI_TYPE_CONTIGUOUS, 12, 79, 79,  81, 96, 106, 390, 430  MPI_TYPE_CONTIGUOUS, 12, 79, 79,  81, 96, 106, 390, 430  MPI_TYPE_CONTIGUOUS, 12, 79, 79,  81, 96, 106, 186, 432, 474, 488, 491,  493  MPI_TYPE_CREATE_FOO_COMPLEX, 12,  106, 108, 165, 432, 474, 488, 492,  493  MPI_TYPE_CREATE_FOO_INTEGER, 12,  106, 108, 165, 432, 474, 488, 491,  493  MPI_TYPE_CREATE_FOO_LONTEGER, 12,  106, 108, 165, 432, 474, 488, 492,  493  MPI_TYPE_CREATE_FOO_LONTEGER, 12,  106, 108, 165, 432, 474, 488, 492,  493  MPI_TYPE_CREATE_FOO_LONTEGER, 12,  106, 108, 165, 432, 474, 488, 492,  493  MPI_TYPE_CREATE_FOO_LONTEGER, 12,  106, 108, 165, 432, 474, 488, 491, 491.	3		
152, 178	4		
MPI_SCATTERV, 131, 135, 150, 151, 152, 179	5		
Try	6	,	
** MPI_SEND, 25, 26, 27, 33, 36, 78, 101, 121, 269, 392, 444, 455, 469, 482, 486  *** MPI_SEND_INIT, 69, 72  *** MPI_SENDRECV, 74, 265  *** MPI_SENDRECV, REPLACE, 75  *** MPI_SEND_RECV_REPLACE, 75  *** MPI_SSEND, 40  *** MPI_SSEND, 40  *** MPI_SSEND_INIT, 70  *** MPI_STARTALL, 72, 73  *** MPI_STARTALL, 72, 73  *** MPI_STARTALL, 72, 73  *** MPI_STATUS_CEF, 502  *** MPI_STATUS_FEC, 502  *** MPI_STATUS_SET_CANCELLED, 380  *** MPI_TEST_CANCELLED, 380  *** MPI_TEST_CANCELLED, 380  *** MPI_TEST_CANCELLED, 53, 54, 68, 69, 375, 381, 406  *** MPI_TEST_CANCELLED, 53, 54, 68, 69, 376, 379, 382  *** MPI_TEST_ANCELLED, 53, 54, 68, 69, 376, 379, 382  *** MPI_TESTANY, 53, 57, 58, 59, 62, 375, 379, 379, 382  *** MPI_TESTANY, 53, 57, 58, 59, 62, 375, 379, 379, 382  *** MPI_TESTANY, 53, 57, 58, 59, 62, 375, 379, 389  *** MPI_TYPE_CONTITIOUOUS, 12, 79, 39, 81, 96, 106, 390, 430  *** MPI_TYPE_CONTITIOUOUS, 12, 79, 79, 81, 96, 106, 390, 430  *** MPI_TYPE_CREATE_DARRAY, 12, 33, 90, 90, 106  *** MPI_TYPE_CREATE_F90_COMPLEX, 12, 106, 108, 165, 432, 474, 488, 491, 493  *** MPI_TYPE_CREATE_F90_INTEGER, 12, 106, 108, 165, 432, 474, 488, 492, 493  *** MPI_TYPE_CREATE_F90_INTEGER, 12, 106, 108, 165, 432, 474, 488, 491, 491  *** MPI_TYPE_CREATE_F90_REAL, 12, 106, 108, 165, 432, 474, 488, 491, 491, 493  *** MPI_TYPE_CREATE_F90_REAL, 12, 106, 506, 509  *** MPI_TYPE_CREATE_F90_REAL, 12, 106, 506, 509  *** MPI_TYPE_SET_NAME, 241  *** MPI_TYPE_SET_NAME, 241  *** MPI_TYPE_NULL_DELETE_FN, 234, 526  *** MPI_TYPE_SET_ATTR, 224, 235, 236  *** MPI_TYPE_NULL_DELETE_FN, 234, 526  *** MPI_TYPE_SET_ATTR, 224, 235, 236  *** MPI_TYPE_NULL_DELETE_FN, 234, 236  *** MPI_TYPE_NULL_DELETE_FN, 234, 526  *** MPI_TYPE_SET_ATTR, 224, 235, 236  *** MPI_TYPE_NULL_DELETE_FN, 234, 526  *** MPI_TYPE_SET_ATTR, 224, 235, 236  *** MPI_TYPE_NULL_DELETE_FN, 234, 520  *** MPI_TYPE_SET_ATTR, 224, 235, 236  *** MPI_TYPE_NULL_	7		, ,
121, 269, 392, 444, 455, 469, 482, 486   37, 106, 430   486   38, 481, 486   39, 482, 486   486   487, 486   486   487, 486   486	8		
19	9		
MPI_SENDECV_74, 265	10		
12         MPI_SENDRECV, 74, 265         79, 86, 87, 106, 161, 460           13         MPI_SENDRECV_REPLACE, 75         MPI_TYPE_CREATE_SUBARRAY, 12,           14         MPI_SIZEOF, 488, 494, 495         14, 87, 89, 91, 106           16         MPI_SSEND_INIT, 70         236           17         MPI_START, 72, 72, 73         MPI_TYPE_DUP_IP, 12, 100, 100, 106           18         MPI_STARTUS_CZF, 502         MPI_TYPE_DUP_FN, 234, 234, 520           20         MPI_STATUS_SET_CANCELLED, 380         MPI_TYPE_FEC, 499           31         MPI_STATUS_SET_CANCELLED, 380         MPI_TYPE_FREE, 100, 108, 235           32         MPI_TEST, 11, 34, 53, 54, 54, 55, 57, 59,         MPI_TEST, CANCELLED, 53, 54, 68, 69,           33         MPI_TESTALL, 57, 60, 61, 375, 376, 379,         MPI_TESTALL, 57, 60, 61, 375, 376, 379,           34         MPI_TESTANY, 53, 57, 58, 59, 62, 375,         108, 109, 492           35         MPI_TESTANY, 53, 57, 58, 59, 62, 375,         108, 109, 492           36         MPI_TYPE_COMMIT, 99, 99, 499         MPI_TYPE_GET_EXTENT, 17, 97, 99,           36         MPI_TYPE_CONTIGUOUS, 12, 79, 79,         81, 96, 106, 390, 430         MPI_TYPE_GET_ENEED, 17, 84, 106, 460,           36         MPI_TYPE_CREATE_PO_COMPLEX, 12,         MPI_TYPE_INDEXED, 12, 82, 83, 83,           40         MPI_TYPE_CREATE_F90	11		
MPI_SIZEOF, 488, 494, 495   14, 87, 89, 91, 106	12	, <del></del> ,	
14         MPI_SIZEOF, 488, 494, 495         14, 87, 89, 91, 106           MPI_SSEND, 40         MPI_TYPE_DELETE_ATTR, 224, 236,           MPI_SSEND_INIT, 70         236           MPI_STARTALL, 72, 73         MPI_TYPE_DUP, 12, 100, 100, 106           MPI_STATUS_C2F, 502         MPI_TYPE_DUP_FN, 234, 234, 520           MPI_STATUS_SET_CANCELLED, 380         MPI_TYPE_F2C, 499           MPI_TEST, 11, 34, 53, 54, 54, 55, 57, 59,         MPI_TEST, 11, 34, 53, 54, 68, 69,           MPI_TESTALL, 57, 60, 61, 377, 405, 406         MPI_TESTALL, 57, 60, 61, 375, 376, 379,           MPI_TESTALL, 57, 60, 61, 375, 376, 379,         382           MPI_TESTANY, 53, 57, 58, 59, 62, 375,         MPI_TYPE_GET_ENVELOPE, 105, 105, 107, 108, 109, 492           MPI_TYPE_CETANY, 53, 57, 58, 59, 62, 375, 376, 379, 382         MPI_TYPE_GET_EXTENT, 17, 97, 99, 461, 495, 503, 505           MPI_TYPE_COMMIT, 99, 99, 499         MPI_TYPE_CONTIGUOUS, 12, 79, 79, 81, 96, 106, 390, 430         MPI_TYPE_GRATE_DARRAY, 12, 33, 90, 90, 106         MPI_TYPE_CREATE_F90_COMPLEX, 12, 106, 106, 108, 165, 432, 474, 488, 491, 493         MPI_TYPE_NULL_COPY_FN, 234, 234, 520           MPI_TYPE_CREATE_F90_REAL, 12, 106, 108, 165, 432, 474, 488, 491, 491,         MPI_TYPE_SET_NAME, 241           MPI_TYPE_SET_ATTR, 224, 235, 236, 56, 509         MPI_TYPE_SET_NAME, 241	13	, <del></del> ,	
MPI_SSEND, 40	14	· —	•
16         MPI_SSEND_INIT, 70         236           17         MPI_START, 72, 72, 73         MPI_TYPE_DUP, 12, 100, 100, 106           18         MPI_STARTALL, 72, 73         MPI_TYPE_DUP_FN, 234, 234, 520           19         MPI_STATUS_C2F, 502         MPI_TYPE_EXTENT, 17, 97, 461, 505           20         MPI_STATUS_SET_CANCELLED, 380         MPI_TYPE_F2C, 499           21         MPI_STATUS_SET_ELEMENTS, 380, 380         MPI_TYPE_FREE, 100, 108, 235           22         MPI_TEST, 11, 34, 53, 54, 54, 55, 57, 59, 466         MPI_TYPE_FREE, KEYVAL, 224, 235, 236, 468, 69, 375, 381, 406           23         MPI_TEST_CANCELLED, 53, 54, 68, 69, 375, 381, 406         MPI_TESTALL, 57, 60, 61, 375, 376, 379, 382         MPI_TYPE_GET_ATTR, 224, 235, 236, 505           24         MPI_TESTANY, 53, 57, 58, 59, 62, 375, 376, 379, 382         MPI_TYPE_GET_EXTENT, 17, 97, 99, 461, 495, 503, 505           25         MPI_TESTSOME, 57, 62, 62, 63, 375, 376, 379, 382         MPI_TYPE_GET_EXTENT, 17, 97, 99, 461, 495, 503, 505           36         MPI_TYPE_COT, 499         MPI_TYPE_GET_NAME, 241           36         MPI_TYPE_COMMIT, 99, 99, 499         MPI_TYPE_GET_NAME, 241           37         81, 96, 106, 390, 430         505           38         MPI_TYPE_CREATE_F90_COMPLEX, 12, 483, 89, 106         MPI_TYPE_INDEXED, 12, 82, 83, 83, 84, 85, 106           40         MPI_TYPE_CREATE			
MPI_START, 72, 72, 73	16	, <del></del>	
MPI_STARTALL, 72, 73		· —	<del></del>
MPI_STATUS_C2F, 502		, ,,	, , , , <del></del> ,
MPLSTATUS_F2C, 502 MPLSTATUS_SET_CANCELLED, 380 MPLSTATUS_SET_ELEMENTS, 380, 380 MPLSTATUS_SET_ELEMENTS, 380, 380 MPLTEST, 11, 34, 53, 54, 54, 55, 57, 59, 68, 73, 292, 376, 377, 405, 406 MPLTEST_CANCELLED, 53, 54, 68, 69, 375, 381, 406 MPLTESTALL, 57, 60, 61, 375, 376, 379, 382 MPLTESTANY, 53, 57, 58, 59, 62, 375, 376, 379, 382 MPLTESTSOME, 57, 62, 62, 63, 375, 376, 379, 382 MPLTESTSOME, 57, 62, 62, 63, 375, 376, 379, 382 MPLTYPE_GET_EXTENT, 17, 97, 99, 461, 495, 503, 505 MPLTYPE_CEF, 499 MPLTYPE_CEF, 499 MPLTYPE_COMMIT, 99, 99, 499 MPLTYPE_COMMIT, 99, 99, 499 MPLTYPE_COMMIT, 99, 99, 499 MPLTYPE_COMMIT, 99, 99, 499 MPLTYPE_COMPLEX, 12, 39, 90, 90, 106 MPLTYPE_CREATE_DARRAY, 12, 33, 90, 90, 106 MPLTYPE_CREATE_F90_COMPLEX, 12, 493 MPLTYPE_CREATE_F90_INTEGER, 12, 493 MPLTYPE_CREATE_F90_INTEGER, 12, 493 MPLTYPE_CREATE_F90_REAL, 12, 106, 506, 509 MPLTYPE_SET_NAME, 241 MPLTYPE_SET_NAME, 241 MPLTYPE_NULL_DELETE_FN, 234, 526 MPLTYPE_SET_ATTR, 224, 235, 236, MPLTYPE_SET_NAME, 241 MPLTYPE_SET_NAME, 241 MPLTYPE_BREE, 100, 108, 235 MPLTYPE_GET_ATTR, 224, 235, 236, MPLTYPE_GET_ENVELOPE, 105, 107, 108, 109, 492 MPLTYPE_GET_ENVELOPE, 105, 105, 108, 109, 492 MPLTYPE_GET_EXTENT, 17, 97, 99, 461, 495, 503, 505 MPLTYPE_GET_NAME, 241 MPLTYPE_GET_TRUE_EXTENT, 98 MPLTYPE_HVECTOR, 17, 82, 106, 460, 460, 461, 495, 503, 505 MPLTYPE_HVECTOR, 17, 82, 106, 459, 505 MPLTYPE_NULL_COPY_FN, 234, 234, 493 MPLTYPE_NULL_COPY_FN, 234, 236, 236, 461 MPLTYPE_SET_ATTR, 224, 235, 236, 461 MPLTYPE_SET_ATTR, 224, 235, 236, 461 MPLTYPE_SET_ATTR, 224, 235, 236, 461 MPLTYPE_SET_NAME, 241 MPLTYPE_SET_NAME, 241 MPLTYPE_SET_NAME, 241			, ,,
MPI_STATUS_SET_CANCELLED, 380   MPI_STATUS_SET_ELEMENTS, 380, 380   MPI_STATUS_SET_ELEMENTS, 380, 380   MPI_STATUS_SET_ELEMENTS, 380, 380   MPI_TYPE_FREE_KEYVAL, 224, 235, 236   MPI_TEST, 11, 34, 53, 54, 54, 55, 57, 59, 236   MPI_TEST, 11, 34, 53, 54, 54, 68, 69, 375, 381, 406   MPI_TYPE_GET_CONTENTS, 105, 107, 108, 109   MPI_TESTALL, 57, 60, 61, 375, 376, 379, 382   MPI_TYPE_GET_ENVELOPE, 105, 105, 107, 108, 109   MPI_TYPE_GET_ENVELOPE, 105, 105, 108, 109, 492   MPI_TYPE_GET_EXTENT, 17, 97, 99, 461, 495, 503, 505   MPI_TYPE_GET_EXTENT, 17, 97, 99, 461, 495, 503, 505   MPI_TYPE_GET_EXTENT, 17, 97, 99, 461, 495, 503, 505   MPI_TYPE_COMMIT, 99, 99, 499   MPI_TYPE_GET_TRUE_EXTENT, 98   MPI_TYPE_CONTIGUOUS, 12, 79, 79, 81, 96, 106, 390, 430   MPI_TYPE_CREATE_DARRAY, 12, 33, 90, 90, 106   MPI_TYPE_CREATE_DARRAY, 12, 33, 90, 90, 106   MPI_TYPE_CREATE_F90_COMPLEX, 12, 493   MPI_TYPE_LB, 17, 97, 461   MPI_TYPE_NULL_COPY_FN, 234, 234, 434   MPI_TYPE_CREATE_F90_INTEGER, 12, 493   MPI_TYPE_NULL_DELETE_FN, 234, 526, 493   MPI_TYPE_SET_ATTR, 224, 235, 236, MPI_TYPE_SET_NAME, 241   MPI_TYPE_SET_ATTR, 224, 235, 236, MPI_TYPE_SET_NAME, 241   MPI_TYPE_MATCH_SIZE, 488, 495, 495   MPI_TYPE_SET_NAME, 241   MPI_TYPE_SET_NAME, 241   MPI_TYPE_SET_NAME, 241   MPI_TYPE_SET_NAME, 241   MPI_TYPE_MATCH_SIZE, 488, 495, 495   M		, <del></del>	· · · · · ——·
22         MPI_STATUS_SET_ELEMENTS, 380, 380         MPI_TEST, 11, 34, 53, 54, 54, 55, 57, 59,         MPI_TEST, 11, 34, 53, 54, 54, 55, 57, 59,         236           24         68, 73, 292, 376, 377, 405, 406         MPI_TEST_CANCELLED, 53, 54, 68, 69,         MPI_TYPE_GET_ATTR, 224, 235, 236,           25         MPI_TEST_CANCELLED, 53, 54, 68, 69,         MPI_TYPE_GET_CONTENTS, 105, 107,           26         375, 381, 406         MPI_TESTALL, 57, 60, 61, 375, 376, 379,         MPI_TYPE_GET_ENVELOPE, 105, 105,           28         382         MPI_TYPE_GET_EXTENT, 17, 97, 99,           39         376, 379, 382         MPI_TYPE_GET_EXTENT, 17, 97, 99,           31         MPI_TESTSOME, 57, 62, 62, 63, 375, 376,         MPI_TYPE_GET_EXTENT, 17, 97, 99,           32         379, 382         MPI_TYPE_GET_EXTENT, 17, 97, 99,           33         MPI_TYPE_COPT.         MPI_TYPE_GET_TRUE_EXTENT, 98           34         MPI_TYPE_COMMIT, 99, 99, 499         MPI_TYPE_HINDEXED, 17, 84, 106, 460,           35         MPI_TYPE_CREATE_DARRAY, 12, 33,         MPI_TYPE_HINDEXED, 12, 82, 83, 83,           36         MPI_TYPE_CREATE_F90_COMPLEX, 12,         MPI_TYPE_INDEXED, 12, 82, 83, 83,           41         106, 108, 166, 432, 474, 488, 491,         MPI_TYPE_NULL_COPY_FN, 234, 234,           42         493         MPI_TYPE_SET_ATTR, 224, 235, 236,           46 </th <th></th> <td>, <del></del></td> <td>, <del></del></td>		, <del></del>	, <del></del>
MPI_TEST, 11, 34, 53, 54, 54, 55, 57, 59,  68, 73, 292, 376, 377, 405, 406  MPI_TEST_CANCELLED, 53, 54, 68, 69,  375, 381, 406  MPI_TESTALL, 57, 60, 61, 375, 376, 379,  382  MPI_TESTANY, 53, 57, 58, 59, 62, 375,  MPI_TESTSOME, 57, 62, 62, 63, 375, 376,  MPI_TYPE_GET_EXTENT, 17, 97, 99,  MPI_TYPE_GET_EXTENT, 17, 97, 99,  MPI_TYPE_GET_NAME, 241  MPI_TYPE_GET_NAME, 241  MPI_TYPE_GET_NAME, 241  MPI_TYPE_GET_TRUE_EXTENT, 98  MPI_TYPE_COMMIT, 99, 99, 499  MPI_TYPE_CONTIGUOUS, 12, 79, 79,  81, 96, 106, 390, 430  MPI_TYPE_CREATE_DARRAY, 12, 33,  90, 90, 106  MPI_TYPE_CREATE_F90_COMPLEX, 12,  106, 108, 166, 432, 474, 488, 491,  493  MPI_TYPE_NULL_COPY_FN, 234, 234,  MPI_TYPE_NULL_DELETE_FN, 234, 520  MPI_TYPE_SET_ATTR, 224, 235, 236,  MPI_TYPE_BET_NAME, 241  MPI_TYPE_HINDEXED, 17, 84, 106, 460,  MPI_TYPE_LB, 17, 97, 461  MPI_TYPE_LB, 17, 97, 461  MPI_TYPE_MATCH_SIZE, 488, 495, 495  MPI_TYPE_NULL_COPY_FN, 234, 234,  MPI_TYPE_NULL_COPY_FN, 234, 234,  MPI_TYPE_SET_ATTR, 224, 235, 236,  MPI_TYPE_NULL_DELETE_FN, 234, 520  MPI_TYPE_SET_ATTR, 224, 235, 236,  MPI_TYPE_SET_NAME, 241		,	
24       68, 73, 292, 376, 377, 405, 406       MPI_TYPE_GET_ATTR, 224, 235, 236,         25       MPI_TEST_CANCELLED, 53, 54, 68, 69,       506         26       375, 381, 406       MPI_TYPE_GET_CONTENTS, 105, 107,         27       MPI_TESTALL, 57, 60, 61, 375, 376, 379,       108, 109         28       382       MPI_TYPE_GET_ENVELOPE, 105, 105,         29       MPI_TSTANY, 53, 57, 58, 59, 62, 375,       108, 109, 492         30       376, 379, 382       MPI_TYPE_GET_EXTENT, 17, 97, 99,         31       MPI_TOPO_TEST, 247, 258, 258       MPI_TYPE_GET_NAME, 241         33       MPI_TYPE_COP, 499       MPI_TYPE_GET_TRUE_EXTENT, 98         34       MPI_TYPE_CONTIGUOUS, 12, 79, 79,       MPI_TYPE_HINDEXED, 17, 84, 106, 460,         35       MPI_TYPE_CREATE_DARRAY, 12, 33,       90, 90, 106       MPI_TYPE_INDEXED, 12, 82, 83, 83,         36       MPI_TYPE_CREATE_F90_COMPLEX, 12,       MPI_TYPE_LB, 17, 97, 461         40       MPI_TYPE_CREATE_F90_COMPLEX, 12,       MPI_TYPE_MATCH_SIZE, 488, 495, 495         43       MPI_TYPE_CREATE_F90_INTEGER, 12,       MPI_TYPE_NULL_COPY_FN, 234, 234,         43       MPI_TYPE_CREATE_F90_REAL, 12, 106,       MPI_TYPE_SET_ATTR, 224, 235, 236,         45       493       MPI_TYPE_SET_ATTR, 224, 235, 236,         46       MPI_TYPE_CREATE_F90_REAL, 1			
MPI_TEST_CANCELLED, 53, 54, 68, 69, 375, 381, 406  MPI_TESTALL, 57, 60, 61, 375, 376, 379, 382  MPI_TESTANY, 53, 57, 58, 59, 62, 375, 370, 370, 382  MPI_TESTSOME, 57, 62, 62, 63, 375, 376, 371  MPI_TESTSOME, 57, 62, 62, 63, 375, 376, 372  MPI_TOPO_TEST, 247, 258, 258  MPI_TYPE_GET_NAME, 241  MPI_TYPE_COMMIT, 99, 99, 499  MPI_TYPE_CONTIGUOUS, 12, 79, 79, MPI_TYPE_CONTIGUOUS, 12, 79, 79, MPI_TYPE_CREATE_DARRAY, 12, 33, MPI_TYPE_CREATE_DARRAY, 12, 33, MPI_TYPE_CREATE_F90_COMPLEX, 12, MPI_TYPE_CREATE_F90_COMPLEX, 12, MPI_TYPE_CREATE_F90_INTEGER, 12, MPI_TYPE_NULL_COPY_FN, 234, 234, MPI_TYPE_CREATE_F90_REAL, 12, 106, MPI_TYPE_CREATE_F90_REAL, 12, 106, MPI_TYPE_CREATE_F90_REAL, 12, 106, MPI_TYPE_CREATE, 50, REAL, 12, 106, MPI_TYPE_CREATE, 50, REAL, 12, 106, MPI_TYPE_SET_ATTR, 224, 235, 236, MPI_TYPE_SET_NAME, 241			
26       375, 381, 406       MPI_TYPE_GET_CONTENTS, 105, 107, 107, 108, 109         27       MPI_TESTALL, 57, 60, 61, 375, 376, 379, 28       MPI_TYPE_GET_ENVELOPE, 105, 105, 105, 105, 105, 105, 105, 106, 379, 382         30       376, 379, 382       MPI_TYPE_GET_EXTENT, 17, 97, 99, 461, 495, 503, 505         31       MPI_TOPO_TEST, 247, 258, 258       MPI_TYPE_GET_NAME, 241         34       MPI_TYPE_COMMIT, 99, 99, 499       MPI_TYPE_HINDEXED, 17, 84, 106, 460, 460, 460, 459, 430         35       MPI_TYPE_CONTIGUOUS, 12, 79, 79, 81, 96, 106, 390, 430       MPI_TYPE_HVECTOR, 17, 82, 106, 459, 505         38       MPI_TYPE_CREATE_DARRAY, 12, 33, 90, 90, 106       MPI_TYPE_CREATE_F90_COMPLEX, 12, 106, 108, 166, 432, 474, 488, 491, 493       MPI_TYPE_LB, 17, 97, 461       MPI_TYPE_LB, 17, 97, 461       MPI_TYPE_MATCH_SIZE, 488, 495, 495, 495         44       106, 108, 165, 432, 474, 488, 492, 493       MPI_TYPE_NULL_COPY_FN, 234, 234, 493       MPI_TYPE_NULL_DELETE_FN, 234, 520         44       106, 108, 165, 432, 474, 488, 492, 493       MPI_TYPE_SET_ATTR, 224, 235, 236, 493       MPI_TYPE_SET_ATTR, 224, 235, 236, 506, 509         46       MPI_TYPE_CREATE_F90_REAL, 12, 106, 493       MPI_TYPE_SET_NAME, 241       MPI_TYPE_SET_NAME, 241			
MPI_TESTALL, 57, 60, 61, 375, 376, 379,  382  MPI_TESTANY, 53, 57, 58, 59, 62, 375,  MPI_TESTSOME, 57, 62, 62, 63, 375, 376,  MPI_TYPE_GET_ENVELOPE, 105, 105,  108, 109, 492  MPI_TYPE_GET_EXTENT, 17, 97, 99,  MPI_TYPE_GET_EXTENT, 17, 97, 99,  MPI_TYPE_GET_EXTENT, 17, 97, 99,  MPI_TYPE_GET_EXTENT, 17, 97, 99,  MPI_TYPE_GET_NAME, 241  MPI_TYPE_GET_NAME, 241  MPI_TYPE_GET_TRUE_EXTENT, 98  MPI_TYPE_COMMIT, 99, 99, 499  MPI_TYPE_GET_TRUE_EXTENT, 98  MPI_TYPE_CONTIGUOUS, 12, 79, 79,  MPI_TYPE_HINDEXED, 17, 84, 106, 460,  MPI_TYPE_CREATE_DARRAY, 12, 33,  MPI_TYPE_CREATE_DARRAY, 12, 33,  MPI_TYPE_CREATE_F90_COMPLEX, 12,  MPI_TYPE_LB, 17, 97, 461  MPI_TYPE_NULL_COPY_FN, 234, 234,  MPI_TYPE_NULL_COPY_FN, 234, 234,  MPI_TYPE_SET_ATTR, 224, 235, 236,  MPI_TYPE_SET_ATTR, 224, 235, 236,  MPI_TYPE_SET_NAME, 241			
28       382       MPI_TYPE_GET_ENVELOPE, 105, 105,         29       MPI_TESTANY, 53, 57, 58, 59, 62, 375,       108, 109, 492         30       376, 379, 382       MPI_TYPE_GET_EXTENT, 17, 97, 99,         31       MPI_TESTSOME, 57, 62, 62, 63, 375, 376,       461, 495, 503, 505         32       379, 382       MPI_TYPE_GET_NAME, 241         33       MPI_TOPO_TEST, 247, 258, 258       MPI_TYPE_GET_TRUE_EXTENT, 98         34       MPI_TYPE_COSMIT, 99, 99, 499       MPI_TYPE_HINDEXED, 17, 84, 106, 460,         35       MPI_TYPE_CONTIGUOUS, 12, 79, 79,       MPI_TYPE_HVECTOR, 17, 82, 106, 459,         36       MPI_TYPE_CREATE_DARRAY, 12, 33,       MPI_TYPE_INDEXED, 12, 82, 83, 83,         39       90, 90, 106       MPI_TYPE_INDEXED, 12, 82, 83, 83,         40       MPI_TYPE_CREATE_F90_COMPLEX, 12,       MPI_TYPE_LB, 17, 97, 461         41       106, 108, 166, 432, 474, 488, 491,       MPI_TYPE_NULL_COPY_FN, 234, 234,         43       MPI_TYPE_CREATE_F90_INTEGER, 12,       520         44       106, 108, 165, 432, 474, 488, 492,       MPI_TYPE_SET_ATTR, 224, 235, 236,         46       MPI_TYPE_CREATE_F90_REAL, 12, 106,       506, 509         47       108, 165, 432, 474, 488, 491, 491,       MPI_TYPE_SET_NAME, 241			· · · · · · · · · · · · · · · · · · ·
29       MPI_TESTANY, 53, 57, <u>58</u> , 59, 62, 375,       108, 109, 492         30       376, 379, 382       MPI_TYPE_GET_EXTENT, 17, <u>97</u> , 99,         31       MPI_TESTSOME, 57, 62, <u>62</u> , 63, 375, 376,       461, 495, 503, 505         32       379, 382       MPI_TYPE_GET_NAME, <u>241</u> 33       MPI_TOPO_TEST, 247, 258, <u>258</u> MPI_TYPE_GET_TRUE_EXTENT, <u>98</u> 34       MPI_TYPE_C2F, <u>499</u> MPI_TYPE_HINDEXED, 17, 84, 106, <u>460</u> , <u>460</u> ,         35       MPI_TYPE_CONTIGUOUS, 12, 79, 79,       MPI_TYPE_HVECTOR, 17, 82, 106, <u>459</u> , <u>505</u> 38       MPI_TYPE_CREATE_DARRAY, 12, 33, 90, 90, 106       MPI_TYPE_INDEXED, 12, 82, 83, <u>83</u> , 83, 83, 90, 90, 106         40       MPI_TYPE_CREATE_F90_COMPLEX, 12, 493       MPI_TYPE_MATCH_SIZE, 488, 495, <u>495</u> MPI_TYPE_MATCH_SIZE, 488, 495, <u>495</u> MPI_TYPE_NULL_COPY_FN, 234, 234, MPI_TYPE_NULL_COPY_FN, 234, 234, MPI_TYPE_NULL_DELETE_FN, <u>234, 520</u> MPI_TYPE_SET_ATTR, 224, <u>235, 236, 506, 509</u> 46       MPI_TYPE_CREATE_F90_REAL, 12, 106, 493       MPI_TYPE_SET_NAME, <u>241</u> 46       MPI_TYPE_CREATE_F90_REAL, 12, 106, 506, 509       MPI_TYPE_SET_NAME, <u>241</u>			·
30       376, 379, 382       MPI_TYPE_GET_EXTENT, 17, 97, 99,         31       MPI_TESTSOME, 57, 62, 62, 63, 375, 376,       461, 495, 503, 505         32       379, 382       MPI_TYPE_GET_NAME, 241         33       MPI_TOPO_TEST, 247, 258, 258       MPI_TYPE_GET_TRUE_EXTENT, 98         34       MPI_TYPE_C2F, 499       MPI_TYPE_HINDEXED, 17, 84, 106, 460,         35       MPI_TYPE_COMMIT, 99, 99, 499       505         36       MPI_TYPE_CONTIGUOUS, 12, 79, 79,       MPI_TYPE_HVECTOR, 17, 82, 106, 459,         37       81, 96, 106, 390, 430       505         38       MPI_TYPE_CREATE_DARRAY, 12, 33,       MPI_TYPE_INDEXED, 12, 82, 83, 83,         39       90, 90, 106       84, 85, 106         40       MPI_TYPE_CREATE_F90_COMPLEX, 12,       MPI_TYPE_LB, 17, 97, 461         41       106, 108, 166, 432, 474, 488, 491,       MPI_TYPE_MATCH_SIZE, 488, 495, 495         42       493       MPI_TYPE_NULL_COPY_FN, 234, 234,         43       MPI_TYPE_NULL_DELETE_FN, 234, 520         44       106, 108, 165, 432, 474, 488, 492,       MPI_TYPE_SET_ATTR, 224, 235, 236,         45       493       MPI_TYPE_SET_ATTR, 224, 235, 236,         46       MPI_TYPE_CREATE_F90_REAL, 12, 106,       506, 509         47       108, 165, 432, 474, 488, 491, 491,       MPI_			· · · · · · · · · · · · · · · · · · ·
31       MPI_TESTSOME, 57, 62, 62, 63, 375, 376,       461, 495, 503, 505         32       379, 382       MPI_TYPE_GET_NAME, 241         33       MPI_TOPO_TEST, 247, 258, 258       MPI_TYPE_GET_TRUE_EXTENT, 98         34       MPI_TYPE_C2F, 499       MPI_TYPE_HINDEXED, 17, 84, 106, 460,         35       MPI_TYPE_COMMIT, 99, 99, 499       505         36       MPI_TYPE_CONTIGUOUS, 12, 79, 79,       MPI_TYPE_HVECTOR, 17, 82, 106, 459,         37       81, 96, 106, 390, 430       505         38       MPI_TYPE_CREATE_DARRAY, 12, 33,       MPI_TYPE_INDEXED, 12, 82, 83, 83,         39       90, 90, 106       84, 85, 106         40       MPI_TYPE_CREATE_F90_COMPLEX, 12,       MPI_TYPE_LB, 17, 97, 461         41       106, 108, 166, 432, 474, 488, 491,       MPI_TYPE_MATCH_SIZE, 488, 495, 495         42       493       MPI_TYPE_NULL_COPY_FN, 234, 234,         43       MPI_TYPE_NULL_DELETE_FN, 234, 520         45       493       MPI_TYPE_SET_ATTR, 224, 235, 236,         46       MPI_TYPE_CREATE_F90_REAL, 12, 106,       506, 509         47       108, 165, 432, 474, 488, 491, 491,       MPI_TYPE_SET_NAME, 241			
32       379, 382       MPI_TYPE_GET_NAME, 241         33       MPI_TOPO_TEST, 247, 258, 258       MPI_TYPE_GET_TRUE_EXTENT, 98         34       MPI_TYPE_C2F, 499       MPI_TYPE_HINDEXED, 17, 84, 106, 460,         35       MPI_TYPE_COMMIT, 99, 99, 499       505         36       MPI_TYPE_CONTIGUOUS, 12, 79, 79,       MPI_TYPE_HVECTOR, 17, 82, 106, 459,         37       81, 96, 106, 390, 430       505         38       MPI_TYPE_CREATE_DARRAY, 12, 33,       MPI_TYPE_INDEXED, 12, 82, 83, 83,         39       90, 90, 106       84, 85, 106         40       MPI_TYPE_CREATE_F90_COMPLEX, 12,       MPI_TYPE_LB, 17, 97, 461         41       106, 108, 166, 432, 474, 488, 491,       MPI_TYPE_MATCH_SIZE, 488, 495, 495         42       493       MPI_TYPE_NULL_COPY_FN, 234, 234,         43       MPI_TYPE_NULL_DELETE_FN, 234, 520         44       106, 108, 165, 432, 474, 488, 492,       MPI_TYPE_NULL_DELETE_FN, 234, 520         45       493       MPI_TYPE_SET_ATTR, 224, 235, 236,         46       MPI_TYPE_CREATE_F90_REAL, 12, 106,       506, 509         47       108, 165, 432, 474, 488, 491, 491,       MPI_TYPE_SET_NAME, 241			
MPI_TYPE_CZF, 499  MPI_TYPE_COMMIT, 99, 99, 499  MPI_TYPE_CREATE_DARRAY, 12, 33,  MPI_TYPE_CREATE_F90_COMPLEX, 12,  MPI_TYPE_LB, 17, 97, 461  MPI_TYPE_CREATE_F90_INTEGER, 12,  MPI_TYPE_NULL_COPY_FN, 234, 234, 520, 474, 488, 491, 476  MPI_TYPE_CREATE_F90_REAL, 12, 106, 491, MPI_TYPE_SET_ATTR, 224, 235, 236, MPI_TYPE_SET_NAME, 241  MPI_TYPE_CREATE_F90_REAL, 12, 106, 491, MPI_TYPE_SET_NAME, 241  MPI_TYPE_SET_NAME, 241			, , ,
34         MPI_TYPE_C2F, 499         MPI_TYPE_HINDEXED, 17, 84, 106, 460,           35         MPI_TYPE_COMMIT, 99, 99, 499         505           36         MPI_TYPE_CONTIGUOUS, 12, 79, 79,         MPI_TYPE_HVECTOR, 17, 82, 106, 459,           37         81, 96, 106, 390, 430         505           38         MPI_TYPE_CREATE_DARRAY, 12, 33,         MPI_TYPE_INDEXED, 12, 82, 83, 83,           39         90, 90, 106         84, 85, 106           40         MPI_TYPE_CREATE_F90_COMPLEX, 12,         MPI_TYPE_LB, 17, 97, 461           41         106, 108, 166, 432, 474, 488, 491,         MPI_TYPE_MATCH_SIZE, 488, 495, 495           42         493         MPI_TYPE_NULL_COPY_FN, 234, 234,           43         MPI_TYPE_CREATE_F90_INTEGER, 12,         520           44         106, 108, 165, 432, 474, 488, 492,         MPI_TYPE_NULL_DELETE_FN, 234, 520           45         493         MPI_TYPE_SET_ATTR, 224, 235, 236,           46         MPI_TYPE_CREATE_F90_REAL, 12, 106,         506, 509           47         108, 165, 432, 474, 488, 491, 491,         MPI_TYPE_SET_NAME, 241		· · · · · · · · · · · · · · · · · · ·	· ——
35         MPI_TYPE_COMMIT, 99, 99, 499         505           36         MPI_TYPE_CONTIGUOUS, 12, 79, 79,         MPI_TYPE_HVECTOR, 17, 82, 106, 459,           37         81, 96, 106, 390, 430         505           38         MPI_TYPE_CREATE_DARRAY, 12, 33,         MPI_TYPE_INDEXED, 12, 82, 83, 83,           39         90, 90, 106         84, 85, 106           40         MPI_TYPE_CREATE_F90_COMPLEX, 12,         MPI_TYPE_LB, 17, 97, 461           41         106, 108, 166, 432, 474, 488, 491,         MPI_TYPE_MATCH_SIZE, 488, 495, 495           42         493         MPI_TYPE_NULL_COPY_FN, 234, 234,           43         MPI_TYPE_CREATE_F90_INTEGER, 12,         520           44         106, 108, 165, 432, 474, 488, 492,         MPI_TYPE_NULL_DELETE_FN, 234, 520           45         493         MPI_TYPE_SET_ATTR, 224, 235, 236,           46         MPI_TYPE_CREATE_F90_REAL, 12, 106,         506, 509           47         108, 165, 432, 474, 488, 491, 491,         MPI_TYPE_SET_NAME, 241			, <del></del>
36       MPI_TYPE_CONTIGUOUS, 12, 79, 79,       MPI_TYPE_HVECTOR, 17, 82, 106, 459,         37       81, 96, 106, 390, 430       505         38       MPI_TYPE_CREATE_DARRAY, 12, 33,       MPI_TYPE_INDEXED, 12, 82, 83, 83,         39       90, 90, 106       84, 85, 106         40       MPI_TYPE_CREATE_F90_COMPLEX, 12,       MPI_TYPE_LB, 17, 97, 461         41       106, 108, 166, 432, 474, 488, 491,       MPI_TYPE_MATCH_SIZE, 488, 495, 495         42       493       MPI_TYPE_NULL_COPY_FN, 234, 234,         43       MPI_TYPE_CREATE_F90_INTEGER, 12,       520         44       106, 108, 165, 432, 474, 488, 492,       MPI_TYPE_NULL_DELETE_FN, 234, 520         45       493       MPI_TYPE_SET_ATTR, 224, 235, 236,         46       MPI_TYPE_CREATE_F90_REAL, 12, 106,       506, 509         46       MPI_TYPE_SET_NAME, 241		· ——	
37       81, 96, 106, 390, 430       505         38       MPI_TYPE_CREATE_DARRAY, 12, 33,       MPI_TYPE_INDEXED, 12, 82, 83, 83,         39       90, 90, 106       84, 85, 106         40       MPI_TYPE_CREATE_F90_COMPLEX, 12,       MPI_TYPE_LB, 17, 97, 461         41       106, 108, 166, 432, 474, 488, 491,       MPI_TYPE_MATCH_SIZE, 488, 495, 495         42       493       MPI_TYPE_NULL_COPY_FN, 234, 234,         43       MPI_TYPE_CREATE_F90_INTEGER, 12,       520         44       106, 108, 165, 432, 474, 488, 492,       MPI_TYPE_NULL_DELETE_FN, 234, 520         45       493       MPI_TYPE_SET_ATTR, 224, 235, 236,         46       MPI_TYPE_CREATE_F90_REAL, 12, 106,       506, 509         47       108, 165, 432, 474, 488, 491, 491,       MPI_TYPE_SET_NAME, 241			
38       MPI_TYPE_CREATE_DARRAY, 12, 33,       MPI_TYPE_INDEXED, 12, 82, 83, 83,         39       90, 90, 106       84, 85, 106         40       MPI_TYPE_CREATE_F90_COMPLEX, 12,       MPI_TYPE_LB, 17, 97, 461         41       106, 108, 166, 432, 474, 488, 491,       MPI_TYPE_MATCH_SIZE, 488, 495, 495         42       493       MPI_TYPE_NULL_COPY_FN, 234, 234,         43       MPI_TYPE_CREATE_F90_INTEGER, 12,       520         44       106, 108, 165, 432, 474, 488, 492,       MPI_TYPE_NULL_DELETE_FN, 234, 520         45       493       MPI_TYPE_SET_ATTR, 224, 235, 236,         46       MPI_TYPE_CREATE_F90_REAL, 12, 106,       506, 509         47       108, 165, 432, 474, 488, 491, 491,       MPI_TYPE_SET_NAME, 241			, , , ,
39       90, 90, 106       84, 85, 106         40       MPI_TYPE_CREATE_F90_COMPLEX, 12,       MPI_TYPE_LB, 17, 97, 461         41       106, 108, 166, 432, 474, 488, 491,       MPI_TYPE_MATCH_SIZE, 488, 495, 495         42       493       MPI_TYPE_NULL_COPY_FN, 234, 234,         43       MPI_TYPE_CREATE_F90_INTEGER, 12,       520         44       106, 108, 165, 432, 474, 488, 492,       MPI_TYPE_NULL_DELETE_FN, 234, 520         45       493       MPI_TYPE_SET_ATTR, 224, 235, 236,         46       MPI_TYPE_CREATE_F90_REAL, 12, 106,       506, 509         47       108, 165, 432, 474, 488, 491, 491,       MPI_TYPE_SET_NAME, 241			
40       MPI_TYPE_CREATE_F90_COMPLEX, 12,       MPI_TYPE_LB, 17, 97, 461         41       106, 108, 166, 432, 474, 488, 491,       MPI_TYPE_MATCH_SIZE, 488, 495, 495         42       493       MPI_TYPE_NULL_COPY_FN, 234, 234,         43       MPI_TYPE_CREATE_F90_INTEGER, 12,       520         44       106, 108, 165, 432, 474, 488, 492,       MPI_TYPE_NULL_DELETE_FN, 234, 520         45       493       MPI_TYPE_SET_ATTR, 224, 235, 236,         46       MPI_TYPE_CREATE_F90_REAL, 12, 106,       506, 509         47       108, 165, 432, 474, 488, 491, 491,       MPI_TYPE_SET_NAME, 241			
41       106, 108, 166, 432, 474, 488, 491,       MPI_TYPE_MATCH_SIZE, 488, 495, 495         42       493       MPI_TYPE_NULL_COPY_FN, 234, 234,         43       MPI_TYPE_NULL_COPY_FN, 234, 234,         44       106, 108, 165, 432, 474, 488, 492,       MPI_TYPE_NULL_DELETE_FN, 234, 520         45       493       MPI_TYPE_SET_ATTR, 224, 235, 236,         46       MPI_TYPE_CREATE_F90_REAL, 12, 106,       506, 509         47       108, 165, 432, 474, 488, 491, 491,       MPI_TYPE_SET_NAME, 241		, —,	, ,
42 493 MPI_TYPE_NULL_COPY_FN, 234, 234, 43 MPI_TYPE_CREATE_F90_INTEGER, 12, 44 106, 108, 165, 432, 474, 488, 492, 45 493 MPI_TYPE_NULL_DELETE_FN, 234, 520 46 MPI_TYPE_CREATE_F90_REAL, 12, 106, 47 108, 165, 432, 474, 488, 491, 491, 491 MPI_TYPE_SET_NAME, 241		·	, , ,
43 MPI_TYPE_CREATE_F90_INTEGER, 12, 44 106, 108, 165, 432, 474, 488, 492, 45 493 MPI_TYPE_SET_ATTR, 224, 235, 236, 46 MPI_TYPE_CREATE_F90_REAL, 12, 106, 47 108, 165, 432, 474, 488, 491, 491, 491 MPI_TYPE_SET_NAME, 241			, , , —
<ul> <li>106, 108, 165, 432, 474, 488, 492,</li> <li>493</li> <li>MPI_TYPE_NULL_DELETE_FN, 234, 520</li> <li>MPI_TYPE_SET_ATTR, 224, 235, 236,</li> <li>MPI_TYPE_CREATE_F90_REAL, 12, 106,</li> <li>108, 165, 432, 474, 488, 491, 491,</li> <li>MPI_TYPE_SET_NAME, 241</li> </ul>			
45 493 MPI_TYPE_SET_ATTR, 224, 235, 236, 46 MPI_TYPE_CREATE_F90_REAL, 12, 106, 47 108, 165, 432, 474, 488, 491, 491, 48 MPI_TYPE_SET_NAME, 241 49 MPI_TYPE_SET_NAME, 241			
MPI_TYPE_CREATE_F90_REAL, 12, 106, 506, 509 108, 165, 432, 474, 488, 491, 491, MPI_TYPE_SET_NAME, 241			
<sup>47</sup> 108, 165, 432, 474, 488, 491, <u>491</u> , MPI_TYPE_SET_NAME, <u>241</u>			
100, 100, 402, 474, 400, 431, 431, 431, 431, 431, 431, 431, 431			•
492, 493, 594 MPI_TYPE_SIZE, 95, <u>95, 455</u>			· ——
	40	492, 493, 594	$MPI\_TYPE\_SIZE, 95, 95, 455$

MPI_TYPE_STRUCT, 17, 86, 96, 106,	MPI_WIN_SET_ATTR, 224, <u>232</u> , 236, 506,	1
460, 505	509	2
MPI_TYPE_UB, 17, 97, <u>462</u> , 505	MPI_WIN_SET_ERRHANDLER, 277, 280	3
MPI_TYPE_VECTOR, 12, 80, 80, 81, 84,	MPI_WIN_SET_NAME, 241	4
106	MPI_WIN_START, 348, 353, <u>353</u> , 354, 356,	5
MPI_UNPACK, 122, <u>122</u> , 123, 127, 435	359, 363, 368	6
MPI_UNPACK_EXTERNAL, 7, <u>128</u> , 493	MPI_WIN_TEST, 355, <u>355</u>	7
MPI_UNPUBLISH_NAME, 284, 324, 324	MPI_WIN_UNLOCK, 274, 348, <u>357</u> , 358,	8
MPI_WAIT, 32, 34, 53, <u>53</u> , 54, 55, 57, 58,	364–366	9
60, 68, 73, 292, 373, 376, 377, 383,	MPI_WIN_WAIT, 338, 348, 354, <u>354</u> , 355–	10
405, 406, 422, 438, 439, 486, 487	357, 364–366, 368, 369	11
MPI_WAITALL, 57, <u>59</u> , 60, 61, 375, 376,	MPI_WTICK, 21, 290, <u>290</u>	12
379, 382, 383, 477	MPI_WTIME, 21, 273, 289, <u>289</u> , 290, 455	13
MPI_WAITANY, 42, 53, 57, <u>57</u> , 58, 63,	mpiexec, 291, 295, 296, <u>297</u> , 385	14
375, 376, 379, 382, 383	mpirun, 296	15
MPI_WAITSOME, 57, 61, <u>61</u> , 62, 63, 375,	inpirun, 200	16
376, 379, 382, 383	PMPI_, 453	17
MPI_WIN_C2F, 499	PMPI_WTICK, 21	18
MPI_WIN_CALL_ERRHANDLER, 288,	PMPI_WTIME, 21	19
289	,	20
MPI_WIN_COMPLETE, 338, 348, 353,		21
353, 354–356, 364, 368		22
MPI_WIN_CREATE, <u>336</u> , 337, 363, 383		23
MPI_WIN_CREATE_ERRHANDLER, 277,		24
279, 280, 527		25
MPI_WIN_CREATE_KEYVAL, 224, <u>231</u> ,		26
236, 505, 526, 596		27
MPI_WIN_DELETE_ATTR, 224, <u>233</u> , 236		28
MPI_WIN_DUP_FN, 231, 231, 520		29
MPI_WIN_F2C, 499		30
MPI_WIN_FENCE, 338, 347, 352, <u>352</u> ,		31
359, 364–366, 369		32
MPI_WIN_FREE, 232, 331, <u>337</u> , 338		33
MPI_WIN_FREE_KEYVAL, 224, 232, 236		34
MPI_WIN_GET_ATTR, 224, 233, 236, 338,		35
506, 509		36
MPI_WIN_GET_ERRHANDLER, 277, 280,		37
598		38
MPI_WIN_GET_GROUP, 338, 339		39
MPI_WIN_GET_NAME, 242		40
MPI_WIN_LOCK, 274, 337, 348, 357, <u>357</u> ,		41
358, 359, 365		42
MPI_WIN_NULL_COPY_FN, 231, 231,		43
520		44
MPI_WIN_NULL_DELETE_FN, 231, 520		45
MPI_WIN_POST, 338, 348, 353, 354, <u>354</u> ,		46
		47
355-357, 359, 364, 368, 369		